

Hitachi Ops Center Automator

10.8.2

REST API User and Reference Guide

Ops Center Automator is a software solution that provides the necessary tools to automate and simplify end-to-end storage processes, such as provisioning, for storage and data center administrators. This manual describes how to use the Ops Center Automator API.

© 2019, 2022 Hitachi, Ltd. All rights reserved.

No part of this publication may be reproduced or transmitted in any form or by any means, electronic or mechanical, including copying and recording, or stored in a database or retrieval system for commercial purposes without the express written permission of Hitachi, Ltd., or Hitachi Vantara LLC (collectively "Hitachi"). Licensee may make copies of the Materials provided that any such copy is: (i) created as an essential step in utilization of the Software as licensed and is used in no other manner; or (ii) used for archival purposes. Licensee may not make any other copies of the Materials. "Materials" mean text, data, photographs, graphics, audio, video and documents.

Hitachi reserves the right to make changes to this Material at any time without notice and assumes no responsibility for its use. The Materials contain the most current information available at the time of publication.

Some of the features described in the Materials might not be currently available. Refer to the most recent product announcement for information about feature and product availability, or contact Hitachi Vantara LLC at https://support.hitachivantara.com/en_us/contact-us.html.

Notice: Hitachi products and services can be ordered only under the terms and conditions of the applicable Hitachi agreements. The use of Hitachi products is governed by the terms of your agreements with Hitachi Vantara LLC.

By using this software, you agree that you are responsible for:

1. Acquiring the relevant consents as may be required under local privacy laws or otherwise from authorized employees and other individuals; and
2. Verifying that your data continues to be held, retrieved, deleted, or otherwise processed in accordance with relevant laws.

Notice on Export Controls. The technical data and technology inherent in this Document may be subject to U.S. export control laws, including the U.S. Export Administration Act and its associated regulations, and may be subject to export or import regulations in other countries. Reader agrees to comply strictly with all such regulations and acknowledges that Reader has the responsibility to obtain licenses to export, re-export, or import the Document and any Compliant Products.

Hitachi and Lumada are trademarks or registered trademarks of Hitachi, Ltd., in the United States and other countries.

AI/AS/400e, DB2, Domino, DS6000, DS8000, Enterprise Storage Server, eServer, FICON, FlashCopy, GDPS, HyperSwap, IBM, Lotus, MVS, OS/390, PowerHA, PowerPC, RS/6000, S/390, System z9, System z10, Tivoli, z/OS, z9, z10, z13, z14, z/VM, and z/VSE are registered trademarks or trademarks of International Business Machines Corporation.

Active Directory, ActiveX, Bing, Edge, Excel, Hyper-V, Internet Explorer, the Internet Explorer logo, Microsoft, the Microsoft corporate logo, the Microsoft Edge logo, MS-DOS, Outlook, PowerPoint, SharePoint, Silverlight, SmartScreen, SQL Server, Visual Basic, Visual C++, Visual Studio, Windows, the Windows logo, Windows Azure, Windows PowerShell, Windows Server, the Windows start button, and Windows Vista are registered trademarks or trademarks of Microsoft Corporation. Microsoft product screen shots are reprinted with permission from Microsoft Corporation.

All other trademarks, service marks, and company names in this document or website are properties of their respective owners.

Copyright and license information for third-party and open source software used in Hitachi Vantara products can be found at <https://www.hitachivantara.com/en-us/company/legal.html>.

Contents

Preface.....	11
Intended audience.....	11
Product version.....	11
Release notes.....	11
Referenced documents.....	11
Document conventions.....	12
Conventions for storage capacity values.....	13
Accessing product documentation.....	14
Getting help.....	14
Comments.....	14
Chapter 1: About Hitachi Ops Center Automator API.....	16
REST architecture.....	16
Hitachi Ops Center Automator API functionality.....	17
API prerequisites.....	17
Resources managed through the API.....	17
Identifying a resource.....	19
Supported HTTP methods	20
Security and authentication.....	21
Resource attributes.....	21
Input and output formats.....	24
Supported API resources	25
Common resource attributes	34
Query string	65
Using the query filter	68
Domain object convention	71
Using the output of an action object	72
Providing message responses to URI request errors.....	73
Requesting the status of an invoked action.....	74
Specifying collection information.....	76
Specifying pagination properties.....	76
Warning message format for failure to connect to the external server.....	77
Chapter 2: Hitachi Ops Center Automator REST API use cases.....	78
Use case reference table.....	78

Use cases for finding and managing services.....	82
Find service by service name.....	83
Get top 10 most frequently used services.....	85
Change service state to release.....	87
Change service state to maintenance.....	90
Delete a service by service name.....	94
Use cases for creating and submitting service requests.....	97
Create and submit service request (run immediately).....	97
Create and submit service request (schedule).....	102
Create and submit service request after input validation.....	107
Create and submit service request, then get the result after the task is completed.....	113
Get result by task ID after task completed.....	120
Use cases for finding and managing tasks.....	122
Find long-running tasks.....	122
Find tasks waiting for user input.....	125
Stop running all tasks by service name.....	127
Stop running a task by task ID.....	131
Archive completed tasks.....	135
Cancel all scheduled tasks by service name.....	139
Cancel scheduled task by task ID.....	143
Suspend all scheduled tasks by service name.....	147
Suspend a scheduled task by task ID.....	151
Resume all suspended tasks by service name.....	155
Resume a suspended task by task ID.....	159
Resubmit a task.....	163
Running a smart provisioning service.....	165
Acquiring the target service ID.....	166
Submitting the service.....	166
Acquiring a property list for submitting.....	167
Modifying the property list.....	167
Submitting the service with the modified property list.....	168
Verifying the service results.....	168
Modifying a smart provisioning service.....	169
Editing the property list of a service.....	169
Submitting an updated service.....	173
Confirming the results.....	176

Chapter 3: Hitachi Ops Center Automator REST API command set ... 178

Services.....	178
Getting a list of services.....	178
Selecting a service.....	182

Editing a service.....	184
Deleting a service.....	188
Getting a list of service actions.....	190
Preparing to submit a service.....	194
Submitting a service.....	197
Preparing to reset a service.....	200
Resetting the counter of a service.....	202
Preparing to release a service.....	205
Releasing a service.....	206
Preparing to change the configuration type of a service to maintenance...	209
Changing the configuration type of a service to maintenance.....	211
Preparing to disable a service.....	214
Disabling a service.....	216
Getting service help.....	218
Preparing to apply a service template.....	220
Applying a service template.....	222
Schedules.....	226
Getting a list of scheduled services.....	226
Selecting a targeted service schedule.....	229
Getting a list of scheduled actions	231
Preparing to cancel a scheduled service.....	234
Canceling a scheduled service.....	236
Preparing to suspend a scheduled service.....	239
Suspending a scheduled service.....	241
Preparing to resume a scheduled service.....	243
Resuming a scheduled service.....	245
Tasks	248
Getting a list of tasks	248
Selecting a task.....	251
Getting a list of task actions.....	254
Preparing to stop a task.....	257
Stopping a task.....	259
Preparing to force stop a task.....	262
Forcibly stopping a task.....	264
Preparing to resubmit a task.....	266
Resubmitting a task.....	269
Preparing to archive a task.....	273
Retrieving information to archive a task	274
Archiving a task.....	276
Preparing to rerun a task from the failed step	278
Rerunning a task from the failed step	280

Preparing to rerun a task after the failed step	282
Rerunning a task after the failed step	284
Updating a task	286
Preparing to respond to a task.....	290
Responding to a task	292
Task histories	295
Getting a list of task histories.....	295
Deleting task histories	299
Selecting a task history	301
Deleting a task history	303
Getting a list of task history actions	305
Property definitions.....	307
Getting a list of property definitions	307
Getting a property definition	310
Getting a list of property definitions actions	312
Property values.....	314
Getting a list of property values	314
Getting a property value.....	317
Editing a specified property value	319
Editing multiple instances of a property value	321
Getting a list of property values actions	325
Service groups	327
Getting a list of service groups	327
Creating a service group	329
Selecting a service group	331
Editing a service group	333
Deleting a service group.....	336
Getting a list of service group actions	337
Preparing to assign a service group to a user group with a role	340
Assigning a service group to a user group	342
Preparing to unassign a service group	345
Unassigning a service group	347
Service template.....	350
Getting a list of service templates	350
Selecting a service template	353
Deleting a service template	356
Getting a list of service template actions	357
Preparing to import a service template	360
Importing a service template	362
Preparing to export a service template	364
Exporting a service template	366

Getting service template help	368
Preparing to bind and run a service template	369
Binding and running a service template	372
Property information	375
Getting a list of property information	375
Property groups.....	379
Getting a list of property groups	380
Task logs	382
Getting a task log	382
Tag groups.....	385
Getting a list of tag groups.....	385
Tags.....	387
Getting a list of tags for a resource.....	388
External server connection.....	391
Getting a list of external server connections.....	392
Host.....	394
Getting a list of hosts	394
Storage systems.....	396
Getting a list of storage systems	397
Other resources.....	398
Getting user information	399
Getting the version information	400
Appendix A: Reference information.....	402
HTTP status codes	402
Using the log file for API troubleshooting.....	403
API resource map	403
Appendix B: Service and content properties list.....	423
Add host to cluster in vCenter service properties.....	423
Add host to cluster in vCenter service (edit).....	423
Add host to cluster in vCenter service (submit).....	433
Add host to cluster in vCenter service (task details)	443
Allocate fabric aware volumes and create datastore for ESX cluster	448
Allocate fabric aware volumes and create datastore for ESX cluster (edit).....	448
Allocate fabric aware volumes and create datastore for ESX cluster (submit).....	461
Allocate fabric aware volumes and create datastore for ESX cluster (task details)	475
Allocate fabric aware volumes with Configuration Manager service properties	480
Allocate fabric aware volumes with Configuration Manager (edit).....	480

Allocate fabric aware volumes with Configuration Manager (submit).....	491
Allocate fabric aware volumes with Configuration Manager (task details).	499
Allocate like volumes with Configuration Manager service properties	503
Allocate Like Volumes with Configuration Manager (edit).....	504
Allocate Like Volumes with Configuration Manager (submit).....	508
Allocate Like Volumes with Configuration Manager (task detail).....	512
Allocate Volumes, Fabric, and Datastore for ESXi Host service properties.....	513
Allocate Volumes, Fabric, and Datastore for ESXi Host (edit).....	513
Allocate Volumes, Fabric, and Datastore for ESXi Host (submit).....	530
Allocate Volumes, Fabric, and Datastore for ESXi Host (task details).....	547
Allocate volumes from virtual storage machine service properties	551
Allocate volumes from virtual storage machine (edit).....	552
Allocate volumes from virtual storage machine (submit).....	557
Allocate volumes from virtual storage machine (task details).....	562
Allocate Volumes with 2DC Remote Replication service properties.....	564
Allocate Volumes with 2DC Remote Replication service (edit).....	564
Allocate Volumes with 2DC Remote Replication service (submit).....	598
Allocate Volumes with 2DC Remote Replication service (task details).....	627
Allocate volumes with Clone/Snapshot service properties	634
Allocate volumes with clone/snapshot service (edit).....	635
Allocate volumes with clone/snapshot service (submit).....	660
Allocate volumes with clone/snapshot service (task details).....	673
Allocate volumes with Configuration Manager service properties	681
Allocate volumes with Configuration Manager service (edit).....	682
Allocate volumes with Configuration Manager service (submit).....	686
Allocate volumes with Configuration Manager service (task details).....	691
Allocate Volumes with Remote Replication (Global-Active Device) service properties.....	693
Allocate Volumes with Remote Replication (global-active device) (edit)....	693
Allocate Volumes with Remote Replication (global-active device) (submit).....	724
Allocate Volumes with Remote Replication (global-active device) (task details).....	755
Allocate volumes with Smart Provisioning service properties	763
Allocate Volumes with Smart Provisioning (edit).....	763
Allocate Volumes with Smart Provisioning (submit).....	778
Allocate Volumes with Smart Provisioning (task details).....	793
Clean up Online Migration Pair service properties.....	797
Clean up Online Migration Pair service properties (edit).....	797
Clean up Online Migration Pair service properties (submit).....	798
Clean up Online Migration Pair service properties (task details).....	799
Configure CIFS/NFS for Hitachi	808

Configure CIFS/NFS for Hitachi (edit).....	809
Configure CIFS/NFS for Hitachi (submit).....	834
Configure CIFS/NFS for Hitachi (task details).....	864
Create high availability pair for migration service properties	867
Create high availability pair for migration (edit).....	867
Create high availability pair for migration (submit).....	875
Create high availability pair for migration (task details).....	883
Create Online Migration Pair service properties.....	886
Create Online Migration Pair (edit).....	887
Create Online Migration Pair (submit).....	907
Create Online Migration Pair (task details).....	926
Create Online Migration Pairs for Multiple Hosts service properties.....	931
Create Online Migration Pairs for Multiple Hosts (edit).....	931
Create Online Migration Pairs for Multiple Hosts (submit).....	950
Create Online Migration Pairs for Multiple Hosts (task details).....	968
Expand Volume Capacity service properties	970
Expand Volume Capacity (edit).....	971
Expand Volume Capacity (submit).....	974
Expand Volume Capacity (task details).....	978
Export VSM configuration information across sites service properties	978
Export virtual storage machine configuration across sites (edit).....	979
Export virtual storage machine configuration across sites (submit).....	979
Export virtual storage machine configuration across sites (task details)....	979
Get IO Control service properties	981
Get IO Control (edit).....	981
Get IO Control (submit).....	988
Get IO Control (task details).....	994
Global-Active Device Setup service properties.....	995
Global-Active Device Setup (edit).....	995
Global-Active Device Setup (submit).....	1006
Global-Active Device Setup (task details).....	1017
Migrate Data for Online Migration Pair service properties.....	1023
Migrate Data for Online Migration Pair (edit).....	1024
Migrate Data for Online Migration Pair (submit).....	1025
Migrate Data for Online Migration Pair (task details).....	1026
Migrate data using high availability pair service properties	1032
Migrate data using high availability pair (edit).....	1032
Migrate data using high availability pair (submit).....	1036
Migrate data using high availability pair (task details).....	1040
Online Migration service properties.....	1044
Online Migration (edit).....	1044

Online Migration (submit).....	1062
Online Migration (task details).....	1078
Remove host from cluster in vCenter service properties.....	1087
Remove host from cluster in vCenter service (edit).....	1087
Remove host from cluster in vCenter service (submit).....	1090
Remove host from cluster in vCenter service (task details)	1093
Remove IO Control service properties	1098
Remove IO Control (edit).....	1098
Remove IO Control (submit).....	1105
Remove IO Control (task details).....	1112
Set IO Control service properties	1112
Set IO Control (edit).....	1112
Set IO Control (submit).....	1119
Set IO Control (task details).....	1126
Smart Allocation for Oracle Databases service properties.....	1126
Smart Allocation for Oracle Databases (edit).....	1127
Smart Allocation for Oracle Databases (submit).....	1150
Smart Allocation for Oracle Databases (task details).....	1164
Appendix C: Notices.....	1167
Notices.....	1167
Index.....	1171

Preface

This document describes how to use the Hitachi Ops Center Automator API.

Intended audience

This document is intended for those who want to use the supplied representational state transfer (REST) API to manage resources and to integrate management operations with existing infrastructure management systems and applications.

To use the API, you must be familiar with the Hitachi Ops Center Automator concepts, terminology, and functionality. You should also have a basic understanding of web services and prerequisite knowledge of:

- XML
- JSON
- REST
- Programming language you will use for the application development or integration

Product version

This document revision applies to Hitachi Ops Center Automator v10.8.2-00 or later.

Release notes

Read the release notes before installing and using this product. They may contain requirements or restrictions that are not fully described in this document or updates or corrections to this document. Release notes are available on the Hitachi Vantara Support Website: <https://knowledge.hitachivantara.com/Documents>.

Referenced documents

Hitachi Ops Center Automator documents:

- *Hitachi Ops Center Automator User Guide*, MK-99AUT001







Hitachi Vantara Portal, <https://knowledge.hitachivantara.com/Documents>

Document conventions

This document uses the following typographic conventions:

Convention	Description
Bold	<ul style="list-style-type: none"> Indicates text in a window, including window titles, menus, menu options, buttons, fields, and labels. Example: Click OK. Indicates emphasized words in list items.
<i>Italic</i>	<ul style="list-style-type: none"> Indicates a document title or emphasized words in text. Indicates a variable, which is a placeholder for actual text provided by the user or for output by the system. Example: <code>pairedisplay -g group</code> <p>(For exceptions to this convention for variables, see the entry for angle brackets.)</p>
Monospace	Indicates text that is displayed on screen or entered by the user. Example: <code>pairedisplay -g oradb</code>
< > angle brackets	<p>Indicates variables in the following scenarios:</p> <ul style="list-style-type: none"> Variables are not clearly separated from the surrounding text or from other variables. Example: <code>Status-<report-name><file-version>.csv</code> Variables in headings.
[] square brackets	Indicates optional values. Example: [a b] indicates that you can choose a, b, or nothing.
{ } braces	Indicates required or expected values. Example: { a b } indicates that you must choose either a or b.
vertical bar	<p>Indicates that you have a choice between two or more options or arguments. Examples:</p> <p>[a b] indicates that you can choose a, b, or nothing.</p> <p>{ a b } indicates that you must choose either a or b.</p>

This document uses the following icons to draw attention to information:

Icon	Label	Description
	Note	Calls attention to additional information.
	Tip	Provides helpful information, guidelines, or suggestions for performing tasks more effectively.
	Important	Highlights information that is essential to the completion of a task.
	Caution	Warns the user of adverse conditions and/or consequences (for example, disruptive operations, data loss, or a system crash).
	CAUTION	Warns the user of a hazardous situation that, if not avoided, could result in major or minor injury.
	WARNING	Warns the user of a hazardous situation which, if not avoided, could result in death or serious injury.

Conventions for storage capacity values

Physical storage capacity values (for example, disk drive capacity) are calculated based on the following values:

Physical capacity unit	Value
1 kilobyte (KB)	1,000 (10^3) bytes
1 megabyte (MB)	1,000 KB or $1,000^2$ bytes
1 gigabyte (GB)	1,000 MB or $1,000^3$ bytes
1 terabyte (TB)	1,000 GB or $1,000^4$ bytes
1 petabyte (PB)	1,000 TB or $1,000^5$ bytes
1 exabyte (EB)	1,000 PB or $1,000^6$ bytes

Logical capacity values (for example, logical device capacity, cache memory capacity) are calculated based on the following values:

Logical capacity unit	Value
1 block	512 bytes

Logical capacity unit	Value
1 cylinder	Mainframe: 870 KB Open-systems: <ul style="list-style-type: none"> ▪ OPEN-V: 960 KB ▪ Others: 720 KB
1 KB	1,024 (2 ¹⁰) bytes
1 MB	1,024 KB or 1,024 ² bytes
1 GB	1,024 MB or 1,024 ³ bytes
1 TB	1,024 GB or 1,024 ⁴ bytes
1 PB	1,024 TB or 1,024 ⁵ bytes
1 EB	1,024 PB or 1,024 ⁶ bytes

Accessing product documentation

Product user documentation is available on the Hitachi Vantara Support Website: <https://knowledge.hitachivantara.com/Documents>. Check this site for the most current documentation, including important updates that may have been made after the release of the product.

Getting help

The [Hitachi Vantara Support Website](https://support.hitachivantara.com/en_us/contact-us.html) is the destination for technical support of products and solutions sold by Hitachi Vantara. To contact technical support, log on to the Hitachi Vantara Support Website for contact information: https://support.hitachivantara.com/en_us/contact-us.html.

[Hitachi Vantara Community](https://community.hitachivantara.com) is a global online community for Hitachi Vantara customers, partners, independent software vendors, employees, and prospects. It is the destination to get answers, discover insights, and make connections. **Join the conversation today!** Go to community.hitachivantara.com, register, and complete your profile.

Comments

Please send us your comments on this document to doc.comments@hitachivantara.com. Include the document title and number, including the revision level (for example, -07), and refer to specific sections and paragraphs whenever possible. All comments become the property of Hitachi Vantara LLC.

Thank you!

Chapter 1: About Hitachi Ops Center Automator API

Hitachi Ops Center Automator is a software solution that gives the necessary tools to automate and simplify end-to-end storage processes, such as provisioning, for storage and data center administrators. The building blocks of the product are prepackaged automation templates known as *Service Templates*. These preconfigured templates are customized to your specific environment and processes creating services that automate complex tasks such as resource provisioning. When configured, Ops Center Automator integrates with existing Hitachi Command Suite applications to automate common infrastructure management tasks by utilizing your existing infrastructure services.

The API is a representational state transfer (REST) interface for the administrative tasks available for managing Hitachi Ops Center Automator. The Ops Center Automator API is Cloud Data Management Interface (CDMI) compliant, which allows for easier integration with applications that make use of the CDMI standard.

The Ops Center Automator REST API use cases provide specific examples for running a number of typical tasks. Use these examples to help configure your operating environment.

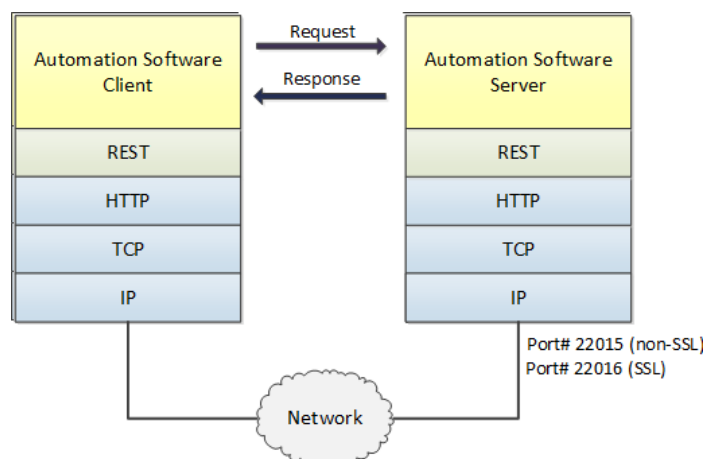
REST architecture

REST is a style of software architecture that can be used with many message formats for web services.

REST uses the HTTP protocol along with a uniform resource identifier (URI) to identify a name of a web resource for requests from the client.

Server responses can either be in XML or JSON.

The following diagram shows a basic overview of a REST client-to-server interaction process.





Note: The default port for an API call is 22016 for SSL connections and 22015 for non-SSL connections.

Hitachi Ops Center Automator API functionality

The Hitachi Ops Center Automator REST API gives easy integration of smart provisioning to other tools.

You can use the following API functions to support processing tasks for existing third-party tools or proprietary applications:

- Run and submit tasks through a POST
- Verify task status through a GET
- Edit service configurations through a PUT
- Deleting an existing service through a DELETE

In addition, you can manage services and task and also obtain user information.

API prerequisites

Hitachi Ops Center Automator needs the following setup to be in place before use:

- All settings in the **Administration** tab of the GUI must be configured (for example: Connection Settings, System Settings, Storage Service Settings). For additional information see the *Hitachi Ops Center Automator User Guide*.
- A target service must be created.

Resources managed through the API

Each entity that you can manage independently in the Automator API is referred to as a resource. The Automator API allows configuration and management access to the following resources:

Resource	Domain	Description
Service	Objects	A service is an instance of a service template that is configured to process tasks, such as provisioning. Services can be classified by usage and type.
Schedule	Objects	Services can be run immediately or on a schedule.
Task	Objects	A task is the running instance of a service and is generated when you run a service. When you submit a service, Automator creates a corresponding task that you can monitor, start, stop, and archive.

Resource	Domain	Description
TaskHistory	Objects	The task history is a log of run tasks.
PropertyDefinition	Objects	<p>A service is an instance of a service template that is configured to perform tasks, such as provisioning. Services can be classified by usage and type.</p> <p>Property definitions that are shared among multiple services are called shared service properties. These properties can include the host name, user ID, and password. As an example, property definitions can be shared across multiple services (such as storage provisioning for third-party server).</p> <p>Note: Property definitions are created and added through Service Builder, which is part of the Hitachi Ops Center Automator tool set.</p>
PropertyValue	Objects	A property value is a value of the service property or property definition. For example, "SB2_user" can be the property value of the property definition "user ID".
ServiceGroup	Objects	A service group is a resource group (such as services and connection destinations) used for controlling access to product features. Resource groups are used in combination with user groups, to control access permission. By assigning resource groups to user groups, you can allow access to functions in Hitachi Ops Center Automator.
Service template	Objects	A service template is a preconfigured template that is customized to your environment for creating automated services.
Property information	Objects	The property information includes IDs that can also be shared across multiple services or tasks.
Property group	Objects	A property group includes information for a group of properties for a service or task.
Task log	Objects	A task log shows the log information for a specified task.
Tag group	Objects	A tag group shows the list of tags that are bound to a group.
Tag	Objects	A tag is a keyword or phrase that help classify and organize content by function, status, or other categories for resource type such as a service, task, or ServiceTemplate.

Resource	Domain	Description
External server connection	Objects	An external server connection is the connection type for the Hitachi Ops Center Automator server.
Host	Objects	The host gives the ID for external server connection.
UserInfo	Other	User information shows information for the user that is currently logged in.
VersionInfo	Other	The Version information is the current Automator version information.

Identifying a resource

resources

To identify a resource to manage, you enter a URL to a resource domain in a web browser.

All URLs for the Ops Center Automator API have the following base or root, uniform resource identifier (URI):

```
https://host:port/Automation/version/domain
```

Where:

- *host* is the virtual IP address or resolvable host name of the Ops Center Automator server, followed by a colon
- *port* is the port number used for connection



Note: The default port number is 22015 (for non-SSL communication) and 22016 (for SSL communication)

- *Automation* is the base name of the collection of Ops Center Automator APIs
- *version* is the version of the Ops Center Automator API
- *domain* is where the resources exist. Most Ops Center Automator resources are found in the *objects* domain

For example:

```
https://172.17.35.70:22016/Automation/v1/objects/
```

Depending on the management action you are performing, the base URI can then be followed by a collection or resource URL.

For example:

- Collection URL

```
https://host:port/Automation/v1/objects/Services
```

- Resource URL

```
https://host:port/Automation/v1/objects/Services/id
```

- Resource URL with action

```
https://host:port/Automation/v1/objects/Services/id/actions
```



Important: Each resource has a unique, static instance identifier. If you must address a fixed set of resources, use this identifier.

Supported HTTP methods

HTTP defines a set of methods that define the actions that can be performed on a resource.

The API supports the following HTTP methods:

GET

Retrieves information about an individual resource or retrieves a list of resources of a given type. GET is a synchronous operation.

POST

Adds (creates) a resource for collections (for example creating a service group or archiving a task). This method also runs an action resource (for example, canceling a service or suspending a schedule).

You must provide values for all of the attributes of a resource that do not have default values. To override a default value, include the attribute and provide an override value for that attribute in the request body.

POST is an asynchronous operation.

PUT

Edits a resource.

When editing a resource, supply values only for the attributes that you want to change. Attributes that are not specified in the request body remain unchanged.

PUT is an asynchronous operation.

DELETE

Deletes a resource.

DELETE is an asynchronous operation.

POST, PUT, and DELETE are asynchronous operations. When a request is submitted for one of these methods, you can only tell whether the action is successful, but you cannot know when the operation is completed.

Security and authentication

Each API request must be authenticated: You must successfully prove your identity to make requests and get responses to those requests.

The Ops Center Automator API uses basic access authentication and authentication by an HSSO token. This allows a user to authenticate with a simple user name and password using HTTP Basic Authentication Access and leverage a simple user name bind to an LDAP server for authentication.

```
WWW-Authenticate: HSSO hssso token
Authorization: HSSO hssso token
```

The Ops Center Automator supports both HTTP and HTTPS protocols. For security purposes, use the HTTPS protocol.

The Ops Center Automator API also uses bearer token with OpenID connect authentication when it works with the Hitachi Ops Center Common Services.

```
Authorization: Bearer bearer_token
```

Resource attributes

Resources share common attributes and structure and can be found in the request header and body, and the response header and body.

Attributes are specified by name/value pairs that describe or define the resources in the PUT (modify or edit) and POST (create or add) methods. These name and value pairs are included in the body of the message.

For example, the URL specification to change the description name of "Oracle ASM" to "Oracle ASM for Sales Department" for a service with an `instanceID` of 633:

```
PUT https://172.17.9.36:22016/Automation/v1/objects/Services/633
```

with body attributes of:

```
{
  "instanceID" : 633,
  "name" : "Oracle ASM",
  "description" : "Oracle ASM for Sales Department",
  "category" : "Storage Services/Provisioning",
  "createTime" : "2014-01-08T14:34:20.000+09:00",
  "modifyTime" : "2014-01-08T14:55:17.000+09:00",
  "serviceGroupName" : "All Resources",
  "serviceGroupID" : 2
}
```

Request header

The request header must contain the following information:

```
Host: host-address
Accept: {application/xml | application/json}
Accept-Language: en
User-Agent: user-agent
Content-Type: {application/xml | application/json}
```

The following table lists the required attributes of the request header for all resources.



Note: The PUT and POST methods need a Content-Type header.

Header	Description	Supported value	Default
Accept	Media-Type* expected by a response	application/json, xml, multipart/form-data**, or text/html**	*/* (json)
Accept-Language	The localization character string expected by the response data.	en (English) or ja (Japanese) only	en
Content-Type	Media-Type* of a request body	application/json, xml, or application/octet-stream**	application/json
X-HTTP-Method-Override	Call a different method from the specified method. Use when PUT, DELETE, or POST are not supported either by proxy or client mounting. Priority is given to <code>_method</code> .	PUT, DELETE, or POST	No default value
Authorization	Specify the authentication information.	HSSO <i>hssso-token</i> , Basic <i>user information</i> , or Bearer <i>bearer-token</i>	No default value

Header	Description	Supported value	Default
Notes: * Only UTF-8 is supported as a character code. ** Only a specific URL is effective.			

Response header

The response header must contain the following:

```
Content-Type: {application/xml | application/json}
```

The following table lists the required elements of the response header common to all resources:

Header	Description	Default
Cache-Control	Performs cache-control on a GET request.	--
Content-Type	Media-Type of the response data.	application/json
Language	The localization character string of the response data.	en
Content-disposition	Defines an attachment.	--
Location	Redirects the recipient to a location other than the Request-URI for completion of the request or identification of a new resource.	--
WWW-Authenticate	Shows the accepted authentication method.	--
Warning	The status of the API server cannot be determined.	

Response job

For responses with the `invoke` action, the job response tracks the status of the request and returns the following:

```
{
  "instanceID":,
  "state":,
```

```

"created":,
"updated":,
"completed":,
"affectedResource":[],
"result":,
"resultType":
}

```

The modified URL is provided under `AffectedResources`.

Input and output formats

When you create/add (POST) or modify/edit (PUT) a resource through the API, you can use JSON (the default format) or XML to specify the resource attributes. When you retrieve (GET) information about a resource, the response is returned as JSON unless you specify XML.

All responses returned through the API are UTF-8 encoded. All request bodies you create for input to the API must also be UTF-8 encoded.

In a JSON request or response body:

- Attributes are name/value pairs. For example, the name/value pair that corresponds to the status attribute of a schedule is:

```
"status": "waiting"
```

- A list of resources is represented by a name/value pair, where the name is the name of the attribute used to identify each resource and the value is a comma-separated list of the resource identifiers. For example, the response body for the access permissions for a resource group can include the following:

```
"accessPermission" : [ "View", "Execute", "Develop", "Modify", "Admin" ]
```

- For a PUT (modify/edit) request, specify only the attributes that you want to change. If you specify an attribute without a value, you will blank out or empty any existing content for that attribute.
- If you are coding your programs/scripts in Python (as are the supplied example files), specify:
 - string entries in quotes
 - number entries without quotes
 - Boolean entries as either `True` or `False` (case sensitive) without quotes



Note: JSON translates Boolean `True` or `False` to lower case (`true` or `false`) in its responses. Follow the syntax rules for the language you are using to write your programs and scripts.

Supported API resources

The following table lists all the resources supported by the Ops Center Automator API.



Note: For additional information on roles, see the *Hitachi Ops Center Automator User Guide*.

Table 1 Service

Request	Method	URI	Minimum Role
Getting a list of services (on page 178)	GET	Automation/v1/objects/Services	Submit
Selecting a service (on page 182)	GET	Automation/v1/objects/Services/{id}	Submit
Editing a service (on page 184)	PUT	Automation/v1/objects/Services/{id}	Submit
Deleting a service (on page 188)	DELETE	Automation/v1/objects/Services/{id}	Modify
Getting a list of service actions (on page 190)	GET	Automation/v1/objects/Services/{id}/actions	Submit
Preparing to submit a service (on page 194)	GET	Automation/v1/objects/Services/{id}/actions/submit	Submit
Submitting a service (on page 197)	POST	Automation/v1/objects/Services/{id}/actions/submit/invoke	Submit
Preparing to reset a service (on page 200)	GET	Automation/v1/objects/Services/{id}/actions/reset	Modify
Resetting the counter of a service (on page 202)	POST	Automation/v1/objects/Services/{id}/actions/reset/invoke	Modify
Preparing to release a service (on page 205)	GET	Automation/v1/objects/Services/{id}/actions/release	Modify
Releasing a service (on page 206)	POST	Automation/v1/objects/Services/{id}/actions/release/invoke	Modify

Request	Method	URI	Minimum Role
Preparing to change the configuration type of a service to maintenance (on page 209)	GET	Automation/v1/objects/Services/{id}/actions/maintenance	Modify
Changing the configuration type of a service to maintenance (on page 211)	POST	Automation/v1/objects/Services/{id}/actions/maintenance/invoke	Modify
Preparing to disable a service (on page 214)	GET	Automation/v1/objects/Services/{id}/actions/disable	Modify
Disabling a service (on page 216)	POST	Automation/v1/objects/Services/{id}/actions/disable/invoke	Modify
Getting service help (on page 218)	GET	Automation/v1/objects/Services/{id}/actions/detailhelp	Submit
Preparing to apply a service template (on page 220)	GET	Automation/v1/objects/Services/{id}/actions/applyTemplate	Modify
Applying a service template (on page 222)	POST	Automation/v1/objects/Services/{id}/actions/applyTemplate/invoke	Submit

Table 2 Schedule

Request	Method	URI	Minimum Role
Getting a list of scheduled services (on page 226)	GET	Automation/v1/objects/Schedules	Submit
Selecting a targeted service schedule (on page 229)	GET	Automation/v1/objects/Schedules/{id}	Submit
Getting a list of scheduled actions (on page 231)	GET	Automation/v1/objects/Schedules/{id}/actions	Submit

Request	Method	URI	Minimum Role
Preparing to cancel a scheduled service (on page 234)	GET	Automation/v1/objects/Schedules/{id}/actions/cancel	Submit
Canceling a scheduled service (on page 236)	POST	Automation/v1/objects/Schedules/{id}/actions/cancel/invoke	Submit
Preparing to suspend a scheduled service (on page 239)	GET	Automation/v1/objects/Schedules/{id}/actions/suspend	Submit
Suspending a scheduled service (on page 241)	POST	Automation/v1/objects/Schedules/{id}/actions/suspend/invoke	Submit
Preparing to resume a scheduled service (on page 243)	GET	Automation/v1/objects/Schedules/{id}/actions/resume	Submit
Resuming a scheduled service (on page 245)	POST	Automation/v1/objects/Schedules/{id}/actions/resume/invoke	Submit

Table 3 Task

Request	Method	URI	Minimum Role
Getting a list of tasks (on page 248)	GET	Automation/v1/objects/Tasks	Submit
Selecting a task (on page 251)	GET	Automation/v1/objects/Tasks/{id}	Submit
Getting a list of task actions (on page 254)	GET	Automation/v1/objects/Tasks/{id}/actions	Submit
Preparing to stop a task (on page 257)	GET	Automation/v1/objects/Tasks/{id}/actions/stop	Submit
Stopping a task (on page 259)	POST	Automation/v1/objects/Tasks/{id}/actions/stop/invoke	Submit
Preparing to force stop a task (on page 262)	GET	Automation/v1/objects/Tasks/{id}/actions/forcestop/	Submit

Request	Method	URI	Minimum Role
Forcibly stopping a task (on page 264)	POST	Automation/v1/objects/Tasks/{id}/actions/forcestop/invoke	Submit
Preparing to resubmit a task (on page 266)	GET	Automation/v1/objects/Tasks/{id}/actions/resubmit	Submit
Resubmitting a task (on page 269)	POST	Automation/v1/objects/Tasks/{id}/actions/resubmit/invoke	Submit
Guide to archiving a task (on page 273)	DELETE	Automation/v1/objects/Tasks/{id}	Modify
Retrieving information to archive a task (on page 274)	GET	Automation/v1/objects/Tasks/{id}/actions/archive	Modify
Archiving a task (on page 276)	POST	Automation/v1/objects/Tasks/{id}/actions/archive/invoke	Modify
Preparing to rerun a task from the failed step (on page 278)	GET	Automation/v1/objects/Tasks/{id}/actions/rerunStart	Submit
Rerunning a task from the failed step (on page 280)	POST	Automation/v1/objects/Tasks/{id}/actions/rerunStart/invoke	Submit
Preparing to rerun a task after the failed step (on page 282)	GET	Automation/v1/objects/Tasks/{id}/actions/rerunStepStart	Submit
Rerunning a task after the failed step (on page 284)	POST	Automation/v1/objects/Tasks/{id}/actions/rerunStepStart/invoke	Submit
Updating a task (on page 286)	PUT	Automation/v1/objects/Tasks/{id}	Submit
Preparing to respond to a task (on page 290)	GET	Automation/v1/objects/Tasks/{id}/actions/response	Submit
Responding to a task (on page 292)	POST	Automation/v1/objects/Tasks/{id}/actions/response/invoke	Submit

Table 4 Task history

Request	Method	URI	Minimum Role
Getting a list of task histories (on page 295)	GET	Automation/v1/objects/TaskHistories	Submit
Deleting task histories (on page 299)	DELETE	Automation/v1/objects/TaskHistories	Modify
Selecting a task history (on page 301)	GET	Automation/v1/objects/TaskHistories/{id}	Submit
Deleting a task history (on page 303)	DELETE	Automation/v1/objects/TaskHistories/{id}	Modify
Getting a list of task history actions (on page 305)	GET	Automation/v1/objects/TaskHistories/{id}/actions	Submit

Table 5 Property Definition

Request	Method	URI	Minimum Role
Getting a list of property definitions (on page 307)	GET	Automation/v1/objects/PropertyDefinitions	Submit
Getting a property definition (on page 310)	GET	Automation/v1/objects/PropertyDefinitions/{id}	Submit
Getting a list of property definitions actions (on page 312)	GET	Automation/v1/objects/PropertyDefinitions/{id}/actions	Submit

Table 6 Property Value

Request	Method	URI	Minimum Role
Getting a list of property values (on page 314)	GET	Automation/v1/objects/PropertyValues	Submit

Request	Method	URI	Minimum Role
Getting a property value (on page 317)	GET	Automation/v1/objects/PropertyValues/{id}	Submit
Editing a specified property value (on page 319)	PUT	Automation/v1/objects/PropertyValues/{id}	Modify
Editing multiple instances of a property value (on page 321)	PUT	Automation/v1/objects/PropertyValues	Modify
Getting a list of property values actions (on page 325)	GET	Automation/v1/objects/PropertyValues/{id}/actions	Submit

Table 7 Service group

Request	Method	URI	Minimum Role
Getting a list of service groups (on page 327)	GET	Automation/v1/objects/ServiceGroups	Submit
Creating a service group (on page 329)	POST	Automation/v1/objects/ServiceGroups	Admin
Selecting a service group (on page 331)	GET	Automation/v1/objects/ServiceGroups/{id}	Submit
Editing a service group (on page 333)	PUT	Automation/v1/objects/ServiceGroups/{id}	Admin
Deleting a service group (on page 336)	DELETE	Automation/v1/objects/ServiceGroups/{id}	Admin
Getting a list of service group actions (on page 337)	GET	Automation/v1/objects/ServiceGroups/{id}/actions	Submit
Preparing to assign a service group to a user group with a role (on page 340)	GET	Automation/v1/objects/ServiceGroups/{id}/actions/assign	Admin and User management

Request	Method	URI	Minimum Role
Assigning a service group to a user group (on page 342)	POST	Automation/v1/objects/ServiceGroups/{id}/actions/assign/invoke	Admin and User management
Preparing to unassign a service group (on page 345)	GET	Automation/v1/objects/ServiceGroups/{id}/actions/unassign	Admin and User management
Unassigning a service group (on page 347)	POST	Automation/v1/objects/ServiceGroups/{id}/actions/unassign/invoke	Admin and User management

Table 8 Service template

Request	Method	URI	Minimum Role
Getting a list of service templates (on page 350)	GET	Automation/v1/objects/ServiceTemplates	Modify
Selecting a service template (on page 353)	GET	Automation/v1/objects/ServiceTemplates/{id}	Modify
Deleting a service template (on page 356)	DELETE	Automation/v1/objects/ServiceTemplate/{id}	Develop
Getting a list of service template actions (on page 357)	GET	Automation/v1/objects/ServiceTemplates/{id}/actions	Modify
Preparing to import a service template (on page 360)	GET	Automation/v1/services/ServiceTemplates/actions/import	Develop
Importing a service template (on page 362)	POST	Automation/v1/services/ServiceTemplates/actions/import/invoke	Develop
Preparing to export a service template (on page 364)	GET	Automation/v1/objects/ServiceTemplates/{id}/actions/export	Submit
Exporting a service template (on page 366)	POST	Automation/v1/objects/ServiceTemplates/{id}/actions/export/invoke	Develop

Request	Method	URI	Minimum Role
Getting service template help (on page 368)	GET	Automation/v1/objects/ServiceTemplates/{id}/actions/detailhelp	Modify
Preparing to bind and run a service template (on page 369)	GET	Automation/v1/objects/ServiceTemplates/{id}/actions/bind	Modify
Binding and running a service template (on page 372)	POST	Automation/v1/objects/ServiceTemplates/{id}/actions/bind/invoke	Modify

Table 9 Property information

Request	Method	URI	Minimum Role
Getting property information (on page 375)	GET	Automation/v1/objects/PropertyInformations	Submit

Table 10 Property group

Request	Method	URI	Minimum Role
Getting a list of property groups (on page 380)	GET	Automation/v1/objects/PropertyGroups	Submit

Table 11 Task log

Request	Method	URI	Minimum Role
Getting a task log (on page 382)	GET	Automation/v1/objects/TaskLogs	Submit

Table 12 Tag group

Request	Method	URI	Minimum Role
Getting a list of tag groups (on page 385)	GET	Automation/v1/objects/TagGroups	Submit

Table 13 Tag

Request	Method	URI	Minimum Role
Getting a list of tags for a resource (on page 388)	GET	Automation/v1/objects/Tags	Submit

Table 14 External server connection

Request	Method	URI	Minimum Role
Getting a list of external server connections (on page 392)	GET	Automation/v1/objects/ExternalServerConnections	Submit

Table 15 Host

Request	Method	URI	Minimum Role
Getting a list of hosts (on page 394)	GET	Automation/v1/objects/Hosts	Submit

Table 16 Storage systems

Request	Method	URI	Minimum Role
Getting a list of storage systems (on page 397)	GET	Automation/v1/objects/StorageSystems	Submit

Table 17 Other

Request	Method	URI	Minimum Role
Getting user information (on page 399)	GET	Automation/v1/user	Submit
Getting the version information (on page 400)	GET	Automation/v1/configuration/version	Submit

Common resource attributes

The API responses present the following set of Cloud Data Management Interface (CDMI)-based attributes that provide hierarchical reference for the request.

Table 18 Service

Attribute	Type	Description	HQL::filter applicable?
instanceID	long	Instance identifier	Y
name	string	Service display name. Internationalization (i18n) and localization (l10n) of name is supported.	Y
description	string	Description of the resource	Y
tags	string	Category (tag) information, listed as comma-separated values (csv)	N
serviceTemplateName	string	Service template name which the service is based on.	Y
createTime	ISO8601String	Creation date and time of the service	Y
modifyTime	ISO8601String	Updated date and time of the service	Y
serviceState	enum	Status of the service. Possible values are: <ul style="list-style-type: none"> ▪ debug ▪ test ▪ release ▪ disabled ▪ maintenance 	Y
serviceGroupName	string	Name of service group to which the service belongs.	Y

Attribute	Type	Description	HQL::filter applicable?
iconURL	URLString	Icon image of the URL	N
vendorName	string	Display name of the vendor. Internationalization (i18n) and localization (i10n) of name is supported.	Y
version	string	Version of the service template	Y
lastSubmitTime	ISO8601String	Date and timestamp of the last submitted login time for a user.	Y
favorite	Boolean	Returns <code>True</code> if the service is in the list of favorites of the logged-in user.	Y
failedCount	int	Number of failed tasks	Y
completedCount	int	Number of successful tasks	Y
lastFailedTime	ISO8601String	The time at which a task that runs this service last failed	Y
resetTime	ISO8601String	Time at which the counter was reset	Y
executedCount	int	Number of finished (failed or successful) tasks	Y
latest	Boolean	Returns <code>True</code> if the service uses a latest template.	Y
imageURL	URLString	Absolute path information for ImageURL.	N
supportedScheduleType	enum	Schedule types supported by the service. The types	Y

Attribute	Type	Description	HQL::filter applicable?
		are a subset of those supported by the template that was used to create the service. Values are listed as comma-separated values. Possible values are: <ul style="list-style-type: none"> ▪ immediate ▪ schedule ▪ recurrence 	
supportedActionType	string	List of supported actions (such as "forciblyStop" or "retry") of task	Y
submitCount	int	Number of times this service was submitted.	Y
serviceTemplateID	long	ID of the template that was used to create this service	Y
serviceGroupID	long	ID of the service group to which this service belongs	Y

Table 19 Schedule

Attribute	Type	Description	HQL::filter applicable?
instanceID	long	ID of the instance of the task	Y
name	string	Task name	Y
submitter	string	Name of the user who submitted the task	Y
status	enum	Status of a fixed run schedule. This the state that generates	Y

Attribute	Type	Description	HQL::filter applicable?
		<p>a task. Possible values are:</p> <ul style="list-style-type: none"> ▪ Under execution - This state does not generate a task. ▪ Completion - Indicates running (schedule is being run) ▪ Complete - Completed schedule. 	
scheduleType	enum	<p>Type of schedule. Possible values are:</p> <ul style="list-style-type: none"> ▪ immediate ▪ schedule ▪ recurrence 	Y
createTime	ISO8601String	Submit date and time of schedule	Y
modifyTime	ISO8601String	Date and time that the task was modified.	Y
description	string	Description of submitted task	Y
scheduleStartTime	ISO8601String	Start date and time of scheduled or recurring task	Y
recurrenceInterval	enum	<p>Interval type of recurring task. Possible values are:</p> <ul style="list-style-type: none"> ▪ daily ▪ weekly ▪ monthly 	Y

Attribute	Type	Description	HQL::filter applicable?
recurrenceMinutes	int	Valid only if <code>daily</code> is specified at <code>recurrenceInterval</code> . Specify the time interval in minutes. Valid values are 60,120,180,240,360,480,720,1440. When omitted, 1440 is assumed.	N
recurrenceDayOfWeek	string	Interval of weekly job by day of the week. Comma-separated values are 1 (Sunday) to 7 (Saturday).	N
recurrenceDayOfMonth	string	Recurrence of monthly job by month. Comma-separated values are 1 (January) to 12 (December).	N
recurrenceLastDayOfMonth	Boolean	Specify whether to run a task on the last day of the month.	Y
recurrenceStartDate	ISO8601String	Start date of recurring task	Y
recurrenceTime	string	Start time of recurring task.	Y
serviceState	enum	Status of service. Possible values are: <ul style="list-style-type: none"> ▪ debug ▪ test ▪ release ▪ maintenance 	Y
serviceID	long	ID of service	Y

Table 20 Task

Attribute	Type	Description	HQL::filter applicable?
instanceID	long	ID instance of the task	Y
name	string	Name of the task	Y
status	enum	Status of the task. Possible values are: <ul style="list-style-type: none"> failed completed canceled inProgressTerminating inProgressWithError waitingForInput inProgress suspended waiting longRunning 	Y
startTime	ISO8601String	Start date and time of the task	Y
completionTime	ISO8601String	End date and time of the task	Y
scheduledStartTime	ISO8601String	Scheduled date and time of the task.	Y
submitter	string	Name of the user who submits the task	Y
submitTime	ISO8601String	Date and time of the task.	Y
modifyTime	ISO8601String	Date and time the task was last updated.	Y
serviceState	enum	State of the service to which this task	Y

Attribute	Type	Description	HQL::filter applicable?
		<p>belongs. Possible values are:</p> <ul style="list-style-type: none"> ▪ debug ▪ test ▪ release ▪ maintenance ▪ buildDebug 	
scheduleType	enum	<p>Schedule type of the task. Possible values are:</p> <ul style="list-style-type: none"> ▪ immediate ▪ schedule ▪ recurrence 	Y
description	string	Description of the task, provided by the user who submits the task.	Y
serviceName	string	Service display name. Internationalization (i18n) and localization (i10n) of name is supported.	Y
tags	string	Category (tag) information listed as comma-separated values	N
recurrenceInterval	enum	<p>Interval type of recurring task. Possible values are:</p> <ul style="list-style-type: none"> ▪ daily ▪ weekly ▪ monthly 	Y
recurrenceTime	string	Exec time of day for recurrence task	Y

Attribute	Type	Description	HQL::filter applicable?
recurrenceStartDate	ISO8601String	Start date of recurring task	Y
serviceGroupName	string	Service group to which the task belongs. The name must be the same as the service group that is associated with the service to which the task belongs.	Y
toDo	Boolean	A flag that the task marks as to-do.	Y
notes	string	Additional information regarding the task.	Y
stepStartTime	ISO8601String	Start time of a long-running step.	Y
supportedActionType	string	List of supported actions (such as "forciblyStop" or "retry") of task	Y
serviceTemplateID	long	ID of the service template that was used to run the task.	Y
scheduleID	long	Definitions (schedule) for the corresponding task.	Y
serviceGroupID	long	ID of the service group to which the task belongs. The ID must be the same as that of the service group that is associated with the service to which the task belongs.	Y

Attribute	Type	Description	HQL::filter applicable?
serviceID	long	ID of the service to which the task belongs.	Y

Table 21 Task history

Attribute	Type	Description	HQL::filter applicable?
instanceID	long	ID of the task history instance	Y
name	string	Name of the task	Y
submitter	string	Name of the user who submitted the task	Y
serviceName	string	Service name associated with the task.	Y
tags	string	Category information	Y
scheduleType	enum	Schedule type of the task. Possible values are: <ul style="list-style-type: none"> ▪ immediate ▪ schedule ▪ recurrence 	Y
scheduledStartTime	ISO8601String	Scheduled date and time of the task	Y
startTime	ISO8601String	Actual start date and time of the task	Y
completionTime	ISO8601String	End date and time of the task	Y
stepStartTime	ISO8601String	Step start time of the task	Y

Attribute	Type	Description	HQL::filter applicable?
recurrenceInterval	enum	Interval type. Possible values are: <ul style="list-style-type: none"> ▪ daily ▪ weekly ▪ monthly 	Y
recurrenceMinutes	int	Valid only if daily is specified at <code>recurrenceInterval</code> . Specify the time interval in minutes. Valid values are 60,120,180,240,360,480,720,1440. When omitted, 1440 is assumed.	N
recurrenceDayOfWeek	string	Interval of weekly job, as DayOfWeek (1:Sun to 7:Sat), csv.	N
recurrenceDayOfMonth	string	Interval of monthly job, run specified DayOfMonth, csv.	N
executeLastDayOfMonth	Boolean	Returns <code>True</code> , run on the last day of the month.	Y
recurrenceTime	string	Start time of recurring task	Y
archiveTime	ISO8601String	Date and time the task was archived	Y
taskId	long	Task identifier	Y
submitTime	ISO8601String	Date and time of the task was created	Y
recurrenceStartDate	ISO8601String	Start date of the recurring task.	Y

Attribute	Type	Description	HQL::filter applicable?
status	enum	Status of the task. Possible values are: <ul style="list-style-type: none"> ▪ waiting ▪ holding ▪ inprogress ▪ awaiting response ▪ abnormal end ▪ suspended ▪ canceled ▪ completed ▪ failed 	Y
description	string	Description of the task.	Y
serviceState	enum	State of the service to which this task belongs. Possible values are: <ul style="list-style-type: none"> ▪ test ▪ release ▪ maintenance ▪ buildDebug 	Y
toDo	Boolean	The to-do flag that is applied to the task	Y
notes	string	Additional information for task.	Y
serviceGroupName	string	Service group to which the task belongs. The name must be the same as the service group that is associated with the service to which the task belongs.	Y

Attribute	Type	Description	HQL::filter applicable?
serviceGroupID	long	ID of the service group to which the task belongs. The ID is the same as that of the service group that is associated with the service to which the task belongs.	Y

Table 22 Property definition

Attribute	Type	Description	HQL::filter applicable?
instanceID	long	ID of the instance.	Y
keyName	string	Key name of the property. The name must be in ASCII format and can be up to 128 characters long.	Y
displayName	string	Display name of the property. Internationalization (i18n) and localization (i10n) of name is supported.	N Note: Localized string cannot be filtered.
defaultValue	string	Default value of the property.	Y
type	enum	Type of the property. Possible values are: <ul style="list-style-type: none"> ▪ boolean ▪ integer ▪ string ▪ double ▪ timestamp ▪ password 	Y

Attribute	Type	Description	HQL::filter applicable?
		<ul style="list-style-type: none"> list file 	
visibility	enum	<p>Access control (or visibility) for a service property. Possible values are:</p> <ul style="list-style-type: none"> exec work config <p>If the property is set to <code>exec</code>, run parameters for submitting tasks are visible to users with the Submit role. If the property is set to <code>work/config</code>, configuration parameters are visible only to users with the Modify role.</p>	Y
scope	enum	<p>Scope of the property. Possible values are:</p> <ul style="list-style-type: none"> share local <p>If the property value is set to <code>share</code>, the property can be shared with other service instances. If the value is set to <code>local</code>, the property cannot be shared.</p>	Y

Attribute	Type	Description	HQL::filter applicable?
description	string	Description of the property. Internationalization (i18n) and localization (i10n) of name is supported. This value can be localized through <code>resource.properties</code> .	N Note: A localized string cannot be filtered.
mode	enum	Mode attribute of the property. Possible values are: <ul style="list-style-type: none"> ▪ in ▪ out ▪ inout in is used for submit/config. out for taskdetail	Y
required	Boolean	If True, make sure that the property is specified during the submit action.	Y
maxLength	integer	Maximum length for a string property.	Y
minLength	integer	Minimum length for a string property.	Y
minValue	string	Minimum value for a numeric property.	Y
maxValue	string	Maximum value for a numeric property.	Y
pattern	string	Regular expression pattern for validate string/password property.	Y

Attribute	Type	Description	HQL::filter applicable?
valueList	string	List of values shown as comma-separated values (CSV).	Y
propertyGroupName	string	Property group name.	Y
validationScript	string	Validates function for input property, in Javascript. An API call can be used to verify the input through this function. Function (propertyValue, language):string. Returns error message if a value is not valid. Otherwise, returns nothing.	N
readOnly	Boolean	Returns <code>True</code> if the property is locked or hidden.	N
hidden	Boolean	Returns <code>True</code> if the property is hidden.	N
reference	Boolean	Whether the value of the property is referring other property values.	N
serviceTemplateID	long	ID of the related service template	Y

Table 23 Property value

Attribute	Type	Description	HQL::filter applicable?
instanceID	long	ID of the instance.	Y

Attribute	Type	Description	HQL::filter applicable?
type	enum	Type of the property. Possible values are: <ul style="list-style-type: none"> ▪ boolean ▪ integer ▪ string ▪ double ▪ timestamp ▪ password ▪ list ▪ file 	Y
keyName	string	Key name of the property. The name must be in ASCII format and can be up to 128 characters long.	Y
value	string	Current value of the property.	Y
readOnly	Boolean	Returns <code>True</code> if the property is locked or hidden	Y
hidden	Boolean	Returns <code>True</code> if the property is hidden	Y
serviceID	long	Service identifier of the resource.	Y
scheduleID	long	Schedule identifier of the resource.	Y
taskID	long	Task identifier of the resource.	Y

Table 24 Service group

Attribute	Type	Description	HQL::filter applicable?
instanceID	long	ID of the Instance.	Y

Attribute	Type	Description	HQL::filter applicable?
objectID	string	Group identifier of the resource.	Y
name	string	Service group name (name can be up to 62 characters long)	Y
description	string	Description (name can be up to 79 characters long).	Y

Table 25 User group

Attribute	Type	Description	HQL::filter applicable?
instanceID	string	A user group's ID	N
applicationType	string	Product name	N
deviceType	string	Unit type	N
deviceNumber	string	Unit number	N
name	string	User group name	N
description	string	Description of a user group	N
groupType	string	Type of group Note: For a built-in user-group, Automator shows as "Builtin"	N
distinguishedName	string	A distinctive secondary name	N
domainName	string	Name of the domain	N
role	IRoleVO	User group role	N

Table 26 User info

Attribute	Type	Description	HQL::filter applicable?
userName	string	User name	N
accessPermission	string[]	Access permissions associated with the user	N
fullName	string	Full user name	N
description	string	User description	N
email	string	User email address	N
resourceGroup	ResourceGroup[]	Access permissions associated with the user for each resource group	N
logonTime	ISO8601String	Contains the last logon date/time of the user	N

Table 27 Resource group

Attribute	Type	Description	HQL::filter applicable?
instanceID	string	Resource group ID instance	N
name	string	Resource group name	N
description	string	Description of the resource group	N
accessPermission	string[]	Access permissions associated with the user of a resource group	N

Table 28 Version info

Attribute	Type	Description	HQL::filter applicable?
productName	string	The product name	N
productVersion	string	The product version	N
apiVersion	string	The API version	N

Table 29 ServiceTemplate

Attribute	Type	Description	HQL::filter applicable?
instanceID	long	The instance ID	N
keyName	string	The service template key name (ASCII max 64 length)	N
displayName	string	The service template display name (can be i18n/i10n, max 64 length)	N
iconURL	URLString	The URL string	Y
vendorID	string	The vendor ID (FQDN-like style identifier)	N
version	string	The version of the service template	N
vendorName	string	The display name of the vendor, can be i18n/i10n	N
tags	string	The list of tag names for the template applied.	Y
createTime	List of tag names the template applied.	The registered date time of the service template	N
modifyTime	ISO8601String	The updated date time of the service template	N

Attribute	Type	Description	HQL::filter applicable?
description	string	The description of the service template, short version	N
releaseState	enum	The release status of the service template archive. Possible values are: <ul style="list-style-type: none"> ▪ debug ▪ release 	N
latest	boolean	This is the latest version of the service template. It is only set for a released service.	N
imageUrl	URLString	The image URL for the overview-image	Y
supportedScheduleType	enum	Support schedule types that the Service template can apply. Possible values are: <ul style="list-style-type: none"> ▪ immediate ▪ schedule ▪ recurrence 	N
supportedActionType	string	List of supported actions (such as "forciblyStop" or "retry") of task	Y
needVUP	boolean	The template with services that is waiting to apply this version	N (the system -- unidentified)
componentOutdated	boolean	The template is waiting to create a new version and is currently using an outdated component.	N (the system -- unidentified)

Attribute	Type	Description	HQL::filter applicable?
usedServices	int	The number of services being used by the template	N
usedTemplates	int	The number of templates being used	N

Table 30 Property information

Attribute	Type	Description	HQL::filter applicable?
instanceID	long	The instance ID	N
keyName	string	The key name of the property (ASCII, max 128 length)	N
displayName	string	The display name of the property (i18n/ i18n)	Y Note: Localized string cannot be filtered.
defaultValue	string	The default value of the property, defined in a service template	N
value	string	The current value of the property	N
type	enum	Type of property. Possible values are: <ul style="list-style-type: none"> ▪ boolean ▪ integer ▪ string ▪ double ▪ timestamp ▪ password ▪ list ▪ file 	N

Attribute	Type	Description	HQL::filter applicable?
visibility	enum	<p>Visibility of the property that represents access control for a service property. Possible values are:</p> <ul style="list-style-type: none"> ▪ exec ▪ work ▪ config <p>exec parameter is visible for submit user on submit/task details. config parameter is only visible for expert user.</p>	N
scope	enum	<p>The scope of the property. Possible values are:</p> <ul style="list-style-type: none"> ▪ local ▪ share <p>Shared property will share with different service instance.</p>	N
description	string	The description of the property. This value can be localize through resource properties.	<p>Y</p> <p>Note: Localized string cannot be filtered.</p>
mode	enum	<p>Mode attribute of the property. Possible values are:</p> <ul style="list-style-type: none"> ▪ in ▪ out ▪ inout <p>in is used for submit/config.</p>	N

Attribute	Type	Description	HQL::filter applicable?
		out for taskdetail.	
required	boolean	Returns <code>True</code> , it is required that the property be specified during the submit action.	N
maxLength	int	The max length for string based property	N
minLength	int	The min length for string based property	N
minValue	string	The min value for numeric property	N
maxValue	string	The max value for numeric property	N
pattern	string	The "string"/"password" property [regular expression pattern for validate]	N
valueList	string	The CSV list of value, in "List" type	N
propertyGroupName	string	The Property Group name	N
validationScript	string	The validate function for input property, in javascript. API calls can verify their input through the function. Function(propertyValue, language):string. Return error message if value is not valid. Otherwise, return nothing.	Y

Attribute	Type	Description	HQL::filter applicable?
readOnly	boolean	Returns <code>True</code> if the property is locked or hidden	Y
hidden	boolean	Returns <code>True</code> if the property is hidden	Y
reference	boolean	This represents the value defined as a variable. It replaces the referred value. PUT for the value will be ignored. GUI will display this value as read-only.	Y
serviceTemplateID	long	The related service template	N
serviceID	long	The related service	N
taskID	long	The related taskID	N
scheduleID	long	The related schedule	N

Table 31 PropertyGroup

Attribute	Type	Description	HQL::filter applicable?
keyName	string	The identifier name of the property group	N
displayName	string	The user friendly name of the property group	N
description	string	The description of the group	N
ordinal	int	The ordinal of the group. Note: The service window will display by the order.	N

Attribute	Type	Description	HQL::filter applicable?
validationScript	string	This is the validate function for input property, in javascript. API calls can verify their input through the function. Function(propertyValue[], language):string[]. Return error messages as string array. if value is not valid. Otherwise, return nothing.	N
display	enum	List of windows that the property group uses as a display property. Possible values are: <ul style="list-style-type: none"> ▪ submit ▪ config ▪ taskdetail 	N
configViewURL	URLString	UI information for the group.	N
configEditURL	URLString	UI information for the group.	N
submitViewURL	URLString	UI information for the group.	N
submitEditURL	URLString	UI information for the group.	N
taskDetailURL	URLString	UI information for the group.	N

Table 32 ResponseInput

Attribute	Type	Description	HQL::filter applicable?
dialogText	string	Body of input response dialog box	N
labelButton0	string	Choice	N
labelButton1	string	Choice	N
labelButton2	string	Choice	N
labelButton3	string	Choice	N
labelButton4	string	Choice	N
labelButton5	string	Choice	N
labelButton6	string	Choice	N
labelButton7	string	Choice	N
labelButton8	string	Choice	N
labelButton9	string	Choice	N
screenURL	string	Relative path to start custom UI	N
taskId	long	The taskId	N

Attribute	Type	Description	HQL::filter applicable?
instanceID	long	The instanceID	N
text	string	The text	N
totalSize	long	The total size of a task log (Byte)	N
readSize	long	The size of the acquired task log (Byte)	N
lineCount	long	The number of lines of the acquired task log	N

Attribute	Type	Description	HQL::filter applicable?
offset	long	The offset specified at the time of acquisition (Byte)	N
reverse	boolean	Returns <code>True</code> if you used the offset as a terminal point	N

Table 33 Tag

Attribute	Type	Description	HQL::filter applicable?
instanceID	long	The instanceID	N
name	string	The tag name (max length = 256)	N
tagGroupID	long	The group ID for the Tag	

Table 34 TagGroup

Attribute	Type	Description	HQL::filter applicable?
instanceID	long	ID of the instance	N
name	string	The tag group name (max length = 256)	N
tags	long	The list of tag names, as CSV	Y

Table 35 ExternalServer Connection

Attribute	Type	Description	HQL::filter applicable?
instanceID	long	The instance ID.	N
name	string	The external server connection name.	N

Attribute	Type	Description	HQL::filter applicable?
createTime	ISO8601String	The time the connection was created.	N
modifyTime	ISO8601String	The time the connection was last modified.	N
productName	string	The product name that operates with DeviceManager/ vCenter.	N
protocol	string	The access protocol (for every product) and the current support condition for http and https .	N
ipAddress	string	The IP Address (v4, v6) or hostname.	N
port	integer	The port number.	N
userID	string	The user ID used for the connection.	N
password	string	The user password of userID. Note: The password is not returned at the time of acquisition and is not updated during a null period. In addition, "" is specified when clearing a password.	Y
status	enum	State of the connection. Possible values are: <ul style="list-style-type: none"> ▪ success ▪ error ▪ unknown 	N

Attribute	Type	Description	HQL::filter applicable?
active	boolean	Status flag of linked HRpM in the case of Device Manager.	N
connectedTime	ISO8601String	The last connected time.	N
useProxy	boolean	Returns True if you use proxy.	N
proxyHost	string	Returns the host name or IP address of proxy if you use proxy.	N
proxyPort	integer	Returns the port number if you use proxy. If not, this attribute is not shown.	N
proxyAuthenticate	enum	Returns the proxy authentication type (basic or digest) if you use proxy. If not, "none" is returned.	N
proxyUser	string	Returns the user ID if you use proxy.	N

Table 36 Host

Attribute	Type	Description	HQL::filter applicable?
instanceID	string	Instance identifier	N
hostName	string	The host name acquired from	N
hostID	long	The host ID acquired from Device Manager	N
wwn	string	The WWN acquired from Device Manager	N

Attribute	Type	Description	HQL::filter applicable?
wwnNickname	string	The WWN nickname acquired from Device Manager	N
iscsiName	string	The iSCSI name acquired from Device Manager	N
ipAddress	string	The IP address info acquired from Device Manager	N
operatingSystem	string	The operating system info acquired from Device Manager	N
capacityInKb	long	The capacity in Kb info acquired from Device Manager	N
cluster	string	The cluster info acquired from Device Manager	N
model	string	The model info acquired from Device Manager	N
hostType	string	The type info acquired from Device Manager	N
fileServerType	string	The file server type info acquired from Device Manager	N
deviceManagerName	string	The Device Manager name info acquired from Device Manager.	N

Attribute	Type	Description	HQL::filter applicable?
displayName	string	The name displayed for a host. Note: This is usually same value as the <code>hostName</code> . This also shows the ":Device Manager name" behind the host name.	N
hostInfoID	long	The ID of the host	N
externalServerConnectionID	long	The <code>instanceID</code> of the connection information on Device Manager	N

Table 37 StorageSystem

Attribute	Type	Description	HQL::filter applicable?
instanceID	string	Instance identifier	Y
storageArrayID	long	Unique ID of Device Manager for the storage device.	Y
name	string	Name of the storage device	Y

Attribute	Type	Description	HQL::filter applicable?
displayName	string	Display name of the storage device. Note: This is usually the same value as the name of the storage device. However, if there is more than one storage device with the same name on the list, it is not differentiated in the window. So if the name is duplicated, the Device Manager name is added after the storage device name.	Y
storageSystemInfoID	long	ID of the StorageSystemInfo	Y
externalServerConnectionID	long	The <code>instanceID</code> of the connection to Device Manager.	Y

Query string

The query string describes a resource request from the client side and shows information for controlling the format of the response.

The following table describes and lists the values for the supported parameters of a query string:

Parameter	Description	Value	Default	Range	Target
HQL::filter	Perform filtering on a specified column and conditions.	Specify query filter separately.	N/A	N/A	GET Collection

Parameter	Description	Value	Default	Range	Target
HQL::offset	Specify the beginning line offset to acquire. offset=pageSize*(page-1)	0,1,2,...	0	0 to 2147483647	GET Collection
HQL::count	Specify the maximum number of the objects included in a response. When 0 is specified, acquire all the objects. When the total of count and offset exceeds 2147483647, acquire the object from the value specified as the offset to the 2147483647th.	0,1,2,3,...	100	0 to 2147483647	GET Collection
HQL::fields	Specify the field included in a return information.	N/A	N/A	N/A	GET Collection
HQL::sortBy	Sort in a specify column.	<column>[{ASC DESC}](, <column>[{ASC DESC}])*	ASC	N/A	GET Collection

Parameter	Description	Value	Default	Range	Target
page	Acquire the information on a specify page. It is necessary to specify with <code>pageSize</code> . Priority is given over offset, and it changes into offset and is interpreted.	1,2,3,...	N/A	1 to 2147483647	GET Collection
pageSize	Specify a page size. It becomes the maximum number of objects to return. Priority is given over <code>HQL::count</code> and it is interpreted as the count. When 0 is specified, this field acquires all the objects.	0,1,2,3,...	N/A	0 to 2147483647	GET Collection
alt	Specify the format treated instead of a Content-Type/Accept header. The feature for testing by simple clients, e.g. a browser	>xml json	N/A	N/A	All the methods
_method	Call a different method than the specified one.	PUT POST DELETE	N/A	N/A	All the methods

Parameter	Description	Value	Default	Range	Target
	Use when PUT, DELETE, or POST are not supported by proxy or client mounting policies. _method is given priority over X-HTTP-Method-Override.				

Specifying pageSize and page parameters

The `pageSize` specifies the number of lines on a page to use for a service list, for example, or the number of lines on a GUI display. You can specify the `pageSize` (such as 100 lines per page) and you can also specify the page number in a request.

Since the total number of resources and the number of pages can be accessed in the pagination object that is returned through the `page` and `pageSize` parameters, the user must be able to determine the location of the target data.

Use the `page` and `pageSize` to calculate the `HQL::offset`. If the range of the `HQL::offset` is exceeded, Hitachi Ops Center Automator returns a `Bad Request` response (status code 400). Moreover, when the sum total of the value offset and `pageSize` exceeds 2147483647, the request acquires only objects from the offset to the 2147483647th position.

Using the query filter

Syntax

The Ops Center Automator API query filter allows you to specify and refine the collection of data by using query parameters such as `HQL::filter` and supported expressions.

Use the following expressions to define the target data for a resource request:

```
expression ::= "(" expression ")" | binary-expression | expression
junction expression
junction ::= ( "and" | "or" )
binary-expression ::= (compare-expression | tuple-expression)
compare-expression ::= name-expression compare-operation value-expression
tuple-expression ::= name-expression tuple-operation tuple-value-expression
tuple-value-expression ::= "[" value-expression ("," value-expression)* "]"
name-expression ::= property-name | "[" property-name "]"
value-expression ::= ( string-expression | number-expression | boolean-
```

```

expression )
string-expression ::= "'" ([^'] | [']{2})* "'"
number-expression::= ( "0" | "1" | "2" | "3" | "4" | "5" | "6" | "7" |
"8" | "9" )+
boolean-expression::= "true" | "false" | "TRUE" | "FALSE"
compare-operation ::= ( "eq" | "=" | "ne" | "<>" | "!=" | "gt" | ">" |
"lt" | "<" | "ge" | ">=" | "le" | "<=" | "starts" | "ends" | "like" )
tuple-operation ::= ( "in" | "not in" )

```

Where:

- *property-name* is a property name (`Property.name` returned by properties) that is specified with a resource type.
- The value-expression shows whether the expression is a Boolean value, the string expression (enclosed by single quotes) or the numeric expression as JSON representation as the property information, and it is different from the actual type of Property. For example, since Calendar/Date type is treated as the character string of ISO8601 representation, it becomes a string expression.

Expression support

This table lists the supported expressions.

Model name	Expression
int/long	number-expression
enum	string-expression
string	string-expression
ISO8601String	string-expression
URLString	string-expression
Boolean	Boolean-expression
other	not supported

This API uses the Contextual Query Language (CQL) observes the following guidelines:

- Keywords are case insensitive.
- Arithmetic functions have priority. It is understood as $a=1$ and $b=2$ or $a=1$ and $c=2$ ($a=1$ and $b=2$) or ($a=1$ and $c=2$).

For example, the following expression performs filtering on the specified columns:

```

...?HQL::filter=instanceID%20in%20['1000',%20'1001','1002']%20and%20status
%20=%20'Running'

```

Operation list

The following table shows the supported operations and expressions.

Operation	Description	The grammar that can be specified	Priority level
and	Are they both true?	compare-expression, tuple-expression	2
eq	Is it equal?	string, number, boolean	1
ne	Is it not equal?	string, number, boolean	1
gt	Is it larger?	string, number	1
lt	Is it smaller?	string, number	1
ge	Is it greater than or is it equal?	string, number	1
le	Is it smaller or is it equal?	string, number	1
starts	Is it a starting value?	string	1
ends	Is it an exit value?	string	1
in	Is it contained?	string, number, boolean	1
not in	Is it not contained?	string, number, boolean	1
like*	Is a regular expression matched?	string	1
or	Is either true?	compare-expression, tuple-expression	3
contains*	Multiple conditions can be specified. Is one of the specified elements contained?	string, number, Boolean, enum	1
contains any*	Same as "contains".	string, number, Boolean, enum	1

Operation	Description	The grammar that can be specified	Priority level
contains none*	Multiple conditions can be specified. Are all of the elements not contained (not present)?	string, number, Boolean, enum	1

* The Automator API does not support this operation.

Domain object convention

The domain is one of the main resources in Automator. Most Automator resources are found in the `objects` domain.

Primitive data types

The primitive data types in the JSON/XML representation of a supported resource are shown in the following table.

Type	Values
Boolean	true or false
Int	Signed 32-bit integer
Long	Signed 64-bit integer
String	Text

Date and Time

Specify the date and time using the ISO8601 format. The format can omit all information except "year." However, if the date or time is omitted, the minimum valid value is added automatically. If the time zone is omitted, the time zone set at the host service is added (by default). However, if you specify the date and time with the parameter, the day (dd) and time cannot be omitted.

The following table lists the formats for specifying the date and time.

Format	Example	Time processed by Automator
yyyy-mm-ddThh:mm:ss.mmmTZD	2014-12-09T18:50:30.500+09:00	2014-12-09T18:50:30.500+09:00
yyyy-mm-ddThh:mm:ss.mmm	2014-12-09T18:50:30.500.000	2014-12-09T18:50:30.500.000 [time zone of host server]
yyyy-mm-ddThh:mm:ssTZD	2014-12-09T18:50:30+09:00	2014-12-09T18:50:30.000+09:00
yyyy-mm-ddThh:mmTZD	2014-12-09T18:50+09:00	2014-12-09T18:50:00.000+09:00
yyyy-mm-ddThhTZD	2014-12-09T18+09:00	2014-12-09T18:00:00.000+09:00
yyyy-mm-dd	2014-12-09	2014-12-09T00:00:00.000 [time zone of host server]
yyyy-mm	2014-12	2014-12-01T00:00:00.000 [time zone of host server]
yyyy	2014	2014-01-01T00:00:00.000 [time zone of host server]

Using the output of an action object

Express a possible function and its transition URL to a resource.

For example, the following function:

```
GET https://host:port/Automation/version/objects/Services/id/actions
```

can return a collection of multiple action objects.

```
{
  "data" : [ {
    "name" : "update",
    "href" : "https://host:port/Automation/version/objects/Services/id",
    "method" : "PUT",
    "parameters" : []
  }, {
    "name" : "submit",
    "href" : " https://host:port/Automation/version/objects/Services/id/
actions/submit/invoke",
    "method" : "POST",
    "parameters" : []
  }
]
```



```

} ],
.....
}

```

The following table define the objects.

Name	Type	Description
name	string	Action name
href	string	Action URL
method	string	HTTP method
type	string	Media-type
parameters	Object[]	Parameters to invoke the action

Providing message responses to URI request errors

The following function and table show and describe error responses for a request when the specified URI is not valid.

```

{
  "errorSource" : "anyURI"
  "message" : "",
  "messageID" : "",
  "application" : "Automation",
  "messageData" : "javax.ws.rs.WebApplicationException/r/n/tat ..."
}

```

Name	Type	Description
errorSource	string	Identifying information of the source resource of the error (URI)
message	string	User message
messageID	string	Identifier of the format string for the message
application	string	Application in which the error occurred

Name	Type	Description
messageData	string	Additional error information, for example, the stack trace for debugging (optional)

Requesting the status of an invoked action

The following function returns the status and result of an invoked action (such as an update) by specifying the `instanceID` and the URL of the affected resource (for example, a Task or Property resource).

```
{
  "instanceID":,
  "created":,
  "updated":,
  "completed":,
  "state":, "affectedResource" : []
  "result":[],
  "resultType" : ""
}
```

The following table describes the available fields for this function.

Name	Type	Description
instanceID	string	Unique identifier for the job
created	string	Generation time of this object
updated	string	Time when this object was updated during asynchronous processing. In synchronous processing, it is the time created.
completed	string	Time which processing completed in asynchronous processing. In synchronous processing, it is time created.

Name	Type	Description
state	string	<p>queued: Indicates that the process has not yet begun. Allowable action in this state is: stop.</p> <p>running: Indicates that the process is still being run. Allowable action in this state is: stop.</p> <p>failed: Indicates that the process failed to complete successfully.</p> <p>success: Indicates that the process completed successfully .</p> <p>stopping: Indicates that the process is stopping. Allowable action in this state is stop.</p> <p>stopped: Indicates that the process was stopped before completion.</p>
affectedResource	string[]	Link to affected resource URL.
result	object[]	Result of the job (optional)
resultType	string	The content type of the result object (optional)

Specifying collection information

Use the following elements in a container for returning a collection of object information.

Name	Type	Description
pagination	Object	Pagination information (optional) Note: Use the pagination element, only if <code>page</code> and <code>pageSize</code> are specified at the request.
data	Object[]	List of resources
count	integer	Number of resources in the collection (optional)

Specifying pagination properties

The following function block shows an example for specifying pagination properties.

```
{
  "pagination" : {
    "page" : 1,
    "pageSize" : 10,
    "numPages" : 3,
    "totalCount" : 24
  }
}
```

Name	Type	Description
page	integer	Page number which user requested
pageSize	integer	Page size which user requested
numPages	integer	Number of the all pages
totalCount	integer	Number of the all resources

Warning message format for failure to connect to the external server

When updating the `ExternalServerConnection` status, use the following warning header in response to a server connection failure or ERROR state.

Message: Warning: 199 Automation "Failed to connect external server [*Entry-name*]"

Chapter 2: Hitachi Ops Center Automator REST API use cases

Use case reference table

The following table shows a quick reference list that includes the use case category, name (containing a link), and description.

The table also includes the name of the folder that contains sample programs.

To access the sample code files referenced in the following use cases and get information on how to set up your environment to run the sample code, go to <https://community.hitachivantara.com/docs/DOC-1007318>.

Category	Use case	Description	UC# (Folder name of sample program)
Find services	Find service by service name (on page 83)	Get all service information and find a service by name	UC_GET_SERVICE_BY_NAME
	Get top 10 most frequently used services (on page 85)	Get a maximum of 10 services in descending order of submitCount and in ascending order of name.	UC_GET_TOP10_FREQUENTLY_USED_SERVICES
Update service	Change service state to release (on page 87)	Change the state of a service to release.	UC_CHANGE_SERVICE_STATUS_TO_RELEASE
	Change service state to maintenance (on page 90)	Change the state of a service to maintenance.	UC_CHANGE_SERVICE_STATUS_TO_MAINTENANCE
	Delete a service by service name (on page 94)	Delete a service by service Name.	UC_DELETE_SERVICE_BY_NAME
Create and Submit Service Request	Create and submit a service request (Execute immediately) (on page 97)	Search for the Allocate Volumes for Generic Application service, then create a service request to allocate volumes to specified host and submit it.	UC_CREATE_REQUEST
	Create and submit service request (Schedule)	Search for the Allocate Volumes for Generic Application service, then	UC_CREATE_REQUEST_SCHEDULE

Category	Use case	Description	UC# (Folder name of sample program)
	(on page 102)	create a service request to allocate volumes to specified host. This service is run at the specified date and time.	
	Create and submit service request after input validation (on page 107)	Find the Allocate Volumes for Generic Application service by filtering services by name, then create a service request to allocate volumes to the specified host and submit if the user's input is valid.	UC_CREATE_REQUEST_AFTER_INPUT_VALIDATION
	Create and submit service request then get the result after the task is completed (on page 113)	Create service request for Allocate Volumes for Generic Application to allocate volumes to a host, and get the LUN Path Information regarding allocated volumes after the task is completed or failed.	UC_CREATE_REQUEST_AND_GET_RESULT
	Get result by task ID after task completed	Get LUN Path Information after the task for the Allocate Volumes for Generic	UC_GET_RESULT_BY_TASK_ID

Category	Use case	Description	UC# (Folder name of sample program)
	(on page 120)	Application service is done by using given task id.	
Find tasks	Find long-running tasks (on page 122)	Find tasks running longer than expected by filtering tasks by the task status of longRunning.	UC_GET_LONG_RUNNING_TASKS
	Find tasks waiting for user input (on page 125)	Find tasks waiting for user's input by filtering tasks by the status of waitingForInput.	UC_GET_TASKS_WAITING_INPUT
Manage tasks	Stop running all tasks by service name (on page 127)	Stop running all tasks by service name.	UC_STOP_ALL_RUNNING_TASKS_BY_NAME
	Stop running a task by task ID (on page 131)	Stop running task by task id.	UC_STOP_RUNNING_TASK
	Archive completed tasks (on page 135)	Archive old tasks that completed 24 hours or more from the current time and are not marked as a TODO task.	UC_ARCHIVE_TASKS
	Cancel all scheduled tasks by service name (on page 139)	Get all scheduled tasks for the service with the specified service name, then cancel the scheduled tasks.	UC_CANCEL_ALL_SCHEDULED_TASKS_BY_NAME

Category	Use case	Description	UC# (Folder name of sample program)
	Cancel scheduled task by task ID (on page 143)	Cancel scheduled task by task id.	UC_CANCEL_SCHEDULED_TASK_BY_TASK_ID
	Suspend all scheduled tasks by service name (on page 147)	Get all scheduled tasks for the service with the specified service name, then suspend the scheduled tasks.	UC_SUSPEND_ALL_SCHEDULED_TASKS_BY_SERVICE_NAME
	Suspend a scheduled task by task ID (on page 151)	Suspend a scheduled task based on task id.	UC_SUSPEND_SCHEDULED_TASK_BY_TASK_ID
	Resume all suspended tasks by service name (on page 155)	Resume all scheduled tasks based on service name.	UC_RESUME_ALL_SCHEDULED_TASKS_BY_SERVICE_NAME
	Resume a suspended task by task ID (on page 159)	Resume a suspended scheduled task for the specified task id.	UC_RESUME_SCHEDULED_TASK_BY_TASK_ID
	Resubmit a task (on page 163)	Resubmit a task.	UC_RESUBMIT_A_TASK

Use cases for finding and managing services

Learn how to use the Ops Center Automator REST API to find and manage services.

To access the sample code files referenced in the following use cases and get information on how to set up your environment to run the sample code, go to <https://community.hitachivantara.com/docs/DOC-1007318>.

Find service by service name

Overview

Find a service by name and get all related service information.

Name	Description
Use case title	Find service by service name
Description	Find the Allocate Volumes for Generic Application service by filtering services by name.
Files	sample_code.py, uri_creator.py These files are located in the following sample code download folder: UC_GET_SERVICE_BY_NAME

REST APIs to call

```
GET http(s)://{host}:{port}/Automation/v1/objects/Services?
HQL::filter=name='Allocate Volumes for Generic Application'
```

- Find Allocate Volumes for Generic Application service by filtering services by name.
- Specify the query string `HQL::filter=name='Allocate Volumes for Generic Application'` to get services with the specified name.
- For details about the query string and resource attributes such as `name`, see the API command set topics.

In the following sample code, the URIs are created by `uri_creator.py`. See "URI Creation and Utility Functions" for details.

Sample code

Variables - The following variables are used in the sample code:

Name	Description
USER	User name of API user account
PASS	Password of API user account
SERVICE_NAME	Name of service

Find a service by filtering services by name.

```
"""
Find a service by filtering services by name
"""
uri = uri_creator.create_get_service_by_name_uri(SERVICE_NAME)
r = requests.get(uri, headers=headers, auth=(USER, PASS))
data = r.json()['data']
if len(data) > 0:
    #Possibly there are more than one services having same name belonging
    different service group
    service = data[0]
    prettyPrint(service)
else:
    print("There is no service having specified name: \"" + SERVICE_NAME +
    "\"")
    sys.exit(1)

sys.exit(0)
```

URI creation and utility functions

URI creation:

```
"""
This class creates URI for REST API
"""
class UriCreator():
    def __init__(self, host, port="22015", product="Automation",
    protocol="http", version="v1"):
        self.host = host
        self.port = port
        self.product = product
        self.protocol = protocol
        self.version = version
        self.encode = "utf-8"

    def create_url_base(self):
        uri = self.protocol + "://" + self.host + ":" + self.port + "/" +
        self.product + "/" + self.version + "/"
        return uri

    def create_get_service_by_name_uri(self, name):
        uri = self.create_url_base() + "/objects/Services?
        HQL::filter=name='"+name+"'"
        return uri
```

Utility functions in sample code:

```
"""
Print json object in human readable format
```

```

"""
def prettyPrint(jsonObj):
    print(json.dumps(jsonObj, sort_keys=True, indent=4))

```

Get top 10 most frequently used services

Overview

Get a maximum of 10 services in descending order of `submitCount` and in ascending order of `name`.

Name	Description
Use case title	Get top 10 most frequently run services.
Description	Get up to 10 most frequently used services in descending order of run count and ascending order of name.
Files	<p><code>sample_code.py</code>, <code>uri_creator.py</code></p> <p>These files are located in the following sample code download folder:</p> <p>UC_GET_TOP10_FREQUENTLY_USED_SERVICES.</p>

REST APIs to call

```

GET http(s)://{host}:{port}/Automation/v1/objects/Services?
HQL::filter=executedCount>0&HQL::count=10&HQL::sortBy=executedCount%20DESC,
name%20ASC

```

- Get a maximum of 10 services descending order of `executedCount` and in ascending order of `name`
- Specify the query string `HQL::filter=executedCount >0` to get only services which have been used more than once time
- Specify the query string `HQL::count=10` to get the maximum of 10 services
- Specify the query string `HQL::sortBy=executedCount%20DESC,name%ASC`
`executedCount` means the number of run tasks. To count the number of submissions only, use `submitCount` instead of `executedCount`
- For details about the query string and resource attributes such as `name`, see the API command set topics.

In the following sample code, the URIs are created by `uri_creator.py`. See *URI Creation and Utility Functions* for details.

Sample code

Variables - The following variables are used in the sample code:

Name	Description
USER	User name of API user account
PASS	Password of API user account

Get a maximum of 10 services in descending order of `executedCount` and in ascending order of name.

```
"""
Get 10 services at maximum in descendant order of executedCount and in
ascendant order of name
"""
filterCriteria = "HQL::filter=executedCount>0"
countCriteria = "HQL::count=10"
sortCriteria = "HQL::sortBy=executedCount%20DESC,name%20ASC"
criteria = filterCriteria + "&" + countCriteria + "&" + sortCriteria

uri = uri_creator.create_services_with_criteria_uri(criteria)
r = requests.get(uri, headers=headers, auth=(USER, PASS))

data = r.json()['data']
if len(data) == 0:
    print("There is no services executed")
    sys.exit(1)

count = 1
for service in data:
    print(str(count) + "\t" + service['name'] + "\t" +
          str(service['executedCount']))
    count = count + 1

sys.exit(0)
```

URI creation and utility functions**URI creation**

```
"""
This class creates URI for REST API
"""
class UriCreator():
    def __init__(self, host, port="22015", product="Automation",
                  protocol="http", version="v1"):
        self.host = host
        self.port = port
```

```

        self.product = product
        self.protocol = protocol
        self.version = version
        self.encode = "utf-8"

    def create_url_base(self):
        uri = self.protocol + "://" + self.host + ":" + self.port + "/" +
self.product + "/" + self.version + "/"
        return uri

    def create_services_with_criteria_uri(self, criteria):
        uri = self.create_url_base() + "/objects/Services?" + criteria
        return uri

```

Utility functions in sample code

```

"""
Print json object information in human readable format
"""
def prettyPrint(jsonObj):
    print(json.dumps(jsonObj, sort_keys=True, indent=4))

```

Change service state to release

Overview

Change the state of a service to release.

Name	Description
Use case title	Change service state to release
Description	Find the Allocate Volumes for Generic Application service by filtering services by name, then update service state to release
Files	<p>sample_code.py, uri_creator.py</p> <p>sample_code_2.py, uri_creator_2.py (changing service status only)</p> <p>These files are located in the following sample code download folder: UC_CHANGE_SERVICE_STATUS_TO_RELEASE</p>

REST APIs to call

1. GET `http(s)://host:port/Automation/v1/objects/Services?HQL::filter=name='Allocate Volumes for Generic Application'`
 - Find the Allocate Volumes for Generic Application service by filtering services by name
 - Specify the query string `HQL::filter=name='Allocate Volumes for Generic Application'` to get only services with the specified name
 - For details about the query string and resource attributes such as `name`, see the API command set topics.
2. PUT `https://host:port/Automation/v1/objects/Services/instanceID`
 - Update service information after changing the service state to release

You can use the previous API call not only for status changes, but also for other properties such as name, description and tags. However, if service status is the only property that you want to change, you can use the release action as follows. See the sample code files (`sample_code_2.py`, `uri_creator_2.py`) for additional detail.

1. GET `https://host:port/Automation/v1/objects/Services?HQL::filter=name='Allocate Volumes for Generic Application'`
2. GET `https://host:port/Automation/v1/objects/Services/instanceID/actions/release`
 - Get property list to invoke the release action
3. POST `https://host:port/Automation/v1/objects/Services/instanceID/actions/release/invoke`
 - Invoke the release action by passing the property list obtained in Step 2

In the following sample code, the URIs are created by `uri_creator.py`.

Sample code

Variables - The following variables are used in the sample code:

Name	Description
USER	Username of API user account
PASS	Password of API user account
SERVICE_NAME	Name of the service

1. Find a service by filtering services by name.

```
"""
Find a service by filtering services by name
"""
uri = uri_creator.create_get_service_by_name_uri(SERVICE_NAME)
r = requests.get(uri, headers=headers, auth=(USER, PASS))
```



```

data = r.json()['data']
if len(data) > 0:
    #Possibly there are more than one services having same name
    belonging different service group
    service = data[0]
else:
    print("There is no service having specified name: \"\" +
SERVICE_NAME + "\"")
    exit(1)

```

2. Update service information after changing the service state to release.

```

"""
Update service information after changing service state to 'release'
"""
if service['serviceState'] != 'release':
    service['serviceState'] = 'release'
    uri = uri_creator.create_put_service_uri(service['instanceID'])
    ret = do_action("put", uri, service, USER, PASS).json()
else:
    print("The service is already released.")

```

URI creation and utility functions

URI creation

```

"""
This class creates URI for REST API
"""
class UriCreator():
    def __init__(self, host, port="22015", product="Automation",
protocol="http", version="v1"):
        self.host = host
        self.port = port
        self.product = product
        self.protocol = protocol
        self.version = version
        self.encode = "utf-8"

    def create_url_base(self):
        uri = self.protocol + "://" + self.host + ":" + self.port + "/" +
self.product + "/" + self.version + "/"
        return uri

    def create_get_service_by_name_uri(self, name):
        uri = self.create_url_base() + "/objects/Services?
HQL::filter=name='" + name + "'"
        return uri

    def create_put_service_uri(self, id):

```

```
uri = self.create_url_base() + "objects/Services" + "/" + str(id)
return uri
```

Utility functions in sample code

```
"""
Print json object information in human readable format
"""
def prettyPrint(jsonObj):
    print(json.dumps(jsonObj, sort_keys=True, indent=4))

"""
execute the HTTP request(POST or PUT)
@param method_type HTTP request method(POST or PUT)
@param uri URI to execute HTTP method?
@param body the information of resource
"""
def do_action(method_type,uri,body, user, passwd):
    try:
        if(method_type == "put"):
            r = requests.put(uri, headers=headers, data=json.dumps(body),
auth=(user, passwd))
        elif(method_type == "post"):
            r = requests.post(uri, headers=headers, data=json.dumps(body),
auth=(user, passwd))
        if r.status_code == http.client.OK:
            return r
        else:
            raise(Exception('ERROR HTTP Status = ' + str(r.status_code)))
            return None
    except requests.exceptions.ConnectionError as e:
        print(e.message)
        print("URI : " + uri)
        sys.exit("failed to connect to REST API server. Please check URI
parameters.")
    except requests.HTTPError as e:
        print(e.message)
        sys.exit("HTTP error.")
    except Exception as e:
        print(e.message)
        sys.exit("failed to request.")
```

Change service state to maintenance

Overview

Change the state of a service to maintenance.

Name	Description
Use case title	Change service state to maintenance
Description	Find the Allocate Volumes for Generic Application service by filtering services by name, then update service state to maintenance
Files	<p>sample_code.py, uri_creator.py</p> <p>sample_code_2.py, uri_creator_2.py (changing service status only)</p> <p>These files are located in the following sample code download folder:</p> <p>UC_CHANGE_SERVICE_STATUS_TO_MAINTENANCE</p>

REST APIs to call

1. GET `https://host:port/Automation/v1/objects/Services?HQL::filter=name='Allocate Volumes for Generic Application'`
 - Find the Allocate Volumes for Generic Application service by filtering services by name
 - Specify the query string `HQL::filter=name='Allocate Volumes for Generic Application'` to get only services with the specified name
 - For details about the query string and resource attributes such as `name`, see the API command set topics.
2. PUT `https://host:port/Automation/v1/objects/Services/ServiceID`
 - Update service information after changing the service state to release

You can use the previous API call not only for status changes, but also for other properties such as name, description and tags. However, if service status is the only property that you want to change, you can use the `maintenance` action as follows. See the sample code files (`sample_code_2.py`, `uri_creator_2.py`) for additional detail.

1. GET `https://host:port/Automation/v1/objects/Services?HQL::filter=name='Allocate Volumes for Generic Application'`
2. GET `https://host:port/Automation/v1/objects/Services/instanceID/actions/maintenance`
 - Get property list to invoke the maintenance action
3. POST `https://host:port/Automation/v1/objects/Services/instanceID/actions/maintenance/invoke`
 - Invoke the `maintenance` action by passing the property list obtained in Step 2

In the following sample code, the URIs are created by `uri_creator.py`. See the *URI Creation and Utility Functions* for details.

Sample code

Variables - The following variables are used in the sample code:

Name	Description
USER	Username of API user account
PASS	Password of API user account
SERVICE_NAME	Name of the service

1. Find a service by filtering services by name.

```
"""
Find a service by filtering services by name
"""
uri = uri_creator.create_get_service_by_name_uri(SERVICE_NAME)
r = requests.get(uri, headers=headers, auth=(USER, PASS))
data = r.json()['data']
if len(data) > 0:
    #Possibly there are more than one services having same name
    belonging different service group
    service = data[0]
else:
    print("There is no service having specified name: \"\" +
SERVICE_NAME + "\"")
```

2. Update service information after changing the service state to maintenance.

```
"""
Update service state
"""
if service['serviceState'] != 'maintenance':
    service['serviceState'] = 'maintenance'
    uri = uri_creator.create_put_service_uri(service['instanceID'])
    ret = do_action("put", uri, service, USER, PASS).json()
else:
    print("The service is already released.")
```

URI creation and utility functions

URI creation

```
"""
This class creates URI for REST API
"""
class UriCreator():
    def __init__(self, host, port="22015", product="Automation",
```

```

protocol="http", version="v1"):
    self.host = host
    self.port = port
    self.product = product
    self.protocol = protocol
    self.version = version
    self.encode = "utf-8"

    def create_url_base(self):
        uri = self.protocol + "://" + self.host + ":" + self.port + "/" +
self.product + "/" + self.version + "/"
        return uri

    def create_get_service_by_name_uri(self, name):
        uri = self.create_url_base() + "/objects/Services?
HQL::filter=name='"+name+"'"
        return uri

    def create_put_service_uri(self, id):
        uri = self.create_url_base() + "objects/Services" + "/" + str(id)
        return uri

```

Utility functions in sample code

```

"""
Print json object information in human readable format
"""
def prettyPrint(jsonObj):
    print(json.dumps(jsonObj, sort_keys=True, indent=4))

"""
execute the HTTP request (POST or PUT)
@param method_type HTTP request method (POST or PUT)
@param uri URI to execute HTTP method?
@param body the information of resource
"""
def do_action(method_type, uri, body, user, passwd):
    try:
        if (method_type == "put"):
            r = requests.put(uri, headers=headers, data=json.dumps(body),
auth=(user, passwd))
            elif (method_type == "post"):
                r = requests.post(uri, headers=headers, data=json.dumps(body),
auth=(user, passwd))
                if r.status_code == http.client.OK:
                    return r
                else:
                    raise(Exception('ERROR HTTP Status = ' + str(r.status_code)))
                    return None
    except requests.exceptions.ConnectionError as e:

```

```

        print(e.message)
        print("URI : " + uri)
        sys.exit("failed to connect to REST API server. Please check URI
parameters.")
    except requests.HTTPError as e:
        print(e.message)
        sys.exit("HTTP error.")
    except Exception as e:
        print(e.message)
        sys.exit("failed to request.")

```

Delete a service by service name

Overview

Delete a service by service name.

Name	Description
Use case title	Delete a service specified by service name
Description	Find the Allocate Volumes for Generic Application service by filtering services by name, update service state to maintenance, then delete the service
Files	sample_code.py, uri_creator.py These files are located in the following sample code download folder: UC_DELETE_SERVICE_BY_NAME

REST APIs to call

1. GET `https://host:port/Automation/v1/objects/Services?HQL::filter=name='Allocate Volumes for Generic Application'`
 - Find the Allocate Volumes for Generic Application service by filtering services by name
 - Specify the query string `HQL::filter=name='Allocate Volumes for Generic Application'` to get services that match the specified name
 - For details about the query string and resource attributes such as `name`, see the API command set topics.
2. DELETE `https://host:port/Automation/v1/objects/Services/serviceID`
 - Delete the service

Sample code

Variables - The following variables are used in the sample code:

Name	Description
USER	Username of API user account
PASS	Password of API user account
SERVICE_NAME	Name of the service to delete

1. Find a service by filtering services by name.

```

"""
Find a service by filtering services by name
"""
uri = uri_creator.create_get_services_by_service_name_uri(SERVICE_NAME)
services = requests.get(uri, headers=headers, auth=(USER,
PASS)).json()

if len(services) == 0:
    print("There is no service having specified name: \"\" +
SERVICE_NAME + "\"")
    sys.exit(1)

for service in services['data']:
    """
    Delete the service --> See #2 section
    """

sys.exit(0)

```

2. Delete the service.

```

"""
Delete the service
"""
uri = uri_creator.create_get_service_uri(service['instanceID'])
do_action("delete", uri, None, USER, PASS)

```

URI creation and utility functions**URI creation**

```

"""
This class creates URI for REST API
"""
class UriCreator():
    def __init__(self, host, port="22015", product="Automation",
protocol="http", version="v1"):

```

```

        self.host = host
        self.port = port
        self.product = product
        self.protocol = protocol
        self.version = version
        self.encode = "utf-8"

    def create_url_base(self):
        uri = self.protocol + "://" + self.host + ":" + self.port + "/" +
self.product + "/" + self.version + "/"
        return uri

    def create_get_services_by_service_name_uri(self, serviceName):
        uri = self.create_url_base() + "objects/Services?
HQL::filter=name='"+serviceName + "'"
        return uri

    def create_get_service_uri(self, serviceID):
        uri = self.create_url_base() + "objects/Services/"+str(serviceID)
        return uri

```

Utility functions in sample code

```

"""
execute the HTTP request (POST or PUT)
@param method_type HTTP request method (POST or PUT)
@param uri URI to execute HTTP method?
@param body the information of resource
"""
def do_action(method_type, uri, body, user, passwd):
    try:
        if (method_type == "put"):
            r = requests.put(uri, headers=headers, data=json.dumps(body),
auth=(user, passwd))
        elif (method_type == "delete"):
            r = requests.delete(uri, headers=headers,
data=json.dumps(body), auth=(user, passwd))
        elif (method_type == "post"):
            r = requests.post(uri, headers=headers, data=json.dumps(body),
auth=(user, passwd))
        if r.status_code == http.client.OK or r.status_code==204:
            return r
        else:
            raise(Exception('ERROR HTTP Status = ' + str(r.status_code)))
            return None
    except requests.exceptions.ConnectionError as e:
        print(e.message)
        print("URI : " + uri)
        sys.exit("failed to connect to REST API server. Please check URI
parameters.")

```



```
except requests.HTTPError as e:
    print(e.message)
    sys.exit("HTTP error.")
except Exception as e:
    print(e.message)
    sys.exit("failed to request.")
```

Use cases for creating and submitting service requests

Learn how to use the Ops Center Automator REST API to create and update services.

To access the sample code files referenced in the following use cases and get information on how to set up your environment to run the sample code, go to <https://community.hitachivantara.com/docs/DOC-1007318>.

Create and submit service request (run immediately)

Overview

Search for the `Allocate Volumes for Generic Application` service and then create a service request to allocate volumes to specified host and submit it.

Name	Description
Use case title	Create and submit a service request
Description	Find the <code>Allocate Volumes for Generic Application</code> service by filtering services by <code>name</code> , then create a service request to allocate volumes to the specified host and submit it
Files	<code>sample_code.py</code> , <code>uri_creator.py</code> These files are located in the following sample code download folder: <code>UC_CREATE_REQUEST</code>

REST APIs to call

1. GET `https://host:port/Automation/v1/objects/Services?HQL::filter=name='Allocate Volumes for Generic Application'`
 - Find the Allocate Volumes for Generic Application service by filtering services by name
 - Specify the query string `HQL::filter=name='Allocate Volumes for Generic Application'` to get only services with the specified name
 - For details about the query string and resource attributes such as `name`, see the API command set topics.
2. GET `https://host:port/Automation/v1/objects/Services/instanceID/actions/submit`
 - Acquire the service property list to fill property values such as target host and volume settings before submitting a service request
3. POST `https://host:port/Automation/v1/objects/Services/instanceID/actions/submit/invoke`
 - Submit a service request with a filled property list

Sample code

In the following sample code, the URIs are created by `uri_creator.py`. See *URI Creation and Utility Functions* for details.

Variables - The following variables are used in the sample code:

Name	Description
USER	Username of API user account
PASS	Password of API user account
SERVICE_NAME	Service name for which you want to create a service request
TARGET_HOST	Target host to which volumes are allocated
HDVM_NAME	Device Manager name to which the target host is registered

1. Find a service by filtering services by `name`.

```

"""
Find a service by specified name from all services
"""
uri = uri_creator.create_get_service_by_name_uri(SERVICE_NAME)
r = requests.get(uri, headers=headers, auth=(USER, PASS))
data = r.json()['data']
if len(data) > 0:
    service = data[0]

```

```

else:
    print("There is no service having specified name: \"\" +
SERVICE_NAME + "\"")
    exit(1)

instanceID = service['instanceID']

```

2. Acquire the service property list to fill property values such as target host and volume settings before submitting a service request.

```

"""
Acquiring property list of the service in order to fill property
values such as target host and volume settings before submitting
service request
"""
uri = uri_creator.create_prepare_submit_service_uri(instanceID)
submitForm = requests.get(uri, headers=headers, auth=(USER,
PASS)).json()
# Update host settings
hostSetting = find(submitForm['parameters'], 'keyName',
"provisioning.hostSetting.targetHosts.value")
hostSettingValue = {
    "values": {
        "deviceManagerName": HDVM_NAME,
        "hosts" : [
            { "name": TARGET_HOST }
        ]
    }
}
hostSetting['value'] = json.dumps(hostSettingValue)

# Update volume settings
volumeSetting = find(submitForm['parameters'], 'keyName',
"provisioning.volumeSetting.volumeSettings.value")
volumeSettingValue = json.loads(volumeSetting['value'])
usageOS = find(volumeSettingValue['values'], "usage", "OS")
usageOS.update({
    'ldevLabel' : 'OS',
    'capacity' : '10GB'
})
usageApp = find(volumeSettingValue['values'], "usage", "App")
usageApp.update({
    'ldevLabel' : 'App',
    'capacity' : '10GB'
})
usageData = find(volumeSettingValue['values'], "usage", "Data")
usageData.update({
    'ldevLabel' : 'Data',
    'capacity' : '10GB'
})
volumeSetting['value'] = json.dumps(volumeSettingValue)

```

```
# Update task settings
taskSettings = findByProperty(submitForm['parameters'], 'scheduleType')
taskSettings.update({
    'name' : 'Task from API'
})
```

3. Submit a service request with a filled property list.

```
"""
Submit service request with filled property list
"""
uri = uri_creator.create_submit_service_uri(instanceID)
ret = do_action("post", uri, submitForm, USER, PASS).json()
```

URI creation and utility functions

Get result information of the task such as LUN path information.

```
"""
This class creates URI for REST API
"""
class UriCreator():
    def __init__(self, host, port="22015", product="Automation",
protocol="http", version="v1"):
        self.host = host
        self.port = port
        self.product = product
        self.protocol = protocol
        self.version = version
        self.encode = "utf-8"
    def create_url_base(self):
        uri = self.protocol + "://" + self.host + ":" + self.port + "/" +
self.product + "/" + self.version + "/"
        return uri

    def create_get_service_by_name_uri(self, name):
        uri = self.create_url_base() + "/objects/Services?
HQL::filter=name='"+name+"'"
        return uri

    def create_prepare_submit_service_uri(self, id):
        uri = self.create_url_base() + "/objects/Services/" + str(id) + "/"
actions/submit"
        return uri

    def create_submit_service_uri(self, id):
        uri = self.create_url_base() + "/objects/Services/" + str(id) + "/"
actions/submit/invoke"
        return uri
```

Utility functions in sample code

```

"""
Print json object information in human readable format
"""
def prettyPrint(jsonObj):
    print(json.dumps(jsonObj, sort_keys=True, indent=4))

"""
Find element of which property and value equals to specified ones from
array
"""
def find(array, property, value):
    for elem in array:
        if property in elem.keys() and elem[property] == value:
            return elem
    return

"""
Find element of which property name equals to specified one from array
"""
def findByProperty(array, property):
    for elem in array:
        if property in elem.keys():
            return elem
    return

"""
execute the HTTP request (POST or PUT)
@param method_type HTTP request method (POST or PUT)
@param uri URI to execute HTTP method?
@param body the information of resource
"""
def do_action(method_type, uri, body, user, passwd):
    try:
        if (method_type == "put"):
            r = requests.put(uri, headers=headers, data=json.dumps(body),
auth=(user, passwd))
        elif (method_type == "post"):
            r = requests.post(uri, headers=headers, data=json.dumps(body),
auth=(user, passwd))
        if r.status_code == http.client.OK:
            return r
        else:
            raise(Exception('ERROR HTTP Status = ' + str(r.status_code)))
            return None
    except requests.exceptions.ConnectionError as e:
        print(e.message)
        print("URI : " + uri)
        sys.exit("failed to connect to REST API server. Please check URI
parameters.")

```

```
except requests.HTTPError as e:
    print(e.message)
    sys.exit("HTTP error.")
except Exception as e:
    print(e.message)
    sys.exit("failed to request.")
```

Create and submit service request (schedule)

Overview

Search for the Allocate Volumes for Generic Application service, then create a service request to allocate volumes to specified host. This service is run at the specified date and time.

Name	Description
Use case title	Create and submit a service request with a schedule.
Description	Find the Allocate Volumes for Generic Application service by filtering services by name, then create a service request to allocate volumes to specified host and submit it with a the specified date/time for running the service.
Files	sample_code.py, uri_creator.py These files are located in the following sample code download folder: UC_CREATE_REQUEST_SCHEDULE.

REST APIs to call

1. GET `https://host:port/Automation/v1/objects/Services?HQL::filter=name='Allocate Volumes for Generic Application'`
 - Find the Allocate Volumes for Generic Application service by filtering services by name
 - Specify the query string `HQL::filter=name='Allocate Volumes for Generic Application'` to get only services with the specified name
 - For details about the query string and resource attributes such as `name`, see the API command set topics.

2. GET `https://host:port/Automation/v1/objects/Services/instanceID/actions/submit`
 - Acquire the service property list to fill property values such as target host and volume settings before submitting service request
 - Also, specify a date/time schedule that specifies when to run the service
3. POST `https://host:port/Automation/v1/objects/Services/instanceID/actions/submit/invoke`
 - Submit a service request with a filled property list

In the following sample code, the URIs are created by `uri_creator.py`. See *URI Creation and Utility Functions* for details.

Sample code

Variables - The following variables are used in the sample code:

Name	Description
USER	Username of API user account
PASS	Password of API user account
SERVICE_NAME	Service name for which you want to create a service request
TARGET_HOST	Target host to which volumes are allocated
SCHEDULE_TIME	Date/time when the service will run

1. Find a service by filtering services by name.

```
"""
Find a service by filtering services by name
"""
uri = uri_creator.create_get_service_by_name_uri(SERVICE_NAME)
r = requests.get(uri, headers=headers, auth=(USER, PASS))
data = r.json()['data']
if len(data) > 0:
    #Possibly there are more than one services having same name
    belonging different service group
    service = data[0]
else:
    print("There is no service having specified name: \"\" +
SERVICE_NAME + "\"")
    exit(1)
instanceID = service['instanceID']
```

2. Acquire the service property list to fill property values such as target host and volume settings before submitting a service request.

```

"""
Acquiring property list of the service in order to fill property
values such as target host and volume settings before submitting
service request
"""

uri = uri_creator.create_prepare_submit_service_uri(instanceID)
submitForm = requests.get(uri, headers=headers, auth=(USER,
PASS)).json()
# Update host settings
hostSetting = find(submitForm['parameters'], 'keyName',
"provisioning.hostSetting.targetHosts.value")
hostSettingValue = {
    "values": {
        "deviceManagerName": HDVM_NAME,
        "hosts" : [
            { "name": TARGET_HOST }
        ]
    }
}
hostSetting['value'] = json.dumps(hostSettingValue)

# Update volume settings
volumeSetting = find(submitForm['parameters'], 'keyName',
"provisioning.volumeSetting.volumeSettings.value")
volumeSettingValue = json.loads(volumeSetting['value'])
usageOS = find(volumeSettingValue['values'], "usage", "OS")
usageOS.update({
    'ldevLabel' : 'OS',
    'capacity' : '10GB'
})
usageApp = find(volumeSettingValue['values'], "usage", "App")
usageApp.update({
    'ldevLabel' : 'App',
    'capacity' : '10GB'
})
usageData = find(volumeSettingValue['values'], "usage", "Data")
usageData.update({
    'ldevLabel' : 'Data',
    'capacity' : '10GB'
})
volumeSetting['value'] = json.dumps(volumeSettingValue)

# Update task settings
taskSettings = findByProperty(submitForm['parameters'], 'scheduleType')
taskSettings.update({
    'name' : 'Task from API',
    'scheduleType' : 'schedule',

```



```
'scheduledStartTime' : SCHEDULE_TIME
})
```

3. Submit a service request.

```
"""
Send service request
"""
uri = uri_creator.create_submit_service_uri(instanceID)
ret = do_action("post", uri, submitForm, USER, PASS).json()
```

URI creation and utility functions

URI creation

```
"""
This class creates URI for REST API
"""
class UriCreator():
    def __init__(self, host, port="22015", product="Automation",
protocol="http", version="v1"):
        self.host = host
        self.port = port
        self.product = product
        self.protocol = protocol
        self.version = version
        self.encode = "utf-8"
    def create_url_base(self):
        uri = self.protocol + "://" + self.host + ":" + self.port + "/" +
self.product + "/" + self.version + "/"
        return uri

    def create_get_service_by_name_uri(self, name):
        uri = self.create_url_base() + "/objects/Services?
HQL::filter=name='"+name+"'"
        return uri

    def create_prepare_submit_service_uri(self, id):
        uri = self.create_url_base() + "/objects/Services/" + str(id) + "/"
actions/submit"
        return uri

    def create_submit_service_uri(self, id):
        uri = self.create_url_base() + "/objects/Services/" + str(id) + "/"
actions/submit/invoke"
        return uri
```

Utility functions in sample code

```
"""
Print json object information in human readable format
```

```

"""
def prettyPrint(jsonObj):
    print(json.dumps(jsonObj, sort_keys=True, indent=4))

"""
Find element of which property and value equals to specified ones from
array
"""
def find(array, property, value):
    for elem in array:
        if property in elem.keys() and elem[property] == value:
            return elem
    return

"""
Find element of which property name equals to specified one from array
"""
def findByProperty(array, property):
    for elem in array:
        if property in elem.keys():
            return elem
    return

"""
execute the HTTP request (POST or PUT)
@param method_type HTTP request method (POST or PUT)
@param uri URI to execute HTTP method?
@param body the information of resource
"""
def do_action(method_type, uri, body, user, passwd):
    try:
        if (method_type == "put"):
            r = requests.put(uri, headers=headers, data=json.dumps(body),
auth=(user, passwd))
            elif (method_type == "post"):
                r = requests.post(uri, headers=headers, data=json.dumps(body),
auth=(user, passwd))
                if r.status_code == http.client.OK:
                    return r
                else:
                    raise (Exception('ERROR HTTP Status = ' + str(r.status_code)))
                    return None
    except requests.exceptions.ConnectionError as e:
        print(e.message)
        print("URI : " + uri)
        sys.exit("failed to connect to REST API server. Please check URI
parameters.")
    except requests.HTTPError as e:
        print(e.message)
        sys.exit("HTTP error.")
    except Exception as e:

```

```
print(e.message)
sys.exit("failed to request.")
```

Create and submit service request after input validation

Overview

Find the `Allocate Volumes for Generic Application` service by filtering services by name, then create a service request to allocate volumes to the specified host and submit it if the user's input is valid.

Name	Description
Use case title	Create and submit a service request after input validation
Description	Find the <code>Allocate Volumes for Generic Application</code> service by filtering services by name, then create a service request to allocate volumes to specified host and submit it if user input is valid
Files	<p><code>sample_code.py</code>, <code>uri_creator.py</code></p> <p>These files are located in the following sample code download folder:</p> <p>UC_CREATE_REQUEST_AFTER_INPUT_VALIDATION</p>

REST APIs to call

1. GET `https://host:port/Automation/v1/objects/Services?HQL::filter=name='Allocate Volumes for Generic Application'`
 - Find the `Allocate Volumes for Generic Application` service by filtering services by name
 - Specify the query string `HQL::filter=name='Allocate Volumes for Generic Application'` to get only services with the specified name
 - For details about the query string and resource attributes such as `name`, see the API command set topics.
2. GET `https://host:port/Automation/v1/objects/Services/instanceID/actions/submit`
 - Acquire the service property list to fill property values such as target host and volume settings before submitting service request

3. GET `https://host:port/Automation/v1/objects/PropertyDefinitions/?serviceID=instanceID`
 - Acquire the property definition to validate the user input such as volume label and volume capacity
 - Specify the query string `serviceID=instanceID` to get only property definitions related to the service
4. POST `https://host:port/Automation/v1/objects/Services/instanceID/actions/submit/invoke`
 - Submit a service request with a filled property list

In the following sample code, the URIs are created by `uri_creator.py`. See *URI Creation and Utility Functions* for details.

Sample code

Variables - The following variables are used in the sample code:

Name	Description
USER	Username of API user account
PASS	Password of API user account
SERVICE_NAME	Service name for which you want to create a service request
TARGET_HOST	Target host to which volumes are allocated
HDVM_NAME	Device Manager name to which target host is registered

1. Find a service by filtering services by name.

```
"""
Find a service by filtering services by name
"""
uri = uri_creator.create_get_service_by_name_uri(SERVICE_NAME)
r = requests.get(uri, headers=headers, auth=(USER, PASS))
data = r.json()['data']
if len(data) > 0:
    #Possibly there are more than one services having same name
    #belonging different service group
    service = data[0]
else:
    print("There is no service having specified name: \"\" +
SERVICE_NAME + "\"")
    exit(1)
instanceID = service['instanceID']
```

2. Acquire the service property list to fill property values such as target host and volume settings before submitting a service request.

```

"""
Acquiring property list of the service in order to fill property
values such as target host and volume settings before submitting
service request
"""

uri = uri_creator.create_prepare_submit_service_uri(instanceID)
submitForm = requests.get(uri, headers=headers, auth=(USER,
PASS)).json()
# Update host settings
hostSetting = find(submitForm['parameters'], 'keyName',
"provisioning.hostSetting.targetHosts.value")
hostSettingValue = {
    "values": {
        "deviceManagerName": HDVM_NAME,
        "hosts" : [
            { "name": TARGET_HOST }
        ]
    }
}
hostSetting['value'] = json.dumps(hostSettingValue)

# Update volume settings
volumeSetting = find(submitForm['parameters'], 'keyName',
"provisioning.volumeSetting.volumeSettings.value")
volumeSettingValue = json.loads(volumeSetting['value'])
usageOS = find(volumeSettingValue['values'], "usage", "OS")
usageOS.update({
    'ldevLabel' : 'OS',
    'capacity' : '10GB'
})
usageApp = find(volumeSettingValue['values'], "usage", "App")
usageApp.update({
    'ldevLabel' : 'App',
    'capacity' : '10GB'
})
usageData = find(volumeSettingValue['values'], "usage", "Data")
usageData.update({
    'ldevLabel' : 'Data',
    'capacity' : '10GB'
})
volumeSetting['value'] = json.dumps(volumeSettingValue)

# Update task settings
taskSettings = findByProperty(submitForm['parameters'], 'scheduleType')
taskSettings.update({
    'name' : 'Task from API'
})

```

3. Acquire the property definition to validate whether the user input is valid.

```

"""
Get Property Definition to check if input is valid
"""
uri = uri_creator.create_get_property_definitions_uri(instanceID)
r = requests.get(uri, headers=headers, auth=(USER, PASS)).json()
volumeSettingDefinition = find(r['data'], 'keyName',
    'provisioning.volumeSetting.volumeSettings.definition')
volumeSettingDefinitionValue =
    json.loads(volumeSettingDefinition['defaultValue'])
volumeLabelDefinition = volumeSettingDefinitionValue['items']
    ['properties']['ldevLabel']
volumeCapacityDefinition = volumeSettingDefinitionValue['items']
    ['properties']['capacity']

"""
Check if volume label is valid
"""
def checkVolumeLabel(value):
    if volumeLabelDefinition['minLength'] > len(value):
        return False
    if volumeLabelDefinition['maxLength'] < len(value):
        return False
    if re.match(volumeLabelDefinition['pattern'], value) == None:
        return False
    return True

if checkVolumeLabel(usageApp['ldevLabel']) == False:
    print("Label for Usage App is invalid")
if checkVolumeLabel(usageOS['ldevLabel']) == False:
    print("Label for Usage OS is invalid")
if checkVolumeLabel(usageData['ldevLabel']) == False:
    print("Label for Usage Data is invalid")

"""
Get capacity in MB
"""
def getCapacityInMB(value):
    obj = re.match("^[1-9]+[.]?[0-9]*(MB|GB|TB)$", value)
    num = float(obj.group(1))
    if obj.group(2) == "MB":
        num = num * 1
    if obj.group(2) == "GB":
        num = num * 1024
    if obj.group(2) == "TB":
        num = num * 1024 * 1024
    return num

"""
Check if volume capacity is valid

```

```

"""
def checkVolumeCapacity(value):
    capacityInMB = getCapacityInMB(value)
    if getCapacityInMB(volumeCapacityDefinition['minValue']) >
capacityInMB:
        return False
    if getCapacityInMB(volumeCapacityDefinition['maxValue']) <
capacityInMB:
        return False
    return True

if checkVolumeCapacity(usageApp['capacity']) == False:
    print("Capacity for Usage App is invalid")
if checkVolumeCapacity(usageOS['capacity']) == False:
    print("Capacity for Usage OS is invalid")
if checkVolumeCapacity(usageData['capacity']) == False:
    print("Capacity for Usage Data is invalid")

```

4. Submit a service request.

```

"""
Send service request
"""

uri = uri_creator.create_submit_service_uri(instanceID)
ret = do_action("post", uri, submitForm, USER, PASS).json()

```

URI creation and utilities

URI creation

```

"""
This class creates URI for REST API
"""

class UriCreator():
    def __init__(self, host, port="22015", product="Automation",
protocol="http", version="v1"):
        self.host = host
        self.port = port
        self.product = product
        self.protocol = protocol
        self.version = version
        self.encode = "utf-8"
    def create_url_base(self):
        uri = self.protocol + "://" + self.host + ":" + self.port + "/" +
self.product + "/" + self.version + "/"
        return uri

    def create_get_service_by_name_uri(self, name):
        uri = self.create_url_base() + "/objects/Services?
HQL::filter=name='"+name+"'"
        return uri

```

```

def create_prepare_submit_service_uri(self, id):
    uri = self.create_url_base() + "/objects/Services/" + str(id) + "/"
    actions/submit"
    return uri

def create_submit_service_uri(self, id):
    uri = self.create_url_base() + "/objects/Services/" + str(id) + "/"
    actions/submit/invoke"
    return uri

def create_get_property_definitions_uri(self, serviceID):
    uri = self.create_url_base() + "/objects/PropertyDefinitions?
    serviceID=" + str(serviceID)
    return uri

```

Utility functions in sample code

```

"""
Print json object information in human readable format
"""
def prettyPrint(jsonObj):
    print(json.dumps(jsonObj, sort_keys=True, indent=4))

"""
Find element of which property and value equals to specified ones from
array
"""
def find(array, property, value):
    for elem in array:
        if property in elem.keys() and elem[property] == value:
            return elem
    return

"""
Find element of which property name equals to specified one from array
"""
def findByProperty(array, property):
    for elem in array:
        if property in elem.keys():
            return elem
    return

"""
execute the HTTP request (POST or PUT)
@param method_type HTTP request method (POST or PUT)
@param uri URI to execute HTTP method?
@param body the information of resource
"""
def do_action(method_type, uri, body, user, passwd):

```



```
try:
    if(method_type == "put"):
        r = requests.put(uri, headers=headers, data=json.dumps(body),
auth=(user, passwd))
    elif(method_type == "post"):
        r = requests.post(uri, headers=headers, data=json.dumps(body),
auth=(user, passwd))
    if r.status_code == http.client.OK:
        return r
    else:
        raise(Exception('ERROR HTTP Status = ' + str(r.status_code)))
        return None
except requests.exceptions.ConnectionError as e:
    print(e.message)
    print("URI : " + uri)
    sys.exit("failed to connect to REST API server. Please check URI
parameters.")
except requests.HTTPError as e:
    print(e.message)
    sys.exit("HTTP error.")
except Exception as e:
    print(e.message)
    sys.exit("failed to request.")
```

Create and submit service request, then get the result after the task is completed

Overview

Create a service request for Allocate Volumes for Generic Application to allocate volumes to a host, and get the LUN Path Information regarding allocated volumes after the task has completed or failed.

Name	Description
Use case title	Create and submit a service request, then get result after the task is completed
Description	Create a service request of Allocate Volumes for Generic Application to allocate volumes to a host, and get LUN Path Information for the allocated volumes after the task is finished.
Files	sample_code.py, uri_creator.py These files are located in the following sample code download folder: UC_CREATE_REQUEST_AND_GET_RESULT

REST APIs to call

1. GET `https://host:port/Automation/v1/objects/Services?HQL::filter=name='Allocate Volumes for Generic Application'`
 - Find the Allocate Volumes for Generic Application service by filtering services by name
 - Specify the query string `HQL::filter=name='Allocate Volumes for Generic Application'` to get only services with the specified name
 - For details about the query string and resource attributes such as `name`, see the API command set topics.
2. GET `https://host:port/Automation/v1/objects/Services/instanceID/actions/submit`
 - Acquire the service property list to fill in property values such as target host and volume settings before submitting the service request
3. POST `https://host:port/Automation/v1/objects/Services/instanceID/actions/submit/invoke`
 - Submit service request with filled property list
4. GET `https://host:port/Automation/v1/objects/Tasks/instanceID`
 - Get task information to verify that the task is done
5. GET `https://host:port/Automation/v1/objects/PropertyValues?taskId=instanceID`
 - Get result information (property values) of the task including LUN Path Information, then find the LUN Path Information by using the `keyName` of the LUN Path Information, which ends with `provisioning.taskResultRawData.lunPaths`

In the following sample code, the URIs are created by `uri_creator.py`. See *URI Creation and Utility Functions* for details.

Sample code

Variables - The following variables are used in the sample code:

Name	Description
USER	Username of API user account
PASS	Password of API user account
SERVICE_NAME	Service name for which you want to create a service request
TARGET_HOST	Target host to which volumes are allocated
HDVM_NAME	Device Manager name to which the target host is registered

Name	Description
LOOP_TIME	Time interval to verify the task is completed

1. Find a service by filtering services by name.

```

"""
Find a service by filtering services by name
"""
uri = uri_creator.create_get_service_by_name_uri(SERVICE_NAME)
r = requests.get(uri, headers=headers, auth=(USER, PASS))
data = r.json()['data']

if len(data) > 0:
    #Possibly there are more than one services having same name
    belonging different service group
    service = data[0]
else:
    print("There is no service having specified name: \"\" +
SERVICE_NAME + "\"")
    exit(1)
instanceID = service['instanceID']

```

2. Acquire the service property list to create a service request, then fill property values such as target host and volume settings as needed.

```

"""
Acquiring property list of the service in order to fill property
values such as target host and volume settings before submitting
service request
"""
uri = uri_creator.create_prepare_submit_service_uri(instanceID)
submitForm = requests.get(uri, headers=headers, auth=(USER,
PASS)).json()
# Update host settings
hostSetting = find(submitForm['parameters'], 'keyName',
"provisioning.hostSetting.targetHosts.value")
hostSettingValue = {
    "values": {
        "deviceManagerName": HDVM_NAME,
        "hosts" : [
            { "name": TARGET_HOST }
        ]
    }
}
hostSetting['value'] = json.dumps(hostSettingValue)
# Update volume settings
volumeSetting = find(submitForm['parameters'], 'keyName',
"provisioning.volumeSetting.volumeSettings.value")

```

```
volumeSettingValue = json.loads(volumeSetting['value'])
usageOS = find(volumeSettingValue['values'], "usage", "OS")
usageOS.update({
    'ldevLabel' : 'OS',
    'capacity' : '10GB'
})
usageApp = find(volumeSettingValue['values'], "usage", "App")
usageApp.update({
    'ldevLabel' : 'App',
    'capacity' : '10GB'
})
usageData = find(volumeSettingValue['values'], "usage", "Data")
usageData.update({
    'ldevLabel' : 'Data',
    'capacity' : '10GB'
})
volumeSetting['value'] = json.dumps(volumeSettingValue)
# Update task settings
taskSettings = findByProperty(submitForm['parameters'], 'scheduleType')
taskSettings.update({
    'name' : 'Task from API'
})
```

3. Submit the service request.

```
"""
Submit service request
"""
uri = uri_creator.create_submit_service_uri(instanceID)
ret = do_action("post", uri, submitForm, USER, PASS).json()
```

4. Wait for the task to finish.

```
"""
Wait for task is done
"""
def wait_for_task_done(uri):
    status = ""
    while(status != "completed" and status != "failed"):
        time.sleep(LOOP_TIME)
        r = requests.get(uri, headers=headers, auth=(USER, PASS)).json()
        status = r["status"]
    return status

uri = ret["affectedResource"][1]
taskStatus = wait_for_task_done(uri)

if taskStatus != "completed":
    sys.exit(1)
```

5. Get result information from the task such as LUN path information.

```
"""
Get result (LUN Path information)
"""
taskId = extract_taskId_from_getUri(uri)
uri = uri_creator.create_get_propertyValues_for_task_uri(taskId)
r = requests.get(uri, headers=headers, auth=(USER, PASS)).json()

def propertyValueEndsWith(elem):
    return
elem["keyName"].endswith("provisioning.taskResultRawData.lunPaths")

elem = findElem(r["data"], propertyValueEndsWith)
lunPaths = json.loads(elem["value"])["values"]
for lunPath in lunPaths:
    print("-----")
    print("Storage\t"+str(lunPath["storageSystemName"]))
    print("LDEV#\t"+str(lunPath["volLdevId"]))
    print("LUN\t"+str(lunPath["volLuNumber"]))
    print("Port\t"+str(lunPath["portName"]))
    print("WWN\t"+str(lunPath["hostPortName"]))
    print("-----")
```

URI creation

```
"""
This class creates URI for REST API
"""
class UriCreator():
    def __init__(self, host, port="22015", product="Automation",
protocol="http", version="v1"):
        self.host = host
        self.port = port
        self.product = product
        self.protocol = protocol
        self.version = version
        self.encode = "utf-8"

    def create_url_base(self):
        uri = self.protocol + "://" + self.host + ":" + self.port + "/" +
self.product + "/" + self.version + "/"
        return uri

    def create_get_service_by_name_uri(self, name):
        uri = self.create_url_base() + "/objects/Services?
HQL::filter=name='"+name+"'"
        return uri

    def create_prepare_submit_service_uri(self, id):
        uri = self.create_url_base() + "/objects/Services/" + str(id) + "/"
```

```
actions/submit"
    return uri

    def create_submit_service_uri(self, id):
        uri = self.create_url_base() + "/objects/Services/" + str(id) + "/"
actions/submit/invoke"
        return uri

    def create_get_propertyValues_for_task_uri(self, taskID):
        uri = self.create_url_base() + "/objects/PropertyValues?taskID=" +
str(taskID)
        return uri
```

Utility functions in sample code

URI Creation and utility functions

```
"""
Print json object information in human readable format
"""
def prettyPrint(jsonObj):
    print(json.dumps(jsonObj, sort_keys=True, indent=4))

"""
Find element of which property and value equals to specified ones from
array
"""
def find(array, property, value):
    for elem in array:
        if property in elem.keys() and elem[property] == value:
            return elem
    return

"""
Find element of which property name equals to specified one from array
"""
def findByProperty(array, property):
    for elem in array:
        if property in elem.keys():
            return elem
    return

"""
Find elem satisfying specified condition from array
"""
def findElem(array, func):
    for elem in array:
        if func(elem):
            return elem
    return None
```

```
"""
execute the HTTP request(POST or PUT)
@param method_type HTTP request method(POST or PUT)
@param uri URI to execute HTTP method?
@param body the information of resource
"""
def do_action(method_type,uri,body, user, passwd):
    try:
        if(method_type == "put"):
            r = requests.put(uri, headers=headers, data=json.dumps(body),
auth=(user, passwd))
        elif(method_type == "post"):
            r = requests.post(uri, headers=headers, data=json.dumps(body),
auth=(user, passwd))
        if r.status_code == http.client.OK:
            return r
        else:
            raise(Exception('ERROR HTTP Status = ' + str(r.status_code)))
            return None
    except requests.exceptions.ConnectionError as e:
        print(e.message)
        print("URI : " + uri)
        sys.exit("failed to connect to REST API server. Please check URI
parameters.")
    except requests.HTTPError as e:
        print(e.message)
        sys.exit("HTTP error.")
    except Exception as e:
        print(e.message)
        sys.exit("failed to request.")

"""
Wait for task done (completed/failed)
"""
def wait_for_task_done(uri):
    print("Waiting task")
    status = ""
    while(status != "completed" and status != "failed"):
        print(".", end="")
        time.sleep(LOOP_TIME)
        r = requests.get(uri, headers=headers, auth=(USER, PASS)).json()
        status = r["status"]
    print("")
    print("Task is finished: " + status)
    return status

"""
Extract instanceID of Task from URI 'http://...../Tasks/{instanceID}'
"""
def extract_taskId_from_getUri(uri):
```

```
m = re.search(r"[.]*\\([\\d]+)$", uri)
return m.group(1)
```

Get result by task ID after task completed

Overview

Get LUN Path Information after the task for the `Allocate Volumes for Generic Application` service is done by using the given task ID.

Name	Description
Use case title	Get result by task ID after the task completes
Description	Get LUN Path Information after the <code>Allocate Volumes for Generic Application</code> service task is done by using the specified task ID.
Files	<code>sample_code.py</code> , <code>uri_creator.py</code> These files are located in the following sample code download folder: <code>UC_GET_RESULT_BY_TASK_ID</code>

REST APIs to call

```
GET https://host:port/Automation/v1/objects/PropertyValues?
taskID=instanceID
```

- Get result information (property values) for the task including LUN Path Information, then find LUN Path Information from the result by using the LUN Path Information `keyname`, which ends with `provisioning.taskResultRawData.lunPaths`

In the following sample code, the URIs are created by `uri_creator.py`. See *URI Creation and Utility Functions* for details.

Sample code

Variables - The following variables are used in the sample code:

Name	Description
USER	Username of API user account
PASS	Password of API user account
TASK_ID	The task ID to use for viewing property values

Get task result information such as LUN path information

```

"""
Get result (LUN Path information)
"""
uri = uri_creator.create_get_propertyValues_for_task_uri(TASK_ID)
r = requests.get(uri, headers=headers, auth=(USER, PASS)).json()

if r['count'] == 0:
    print("There is no task having specified ID: " + str(TASK_ID))
    sys.exit(1)

def propertyValueEndsWith(elem):
    return
elem["keyName"].endswith("provisioning.taskResultRawData.lunPaths")
elem = findElem(r["data"], propertyValueEndsWith)

lunPaths = json.loads(elem["value"])["values"]
for lunPath in lunPaths:
    print("-----")
    print("Storage\t"+str(lunPath["storageSystemName"]))
    print("LDEV#\t"+str(lunPath["volLdevId"]))
    print("LUN\t"+str(lunPath["volLuNumber"]))
    print("Port\t"+str(lunPath["portName"]))
    print("WWN\t"+str(lunPath["hostPortName"]))
    print("-----")

```

URI creation and utility functions

URI creation

```

"""
This class creates URI for REST API
"""
class UriCreator():
    def __init__(self, host, port="22015", product="Automation",
protocol="http", version="v1"):
        self.host = host
        self.port = port
        self.product = product
        self.protocol = protocol
        self.version = version
        self.encode = "utf-8"

    def create_url_base(self):
        uri = self.protocol + "://" + self.host + ":" + self.port + "/" +
self.product + "/" + self.version + "/"
        return uri

    def create_get_propertyValues_for_task_uri(self, taskID):
        uri = self.create_url_base() + "/objects/PropertyValues?taskID=" +

```

```
str(taskID)
    return uri
```

Utility functions in sample code

```
"""
Print json object information in human readable format
"""
def prettyPrint(jsonObj):
    print(json.dumps(jsonObj, sort_keys=True, indent=4))

"""
Find element of which property and value equals to specified ones from
array
"""
def find(array, property, value):
    for elem in array:
        if property in elem.keys() and elem[property] == value:
            return elem
    return None

"""
Find elem satisfying specified condition from array
"""
def findElem(array, func):
    for elem in array:
        if func(elem):
            return elem
    return None
```

Use cases for finding and managing tasks

Learn how to use the Ops Center Automator REST API to find and manage tasks.

To access the sample code files referenced in the following use cases and get information on how to set up your environment to run the sample code, go to <https://community.hitachivantara.com/docs/DOC-1007318>.

Find long-running tasks

Overview

Find tasks running longer than expected by filtering tasks using the task status of `longRunning`.

Name	Description
Use case title	Find long running tasks
Description	Find tasks running longer than expected by filtering tasks by status <code>longRunning</code>
Files	<code>sample_code.py</code> , <code>uri_creator.py</code> These files are located in the following sample code download folder: <code>UC_GET_LONG_RUNNING_TASKS</code>

REST APIs to call

```
GET https://host:port/Automation/v1/objects/Tasks?
HQL::filter=status='longRunning'&HQL::sortBy=stepStartTime%20ASC
```

- Find long running tasks by filtering tasks by the status `longRunning` in ascending order of `startTime`
- Specify the query string `HQL::filter=status='longRunning'` to get only tasks that are running long
- Specify the query string `HQL::sortBy=stepStartTime%20ASC` to get tasks in ascending order of `stepStartTime`
- For details about the query string and resource attributes such as `name`, see the API command set topics.

In the following sample code, the URIs are created by `uri_creator.py`. See *URI Creation and Utility Functions* for details.

Sample code

Variables - The following variables are used in the sample code:

Name	Description
USER	User name of API user account
PASS	Password of API user account

Find tasks that are running long.

```
"""
Find long running tasks
"""
filterCriteria = "HQL::filter=status='longRunning'"
sortCriteria = "HQL::sortBy=stepStartTime%20ASC"
criteria = filterCriteria + "&" + sortCriteria
```

```

uri = uri_creator.create_get_tasks_with_criteria_uri(criteria)
r = requests.get(uri, headers=headers, auth=(USER, PASS))

data = r.json()['data']
if len(data) == 0:
    print("There are no long running tasks")
    sys.exit(1)
for task in data:
    print(task['name'] + "\t" + "Step Start Time: " +
task['stepStartTime'])
sys.exit(0)

```

URI creation and utility functions

URI creation

```

"""
This class creates URI for REST API
"""
class UriCreator():
    def __init__(self, host, port="22015", product="Automation",
protocol="http", version="v1"):
        self.host = host
        self.port = port
        self.product = product
        self.protocol = protocol
        self.version = version
        self.encode = "utf-8"

    def create_url_base(self):
        uri = self.protocol + "://" + self.host + ":" + self.port + "/" +
self.product + "/" + self.version + "/"
        return uri

    def create_get_tasks_with_criteria_uri(self, criteria):
        uri = self.create_url_base() + "/objects/Tasks?" + criteria
        return uri

```

Utility functions in sample code

```

"""
Print json object information in human readable format
"""
def prettyPrint(jsonObj):
    print(json.dumps(jsonObj, sort_keys=True, indent=4))

```

Find tasks waiting for user input

Overview

Find tasks waiting for user's input by filtering tasks through the `waitingForInput` status.

Name	Description
Use case title	Find tasks waiting for user input
Description	Find tasks waiting for user input by filtering tasks by status <code>waitingForInput</code>
Files	<code>sample_code.py</code> , <code>uri_creator.py</code> These files are located in the following sample code download folder: <code>UC_GET_TASKS_WAITING_INPUT</code>

REST APIs to call

```
GET https://host:port/Automation/v1/objects/Tasks?
HQL::filter=status='waitingForInput,'&HQL::sortBy=startTime%20ASC
```

- Find tasks waiting for user input by filtering tasks by status `waitingForInput`, in ascending order of `startTime`
- Specify the query string `HQL::filter=status='waitingForInput,'` to get only tasks waiting for user input
- Specify the query string `HQL::sortBy=startTime%20ASC` to get tasks in ascending order of `startTime`
- For details about the query string and resource attributes such as `name`, see the API command set topics.

In the following sample code, the URIs are created by `uri_creator.py`. See *URI Creation and Utility Functions* for details.

Sample code

Variables - The following variables are used in the sample code:

Name	Description
USER	User name of API user account
PASS	Password of API user account

Find tasks waiting for user input.

```
"""
Find tasks waiting for user's input
"""

filterCriteria = "HQL::filter=status='waitingForInput'"
sortCriteria = "HQL::sortBy=startTime%20ASC"
criteria = filterCriteria + "&" + sortCriteria

uri = uri_creator.create_get_tasks_with_criteria_uri(criteria)
r = requests.get(uri, headers=headers, auth=(USER, PASS))

data = r.json()['data']
if len(data) == 0:
    print("There are no long running tasks")
    sys.exit(1)
for task in data:
    print(task['name'] + "\t" + "Start Time: " + task['startTime'])
sys.exit(0)
```

URI creation and utility functions

URI creation

```
"""
This class creates URI for REST API
"""

class UriCreator():
    def __init__(self, host, port="22015", product="Automation",
protocol="http", version="v1"):
        self.host = host
        self.port = port
        self.product = product
        self.protocol = protocol
        self.version = version
        self.encode = "utf-8"

    def create_url_base(self):
        uri = self.protocol + "://" + self.host + ":" + self.port + "/" +
self.product + "/" + self.version + "/"
        return uri

    def create_get_tasks_with_criteria_uri(self, criteria):
        uri = self.create_url_base() + "/objects/Tasks?" + criteria
        return uri
```

Utility functions in sample code

```

"""
Print json object information in human readable format
"""
def prettyPrint(jsonObj):
    print(json.dumps(jsonObj, sort_keys=True, indent=4))

```

Stop running all tasks by service name

Overview

Stop running all tasks associated with a service name.

Name	Description
Use case title	Stop all running tasks by service name
Description	Stop all running tasks by specified service name
Files	<p>sample_code.py, uri_creator.py</p> <p>These files are located in the following sample code download folder:</p> <p>UC_STOP_ALL_RUNNING_TASKS_BY_NAME</p>

REST APIs to call

- GET `https://host:port/Automation/v1/objects/Tasks?HQL::filter=serviceName='Allocate Volumes for Generic Application'%20and%20status%20in%20['InProgress','InProgressWithError','waitingForInput','longRunning']"`
 - Find all running tasks related to the specified service by filtering tasks by `serviceName` and `status`
 - Specify the query string `HQL::filter=serviceName='Allocate Volumes for Generic Application'%20and%20status%20in%20['InProgress','InProgressWithError','waitingForInput','longRunning']"` to get only running tasks related to the specified service
 - For details about the query string and resource attributes such as `serviceName`, see the API command set topics.
- GET `https://host:port/Automation/v1/objects/Tasks/instanceID/actions/stop`
 - Acquire the property list of the task to stop

3. POST `https://host:port/Automation/v1/objects/Tasks/instanceID/actions/stop/invoke`
 - Submit a stop request with the property list
4. GET `https://host:port/Automation/v1/objects/Tasks/instanceID`
 - Get task information to verify that the task is stopped

In the following sample code, the URIs are created by `uri_creator.py`. See *URI Creation and Utility Functions* for details.

Sample code

Variables - The following variables are used in the sample code:

Name	Description
USER	Username of API user account
PASS	Password of API user account
SERVICE_NAME	Service name of the tasks you want to stop

1. Find all running tasks related to the specified service.

```

"""
Find all running tasks regarding specified service
"""
uri =
uri_creator.create_get_running_tasks_by_service_name_uri(SERVICE_NAME)
tasks = requests.get(uri, headers=headers, auth=(USER, PASS)).json()

if tasks['count'] == 0:
    print("There is no running task regarding specified service: " +
SERVICE_NAME)
    sys.exit(1)

"""
Stop tasks by loop
"""
for t in tasks['data']:
    instanceID = t['instanceID']
    print ("stopping task with instanceID:"+str(instanceID)+"...")
    """
    Prepare a stop request -> See Section #2
    """

    """
    Commit a stop request -> See Section #3

```



```

"""

Wait for task stopped -> See Section #4
"""

```

2. Acquire the property list of the task to stop.

```

"""
Acquiring property list of the task to stop it
"""
uri = uri_creator.create_prepare_stop_tasks_uri(instanceID)
task = requests.get(uri, headers=headers, auth=(USER, PASS)).json()

```

3. Submit the stop request.

```

"""
Submit stop request
"""
uri = uri_creator.create_stop_tasks_uri(instanceID)
res = do_action("post", uri, task, USER, PASS).json()

```

4. Get the task information to verify that the task is stopped.

```

"""
Wait for task stopped
"""
#You can get url from response of stop request, or construct uri by
yourself.
#uri = ret["affectedResource"][1]
uri = uri_creator.create_get_task_uri(instanceID)
wait_for_task_done(uri)

```

URI creation and utility functions

URI creation

```

"""
This class creates URI for REST API
"""
class UriCreator():
    def __init__(self, host, port="22015", product="Automation",
protocol="http", version="v1"):
        self.host = host
        self.port = port
        self.product = product
        self.protocol = protocol
        self.version = version
        self.encode = "utf-8"
    def create_url_base(self):
        uri = self.protocol + "://" + self.host + ":" + self.port + "/" +

```

```

self.product + "/" + self.version + "/"
    return uri

    def create_get_task_uri(self, taskID):
        uri = self.create_url_base() + "objects/Tasks/" + str(taskID)
        return uri

    def create_get_running_tasks_by_service_name_uri(self, serviceName):
        uri = self.create_url_base() + "objects/Tasks?
HQL::filter=serviceName='"+serviceName+"'%20and%20status%20in
%20['InProgress','InProgressWithError','waitingForInput','longRunning']"
        return uri

    def create_prepare_stop_tasks_uri(self, taskID):
        uri = self.create_url_base() + "objects/Tasks/"+str(taskID)+"/
actions/stop"
        return uri

    def create_stop_tasks_uri(self, taskID):
        uri = self.create_url_base() + "objects/Tasks/"+str(taskID)+"/
actions/stop/invoke"
        return uri

```

Utility functions in sample code

```

"""
Print json object information in human readable format
"""
def prettyPrint(jsonObj):
    print(json.dumps(jsonObj, sort_keys=True, indent=4))

"""
execute the HTTP request(POST or PUT)
@param method_type HTTP request method(POST or PUT)
@param uri URI to execute HTTP method?
@param body the information of resource
"""
def do_action(method_type, uri, body, user, passwd):
    try:
        if(method_type == "put"):
            r = requests.put(uri, headers=headers, data=json.dumps(body),
auth=(user, passwd))
        elif(method_type == "post"):
            r = requests.post(uri, headers=headers, data=json.dumps(body),
auth=(user, passwd))
        if r.status_code == http.client.OK:
            return r
        else:
            raise(Exception('ERROR HTTP Status = ' + str(r.status_code)))
    return None

```

```

except requests.exceptions.ConnectionError as e:
    print(e.message)
    print("URI : " + uri)
    sys.exit("failed to connect to REST API server. Please check URI
parameters.")
except requests.HTTPError as e:
    print(e.message)
    sys.exit("HTTP error.")
except Exception as e:
    print(e.message)
    sys.exit("failed to request.")

"""
Wait for task done (completed/failed)
"""
def wait_for_task_done(uri):
    print("Waiting task")
    status = ""
    while(status != "completed" and status != "failed"):
        print(".", end="")
        time.sleep(LOOP_TIME)
        r = requests.get(uri, headers=headers, auth=(USER, PASS)).json()
        status = r["status"]
    print("")
    print("Task is finished: " + status)
    return status

```

Stop running a task by task ID

Overview

Stop running task by the task ID.

Name	Description
Use case title	Stop the running task specified by the task ID
Description	Stop the running task specified by the task ID
Files	<p>sample_code.py, uri_creator.py</p> <p>These files are located in the following sample code download folder:</p> <p>UC_STOP_RUNNING_TASK</p>

REST APIs to call

1. GET `https://host:port/Automation/v1/objects/Tasks/instanceID`
 - Get the task specified by the task ID, and verify that the task is running
2. GET `https://host:port/Automation/v1/objects/Tasks/instanceID/actions/stop`
 - Acquiring the property list of the task to stop
3. POST `https://host:port/Automation/v1/objects/Tasks/instanceID/actions/stop/invoke`
 - Submit a stop request with the property list
4. GET `http(s)://host:port/Automation/v1/objects/Tasks/instanceID`
 - Get task information to see if the task is stopped

Sample code

Variables - The following variables are used in the sample code:

Name	Description
USER	Username of API user account
PASS	Password of API user account
TASK_ID	Task ID of the task to stop

1. Get the tasks with the specified task ID, and stop the task if it is running.

```

"""
Get the task by given taskID, and stop it if the task is running
"""
uri = uri_creator.create_get_task_uri(TASK_ID)
t = requests.get(uri, headers=headers, auth=(USER, PASS)).json()
if t['status']=='InProgress':
    instanceID = t['instanceID']
    print ("stopping task with instanceID:"+str(instanceID)+"...")
    """
    Prepare a stop request --> See Section #2
    """

    """
    Commit a stop request --> See Section #3
    """

    """
    Wait for task stopped --> See Section #4
    """

```

```
else:
    print("The specified task is not running.")
```

2. Acquire the property list of the task to stop.

```
"""
Acquiring property list of the task to stop it
"""
uri = uri_creator.create_prepare_stop_tasks_uri(instanceID)
task = requests.get(uri, headers=headers, auth=(USER, PASS)).json()
```

3. Submit the stop request.

```
"""
Submit stop request
"""
uri = uri_creator.create_stop_tasks_uri(instanceID)
do_action("post", uri, task, USER, PASS).json()
```

4. Wait for the task to stop.

```
"""
Wait for task stopped
"""
#You can get url from response of stop request, or construct uri by
yourself.
#uri = ret["affectedResource"][1]
uri = uri_creator.create_get_task_uri(instanceID)
wait_for_task_done(uri)
```

URI creation and utility functions

URI creation

```
"""
This class creates URI for REST API
"""
class UriCreator():
    def __init__(self, host, port="22015", product="Automation",
protocol="http", version="v1"):
        self.host = host
        self.port = port
        self.product = product
        self.protocol = protocol
        self.version = version
        self.encode = "utf-8"

    def create_url_base(self):
        uri = self.protocol + "://" + self.host + ":" + self.port + "/" +
self.product + "/" + self.version + "/"
        return uri
```

```

def create_get_task_uri(self, taskID):
    uri = self.create_url_base() + "objects/Tasks/" + str(taskID)
    return uri

def create_prepare_stop_tasks_uri(self, taskID):
    uri = self.create_url_base() + "objects/Tasks/"+str(taskID)+"/
actions/stop"
    return uri

def create_stop_tasks_uri(self, taskID):
    uri = self.create_url_base() + "objects/Tasks/"+str(taskID)+"/
actions/stop/invoke"
    return uri

```

Utility functions in sample code

```

"""
Print json object information in human readable format
"""
def prettyPrint(jsonObj):
    print(json.dumps(jsonObj, sort_keys=True, indent=4))

"""
execute the HTTP request(POST or PUT)
@param method_type HTTP request method(POST or PUT)
@param uri URI to execute HTTP method?
@param body the information of resource
"""
def do_action(method_type, uri, body, user, passwd):
    try:
        if(method_type == "put"):
            r = requests.put(uri, headers=headers, data=json.dumps(body),
auth=(user, passwd))
            elif(method_type == "post"):
                r = requests.post(uri, headers=headers, data=json.dumps(body),
auth=(user, passwd))
                if r.status_code == http.client.OK:
                    return r
            else:
                raise(Exception('ERROR HTTP Status = ' + str(r.status_code)))
                return None
    except requests.exceptions.ConnectionError as e:
        print(e.message)
        print("URI : " + uri)
        sys.exit("failed to connect to REST API server. Please check URI
parameters.")
    except requests.HTTPError as e:
        print(e.message)
        sys.exit("HTTP error.")

```

```

except Exception as e:
    print(e.message)
    sys.exit("failed to request.")

"""
Wait for task done (completed/failed)
"""
def wait_for_task_done(uri):
    print("Waiting task")
    status = ""
    while(status != "completed" and status != "failed"):
        print(".", end="")
        time.sleep(LOOP_TIME)
        r = requests.get(uri, headers=headers, auth=(USER, PASS)).json()
        status = r["status"]
    print("")
    print("Task is finished: " + status)
    return status

```

Archive completed tasks

Overview

Archive old tasks that have completed 24 hours or more from the current time and are not marked as a TODO task.

Name	Description
Use case title	Archive completed tasks
Description	Archive tasks that completed 24 hours or more from the current time and are not marked as a TODO task.
Files	<p>sample_code.py, uri_creator.py</p> <p>These files are located in the following sample code download folder:</p> <p>UC_ARCHIVE_TASKS</p>

REST APIs to call

1. GET [https://host:port/Automation/v1/objects/Tasks?HQL::filter=status='completed'%20and%20toDo=false%20and%20completionTime<'{24 hours before current time}'](https://host:port/Automation/v1/objects/Tasks?HQL::filter=status='completed'%20and%20toDo=false%20and%20completionTime<'{24 hours before current time})
 - Get tasks that completed 24 hours or more from the current time and are not marked as a TODO task.
 - Filter criteria `status='completed'` is to filter tasks with a status of 'completed'
 - Filter criteria `toDo=false` is to filter tasks that are marked as TODO

- Filter criteria `completionTime< '{24 hours before current time}'` is to filter tasks that completed 24 hours or more before the current time. The actual date/time must be specified for {24 hours before current time} in ISO86010 format.
 - For details about the query string and resource attribute such as `status`, see the API command set topics.
2. GET `https://host:port/Automation/v1/objects/Tasks/instanceID/actions/archive`
 - Acquire the task property list to archive
 3. POST `https://host:port/Automation/v1/objects/Tasks/instanceID/actions/archive/invoke`
 - Submit a stop request with the property list
 4. GET `https://host:port/Automation/v1/objects/TaskHistories/instanceID`
 - Get archived task information (TaskHistories)
 - Obtain the URL from the response of the API call for the archiving task in Step 3.

Sample code

Variables - The following variables are used in the sample code:

Name	Description
USER	User name of API user account
PASS	Password of API user account
TASK_ID	Task ID of the tasks you want to stop

1. Get tasks that completed before 24 hours or more from now, and not marked as TODO task.

```
"""
"""
currentTime = datetime.datetime.now().replace(microsecond=0)
before24Hour = currentTime -datetime.timedelta(hours=24)
criteria = "HQL::filter=status='completed'%20and%20toDo=false%20and%20completionTime<'"
+ before24Hour.isoformat() + "'"

uri = uri_creator.create_get_tasks_with_criteria_uri(criteria)
r = requests.get(uri, headers=headers,auth=(USER, PASS))

data = r.json()['data']
if len(data) == 0:

    print("There are no long running tasks")
    sys.exit(1)
```



```

for task in data:
    print("Trying to archive task: " + task['name'])

    """
    Acquiring property list of the task to archive it --> See
Section #2
    """

    """
    Archive tasks --> See Section #3
    """

sys.exit(0)

```

2. Obtain task property list of the task to archive.

```

"""
Acquiring property list of the task to archive it
"""

uri = uri_creator.create_prepare_archive_task_uri(task["instanceID"])
form = requests.get(uri, headers=headers, auth=(USER, PASS)).json()

```

3. Submit the archive request.

```

"""
Submit archive request
"""

uri = uri_creator.create_archive_task_uri(task["instanceID"])
ret = do_action("post", uri, form, USER, PASS).json()

```

4. Get archived task information.

```

"""
Check archived history
"""

def findTaskHistoriesURI(elem):
    return "TaskHistories" in elem

uri = findElem(ret["affectedResource"], findTaskHistoriesURI)
ret = requests.get(uri, headers=headers, auth=(USER, PASS)).json()
prettyPrint(ret)

```

URI creation and utility functions

URI creation

```

"""
This class creates URI for REST API
"""
class UriCreator():
    def __init__(self, host, port="22015", product="Automation",
protocol="http", version="v1"):
        self.host = host
        self.port = port
        self.product = product
        self.protocol = protocol
        self.version = version
        self.encode = "utf-8"

    def create_url_base(self):
        uri = self.protocol + "://" + self.host + ":" + self.port + "/" +
self.product + "/" + self.version + "/"
        return uri

    def create_get_tasks_with_criteria_uri(self, criteria):
        uri = self.create_url_base() + "/objects/Tasks?" + criteria
        return uri

    def create_prepare_archive_task_uri(self, instanceID):
        uri = self.create_url_base() + "/objects/Tasks/" + str(instanceID)
+ "/actions/archive"
        return uri

    def create_archive_task_uri(self, instanceID):
        uri = self.create_url_base() + "/objects/Tasks/" + str(instanceID)
+ "/actions/archive/invoke"
        return uri

```

Utility functions in sample code

```

"""
Print json object information in human readable format
"""
def prettyPrint(jsonObj):
    print(json.dumps(jsonObj, sort_keys=True, indent=4))

"""
Find elem satisfying specified condition from array
"""
def findElem(array, func):
    for elem in array:
        if func(elem):

```

```

        return elem
    return None
"""
execute the HTTP request (POST or PUT)
@param method_type HTTP request method (POST or PUT)
@param uri URI to execute HTTP method?
@param body the information of resource
"""
def do_action(method_type, uri, body, user, passwd):
    try:
        if (method_type == "put"):
            r = requests.put(uri, headers=headers, data=json.dumps(body),
auth=(user, passwd))
        elif (method_type == "post"):
            r = requests.post(uri, headers=headers, data=json.dumps(body),
auth=(user, passwd))
        if r.status_code == http.client.OK:
            return r
        else:
            raise(Exception('ERROR HTTP Status = ' + str(r.status_code)))
            return None
    except requests.exceptions.ConnectionError as e:
        print(e.message)
        print("URI : " + uri)
        sys.exit("failed to connect to REST API server. Please check URI
parameters.")
    except requests.HTTPError as e:
        print(e.message)
        sys.exit("HTTP error.")
    except Exception as e:
        print(e.message)
        sys.exit("failed to request.")

```

Cancel all scheduled tasks by service name

Overview

Get all the scheduled tasks for the service through the specified service name, then cancel the scheduled tasks.

Use case title

Cancel all scheduled tasks for the specified service name.

Description

Get all scheduled tasks for the service with the specified service name, and then cancel the scheduled tasks.

Files

sample_code.py, uri_creator.py

These files are located in the following sample code download folder:

UC_CANCEL_ALL_SCHEDULED_TASKS_BY_NAME

REST APIs to call

1. GET `https://host:port/Automation/v1/objects/Tasks?HQL::filter=serviceName='Allocate Volumes for Generic Application'%20and%20status='waiting'`
 - Get scheduled tasks for the service Allocate Volumes for Generic Application by filtering tasks by service name and task status
 - Specify the query string `HQL::filter=serviceName='Allocate Volumes for Generic Application'%20and%20status='waiting'` to get only scheduled tasks related to the services with the specified name
 - For details about the query string and resource attributes such as `serviceName`, see the API command set topics.
2. GET `https://host:port/Automation/v1/objects/Schedules/instanceID/actions/cancel`
 - Acquire the property list of the scheduled task to cancel by using the scheduled ID assigned to the task
3. POST `https://host:port/Automation/v1/objects/Schedules/instanceID/actions/cancel/invoke`
 - Submit a cancellation request with the property list
4. GET `https://host:port/Automation/v1/objects/Tasks/instanceID`
 - Get task to verify that the status is canceled

For other actions for the scheduled tasks, you can use same approach. The only difference is the name of actions such as `resume`, `suspend`.

Sample code

Variables - The following variables are used in the sample code:

USER

User name of API user account.

PASS

Password of API user account.

SERVICE_NAME

Service name of the tasks you want to cancel.

1. Get waiting tasks with the specified service name.

```
""
Get waiting tasks with given service name
""
criteria = "HQL::filter=serviceName='" + SERVICE_NAME + "'%20and
%20status='waiting'"
```

```

uri = uri_creator.create_get_tasks_with_criteria_uri(criteria)
tasks = requests.get(uri, headers=headers, auth=(USER, PASS)).json()

if len(tasks) == 0:
    print("There is no waiting tasks to be canceled")
    sys.exit(1)

for task in tasks['data']:
    scheduleID = task['scheduleID']
    print("Canceling scheduled task: " + task["name"])

    """
        Acquiring property list of the scheduled task to cancel it -->
    See #2 section
    """

    """
        Submit cancellation request--> See #3 section
    """

    """
        Get task to check if status is "canceled" --> See #4 section
    """

sys.exit(0)

```

2. Acquire property list of the scheduled task to cancel.

```

"""
Acquiring property list of the scheduled task to cancel it
"""

uri = uri_creator.create_prepare_cancel_schedule_task_uri(scheduleID)
task = requests.get(uri, headers=headers, auth=(USER, PASS)).json()

```

3. Submit cancellation request.

```

"""
Submit cancellation request
"""

uri = uri_creator.create_cancel_schedule_task_uri(scheduleID)
do_action("post", uri, task, USER, PASS).json()

```

4. Get task to verify that he status is canceled.

```

"""
Get task to check if status is "canceled"
"""

uri = uri_creator.create_get_task_uri(task["instanceID"])
updatedTask = requests.get(uri, headers=headers, auth=(USER,

```

```
PASS)).json()
print(updatedTask["name"] + ": " + updatedTask["status"])
```

URI creation and utility functions

URI creation

```
"""
This class creates URI for REST API
"""
class UriCreator():
    def __init__(self, host, port="22015", product="Automation",
protocol="http", version="v1"):
        self.host = host
        self.port = port
        self.product = product
        self.protocol = protocol
        self.version = version
        self.encode = "utf-8"

    def create_url_base(self):
        uri = self.protocol + "://" + self.host + ":" + self.port + "/" +
self.product + "/" + self.version + "/"
        return uri

    def create_url_base(self):
        uri = self.protocol + "://" + self.host + ":" + self.port + "/" +
self.product + "/" + self.version + "/"
        return uri

    def create_get_task_uri(self, instanceID):
        uri = self.create_url_base() + "objects/Tasks/" + str(instanceID)
        return uri

    def create_get_tasks_with_criteria_uri(self, criteria):
        uri = self.create_url_base() + "objects/Tasks?" + criteria
        return uri

    def create_prepare_cancel_schedule_task_uri(self, schduleID):
        uri = self.create_url_base() + "objects/Schedules/" + str(schduleID)
        + "/actions/cancel"
        return uri

    def create_cancel_schedule_task_uri(self, schduleID):
        uri = self.create_url_base() + "objects/Schedules/" + str(schduleID)
        + "/actions/cancel/invoke"
        return uri
```

Utility functions in sample code

```

"""
Print json object information in human readable format
"""
def prettyPrint(jsonObj):
    print(json.dumps(jsonObj, sort_keys=True, indent=4))

"""
execute the HTTP request(POST or PUT)
@param method_type HTTP request method(POST or PUT)
@param uri URI to execute HTTP method?
@param body the information of resource
"""
def do_action(method_type,uri,body, user, passwd):
    try:

        if(method_type == "put"):
            r = requests.put(uri, headers=headers, data=json.dumps(body),
auth=(user, passwd))
        elif(method_type == "post"):
            r = requests.post(uri, headers=headers, data=json.dumps(body),
auth=(user, passwd))
        if r.status_code == http.client.OK:
            return r
        else:
            raise(Exception('ERROR HTTP Status = ' + str(r.status_code)))
            return None
    except requests.exceptions.ConnectionError as e:
        print(e.message)
        sys.exit("failed to connect to REST API server. Please check URI
parameters.")
    except requests.HTTPError as e:
        print(e.message)
        sys.exit("HTTP error.")
    except Exception as e:
        print(e.message)
        sys.exit("failed to request.")

```

Cancel scheduled task by task ID

Overview

Cancel a scheduled task by the task ID.

Use case title

Cancel the scheduled task with the specified task ID.

Description

Get a task by task ID and cancel it if the task is waiting.

Files

sample_code.py, uri_creator.py

These files are located in the following sample code download folder:

UC_CANCEL_SCHEDULED_TASK_BY_TASK_ID

REST APIs to call

1. GET `https://host:port/Automation/v1/objects/Tasks/instanceID`
 - Get waiting task for the specified task ID
2. GET `https://host:port/Automation/v1/objects/Schedules/instanceID/actions/cancel`
 - Acquire the property list of the scheduled task to cancel by using the task scheduled ID
3. POST `https://host:port/Automation/v1/objects/Schedules/instanceID/actions/cancel/invoke`
 - Submit a cancellation request with the property list
4. GET `https://host:port/Automation/v1/objects/Tasks/instanceID`
 - Get task to verify if the status is canceled

For other actions for the scheduled tasks, you can use same approach. The only difference is the name of actions such as `resume`, `suspend`.

Sample code

Variables - The following variables are used in the sample code:

USER

User name of API user account.

PASS

Password of API user account.

TASK_ID

Task ID of the task you want to cancel.

1. Get waiting task for the specified task ID.

```
"""
Get the task given taskID
"""
uri = uri_creator.create_get_task_uri(TASK_ID)
t = requests.get(uri, headers=headers, auth=(USER, PASS)).json()

if t['status']=='waiting':
    scheduleID = t['scheduleID']
```



```

"""
Acquiring property list of the scheduled task to cancel it
"""
uri =
uri_creator.create_prepare_cancel_schedule_task_uri(scheduleID)
task = requests.get(uri, headers=headers, auth=(USER,
PASS)).json()

"""
Commit a cancellation
"""
uri = uri_creator.create_cancel_schedule_task_uri(scheduleID)
do_action("post", uri, task, USER, PASS).json()

"""
Check if task is canceled
"""
uri = uri_creator.create_get_task_uri(task["instanceID"])
updatedTask = requests.get(uri, headers=headers, auth=(USER,
PASS)).json()
print(updatedTask["name"] + ": " + updatedTask["status"])

else:
    print("Failed to cancel: the task is not waiting.")
    sys.exit(1)

sys.exit(0)

```

2. Acquire the property list of the scheduled task to cancel it.

```

"""
Acquiring property list of the scheduled task to cancel it
"""
uri = uri_creator.create_prepare_cancel_schedule_task_uri(scheduleID)
task = requests.get(uri, headers=headers, auth=(USER, PASS)).json()

```

3. Submit a cancellation request.

```

"""
Submit cancellation request
"""
uri = uri_creator.create_cancel_schedule_task_uri(scheduleID)
do_action("post", uri, task, USER, PASS).json()
print("The task with taskId as "+str(TASK_ID)+" was cancelled
successfully.")

```

4. Get task to verify that the status is canceled.

```

"""
Get task to check if status is "canceled"
"""

```

```
uri = uri_creator.create_get_task_uri(task["instanceID"])
updatedTask = requests.get(uri, headers=headers, auth=(USER,
PASS)).json()
print(updatedTask["name"] + ": " + updatedTask["status"])
```

URI Creation and Utility Functions

URI creation

```
# coding:utf-8
"""
This class creates URI for REST API
"""
class UriCreator():
    def __init__(self, host, port="22015", product="Automation",
protocol="http", version="v1"):
        self.host = host
        self.port = port
        self.product = product
        self.protocol = protocol
        self.version = version
        self.encode = "utf-8"

    def create_url_base(self):
        uri = self.protocol + "://" + self.host + ":" + self.port + "/" +
self.product + "/" + self.version + "/"
        return uri

    def create_get_task_uri(self, taskID):
        uri = self.create_url_base() + "objects/Tasks/"+str(taskID)
        return uri

    def create_prepare_cancel_schedule_task_uri(self, schduleID):
        uri = self.create_url_base() + "objects/Schedules/"+str(schduleID)
        +"/actions/cancel"
        return uri

    def create_cancel_schedule_task_uri(self, schduleID):
        uri = self.create_url_base() + "objects/Schedules/"+str(schduleID)
        +"/actions/cancel/invoke"
        return uri
```

Utility functions in sample code

```
"""
execute the HTTP request (POST or PUT)
@param method_type HTTP request method (POST or PUT)
@param uri URI to execute HTTP method?
@param body the information of resource
"""
def do_action(method_type, uri, body, user, passwd):
```

```

try:
    if(method_type == "put"):
        r = requests.put(uri, headers=headers, data=json.dumps(body),
auth=(user, passwd))
    elif(method_type == "post"):
        r = requests.post(uri, headers=headers, data=json.dumps(body),
auth=(user, passwd))
    if r.status_code == http.client.OK:
        return r
    else:
        raise(Exception('ERROR HTTP Status = ' + str(r.status_code)))
        return None
except requests.exceptions.ConnectionError as e:
    print(e.message)
    print("URI : " + uri)
    sys.exit("failed to connect to REST API server. Please check URI
parameters.")
except requests.HTTPError as e:
    print(e.message)
    sys.exit("HTTP error.")
except Exception as e:
    print(e.message)
    sys.exit("failed to request.")

```

Suspend all scheduled tasks by service name

Overview

Get all scheduled tasks for the specified service name, then suspend the scheduled tasks.

Name	Description
Use case title	Suspend all scheduled tasks given service name
Description	Get all scheduled tasks for the service having given service name, then suspend the scheduled tasks
Files	<p>sample_code.py, uri_creator.py</p> <p>These files are located in the following sample code download folder:</p> <p>UC_ALL_SUSPEND_SCHEDULED_TASKS_BY_SERVICE_NAME</p>

REST APIs to call

1. GET `https://host:port/Automation/v1/objects/Tasks?HQL::filter=serviceName='Allocate Volumes for Generic Application'%20and%20status='waiting'`
 - Get scheduled tasks for the service `Allocate Volumes for Generic Application` by filtering tasks by service name and task status
 - Specify query string `HQL::filter=serviceName='Allocate Volumes for Generic Application'%20and%20status='waiting'` to get only scheduled tasks related to the services having the name.
 - For detail of query string and resource attribute such as `serviceName`, see the API command set topics.
2. GET `https://host:port/Automation/v1/objects/Schedules/instanceID/actions/suspend`
 - Acquiring property list of the scheduled task to suspend it by using scheduled ID assigned to the task
3. POST `https://host:port/Automation/v1/objects/Schedules/instanceID/actions/suspend/invoke`
 - Submit suspend request with property list
4. GET `https://host:port/Automation/v1/objects/Tasks/instanceID`
 - Get task to verify that status is `suspended`

Sample code

Variables - The following variables are used in the sample code:

Name	Description
USER	Username of API user account
PASS	Password of API user account
SERVICE_NAME	Service name of the tasks you want to cancel

1. Get waiting tasks with given service name

```
"""
Get waiting tasks with given service name
"""
criteria = "HQL::filter=serviceName='" + SERVICE_NAME + "'%20and%20status='waiting'"

uri = uri_creator.create_get_tasks_with_criteria_uri(criteria)
tasks = requests.get(uri, headers=headers, auth=(USER, PASS)).json()
```

```

if len(tasks) == 0:
    print("There is no waiting tasks to be canceled")
    sys.exit(1)

for task in tasks['data']:
    scheduleID = task['scheduleID']
    print("Suspending scheduled task: " + task["name"])

    """
    Prepare to suspend task --> See #2 section
    """

    """
    Commit suspend task --> See #3 section
    """

    """
    Check if task is suspended--> See #4 section
    """

sys.exit(0)

```

2. Acquiring property list of the scheduled task to suspend it by using scheduled ID assigned to the task

```

"""
Acquiring property list of the scheduled task to suspend it by using
scheduled ID assigned to the task
"""
uri = uri_creator.create_prepare_suspend_schedule_task_uri(scheduleID)
task = requests.get(uri, headers=headers, auth=(USER, PASS)).json()

```

3. Submit suspend request

```

"""
Submit suspend request
"""
uri = uri_creator.create_suspend_schedule_task_uri(scheduleID)
do_action("post", uri, task, USER, PASS).json()

```

4. Get task to verify that status is suspended

```

"""
Get task to check if status is "suspended"
"""
uri = uri_creator.create_get_task_uri(task["instanceID"])
updatedTask = requests.get(uri, headers=headers, auth=(USER,

```

```
PASS)).json()
print(updatedTask["name"] + ": " + updatedTask["status"])
```

URI creation and utility functions

URI creation

```
"""
This class creates URI for REST API
"""
class UriCreator():
    def __init__(self, host, port="22015", product="Automation",
protocol="http", version="v1"):
        self.host = host
        self.port = port
        self.product = product
        self.protocol = protocol
        self.version = version
        self.encode = "utf-8"

    def create_url_base(self):
        uri = self.protocol + "://" + self.host + ":" + self.port + "/" +
self.product + "/" + self.version + "/"
        return uri

    def create_get_task_uri(self, instanceID):
        uri = self.create_url_base() + "objects/Tasks/" + str(instanceID)
        return uri

    def create_get_tasks_with_criteria_uri(self, criteria):
        uri = self.create_url_base() + "objects/Tasks?" + criteria
        return uri

    def create_prepare_suspend_schedule_task_uri(self, schduleID):
        uri = self.create_url_base() + "objects/Schedules/" + str(schduleID)
        + "/actions/suspend"
        return uri

    def create_suspend_schedule_task_uri(self, schduleID):
        uri = self.create_url_base() + "objects/Schedules/" + str(schduleID)
        + "/actions/suspend/invoke"
        return uri
```

Utility functions in sample code

```
"""
Print json object information in human readable format
"""
def prettyPrint(jsonObj):
    print(json.dumps(jsonObj, sort_keys=True, indent=4))
```

```

"""
execute the HTTP request (POST or PUT)
@param method_type HTTP request method (POST or PUT)
@param uri URI to execute HTTP method?
@param body the information of resource
"""
def do_action(method_type, uri, body, user, passwd):
    try:

        if (method_type == "put"):
            r = requests.put(uri, headers=headers, data=json.dumps(body),
auth=(user, passwd))
        elif (method_type == "post"):
            r = requests.post(uri, headers=headers, data=json.dumps(body),
auth=(user, passwd))
        if r.status_code == http.client.OK:
            return r
        else:
            raise(Exception('ERROR HTTP Status = ' + str(r.status_code)))
            return None
    except requests.exceptions.ConnectionError as e:
        print(e.message)
        sys.exit("failed to connect to REST API server. Please check URI
parameters.")
    except requests.HTTPError as e:
        print(e.message)
        sys.exit("HTTP error.")
    except Exception as e:
        print(e.message)
        sys.exit("failed to request.")

```

Suspend a scheduled task by task ID

Overview

Suspend a scheduled task based on a task ID.

Name	Description
Use case title	Suspend a scheduled task with the specified task ID
Description	Suspend a scheduled task with the specified task ID

Name	Description
Files	<p>sample_code.py, uri_creator.py</p> <p>These files are located in the following sample code download folder:</p> <p>UC_SUSPEND_SCHEDULED_TASK_BY_TASK_ID</p>

REST APIs to call

1. GET `https://host:port/Automation/v1/objects/Tasks/instanceID`
 - Get a task with the specified ID, and then verify that the status is `waiting`
2. GET `https://host:port/Automation/v1/objects/Schedules/scheduleID/actions/suspend`
 - Acquiring the property list of the scheduled task to suspend by using the scheduled ID assigned to the task
3. POST `https://host:port/Automation/v1/objects/Schedules/scheduleID/actions/suspend/invoke`
 - Submit suspend request with the information parameters filled
4. GET `https://host:port/Automation/v1/objects/Tasks/instanceID`
 - Get task to verify that the status is `suspended`.

Sample code

Variables - The following variables are used in the sample code:

Name	Description
USER	Username of API user account
PASS	Password of API user account
TASK_ID	Task ID of the task you want to suspend

1. Get task by the specified task ID ("TestB" in this example) .

```

"""
Get task by task ID
"""
uri = uri_creator.create_get_task_uri(TASK_ID)
task = requests.get(uri, headers=headers, auth=(USER, PASS)).json()

if task["status"] == "waiting":
    scheduleID = task['scheduleID']

```



```

print("Suspending scheduled task: " + task["name"])

"""
Prepare to suspend task --> See #2 section
"""

"""
Commit suspend task --> See #3 section
"""

"""
Check if task is suspended --> See #4 section
"""

else:
    print("The task can not be suspended")
    sys.exit(1)

sys.exit(0)

```

2. Acquire the property list of the scheduled task to suspend by using the scheduled ID assigned to the task.

```

"""
Acquiring property list of the scheduled task to suspend it by using
scheduled ID assigned to the task
"""
uri = uri_creator.create_prepare_suspend_schedule_task_uri(scheduleID)
task = requests.get(uri, headers=headers, auth=(USER, PASS)).json()

```

3. Submit suspend request

```

"""
Submit suspend request
"""
uri = uri_creator.create_suspend_schedule_task_uri(scheduleID)
do_action("post", uri, task, USER, PASS).json()

```

4. Get task to verify that status is suspended

```

"""
Get task to check if status is "suspended"
"""
uri = uri_creator.create_get_task_uri(task["instanceID"])
updatedTask = requests.get(uri, headers=headers, auth=(USER,

```

```
PASS)).json()
print(updatedTask["name"] + ": " + updatedTask["status"])
```

URI Creation and Utility Functions

URI creation

```
# coding:utf-8
"""
This class creates URI for REST API
"""
class UriCreator():
    def __init__(self, host, port="22015", product="Automation",
protocol="http", version="v1"):
        self.host = host
        self.port = port
        self.product = product
        self.protocol = protocol
        self.version = version
        self.encode = "utf-8"

    def create_url_base(self):
        uri = self.protocol + "://" + self.host + ":" + self.port + "/" +
self.product + "/" + self.version + "/"
        return uri

    def create_get_task_uri(self, instanceID):
        uri = self.create_url_base() + "objects/Tasks/" + str(instanceID)
        return uri

    def create_prepare_suspend_schedule_task_uri(self, schduleID):
        uri = self.create_url_base() + "objects/Schedules/" + str(schduleID)
        + "/actions/suspend"
        return uri

    def create_suspend_schedule_task_uri(self, schduleID):
        uri = self.create_url_base() + "objects/Schedules/" + str(schduleID)
        + "/actions/suspend/invoke"
        return uri
```

Utility functions in sample code

```
"""
execute the HTTP request (POST or PUT)
@param method_type HTTP request method (POST or PUT)
@param uri URI to execute HTTP method?
@param body the information of resource
"""
def do_action(method_type, uri, body, user, passwd):
    try:
```

```

        if(method_type == "put"):
            r = requests.put(uri, headers=headers, data=json.dumps(body),
auth=(user, passwd))
        elif(method_type == "post"):
            r = requests.post(uri, headers=headers, data=json.dumps(body),
auth=(user, passwd))
        if r.status_code == http.client.OK:
            return r
        else:
            raise(Exception('ERROR HTTP Status = ' + str(r.status_code)))
            return None
    except requests.exceptions.ConnectionError as e:
        print(e.message)
        print("URI : " + uri)
        sys.exit("failed to connect to REST API server. Please check URI
parameters.")
    except requests.HTTPError as e:
        print(e.message)
        sys.exit("HTTP error.")
    except Exception as e:
        print(e.message)
        sys.exit("failed to request.")

```

Resume all suspended tasks by service name

Overview

Resume all suspended tasks based on the service name.

Name	Description
Use case title	Resume all suspended tasks specified by service name
Description	Resume all suspended tasks specified by service name
Files	<p>sample_code.py, uri_creator.py</p> <p>These files are located in the following sample code download folder: UC_RESUME_ALL_SUSPENDED_TASKS_BY_SERVICE_NAME</p>

REST APIs to call

1. GET `https://host:port/Automation/v1/objects/Tasks?HQL::filter=serviceName='Allocate Volumes for Generic Application'%20and%20status='suspended''`
 - Get suspended tasks for the Allocate Volumes for Generic Application service by filtering tasks by service name and task status
 - Specify the query string `HQL::filter=serviceName='Allocate Volumes for Generic Application'%20and%20status='suspended'` to get only suspended tasks related to the services with the specified name
 - For details about the query string and resource attributes such as `name`, see the API command set topics.
2. GET `https://host:port/Automation/v1/objects/Schedules/scheduleID/actions/resume`
 - Acquire the property list of the suspended task to resume by using the scheduled ID assigned to the task
3. POST `https://host:port/Automation/v1/objects/Schedules/scheduleID/actions/resume/invoke`
 - Submit resume request with property list
4. GET `https://host:port/Automation/v1/objects/Tasks/instanceID`
 - Get task to verify that the status is `waiting`

Sample code

Variables - The following variables are used in the sample code:

Name	Description
USER	User name of API user account
PASS	Password of API user account
SERVICE_NAME	Service name of the tasks to cancel

1. Get suspended tasks with the specified service name.

```
"""
Get suspended tasks with given service name
"""
criteria = "HQL::filter=serviceName='" + SERVICE_NAME + "'%20and
%20status='waiting'"

uri = uri_creator.create_get_tasks_with_criteria_uri(criteria)
tasks = requests.get(uri, headers=headers, auth=(USER, PASS)).json()

if len(tasks) == 0:
```

```

print("There is no waiting tasks to be canceled")
sys.exit(1)

for task in tasks['data']:
    scheduleID = task['scheduleID']
    print("Suspending scheduled task: " + task["name"])

    """
    Acquiring property list of the suspended task to resume by using
    scheduled ID assigned to the task --> See #2 section
    """

    """
    Submit resume request --> See #3 section
    """

    """
    Check if task is waiting--> See #4 section
    """

sys.exit(0)

```

2. Acquire a property list of the suspended task to resume by using scheduled ID assigned to the task

```

"""
Prepare resume suspended task
"""
uri = uri_creator.create_prepare_resume_schedule_task_uri(scheduleID)
task = requests.get(uri, headers=headers, auth=(USER, PASS)).json()

```

3. Submit a request to resume.

```

"""
Submit resuming request
"""
uri = uri_creator.create_resume_schedule_task_uri(scheduleID)
do_action("post", uri, task, USER, PASS).json()

```

4. Get task to verify that the status is waiting.

```

"""
Get task to check if status is "waiting"
"""
uri = uri_creator.create_get_task_uri(task["instanceID"])
updatedTask = requests.get(uri, headers=headers, auth=(USER, PASS)).json()
print(updatedTask["name"] + ": " + updatedTask["status"])

```

URI Creation and Utility Functions

URI creation

```

"""
This class creates URI for REST API
"""
class UriCreator():
    def __init__(self, host, port="22015", product="Automation",
protocol="http", version="v1"):
        self.host = host
        self.port = port
        self.product = product
        self.protocol = protocol
        self.version = version
        self.encode = "utf-8"

    def create_url_base(self):
        uri = self.protocol + "://" + self.host + ":" + self.port + "/" +
self.product + "/" + self.version + "/"
        return uri

    def create_get_task_uri(self, instanceID):
        uri = self.create_url_base() + "objects/Tasks/" + str(instanceID)
        return uri

    def create_get_tasks_with_criteria_uri(self, criteria):
        uri = self.create_url_base() + "objects/Tasks?" + criteria
        return uri

    def create_prepare_resume_schedule_task_uri(self, schduleID):
        uri = self.create_url_base() + "objects/Schedules/" + str(schduleID)
        + "/actions/resume"
        return uri

    def create_resume_schedule_task_uri(self, schduleID):
        uri = self.create_url_base() + "objects/Schedules/" + str(schduleID)
        + "/actions/resume/invoke"
        return uri

```

Utility functions in sample code

```

"""
Print json object information in human readable format
"""
def prettyPrint(jsonObj):
    print(json.dumps(jsonObj, sort_keys=True, indent=4))

"""
execute the HTTP request (POST or PUT)
@param method_type HTTP request method (POST or PUT)

```

```

@param uri URI to execute HTTP method?
@param body the information of resource
"""
def do_action(method_type, uri, body, user, passwd):
    try:

        if(method_type == "put"):
            r = requests.put(uri, headers=headers, data=json.dumps(body),
auth=(user, passwd))
        elif(method_type == "post"):
            r = requests.post(uri, headers=headers, data=json.dumps(body),
auth=(user, passwd))
        if r.status_code == http.client.OK:
            return r
        else:
            raise(Exception('ERROR HTTP Status = ' + str(r.status_code)))
            return None
    except requests.exceptions.ConnectionError as e:
        print(e.message)
        sys.exit("failed to connect to REST API server. Please check URI
parameters.")
    except requests.HTTPError as e:
        print(e.message)
        sys.exit("HTTP error.")
    except Exception as e:
        print(e.message)
        sys.exit("failed to request.")

```

Resume a suspended task by task ID

Overview

Resume a suspended task for the specified task ID.

Name	Description
Use case title	Resume a suspended task for the specified task ID
Description	Resume a suspended task for the specified task ID
Files	<p>sample_code.py, uri_creator.py</p> <p>These files are located in the following sample code download folder:</p> <p>UC_RESUME_SUSPENDED_TASK_BY_TASK_ID</p>

REST APIs to call

1. GET `https://host:port/Automation/v1/objects/Tasks/instanceID`
 - Get task by as specified by the task ID
2. GET `https://host:port/Automation/v1/objects/Schedules/scheduleID/actions/resume`
 - Acquire a property list of the suspended task to resume by using the scheduled ID assigned to the task
3. POST `https://host:port/Automation/v1/objects/Schedules/scheduleID/actions/resume/invoke`
 - Submit a resume request with a property list
4. GET `https://host:port/Automation/v1/objects/Tasks/instanceID`
 - Get task to verify that the status is waiting

Sample code

Variables - The following variables are used in the sample code:

Name	Description
USER	User name of API user account
PASS	Password of API user account
TASK_ID	Instance ID of scheduled task to resume

1. Get task by specified task ID.

```

"""
Get task by task ID
"""
uri = uri_creator.create_get_task_uri(TASK_ID)
task = requests.get(uri, headers=headers, auth=(USER, PASS)).json()

if task["status"] == "suspended":
    scheduleID = task['scheduleID']
    print("Resuming scheduled task: " + task["name"])

    """
    Acquiring property list of the suspended task to resume by using
    scheduled ID assigned to the task --> See #2 section
    """

    """
    Submit resume request --> See #3 section
    """

    """

```



```

        Check if task is waiting --> See #4 section
        """

    else:
        print("The task can not be resumed")
        sys.exit(1)

    sys.exit(0)

```

2. Acquiring the property list of the suspended task to resume using the scheduled ID assigned to the task.

```

        """
        Prepare resume suspended task
        """

        uri = uri_creator.create_prepare_resume_schedule_task_uri(scheduleID)
        task = requests.get(uri, headers=headers, auth=(USER, PASS)).json()

```

3. Submit a request to resume.

```

        """
        Submit resuming request
        """

        uri = uri_creator.create_resume_schedule_task_uri(scheduleID)
        do_action("post", uri, task, USER, PASS).json()

```

4. Get task to verify that the status is waiting.

```

        """
        Check if task is waiting
        """

        uri = uri_creator.create_get_task_uri(task["instanceID"])
        updatedTask = requests.get(uri, headers=headers, auth=(USER, PASS)).json()
        print(updatedTask["name"] + ": " + updatedTask["status"])

```

URI creation and utility functions

URI creation

```

        """
        This class creates URI for REST API
        """

        class UriCreator():
            def __init__(self, host, port="22015", product="Automation",
                protocol="http", version="v1"):
                self.host = host
                self.port = port
                self.product = product
                self.protocol = protocol
                self.version = version

```

```

self.encode = "utf-8"

def create_url_base(self):
    uri = self.protocol + "://" + self.host + ":" + self.port + "/" +
self.product + "/" + self.version + "/"
    return uri

def create_get_task_uri(self, instanceID):
    uri = self.create_url_base() + "objects/Tasks/" + str(instanceID)
    return uri

def create_prepare_resume_schedule_task_uri(self, schduleID):
    uri = self.create_url_base() + "objects/Schedules/" + str(schduleID)
+ "/actions/resume"
    return uri

def create_resume_schedule_task_uri(self, schduleID):
    uri = self.create_url_base() + "objects/Schedules/" + str(schduleID)
+ "/actions/resume/invoke"
    return uri

```

Utility functions in sample code

```

"""
Print json object information in human readable format
"""
def prettyPrint(jsonObj):
    print(json.dumps(jsonObj, sort_keys=True, indent=4))

"""
execute the HTTP request(POST or PUT)
@param method_type HTTP request method(POST or PUT)
@param uri URI to execute HTTP method?
@param body the information of resource
"""
def do_action(method_type, uri, body, user, passwd):
    try:

        if(method_type == "put"):
            r = requests.put(uri, headers=headers, data=json.dumps(body),
auth=(user, passwd))
        elif(method_type == "post"):
            r = requests.post(uri, headers=headers, data=json.dumps(body),
auth=(user, passwd))
        if r.status_code == http.client.OK:
            return r
        else:
            raise(Exception('ERROR HTTP Status = ' + str(r.status_code)))
            return None
    except requests.exceptions.ConnectionError as e:

```

```

        print(e.message)
        sys.exit("failed to connect to REST API server. Please check URI
parameters.")
    except requests.HTTPError as e:
        print(e.message)
        sys.exit("HTTP error.")
    except Exception as e:
        print(e.message)
        sys.exit("failed to request.")

```

Resubmit a task

Overview

Resubmit a task through the specified task ID.

Name	Description
Use case title	Resubmit a task
Description	Resubmit a task
Files	<p>sample_code.py, uri_creator.py</p> <p>These files are located in the following sample code download folder:</p> <p>UC_RESUBMIT_A_TASK</p>

REST APIs to call

1. GET `https://host:port/Automation/v1/objects/Tasks/taskID/actions/resubmit`
 - Acquire the service property list for which you want to resubmit the request
2. POST `https://host:port/Automation/v1/objects/Tasks/taskID/actions/resubmit/invoke`
 - Submit service request

Sample code

Variables - The following variables are used in the sample code:

Name	Description
USER	User name of API user account
PASS	Password of API user account
TASK_ID	Task ID of the task to resubmit

1. Acquire the service property list for which you want resubmit a request.

```

"""
Acquiring property list of the service which request is submitted again
"""
uri = uri_creator.create_prepare_resubmit_service_uri(TASK_ID)
prep = requests.get(uri, headers=headers, auth=(USER, PASS)).json()
instanceID = None
for param in prep["parameters"]:
    if 'instanceID' in param:
        instanceID = param["instanceID"]
"""
Send resubmit request
"""

<!-- See #2 section -->

```

2. Submit service request

```

"""
Submit service request
"""
uri = uri_creator.create_resubmit_service_uri(TASK_ID)
ret = do_action("post", uri, prep, USER, PASS).json()

```

URI creation and utility functions

URI creation

```

# coding:utf-8
"""
This class creates URI for REST API
"""
class UriCreator():
    def __init__(self, host, port="22015", product="Automation",
protocol="http", version="v1"):
        self.host = host
        self.port = port
        self.product = product
        self.protocol = protocol
        self.version = version
        self.encode = "utf-8"

    def create_url_base(self):
        uri = self.protocol + "://" + self.host + ":" + self.port + "/" +
self.product + "/" + self.version + "/"
        return uri

    def create_prepare_resubmit_service_uri(self, id):
        uri = self.create_url_base() + "objects/Tasks/" + str(id) + "/"
actions/resubmit"
        return uri

```

```
def create_resubmit_service_uri(self, id):
    uri = self.create_url_base() + "objects/Tasks/" + str(id) + "/"
    actions/resubmit/invoke"
    return uri
```

Utility functions in sample code

```
"""
execute the HTTP request (POST or PUT)
@param method_type HTTP request method (POST or PUT)
@param uri URI to execute HTTP method?
@param body the information of resource
"""
def do_action(method_type, uri, body, user, passwd):
    try:
        if method_type == "put":
            r = requests.put(uri, headers=headers, data=json.dumps(body),
auth=(user, passwd))
            elif method_type == "post":
                r = requests.post(uri, headers=headers, data=json.dumps(body),
auth=(user, passwd))
                if r.status_code == http.client.OK:
                    return r.json()
                else:
                    raise(Exception('ERROR HTTP Status = ' + str(r.status_code)))
                    return None
    except requests.exceptions.ConnectionError as e:
        print(e.message)
        print("URI : " + uri)
        sys.exit("failed to connect to REST API server. Please check URI
parameters.")
    except requests.HTTPError as e:
        print(e.message)
        sys.exit("HTTP error.")
    except Exception as e:
        print(e.message)
        sys.exit("failed to request.")
```

Running a smart provisioning service

The following use case gives an example of how to run a smart provisioning service.

You can use various tool/program languages to run the Hitachi Ops Center Automator REST APIs. This example uses cURL commands.

In addition, the following values are assumed:

- Target service name is `Allocate Volumes for Microsoft SQL Server`
- host of Hitachi Ops Center Automator server: `vm007223`

These are basic steps to run a smart provisioning service.

Procedure

1. Acquire the target service ID.
2. Submit the service.
 - a. Acquire a property list for submit.
 - b. Modify the property list.
 - c. Submit service with the modified property list.
3. Verify the service run status and result.

Acquiring the target service ID

Use the following example call to acquire the service ID.

```
curl -v -H "Accept: application/json" -u submituser:submit -X GET
"https://vm007223:22016/Automation/v1/objects/Services"
```

Run result

```
{
  "data": [{
    "instanceID": 387,
    "name": "Allocate Like Volumes",
    .....
  }, {
    .....
  }, {
    "instanceID": 4063,
    "name": "Allocate Volumes for Microsoft SQL Server",
    "description": "Intelligent provisioning service that allocates sets of volumes from the
associated infrastructure group to be consumed by server(s) running Microsoft SQL",
    "tags": "Add New Storage,SQL Server",
    .....
    "vendorName": "Hitachi, Ltd.",
    "version": "01.00.00",
    .....
  }
}]
}
```

In this example, choose "Allocate Volumes for SQL" as a service of submit. The target service ID is "4063".

Submitting the service

This major step consists of three substeps:

- Acquiring a property list for submitting.
- Modifying the property list of a service.
- Submitting the service with the modified property list.

Acquiring a property list for submitting

Use the following example to acquire the property list.

```
curl -v -H "Accept: application/json" -u submituser:submit -X GET
"https://vm007223:22016/Automation/v1/objects/Services/4063/actions/
submit" >4063submit.json
```



Note: In this example, the target service ID is 4063.

Run result

```
{
  "parameters": [{
    "name": "Allocate Volumes for Microsoft SQL Server_20140930185800",
  }, {
    "instanceID": 4064,
    "type": "file",
  }, {
    "instanceID": 4064,
    "type": "file",
    "keyName": "provisioning.hostSetting.targetHosts.value",
    "value": "{\r\n  \"values\": {\r\n    \"deviceManagerName\": \"vm007223\", \"hosts\": [{\"name\": \"hostSPtest\"}]\r\n  },\r\n  \"readOnly\": false,\r\n  \"hidden\": false,\r\n  \"serviceID\": 4063\r\n}",
    "readOnly": false,
    "hidden": false,
    "serviceID": 4063
  }
]}
```

- ✓All properties (key and value) are listed in the API result.
- ✓You need to check all values are set as what you expect.
- ✓You can change value by editing this list.

JSON format

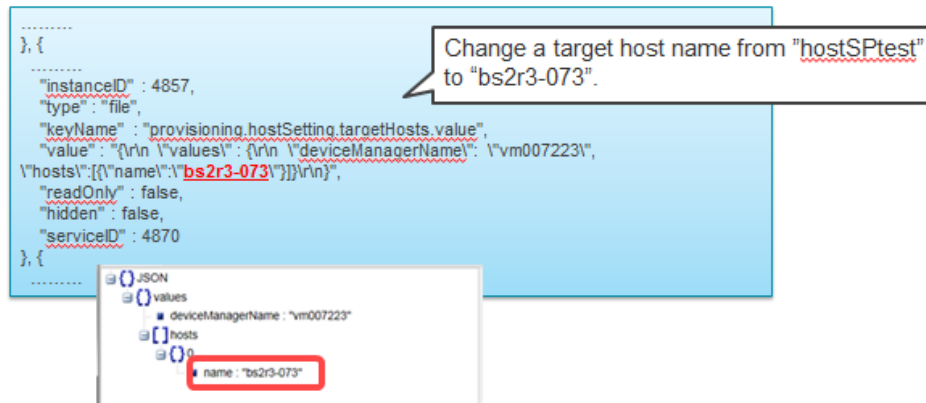
```
"keyName": "provisioning.hostSetting.targetHosts.value",
"value": "{\r\n  \"values\": {\r\n    \"deviceManagerName\": \"vm007223\", \"hosts\": [{\"name\": \"hostSPtest\"}]\r\n  },\r\n  \"readOnly\": false,\r\n  \"hidden\": false,\r\n  \"serviceID\": 4063\r\n}"
```

```
JSON
├── values
│   ├── deviceManagerName : "vm007223"
│   └── hosts
│       └── 0
│           └── name : "hostSPtest"
```

Modifying the property list

This step is done by editing the list with a text editor. However, you can choose any tool or program language.

Here is an example of a modified property list.



Submitting the service with the modified property list

Use the following example to submit the service:

```
curl -v -H "Accept: application/json" -H "Content-Type: application/json" -u submituser:submit -X POST --data-binary @4063submit.json "https://vm007223:22016/Automation/v1/objects/Services/4063/actions/submit/invoke"
```



Note: The property list is stored as 4063submit.json.

Run result (excerpt)

```

{
  "instanceID" : "1163cf0a-07df-4a17-bb43-eb58f5964c1",
  "created" : "2014-09-30T19:16:49.402+0900",
  "updated" : "2014-09-30T19:16:49.402+0900",
  "completed" : "2014-09-30T19:16:49.402+0900",
  "state" : "success",
  "affectedResource" : [ "https://vm007223:22016/Automation/v1/objects/Schedules/23429", "https://vm007223:22016/Automation/v1/objects/Tasks/23450" ],
  "result" : []
}

```



Note: The task ID is 23450 in this example.

Verifying the service results

Use the following example to verify the results:

```
curl -v -H "Accept: application/json" -u submituser:submit -X GET "https://vm007223:22016/Automation/v1/objects/PropertyValues?taskID=23450"
```




Note: The target task ID is 23450.

Run results

```
{
  "data" : [ {
    .....
  }, {
    "instanceID" : 23439,
    "type" : "file",
    "keyName" : "provisioning.taskResult.lunPathConfigurationInformation",
    "value" : "{\r\n  \"values\" : [ {\r\n    \"usage\" : \"OS VM\", \r\n    \"host\" : \"bs2r3-073\", \r\n    \"hostPort\" : \"C0.03.FF.85.16.90.00.08\", \r\n    \"lun\" : \"2\", \r\n    \"storagePort\" : \"CTL1-B\", \r\n    \"portType\" : \"FC\", \r\n    \"volume\" : \"445\", \r\n    \"dpPool\" : 0, \r\n    \"storageSystem\" : \"AMS2100@10.197.73.127\", \r\n    \"provisionedCapacity\" : \"2097152Blocks\", \r\n    \"capacity\" : \"1.0GB\", \r\n    \"hostGroup\" : \"bs2r3-073\", \r\n    \"deviceManagerTaskName\" : \"Automator_Allocate Volumes for Microsoft SQL Server_OS VM_2_0000\", \r\n    \"deviceManagerName\" : \"vm007223\" \r\n  }, {\r\n    \"usage\" : \"OS VM\", \r\n    \"host\" : \"bs2r3-073\", \r\n    \"hostPort\" : \"C0.03.FF.85.16.90.00.0A\", \r\n    ..... ] \r\n}",
    "readOnly" : false,
    "hidden" : false,
    "taskID" : 23450
  }, {
    .....
  }
}
```

The example shows the following:

- host: bs2r3-073
- hostPort : C0.03.FF.85.16.90.00.08
- storagePort : CTL1-B
- storageSystem : AMS2100@10.197.73.127

Modifying a smart provisioning service

The following scenario describes how to edit an existing smart provisioning service, submit the modified service, and verify the related task results.

Editing the property list of a service

Here are the basic steps to edit the property list:

1. Acquire the target service ID (instance ID).

2. Acquire the property list ID of the service.
3. Acquire the property values.
4. Modify the property values.
5. Save the file.
6. Update the modified property list.

Perform the following detailed steps:

Procedure

1. Obtain the instance ID of a provisioning service that you want to edit:

```
curl -v -H "Accept: application/json" -H "Authorization: Bearer eyJhbxxx" -X GET "https://automation_software-server-IP-address-or-hostname:22016/Automation/v1/objects/Services"
```

The following is an excerpt of an output example.

```
{
  "data" : [ {
    "instanceID" : 11674,
    "name" : "Automator_SERVICE",
    "description" : "Intelligent allocation service that uses sets of
volumes from the associated infrastructure group to be consumed by
server(s) running a generic application",
    "tags" : "Add New Storage",
    "serviceTemplateName" : "Allocate Volumes for Generic Application",
    "createTime" : "2014-11-07T21:22:27.000+09:00",
    "modifyTime" : "2014-11-12T13:03:33.000+09:00",
    "serviceState" : "release",
    "serviceGroupName" : "Default Service Group",
    "iconURL" : "https://10.197.194.100:22016/Automation/icon/
services/com.hitachi.software.dna.cts/SP_GenericApplication/01.00.00",
    "vendorName" : "MyCompany, Ltd.",
    "version" : "01.00.00",
    "lastSubmitTime" : "2014-11-12T12:45:19.000+09:00",
    "favorite" : false,
    "failedCount" : 0,
    "completedCount" : 0,
    "executedCount" : 0,
    "latest" : true,
    "imageURL" : "https://10.197.194.100:22016/Automation/services/
custom/000000000011624/SP_GenericApplication_overview.png",
    "supportedScheduleType" : "immediate,schedule",
    "supportedActionType" : "",
    "submitCount" : 0,
    "serviceTemplateID" : 11624,
    "serviceGroupID" : 3
  } ],
```

```
"count" : 1
}
```



Note: The instanceID or serviceID of the service in the example is 11674.

2. Obtain the instance ID of the property list containing the property values that you want to edit (that belong to serviceID "11674").

```
curl -v -H "Accept: application/json" -H "Authorization: Bearer eyJhbxxx" -X GET "https://automation_software-server-IP-address-or-hostname:22016/Automation/v1/objects/PropertyValues?serviceID=11674"
```

The following is an example of an output excerpt of the property list "11687" with the **keyname property**

provisioning.volumeSetting.volumeSettings.restriction.

```
"instanceID" : 11687,
"type" : "file",
"keyName" :
"provisioning.volumeSetting.volumeSettings.restriction",
  "value" : "{\n  \"type\": \"array\", \n  \"visibility\": \"exec\", \n  \"readOnly\": true, \n  \"itemInstances\": [\n    {\n      \"type\": \"object\", \n      \"properties\": {\n        \"usage\": {\n          \"type\": \"string\", \n          \"visibility\": \"exec\", \n          \"readOnly\": true, \n          \"defaultValue\": \"OS\", \n          \"numberOfVolumes\": {\n            \"type\": \"integer\", \n            \"visibility\": \"exec\", \n            \"optionValues\": {}, \n            \"defaultValue\": \"1\" \n          }, \n          \"capacity\": {\n            \"type\": \"capacity\", \n            \"visibility\": \"exec\", \n            \"optionValues\": {}, \n            \"defaultValue\": \"150.0GB\" \n          }, \n          \"storageProfile\": {\n            \"type\": \"list\", \n            \"visibility\": \"exec\", \n            \"readOnly\": true, \n            \"defaultValue\": \"Gold Write\" \n          }, \n          \"ldevLabel\": {\n            \"type\": \"string\", \n            \"visibility\": \"exec\", \n            \"defaultValue\": \"\" \n          }, \n          \"ldevSetting\": {\n            \"type\": \"object\", \n            \"hidden\": true, \n            \"properties\": {\n              \"fullAllocation\": {\n                \"type\": \"list\", \n                \"visibility\": \"config\", \n                \"defaultValue\": \"Disable\" \n              } \n            } \n          }, \n          \"lunSetting\": {\n            \"type\": \"object\", \n            \"hidden\": true, \n            \"properties\": {\n              \"lunStartsFrom\": {\n                \"type\": \"hex\", \n                \"visibility\": \"config\", \n                \"defaultValue\": \"0\" \n              } \n            } \n          } \n        } \n      ] \n    } \n  }, \n  \"readOnly\": true, \n  \"hidden\": true,
```

```
"serviceID" : 11674
}
```



Note: To edit the property of a service (in steps 3 and 4), provide new values for the parameters you want and follow these guidelines:

- Property values related to volume settings, must be updated through a pair of keynames as follows:
 - provisioning.volumeSetting.volumeSettings.restriction AND provisioning.volumeSetting.volumeSettings.value
 - allocatelikeyolumes.volumeSetting.volumeSettings.restriction AND allocatelikeyolumes.volumeSetting.volumeSettings.value
 - replication.volumeSetting.volumeSettings.restriction AND replication.volumeSetting.volumeSettings.value
- If the property attribute `type` is a file, and the property is not related to volume settings, edit only the properties of associated keynames that end in `.value`.

3. Run the following command to output the property values from the property list ID 11687 to a file (`prop11687.json`) that you can later edit.

```
curl -v -H "Accept: application/json" -H "Authorization: Bearer eyJhbGxxxx" -X GET "https://automation_software-server-IP-address-or-hostname:22016/Automation/v1/objects/PropertyValues/11687" > prop11687.json
```



Note: In this example, the property values are written to the file `prop11687.json` in your current folder. You can change the folder location (for example), by specifying `C:\Users\YourFolder\prop11687.json`

4. Use a text editor (such as Notepad) to change the property value `storageProfile` from `Gold Write` to `Silver` (for example).

Your modified file should appear as follows:

```
{
  "instanceID" : 11687,
  "type" : "file",
  "keyName" :
    "provisioning.volumeSetting.volumeSettings.restriction",
    "value" : "{\n  \"type\": \"array\", \n  \"visibility\": \"exec\", \n  \"readOnly\": true, \n  \"itemInstances\": [\n    {\n      \"type\": \"object\", \n      \"properties\": {\n        \"usage\": {\n          \"type\": \"string\", \n          \"visibility\": \"exec\", \n          \"readOnly\": true, \n          \"defaultValue\": \"OS\" \n        }, \n        \"numberOfVolumes\": {\n          \"type\": \"integer\", \n          \"visibility\": \"exec\", \n          \"optionValues\": {}, \n          \"defaultValue\": \"1\" \n        }, \n        \"capacity\": {\n          \"type\": \"capacity\",
```

```

\n      \"visibility\": \"exec\", \n      \"optionValues\": {},
\n      \"defaultValue\": \"150.0GB\" \n      }, \n
\"storageProfile\": { \n      \"type\": \"list\", \n
\"visibility\": \"exec\", \n      \"readOnly\": true, \n
\"defaultValue\": \"Silver\" \n      }, \n      \"ldevLabel\":
{ \n      \"type\": \"string\", \n      \"visibility\": \"exec\",
\n      \"defaultValue\": \"\" \n      }, \n      \"ldevSetting
\": { \n      \"type\": \"object\", \n      \"hidden\": true,
\n      \"properties\": { \n      \"fullAllocation\":
{ \n      \"type\": \"list\", \n      \"visibility\":
\"config\", \n      \"defaultValue\": \"Disable\" \n      }
\n      }, \n      \"lunSetting\": { \n      \"type
\": \"object\", \n      \"hidden\": true, \n      \"properties
\": { \n      \"lunStartsFrom\": { \n      \"type\": \"hex
\", \n      \"visibility\": \"config\", \n
\"defaultValue\": \"0\" \n      } \n      } \n      } \n      }
\n      } \n      ] \n      },
      \"readOnly\" : true,
      \"hidden\" : true,
      \"serviceID\" : 11674
    }

```

5. Save the file.
6. Run the following command to update the values in properties list "11687".

```

curl -v -H "Accept: application/json" -H "Content-Type: application/
json" -H "Authorization: Bearer eyJhbxxx" -X PUT --data-binary @./
prop11687.json "https://automation_software-server-IP-address-or-
hostname:22016/Automation/v1/objects/PropertyValues/11687"

```

Submitting an updated service

After you have edited and updated the properties list for a service, you can submit the service to run the related tasks.

The following REST API example modifies the property values of a provisioning service that you can submit through the POST method. The submitted service generates a corresponding task ID that you then can monitor.



Note: When you assign new property values to a service, it takes effect when the target service is submitted to run.

Procedure

1. Run the following command to output the properties of the service you want to submit to the example file, `submit_param11674.json`.

```

curl -v -H "Accept: application/json" -H "Authorization: Bearer
eyJhbxxx" -X GET "https://automation_software-server-IP-address-or-

```

```
hostname:22016/Automation/v1/objects/Services/11674/actions/submit" >
submit_param11674.json
```

The following is an output excerpt listing the serviceID, 11674.

```
{, {
  "instanceID" : 11687,
  "type" : "file",
  "keyName" : "provisioning.volumeSetting.volumeSettings.value",
  "value" : "{\n  \"values\": [\n    {\n      \"usage\": \"OS\",
\n      \"numberOfVolumes\": \"1\", \n      \"capacity\": \"150.0GB\",
\n      \"storageProfile\": \"Silver\", \n      \"ldevLabel\": \"\",
\n      \"lunSetting\": {\n        \"lunStartsFrom\": \"0\" \n      }
\n    }\n  ]\n}",
  "readOnly" : false,
  "hidden" : false,
  "serviceID" : 11674
}, {
  "instanceID" : 11673,
  "type" : "file",
  "keyName" : "provisioning.hostSetting.targetHosts.value",
  "value" : "{\r\n  \"values\" : {\r\n    }\r\n}",
  "readOnly" : false,
  "hidden" : false,
  "serviceID" : 11674
} ]
}
```

2. Update the values of the selected properties as in the following example

submit_param11674_edited.json file:

- Number of volumes : 1
- Capacity of volumes: 150GB

- Allocate host name : "host01"
- Device Manager name : "Device Manager Machine"

Your modified file must be similar to this:

```
{
  {
    "instanceID" : 11687,
    "type" : "file",
    "keyName" : "provisioning.volumeSetting.volumeSettings.value",
    "value" : "{\n  \"values\": [\n    {\n      \"usage\": \"OS\",
\n      \"numberOfVolumes\": \"1\", \n      \"capacity\": \"150.0GB\",
\n      \"storageProfile\": \"Silver\", \n      \"ldevLabel\": \"\",
\n      \"lunSetting\": {\n        \"lunStartsFrom\": \"0\",
\n        }\n    }\n  ]\n}",
    "readOnly" : false,
    "hidden" : false,
    "serviceID" : 11674
  }, {
    "instanceID" : 11673,
    "type" : "file",
    "keyName" : "provisioning.hostSetting.targetHosts.value",
    "value" : "{\r\n  \"values\" : {\r\n    \"deviceManagerName\" : \"Device Manager Machine\",
\r\n    \"hosts\" : [ {\r\n      \"name\" : \"host01\"    } ] \r\n    }\r\n}",
    "readOnly" : false,
    "hidden" : false,
    "serviceID" : 11674
  } ]
}
```

3. Run the following command to submit the service.

```
curl -v -H "Accept: application/json" -H "Content-Type: application/json" -H "Authorization: Bearer eyJhbGxx" -X POST --data-binary @submit_param11674.json "https://automation_software-server-IP-address-or-hostname:22016/Automation/v1/objects/Services/11674/actions/submit/invoke"
```

This is an output example excerpt.

```
{
  "instanceID" : "eb607b90-f17f-48c6-9c24-71df1731537e",
  "created" : "2014-11-12T13:11:50.777+09:00",
  "updated" : "2014-11-12T13:11:50.777+09:00",
  "completed" : "2014-11-12T13:11:50.777+09:00",
  "state" : "success",
  "affectedResource" : [ "https://10.197.194.100:22016/Automation/v1/objects/Schedules/14273", "https://10.197.194.100:22016/Automation/v1/objects/Tasks/14293" ]
}
```



Note: This example generates a task ID of 14293.

Confirming the results

After submitting an updated service, you can confirm the results by viewing the associated task ID. Whenever you submit a service, Hitachi Ops Center Automator creates a corresponding task ID.

Procedure

1. Run the following command by specifying the run task ID (14293) to get the related task information.

```
curl -v -H "Accept: application/json" -H "Authorization: Bearer eyJhbGxxxx" -X GET "https://automation_software-server-IP-address-or-hostname:22016/Automation/v1/objects/Tasks/14293"
```

This is an example output. The status indicates that the task is completed.

```
{
  "instanceID" : 14293,
  "name" : "Automator_SERVICE_20141112130925",
  "status" : "completed",
  "startTime" : "2014-11-12T13:11:50.000+09:00",
  "completionTime" : "2014-11-12T13:13:52.000+09:00",
  "submitter" : "System",
  "submitTime" : "2014-11-12T13:11:50.000+09:00",
  "modifyTime" : "2014-11-12T13:14:13.000+09:00",
  "serviceState" : "release",
  "scheduleType" : "immediate",
  "description" : "",
  "serviceName" : "Automator_SERVICE",
  "tags" : "Add New Storage",
  "serviceGroupName" : "Default Service Group",
  "toDo" : false,
  "notes" : "",
  "supportedActionType" : "",
  "serviceTemplateID" : 11624,
  "scheduleID" : 14273,
  "serviceGroupID" : 3,
  "serviceID" : 11674
}
```

2. Run following command to get details of a task result.

```
curl -v -H "Accept: application/json" -H "Authorization: Bearer eyJhbGxxxx" -X GET "https://automation_software-server-IP-address-or-hostname:22016/Automation/v1/objects/PropertyValues?taskId=14293"
```


3. Run the following command to get task schedule information.

```
curl -v -H "Accept: application/json" -H "Authorization: Bearer eyJhbxxx" -X GET "https://automation_software-server-IP-address-or-hostname:22016/Automation/v1/objects/Schedules/14273"
```

This is an example of an output excerpt.

```
{
  "instanceID" : 14273,
  "name" : "Automator_SERVICE_20141112130925",
  "submitter" : "System",
  "scheduleType" : "immediate",
  "createTime" : "2014-11-12T13:11:50.000+09:00",
  "modifyTime" : "2014-11-12T13:11:50.000+09:00",
  "description" : "",
  "serviceState" : "release",
  "serviceID" : 11674
}
```

Chapter 3: Hitachi Ops Center Automator REST API command set

This module describes the Ops Center Automator REST API resource commands, defines the structure and syntax, and also gives code examples.

Services

A service is an instance of a service template that has been configured to work your provisioning needs through Ops Center Automator. An example is a service that automates volume provisioning for a server (through a submit service action). Several management functions are available for the Services resource.

Getting a list of services

HTTP request syntax (URI)

The following URI allows you to obtain a list of services. You can obtain the `instanceID` of a service to perform a supported service function (such as "deleting a service"). This request needs a minimum role of Submit.

```
GET https://host:port/Automation/version/objects/Services
```

Request

The body of the request must be empty.

Query Parameters	Filter Condition
serviceTemplateID	equal to the value
serviceGroupID	equal to the value
favorite	equal to the value
tags	include all the values or not (can be specified multiple times by comma delimited string)
propertyKey	equal to the value

Query Parameters	Filter Condition
q	<p>Search the full text of the search target schema. To include all possible values, specify multiple times using half-width space delimited strings.</p> <p>Note: Search is case-insensitive.</p> <p>Search target schema:</p> <pre>name, description, tags, serviceTemplateName, vendorName</pre>

A query parameter is a type of query string.

You can express a query parameter as follows:

```
?Query_parameter=version
```

For example:

```
?serviceGroupID=16731
```

Response

The response body structure appears as follows:

```
{
  "data": [ { ... } ],
}
```

The following table describes the objects specified as the `data` member.

Output	Resource Name	Number	Description
List of services	Service	0..n	Service resource that matches the search condition

Return codes

The following table lists the HTTP status codes that can be returned in response to a request.

Status code	HTTP name	Description
200	OK	Success.

Status code	HTTP name	Description
400	Bad request	Query parameter not valid.
401	Unauthorized	No login privilege.
412	Precondition failed	The server is not available.
500	Server-side error	Server processing error.

Example code

Request with cURL command:

```
curl -v -H "Accept: application/json" -H "Authorization: Bearer eyJhbxxx" -X GET https://host:port/Automation/v1/objects/Services?serviceGroupID=5011
```

Request header:

```
GET /Automation/v1/objects/Services?serviceGroupID=5011 HTTP/1.1
Authorization: Bearer eyJhbxxx
User-Agent: curl/7.36.0
Host: host:port
Accept: application/json
```

Response header:

```
HTTP/1.1 200 OK
Date: Thu, 31 Jul 2014 05:55:15 GMT
Server: Cosminexus HTTP Server
Access-Control-Expose-Headers: WWW-Authenticate
WWW-Authenticate: HSSO
34dfb124a5fcef089f853d1391341dfbee4cb_vm011150_V0810
Access-Control-Allow-Origin: *
Access-Control-Allow-Methods: GET, POST, DELETE, PUT, HEAD, OPTIONS
Access-Control-Allow-Credentials: true
Cache-Control: no-cache
Transfer-Encoding: chunked
Content-Type: application/json
```

Response body:

```
{
  "data" : [ {
```

```

    "instanceID" : 5185,
    "name" : "Allocate Volumes and Add to Oracle Database for AIX",
    "description" : "The service provisions a disk at storage system and
adds a disk to a disk group for the Oracle ASM for AIX.",
    "tags" : "Add New Storage,Oracle Database",
    "serviceTemplateName" : "Allocate Volumes and Add to Oracle Database
for AIX",
    "createTime" : "2014-07-31T14:49:36.000+09:00",
    "modifyTime" : "2014-07-31T14:49:36.000+09:00",
    "serviceState" : "test",
    "serviceGroupName" : "test_Automator_SG_1",
    "iconURL" : "https://host:port/Automation/icon/services/
com.hitachi.software.cts.oracle/OracleIntegration_AIX_ProvisioningVolume/
01.00.00",
    "vendorName" : "hitachi",
    "version" : "01.00.00",
    "favorite" : false,
    "failedCount" : 0,
    "completedCount" : 0,
    "executedCount" : 0,
    "latest" : true,
    "imageURL" : "https://host:port/Automation/resources/images/overview/
overview.png",
    "supportedScheduleType" : "immediate,schedule,recurrence",
    "supportedActionType" : "",
    "submitCount" : 0,
    "serviceTemplateID" : 1714,
    "serviceGroupID" : 5011
  }, {
    "instanceID" : 5427,
    "name" : "Allocate Volumes and Add to Oracle Database for Solaris",
    "description" : "The service provisions a disk at storage system and
adds a disk to a disk group for the Oracle ASM for Solaris.",
    "tags" : "Add New Storage,Oracle Database",
    "serviceTemplateName" : "Allocate Volumes and Add to Oracle Database
for Solaris",
    "createTime" : "2014-07-31T14:49:57.000+09:00",
    "modifyTime" : "2014-07-31T14:49:57.000+09:00",
    "serviceState" : "test",
    "serviceGroupName" : "test_Automator_SG_1",
    "iconURL" : "https://host:port/Automation/icon/services/
com.hitachi.software.cts.oracle/
OracleIntegration_Solaris_ProvisioningVolume/01.00.00",
    "vendorName" : "hitachi",
    "version" : "01.00.00",
    "favorite" : false,
    "failedCount" : 0,
    "completedCount" : 0,
    "executedCount" : 0,
    "latest" : true,
    "imageURL" : "https://host:port/Automation/resources/images/overview/

```

```
overview.png",
  "supportedScheduleType" : "immediate,schedule,recurrence",
"supportedActionType" : "",
  "submitCount" : 0,
  "serviceTemplateID" : 2529,
  "serviceGroupID" : 5011
} ],
"count" : 2
}
```

Selecting a service

HTTP request syntax (URI)

The following URI allows you to identify a service and obtain its detailed information so that you can edit an object service. This request needs a minimum role of Submit.

```
GET https://host:port/Automation/version/objects/Services/id
```

Request

The body of the request must be empty.

Response

The response body structure is as follows:

```
{
  "instanceID" : instance-id,
  "name" : "service-display-name",
  "description" : "description-text",
  "tags" : "tags",
  "serviceTemplateName" : "service-template-name",
  "createTime" : "created-date-and-time",
  "modifyTime" : "updated-date-and-time",
  "serviceState" : "service-state",
  "serviceGroupName" : "service-group-name",
  "iconURL" : "icon-URL",
  "vendorName" : "vendor-name",
  "version" : "version",
  "lastSubmitTime" : "last-submit-time",
  "favorite" : {true|false},
  "failedCount" : failed-count,
  "completedCount" : completed-count,
  "lastFailedTime" : "last-failed-time",
  "resetTime" : "reset-time",
  "executedCount" : executed-count,
  "latest" : {true|false},
  "imageURL" : "image-URL",
  "supportedScheduleType" : "supported-schedule-type",
  "supportedActionType" : "supported-action-type",
```

```

"submitCount" : submit-count,
"serviceTemplateID" : service-template-id,
"serviceGroupID" : service-group-id
}

```

Return codes

The following table describes the HTTP status codes that can be returned in response to a request.

Status code	HTTP name	Description
200	OK	Success.
401	Unauthorized	No login privilege.
404	Not found.	Privilege is not valid, or no resource exists.
412	Precondition failed	The server is not available.
500	Server-side error	Server processing error.

Example code

Request with cURL command:

```

curl -v -H "Accept: application/json" -H "Authorization: Bearer eyJhbxxx" -X GET https://host:port/Automation/v1/objects/Services/5185

```

Request header:

```

GET /Automation/v1/objects/Services/5185 HTTP/1.1
Authorization: Bearer eyJhbxxx
User-Agent: curl/7.36.0
Host: host:port
Accept: application/json

```

Response header:

```

HTTP/1.1 200 OK
Date: Thu, 31 Jul 2014 05:57:18 GMT
Server: Cosminexus HTTP Server
Access-Control-Expose-Headers: WWW-Authenticate
WWW-Authenticate: HSSO 6dee6b613fb3ea9cec3732a1e7e6ed5513810_vm011150_V0810
Access-Control-Allow-Origin: *
Access-Control-Allow-Methods: GET, POST, DELETE, PUT, HEAD, OPTIONS

```

```
Access-Control-Allow-Credentials: true
Cache-Control: no-cache
Transfer-Encoding: chunked
Content-Type: application/json
```

Response body:

```
{
  "instanceID" : 5185,
  "name" : "Allocate Volumes and Add to Oracle Database for AIX",
  "description" : "The service provisions a disk at storage system and
adds a disk to a disk group for the Oracle ASM for AIX.",
  "tags" : "Add New Storage,Oracle Database",
  "serviceTemplateName" : "Allocate Volumes and Add to Oracle Database for
AIX",
  "createTime" : "2014-07-31T14:49:36.000+09:00",
  "modifyTime" : "2014-07-31T14:49:36.000+09:00",
  "serviceState" : "test",
  "serviceGroupName" : "test_Automator_SG_1",
  "iconURL" : "https://host:port/Automation/icon/services/
com.hitachi.software.cts.oracle/OracleIntegration_AIX_ProvisioningVolume/
01.00.00",
  "vendorName" : "hitachi",
  "version" : "01.00.00",
  "favorite" : false,
  "failedCount" : 0,
  "completedCount" : 0,
  "lastFailedTime" : "2014-08-31T14:49:36.000+09:00",
  "resetTime" : "2014-08-31T14:49:36.000+09:00",
  "executedCount" : 0,
  "latest" : true,
  "imageURL" : "https://host:port/Automation/resources/images/overview/
overview.png",
  "supportedScheduleType" : "immediate,schedule,recurrence",
  "supportedActionType" : "",
  "submitCount" : 0,
  "serviceTemplateID" : 1714,
  "serviceGroupID" : 5011
}
```

Editing a service

HTTP request syntax (URI)

The following URI allows you to update a service. This request needs a minimum role of Submit. However, only the `favorite` property can be updated in the Submit role. When using the Modify role or higher, all valid properties can be updated.

```
PUT https://host:port/Automation/version/objects/Services/{id}
```


Request

The request body structure is as follows:

```
{
  "instanceID" : instance-id,
  "name" : "service-display-name",
  "description" : "description-text",
  "tags" : "tags",
  "serviceTemplateName" : "service-template-name",
  "createTime" : "created-date-and-time",
  "modifyTime" : "updated-date-and-time",
  "serviceState" : "service-state",
  "serviceGroupName" : "service-group-name",
  "iconURL" : "icon-URL",
  "vendorName" : "vendor-name",
  "version" : "version",
  "lastSubmitTime" : "last-submit-time",
  "favorite" : {true|false},
  "failedCount" : failed-count,
  "completedCount" : completed-count,
  "lastFailedTime" : "last-failed-time",
  "resetTime" : "reset-time",
  "executedCount" : executed-count,
  "latest" : {true|false},
  "imageURL" : "image-URL",
  "supportedScheduleType" : "supported-schedule-type",
  "supportedActionType" : "supported-action-type",
  "submitCount" : submit-count,
  "serviceTemplateID" : service-template-id,
  "serviceGroupID" : service-group-id
}
```

The following table describes the valid properties that can be updated, when editing a service. If you specify non-valid properties (such as properties that are not listed), these fields will be ignored.

Resource Name	Element Name	Number
Service	name	1
Service	description	1
Service	tags	1
Service	Favorite	1
Service	serviceState	1
Service	supportedScheduleType	1

Response

The response body structure is as follows:

```
{
  "instanceID" : instance-id,
  "name" : "service-display-name",
  "description" : "description-text",
  "tags" : "tags",
  "serviceTemplateName" : "service-template-name",
  "createTime" : "created-date-and-time",
  "modifyTime" : "updated-date-and-time",
  "serviceState" : "service-state",
  "serviceGroupName" : "service-group-name",
  "iconURL" : "icon-URL",
  "vendorName" : "vendor-name",
  "version" : "version",
  "lastSubmitTime" : "last-submit-time",
  "favorite" : {true|false},
  "failedCount" : failed-count,
  "completedCount" : completed-count,
  "lastFailedTime" : "last-failed-time",
  "resetTime" : "reset-time",
  "executedCount" : executed-count,
  "latest" : {true|false},
  "imageURL" : "image-URL",
  "supportedScheduleType" : "supported-schedule-type",
  "supportedActionType" : "supported-action-type",
  "submitCount" : submit-count,
  "serviceTemplateID" : service-template-id,
  "serviceGroupID" : service-group-id
}
```

Return codes

The following table describes the HTTP status codes that can be returned in response to a request.

Status code	HTTP name	Description
200	OK	Success.
400	Bad request	Query parameter not valid.
401	Unauthorized	No login privilege.
404	Not found	No privilege to get services or no service exists.

Status code	HTTP name	Description
412	Precondition failed	The server is not available.
413	Request Entity Too Large	The request size exceeds the maximum limit.
500	Server-side error	Server processing error.

Example code

Request with cURL command:

```
curl -v -H "Accept: application/json" -H "Content-Type: application/json" -H "Authorization: Bearer eyJhbxxx" -X PUT --data-binary @./InputParameters.json https://host:port/Automation/v1/objects/Services/5185
```

Request header:

```
PUT /Automation/v1/objects/Services/5185 HTTP/1.1
Authorization: Bearer eyJhbxxx
User-Agent: curl/7.36.0
Host: host:port
Accept: application/json
Content-Type: application/json
Content-Length: 1094
Expect: 100-continue
```

Response header:

```
HTTP/1.1 100 Continue
HTTP/1.1 200 OK
Date: Thu, 31 Jul 2014 06:08:32 GMT
Server: Cosminexus HTTP Server
Access-Control-Expose-Headers: WWW-Authenticate
WWW-Authenticate: HSSO
1ec763c99e71383925094685e6c28492ea4b42a_vm011150_V0810
Access-Control-Allow-Origin: *
Access-Control-Allow-Methods: GET, POST, DELETE, PUT, HEAD, OPTIONS
Access-Control-Allow-Credentials: true
Cache-Control: no-cache
```

```
Transfer-Encoding: chunked
Content-Type: application/json
```

Response body:

```
{
  "instanceID" : 5185,
  "name" : "Allocate Volumes and Add to Oracle Database for AIX (Sales)",
  "description" : "The service provisions a disk at storage system and
adds a disk to a disk group for the Oracle ASM for AIX.",
  "tags" : "Add New Storage,Oracle Database",
  "serviceTemplateName" : "Allocate Volumes and Add to Oracle Database for
AIX",
  "createTime" : "2014-07-31T14:49:36.000+09:00",
  "modifyTime" : "2014-07-31T15:08:33.000+09:00",
  "serviceState" : "test",
  "serviceGroupName" : "test_Automator_SG_1",
  "iconURL" : "https://host:port/Automation/icon/services/
com.hitachi.software.cts.oracle/OracleIntegration_AIX_ProvisioningVolume/
01.00.00",
  "vendorName" : "hitachi",
  "version" : "01.00.00",
  "favorite" : false,
  "failedCount" : 0,
  "completedCount" : 0,
  "lastFailedTime" : "2014-08-31T14:49:36.000+09:00",
  "resetTime" : "2014-08-31T14:49:36.000+09:00",
  "executedCount" : 0,
  "latest" : true,
  "imageURL" : "https://host:port/Automation/resources/images/overview/
overview.png",
  "supportedScheduleType" : "immediate,schedule,recurrence",
  "supportedActionType" : "",
  "submitCount" : 0,
  "serviceTemplateID" : 1714,
  "serviceGroupID" : 5011
}
```

Deleting a service

HTTP request syntax (URI)

The following URI allows you to delete a service. This request needs a minimum role of Modify.

```
DELETE https://host:port/Automation/version/objects/Services/id
```

Request

The body of the request must be empty.

Response

None

Return codes

The following table describes the HTTP status codes that can be returned in response to a request.

Status code	HTTP name	Description
204	No content	Request was successful, but if the response to return does not exist, return this code instead of 200.
401	Unauthorized	No login privilege.
403	Forbidden	This user is not allowed to perform this request. If there is no update privilege, delete the related resource.
409	Conflict	A task generated from the specified service exists.
412	Precondition failed	The server is not running.
500	Server-side error	Processing error returned by the server.

Example code

Request with cURL command:

```
curl -v -H "Accept: application/json" -H "Authorization: Bearer eyJhbxxx" -X DELETE https://host:port/Automation/v1/objects/Services/6021
```

Request header:

```
DELETE /Automation/v1/objects/Services/6021 HTTP/1.1
Authorization: Bearer eyJhbxxx
User-Agent: curl/7.36.0
Host: host:port
Accept: application/json
```

Response header:

```
HTTP/1.1 204 OK
Date: Thu, 31 Jul 2014 06:08:32 GMT
Server: Cosminexus HTTP Server
Access-Control-Expose-Headers: WWW-Authenticate
```

```

WWW-Authenticate: HSSO
1ec763c99e71383925094685e6c28492ea4b42a_vm011150_v0810
Access-Control-Allow-Origin: *
Access-Control-Allow-Methods: GET, POST, DELETE, PUT, HEAD, OPTIONS
Access-Control-Allow-Credentials: true
Cache-Control: no-cache

```

Getting a list of service actions

HTTP request syntax (URI)

The following URI shows a list of actions for the Service resource. This request needs a minimum role of Submit.

```
GET https://host:port/Automation/version/objects/Services/{id}/actions
```

Request

The body of the request must be empty.

Response

The response body structure is as follows:

```

{
  "data" : [ {
    "name" : "update",
    "href" : "https://host:port/Automation/version/objects/Services/{id}",
    "method" : "PUT",
    "parameters" : []
  }, {
    "name" : "submit",
    "href" : "https://host:port/Automation/version/objects/Services/{id}/
actions/submit/invoke",
    "method" : "POST",
    "parameters" : []
  }, {
    "name" : "detailhelp",
    "href" : "https://host:port/Automation/version/objects/Services/{id}/
actions/detailhelp",
    "method" : "GET",
    "parameters" : []
  }, {
    "name" : "delete",
    "href" : "https://host:port/Automation/version/objects/Services/{id}",
    "method" : "DELETE",
    "parameters" : []
  }, {
    "name" : "reset",
    "href" : "https://host:port/Automation/version/objects/Services/{id}/
actions/reset/invoke",

```

```

    "method" : "POST",
    "parameters" : []
  }, {
    "name" : "release",
    "href" : "https://host:port/Automation/version/objects/Services/{id}/actions/release/invoke",
    "method" : "POST",
    "parameters" : []
  }, {
    "name" : "maintenance",
    "href" : "https://host:port/Automation/version/objects/Services/{id}/actions/maintenance/invoke",
    "method" : "POST",
    "parameters" : []
  }, {
    "name" : "disable",
    "href" : "https://host:port/Automation/version/objects/Services/{id}/actions/disable/invoke",
    "method" : "POST",
    "parameters" : []
  }, {
    "name" : "applyTemplate",
    "href" : "https://host:port/Automation/version/objects/Services/{id}/actions/applyTemplate/invoke",
    "method" : "POST",
    "parameters" : []
  } ],
  "count" : 9
}

```

Return codes

The following table describes the HTTP status codes that can be returned in response to a request.

Status code	HTTP name	Description
200	OK	Success.
401	Unauthorized	No login privilege.
404	Not found	Privilege is not valid, or no service exists.
412	Precondition failed	The server is not available.
500	Server-side error	Server processing error.

Example code

Request with cURL command:

```
curl -v -H "Accept: application/json" -H "Authorization: Bearer eyJhbxxx" -X GET https://host:port/Automation/v1/objects/Services/5185/actions
```

Request header:

```
GET /Automation/v1/objects/Services/5185/actions HTTP/1.1
Authorization: Bearer eyJhbxxx
User-Agent: curl/7.36.0
Host: host:port
Accept: application/json
```

Response header:

```
HTTP/1.1 200 OK
Date: Thu, 31 Jul 2014 06:14:25 GMT
Server: Cosminexus HTTP Server
Access-Control-Expose-Headers: WWW-Authenticate
WWW-Authenticate: HSSO
a664c6399a53caae6075ac26a0ac9014d42e2081_vm011150_V0810
Access-Control-Allow-Origin: *
Access-Control-Allow-Methods: GET, POST, DELETE, PUT, HEAD, OPTIONS
Access-Control-Allow-Credentials: true
Cache-Control: no-cache
Transfer-Encoding: chunked
Content-Type: application/json
```

Response body:

```
{
  "data" : [ {
    "name" : "update",
    "href" : "https://host:port/Automation/v1/objects/Services/5185",
    "method" : "PUT",
    "parameters" : []
  }, {
    "name" : "submit",
    "href" : "https://host:port/Automation/v1/objects/Services/5185/actions/submit/invoke"
  }, {
    "name" : "delete",
    "href" : "https://host:port/Automation/v1/objects/Services/5185",
    "method" : "DELETE",
    "parameters" : []
  }, {
    "name" : "submit",
    "href" : "https://host:port/Automation/v1/objects/Services/5185/actions/submit/invoke",
    "method" : "POST",
    "parameters" : []
  } ]
}
```



```

    "name" : "reset",
    "href" : "https://host:port/Automation/v1/objects/Services/5185/
actions/reset/invoke",
    "method" : "POST",
    "parameters" : []
  }, {
    "name" : "delete",
    "href" : "https://host:port/Automation/v1/objects/Services/5185",
    "method" : "DELETE",
    "parameters" : []
  }, {
    "name" : "reset",
    "href" : "https://host:port/Automation/v1/objects/Services/5185/
actions/reset/invoke",
    "method" : "POST",
    "parameters" : []
  }, {
    "name" : "release",
    "href" : "https://host:port/Automation/v1/objects/Services/5185/
actions/release/invoke",
    "method" : "POST",
    "parameters" : []
  }, {
    "name" : "maintenance",
    "href" : "https://host:port/Automation/v1/objects/Services/5185/
actions/maintenance/invoke",
    "method" : "POST",
    "parameters" : []
  }, {
    "name" : "disable",
    "href" : "https://host:port/Automation/v1/objects/Services/5185/
actions/disable/invoke",
    "method" : "POST",
    "parameters" : []
  }, {
    "name" : "applyTemplate",
    "href" : "https://host:port/Automation/v1/objects/Services/5185/
actions/applyTemplate/invoke",
    "method" : "POST",
    "parameters" : []
  } ],
  "count" : 9
}

```

Query filters that are not supported

- HQL::fields
- HQL::filter
- HQL::sortBy

Preparing to submit a service

HTTP request syntax (URI)

The following URI is the initial step to submitting a service. This request needs a minimum role of Submit.

```
GET https://host:port/Automation/version/objects/Services/{id}/actions/submit
```

Request

The body of the request must be empty.

Response

The response body structure is as follows.

```
{
  "name" : "submit",
  "url" : " https://host:port/Automation/version/objects/Services/{id}/actions/submit/invoke",
  "method" : "POST",
  "parameters" : [ {...} ]
}
```

The following table describes the objects specified as the `parameters` member.

Output	Resource Name	Number	Description
Schedule	Schedule	1	The run schedule of the service.
List of property values	PropertyValue	0..n	The input property of the service.

Return codes

The following table describes the HTTP status codes that can be returned in response to a request.

Statu s code	HTTP name	Description
200	OK	Success.

Status code	HTTP name	Description
401	Unauthorized	No login privilege.
404	Not found	No privilege to get services or no service exists.
412	Precondition failed	The server is not available.
500	Server-side error	Server processing error.

Example

Request with cURL command:

```
curl -v -H "Accept: application/json" -H "Authorization: Bearer eyJhbxxx" -X GET https://host:port/Automation/v1/objects/Services/3569/actions/submit
```

Request header:

```
GET /Automation/v1/objects/Services/3569/actions/submit HTTP/1.1
Authorization: Bearer eyJhbxxx
User-Agent: curl/7.36.0
Host: host:port
Accept: application/json
```

Response header:

```
HTTP/1.1 200 OK
Date: Thu, 31 Jul 2014 06:23:15 GMT
Server: Cosminexus HTTP Server
Access-Control-Expose-Headers: WWW-Authenticate
WWW-Authenticate: HSSO
57c04c224090c645f8abc0721e96c96594692ced_vm011150_V0810
Access-Control-Allow-Origin: *
Access-Control-Allow-Methods: GET, POST, DELETE, PUT, HEAD, OPTIONS
Access-Control-Allow-Credentials: true
Cache-Control: no-cache
Transfer-Encoding: chunked
Content-Type: application/json
```

Response body:

```
{
  "name" : "submit",
```

```

    "href" : "https://host:port/Automation/v1/objects/Services/3569/actions/
submit/invoke",
    "method" : "POST",
    "parameters" : [ {
        "name" : "Execute remote command_20140731152315",
        "submitter" : "System",
        "scheduleType" : "immediate",
        "description" : "",
        "scheduledStartTime" : "2014-07-31T15:23:15.382+09:00",
        "recurrenceInterval" : "daily",
        "recurrenceDayOfWeek" : "",
        "recurrenceDayOfMonth" : "",
        "recurrenceLastDayOfMonth" : false,
        "recurrenceStartDate" : "2014-07-31",
        "recurrenceTime" : "00:00:00",
        "serviceID" : 3569
    }, {
        "instanceID" : 3564,
        "type" : "string",
        "keyName" : "common.targetHost",
        "value" : "172.17.9.36",
        "readOnly" : false,
        "hidden" : false,
        "serviceID" : 3569
    }, {
        "instanceID" : 3565,
        "type" : "string",
        "keyName" : "common.remoteCommand",
        "value" : "date",
        "readOnly" : false,
        "hidden" : false,
        "serviceID" : 3569
    }, {
        "instanceID" : 3568,
        "type" : "string",
        "keyName" : "common.remoteCommandParameter",
        "value" : "/t",
        "readOnly" : false,
        "hidden" : false,
        "serviceID" : 3569
    } ]
}

```

Submitting a service

HTTP request syntax (URI)

The following URI allows you to submit a service for scheduling and immediate running. This request needs a minimum role of Submit.

```
POST https://host:port/Automation/version/objects/Services/{id}/actions/submit/invoke
```

Request

The request body structure is as follows:

```
{
  "name" : "submit",
  "url" : "https://host:port/Automation/version/objects/Services/id/actions/submit/invoke",
  "method" : "POST",
  "parameters" : [ {...} ]
}
```

The following table describes the objects specified as the `parameters` member.

Output	Resource Name	Number	Description
Schedule	Schedule	1	The run schedule of the service.
List of property values	PropertyValue	0..n	The input property of the service.

The following tables provide the valid properties.

- For common settings:

Resource Name	Element Name	Number
Schedule	name	1
Schedule	description	1
PropertyValue	keyName	0..n
PropertyValue	value	0..n
Schedule	scheduleType	1

- For running immediately: None

- For scheduled run:

Resource Name	Element Name	Number
Schedule	scheduledStartTime	1

- For recurring run:

Resource Name	Element Name	Number
Schedule	recurrenceInterval	1
Schedule	recurrenceMinutes	1
Schedule	recurrenceDayOfWeek	1
Schedule	recurrenceDayOfMonth	1
Schedule	recurrenceLastDayOfMonth	1
Schedule	recurrenceStartDate	1
Schedule	recurrenceTime	1

Response

The response body structure is as follows:

```
{
  "instanceID" : instance-id,
  "created" : "created-date-and-time",
  "updated" : "updated-date-and-time",
  "completed" : "completed-date-and-time",
  "state" : "state",
  "affectedResources" : [ {...} ]
}
```

The following table describes the objects returned as the `affectedResources` member.

Output	Resource Name	Number	Description
Link to created Schedule	String	1	The link to the created Schedule resource
Link to created Task	String	1	The link to the created Task resource

Return codes

The following table describes the HTTP status codes that can be returned in response to a request.

Status code	HTTP name	Description
200	OK	Success.
400	Bad request	Argument is not valid, or the number of tasks has reached the upper limit.
401	Unauthorized	No login privilege.
403	Forbidden	No privilege to run services.
404	Not found	No privilege to get services or no service exists.
412	Precondition failed	The server is not available or the number of tasks has reached the upper bound.
413	Request entity too large	The request size exceeds the maximum limit.
500	Server-side error	Server processing error.

Example code

Request with cURL command:

```
curl -v -H "Accept: application/json" -H "Content-Type: application/json" -H "Authorization: Bearer eyJhbxxx" -X POST --data-binary @./InputParameters.json https://host:port/Automation/v1/objects/Services/3569/actions/submit/invoke
```

Request header:

```
POST /Automation/v1/objects/Services/3569/actions/submit/invoke HTTP/1.1
Authorization: Bearer eyJhbxxx
User-Agent: curl/7.36.0
Host: host:port
Accept: application/json
Content-Type: application/json
Content-Length: 1224
Expect: 100-continue
```

Response header:

```

HTTP/1.1 100 Continue
HTTP/1.1 200 OK
Date: Thu, 31 Jul 2014 06:32:06 GMT
Server: Cosminexus HTTP Server
Access-Control-Expose-Headers: WWW-Authenticate
WWW-Authenticate: HSSO
bcd3f3f7285cb238fb7d0dcfc6e74ff67cf95388_vm011150_V0810
Access-Control-Allow-Origin: *
Access-Control-Allow-Methods: GET, POST, DELETE, PUT, HEAD, OPTIONS
Access-Control-Allow-Credentials: true
Cache-Control: no-cache
Transfer-Encoding: chunked
Content-Type: application/json

```

Response body:

```

{
  "instanceID" : "51308b3c-6d32-4fd4-91fe-e6ecf9afe9b7",
  "created" : "2014-07-31T15:32:07.057+09:00",
  "updated" : "2014-07-31T15:32:07.057+09:00",
  "completed" : "2014-07-31T15:32:07.057+09:00",
  "state" : "success",
  "affectedResource" : [ "https://host:port/Automation/v1/objects/
Schedules/6163", "https://host:port/Automation/v1/objects/Tasks/6166" ],
  "result" : []
}

```

Preparing to reset a service

HTTP request syntax (URI)

The following URI is the initial step to acquire the template of required arguments of a service for resetting. This request needs a minimum role of Modify.

```
GET https://host:port/Automation/version/objects/Services/id/actions/reset
```

Request

The body of the request must be empty.

Response

The response body structure is as follows:

```

{
  "name" : "reset",
  "href" : "https://host:port/Automation/version/objects/Services/{id}/
actions/reset/invoke",

```



```
"method" : "POST",
"parameters" : []
}
```

To complete this action, reset the counter of the service.

Return codes

The following table describes the HTTP status codes that can be returned in response to a request.

Status code	HTTP name	Description
200	OK	Success.
401	Unauthorized	No login privilege.
404	Not found	No privilege to get services or no service exists.
412	Precondition failed	The server is not running.
500	Server-side error	Server processing error.

Example

Request with cURL command:

```
curl -v -H "Accept: application/json" -H "Authorization: Bearer eyJhbxxx" -X GET https://host:port/Automation/v1/objects/Services/2004/actions/reset
```

Request header:

```
GET /Automation/v1/objects/Services/2004/actions/reset HTTP/1.1
Authorization: Bearer eyJhbxxx
User-Agent: curl/7.36.0
Host: host:port
Accept: application/json
```

Response header:

```
HTTP/1.1 200 OK
Date: Thu, 31 Jul 2015 06:23:15 GMT
Server: Cosminexus HTTP Server
Access-Control-Expose-Headers: WWW-Authenticate
```

```

WWW-Authenticate: HSSO
57c04c224090c645f8abc0721e96c96594692ced_vm011150_v0810
Access-Control-Allow-Origin: *
Access-Control-Allow-Methods: GET, POST, DELETE, PUT, HEAD, OPTIONS
Access-Control-Allow-Credentials: true
Cache-Control: no-cache
Transfer-Encoding: chunked
Content-Type: application/json

```

Response body:

```

{
  "name" : "reset",
  "href" : "https://host:port/Automation/v1/objects/Services/2004/actions/
reset/invoke",
  "method" : "POST",
  "parameters" : []
}

```

Resetting the counter of a service

HTTP request syntax (URI)

The following URI enables you to reset the counter of a service. This request needs a minimum role of Modify.

```

POST https://host:port/Automation/version/objects/Services/id/actions/
reset/invoke

```

Request

The request body structure is as follows:

```

{
  "name" : "reset",
  "href" : "https://host:port/Automation/version/objects/Services/{id}/
actions/reset/invoke",
  "method" : "POST",
  "parameters" : []
}

```

Response

The response body structure is as follows:

```

{
  "instanceID" : "instance-id",
  "created" : "created-date-and-time",
  "updated" : "updated-date-and-time",

```

```

"completed" : "completed-date-and-time",
"state" : "state",
"affectedResources" : [ {...} ],
"result" : [ {...} ],
"resultType" : "result-type"
}

```

The following table describes the objects returned as the `affectedResources` member.

Output	Resource Name	Number	Description
link to affected Service	String	1	The link to the Service resource with specified ID.

Return codes

The following table describes the HTTP status codes that can be returned in response to a request.

Status code	HTTP name	Description
200	OK	Success.
400	Bad request	Argument is not valid.
401	Unauthorized	No login privilege.
403	Forbidden	No privilege to reset counter.
404	Not found	No privilege to get services or no service exists.
412	Precondition failed	The server is not running.
413	Request entity too large	The request size exceeds the maximum limit.
500	Server-side error	Server processing error.

Example

Request with cURL command:

```
curl -v -H "Accept: application/json" -H "Content-Type: application/json" -H "Authorization: Bearer eyJhbxxx" -H -X POST --data-binary @./InputParameters.json https://host:port/Automation/v1/objects/Services/2004/actions/reset/invoke
```

Request header:

```
POST /Automation/v1/objects/Services/2004/actions/reset/invoke HTTP/1.1
Authorization: Bearer eyJhbxxx
User-Agent: curl/7.36.0
Host: host:port
Accept: application/json
Content-Type: application/json
Content-Length: 171
```

Response header:

```
HTTP/1.1 200 OK
Date: Thu, 31 Jul 2015 06:23:15 GMT
Server: Cosminexus HTTP Server
Access-Control-Expose-Headers: WWW-Authenticate
WWW-Authenticate: HSSO
57c04c224090c645f8abc0721e96c96594692ced_vm011150_V0810
Access-Control-Allow-Origin: *
Access-Control-Allow-Methods: GET, POST, DELETE, PUT, HEAD, OPTIONS
Access-Control-Allow-Credentials: true
Cache-Control: no-cache
Transfer-Encoding: chunked
Content-Type: application/json
```

Response body:

```
{
  "instanceID" : "9d1ccf4f-247d-4f2a-89fa-7b3683e05e3c",
  "created" : "2015-07-30T13:52:25.949+09:00",
  "updated" : "2015-07-30T13:52:25.949+09:00",
  "completed" : "2015-07-30T13:52:25.949+09:00",
  "state" : "success",
  "affectedResource" : [ "https://host:port/Automation/v1/objects/Services/2004" ],
  "result" : []
}
```

Preparing to release a service

HTTP request syntax (URI)

The following URI is the initial step obtain the template of the URL arguments required to release and then run the target service. This request needs a minimum role of Modify.

```
GET https://host:port/Automation/version/objects/Services/id/actions/  
release
```

Request

The body of the request must be empty.

Response

The response body structure is as follows:

```
{  
  "name" : "release",  
  "href" : "https://host:port/Automation/version/objects/Services/{id}/  
actions/release/invoke",  
  "method" : "POST",  
  "parameters" : []  
}
```

To complete this action, release the service.

Return codes

The following table describes the HTTP status codes that can be returned in response to a request.

Status code	HTTP name	Description
200	OK	Success.
401	Unauthorized	No login privilege.
404	Not found	No privilege to get services or no service exists.
412	Precondition failed	The server is not available.
500	Server-side error	Server processing error.

Example

Request with cURL command:

```
curl -v -H "Accept: application/json" -H "Authorization: Bearer eyJhbxxx" -X GET https://host:port/Automation/v1/objects/Services/2004/actions/release
```

Request header:

```
GET /Automation/v1/objects/Services/2004/actions/release HTTP/1.1
Authorization: Bearer eyJhbxxx
User-Agent: curl/7.36.0
Host: host:port
Accept: application/json
```

Response header:

```
HTTP/1.1 200 OK
Date: Thu, 31 Jul 2015 06:23:15 GMT
Server: Cosminexus HTTP Server
Access-Control-Expose-Headers: WWW-Authenticate
WWW-Authenticate: HSSO
57c04c224090c645f8abc0721e96c96594692ced_vm011150_V0810
Access-Control-Allow-Origin: *
Access-Control-Allow-Methods: GET, POST, DELETE, PUT, HEAD, OPTIONS
Access-Control-Allow-Credentials: true
Cache-Control: no-cache
Transfer-Encoding: chunked
Content-Type: application/json
```

Response body:

```
{
  "name" : "release",
  "href" : "https://host:port/Automation/v1/objects/Services/2004/actions/release/invoke",
  "method" : "POST",
  "parameters" : []
}
```

Releasing a service

HTTP request syntax (URI)

The following URI allows you to change the configuration type of the service to `release`. This request needs a minimum role of `Modify`.

```
POST https://host:port/Automation/version/objects/Services/id/actions/release/invoke
```

Request

The request body structure is as follows:

```
{
  "name" : "release",
  "href" : "https://host:port/Automation/version/objects/Services/{id}/
actions/release/invoke",
  "method" : "POST",
  "parameters" : []
}
```

Response

The response body structure is as follows:

```
{
  "instanceID" : "instance-id",
  "created" : "created-date-and-time",
  "updated" : "updated-date-and-time",
  "completed" : "completed-date-and-time",
  "state" : "state",
  "affectedResources" : [ {...} ],
  "result" : [ {...} ],
  "resultType" : "result-type"
}
```

The following table describes the objects returned as the `affectedResources` member.

Output	Resource Name	Number	Description
Link to affected Service	String	1	The link to the created Service resource

Return codes

The following table describes the HTTP status codes that can be returned in response to a request.

Status code	HTTP name	Description
200	OK	Success.
400	Bad request	Argument is not valid.

Status code	HTTP name	Description
401	Unauthorized	No login privilege.
404	Not found	No privilege to get services or no service exists.
409	Conflict	Service is cannot be released due to status.
412	Precondition failed	The server is not running.
413	Request entity too large	The request size exceeds the maximum limit.
500	Server-side error	Server processing error.

Example code

Request with cURL command:

```
curl -v -H "Accept: application/json" -H "Content-Type: application/json" -H "Authorization: Bearer eyJhbxxx" -X POST --data-binary @./InputParameters.json https://host:port/Automation/v1/objects/Services/2004/actions/release/invoke
```

Request header:

```
POST /Automation/v1/objects/Services/3569/actions/release/invoke HTTP/1.1
Authorization: Bearer eyJhbxxx
User-Agent: curl/7.36.0
Host: host:port
Accept: application/json
Content-Type: application/json
Content-Length: 175
```

Response header:

```
HTTP/1.1 100 Continue
HTTP/1.1 200 OK
Date: Thu, 31 Jul 2015 06:32:06 GMT
Server: Cosminexus HTTP Server
```



```
Access-Control-Expose-Headers: WWW-Authenticate
WWW-Authenticate: HSSO
bcd3f3f7285cb238fb7d0dcfc6e74ff67cf95388_vm011150_V0810
Access-Control-Allow-Origin: *
Access-Control-Allow-Methods: GET, POST, DELETE, PUT, HEAD, OPTIONS
Access-Control-Allow-Credentials: true
Cache-Control: no-cache
Transfer-Encoding: chunked
Content-Type: application/json
```

Response body:

```
{
  "instanceID" : "4c63e655-1ec2-4c70-912f-c1d80be59066",
  "created" : "2015-07-30T13:55:39.457+09:00",
  "updated" : "2015-07-30T13:55:39.457+09:00",
  "completed" : "2015-07-30T13:55:39.457+09:00",
  "state" : "success",
  "affectedResource" : [ "https://host:port/Automation/v1/objects/
Services/2004" ],
  "result" : []
}
```

Preparing to change the configuration type of a service to maintenance

HTTP request syntax (URI)

The following URI is the initial step to changing the configuration type of a service to maintenance. This request needs a minimum role of Modify.

```
GET https://host:port/Automation/version/objects/Services/id/actions/
maintenance
```

Request

The body of the request must be empty.

Response

The response body structure is as follows:

```
{
  "name" : "maintenance",
  "href" : " http://host:port/Automation/version/objects/Services/id/
actions/maintenance/invoke",
  "method" : "POST",
  "parameters" : []
}
```

To complete this action, change the configuration type of the service to `maintenance`.

Return codes

The following table describes the HTTP status codes that can be returned in response to a request.

Status code	HTTP name	Description
200	OK	Success.
401	Unauthorized	No login privilege.
404	Not found	No privilege to get services or no service exists.
412	Precondition failed	The server is not running.
500	Server-side error	Server processing error.

Example

Request with cURL command:

```
curl -v -H "Accept: application/json" -H "Authorization: Bearer eyJhbxxx" -X GET https://host:port/Automation/version/objects/Services/2004/actions/maintenance
```

Request header:

```
GET /Automation/v1/objects/Services/3569/actions/maintenance HTTP/1.1
Authorization: Bearer eyJhbxxx
User-Agent: curl/7.36.0
Host: host:port
Accept: application/json
```

Response header:

```
HTTP/1.1 200 OK
Date: Thu, 31 Jul 2015 06:23:15 GMT
Server: Cosminexus HTTP Server
Access-Control-Expose-Headers: WWW-Authenticate
WWW-Authenticate: HSSO
57c04c224090c645f8abc0721e96c96594692ced_vm011150_v0810
```

```
Access-Control-Allow-Origin: *
Access-Control-Allow-Methods: GET, POST, DELETE, PUT, HEAD, OPTIONS
Access-Control-Allow-Credentials: true
Cache-Control: no-cache
Transfer-Encoding: chunked
Content-Type: application/json
```

Response body:

```
{
  "name" : "maintenance",
  "href" : "https://host:port/Automation/v1/objects/Services/2004/actions/
maintenance/invoke",
  "method" : "POST",
  "parameters" : []
}
```

Changing the configuration type of a service to maintenance

HTTP request syntax (URI)

The following URI allows you to change the configuration type of a service to maintenance. This request needs a minimum role of Modify.

```
POST https://host:port/Automation/version/objects/Services/id/actions/
maintenance/invoke
```

Request

The request body structure is as follows:

```
{
  "name" : "maintenance",
  "href" : "https://host:port/Automation/version/objects/Services/id/
actions/maintenance/invoke",
  "method" : "POST",
  "parameters" : []
}
```

Response

The response body structure is as follows:

```
{
  "instanceID" : "instance-id",
  "created" : "created-date-and-time",
  "updated" : "updated-date-and-time",
  "completed" : "completed-date-and-time",
  "state" : "state",
  "affectedResources" : [ {...} ],
```

```

"result" : [ {...} ],
"resultType" : "result-type"
}

```

The following table describes the objects returned as the `affectedResources` member.

Output	Resource Name	Number	Description
Link to affected Service	String	1	The link to the Service resource

Return codes

The following table describes the HTTP status codes that can be returned in response to a request.

Status code	HTTP name	Description
200	OK	Success.
400	Bad request	Argument is not valid.
401	Unauthorized	No login privilege.
404	Not found	No privilege to get services or no resource exists.
409	Conflict	Service is not able to change to maintenance mode due to status.
412	Precondition failed	The server is not running.
413	Request entity too large	The request size exceeds the maximum limit.
500	Server-side error	Server processing error.

Example code

Request with cURL command:

```

curl -v -H "Accept: application/json" -H "Content-Type: application/json" -H "Authorization: Bearer eyJhbxxx" -X POST --data-binary @./InputParameters.json https://host:port/

```

```
Automation/v1
/objects/Services/2004/actions/maintenance/invoke
```

Request header:

```
POST /Automation/v1/objects/Services/3569/actions/maintenance/invoke
HTTP/1.1
Authorization: Bearer eyJhbxxx
User-Agent: curl/7.36.0
Host: host:port
Accept: application/json
Content-Type: application/json
Content-Length: 183
```

Response header:

```
HTTP/1.1 100 Continue
HTTP/1.1 200 OK
Date: Thu, 31 Jul 2015 06:32:06 GMT
Server: Cosminexus HTTP Server
Access-Control-Expose-Headers: WWW-Authenticate
WWW-Authenticate: HSSO
bcd3f3f7285cb238fb7d0dcfc6e74ff67cf95388_vm011150_V0810
Access-Control-Allow-Origin: *
Access-Control-Allow-Methods: GET, POST, DELETE, PUT, HEAD, OPTIONS
Access-Control-Allow-Credentials: true
Cache-Control: no-cache
Transfer-Encoding: chunked
Content-Type: application/json
```

Response body:

```
{
  "instanceID" : "36a53982-ac92-45aa-acea-21ede67b7df2",
  "created" : "2015-07-30T14:04:41.028+09:00",
  "updated" : "2015-07-30T14:04:41.028+09:00",
  "completed" : "2015-07-30T14:04:41.028+09:00",
  "state" : "success",
  "affectedResource" : ["https://host:port/Automation/v1/objects/
Services/2004" ],
  "result" : []
}
```

Preparing to disable a service

HTTP request syntax (URI)

The following URI is the initial step to disable a target service. This request needs a minimum role of Modify.

```
GET https://host:port/Automation/version/objects/Services/id/actions/disable
```

Request

The body of the request must be empty.

Response

The response body structure is as follows:

```
{
  "name" : "disable",
  "href" : "https://host:port/Automation/version/objects/Services/{id}/actions/disable/invoke",
  "method" : "POST",
  "parameters" : []
}
```

To complete this action, disable the service.

Return codes

The following table describes the HTTP status codes that can be returned in response to a request.

Statu s code	HTTP name	Description
200	OK	Success.
401	Unauth orized	No login privilege.
404	Not found	No privilege to get services or no service exists.
412	Precon dition failed	The server is not running.

Statu s code	HTTP name	Description
500	Server- side error	Server processing error.

Example

Request with cURL command:

```
curl -v -H "Accept: application/json" -H "Authorization: Bearer eyJhbxxx" -X GET https://host:port/Automation/v1/objects/Services/2004/actions/disable
```

Request header:

```
GET /Automation/v1/objects/Services/2004/actions/disable HTTP/1.1
Authorization: Bearer eyJhbxxx
User-Agent: curl/7.36.0
Host: host:port
Accept: application/json
```

Response header:

```
HTTP/1.1 200 OK
Date: Thu, 31 Jul 2015 06:23:15 GMT
Server: Cosminexus HTTP Server
Access-Control-Expose-Headers: WWW-Authenticate
WWW-Authenticate: HSSO
57c04c224090c645f8abc0721e96c96594692ced_vm011150_v0810
Access-Control-Allow-Origin: *
Access-Control-Allow-Methods: GET, POST, DELETE, PUT, HEAD, OPTIONS
Access-Control-Allow-Credentials: true
Cache-Control: no-cache
Transfer-Encoding: chunked
Content-Type: application/json
```

Response body:

```
{
  "name" : "release",
  "href" : "https://host:port/Automation/v1/objects/Services/2004/actions/disable/invoke",
  "method" : "POST",
  "parameters" : []
}
```

Disabling a service

HTTP request syntax (URI)

The following URI allows you to disable a service. This request needs a minimum role of Modify.

```
POST https://host:port/Automation/version/objects/Services/id/actions/disable/invoke
```

Request

The body of the request must be empty.

```
{
  "name" : "disable",
  "href" : "https://host:port/Automation/version/objects/Services/{id}/actions/disable/invoke",
  "method" : "POST",
  "parameters" : []
}
```

Response

```
{
  "instanceID" : "instance-id",
  "created" : "created-date-and-time",
  "updated" : "updated-date-and-time",
  "completed" : "completed-date-and-time",
  "state" : "state",
  "affectedResources" : [ {...} ],
  "result" : [ {...} ],
  "resultType" : "result-type"
}
```

The following table describes the objects returned as the `affectedResources` member.

Output	Resource Name	Number	Description
Link to affected Service	String	1	The link to the Service resource

Return codes

The following table describes the HTTP status codes that can be returned in response to a request.

Status code	HTTP name	Description
200	OK	Success.
400	Bad request	Argument is not valid.
401	Unauthorized	No login privilege.
404	Not found	No privilege to get services or no service exists.
409	Conflict	Cannot change service to disable mode due to current status.
412	Precondition failed	The server is not running.
413	Request entity too large	The request size exceeds the maximum limit.
500	Server-side error	Processing error returned by the server.

Example code

Request with cURL command:

```
curl -v -H "Accept: application/json" -H "Authorization: Bearer eyJhbxxx" -H -X POST --data-binary @./InputParameters.json https://host:port/Automation/v1/objects/Services/2004/actions/disable/invoke
```

Request header:

```
POST /Automation/v1/objects/Services/2004/actions/disable/invoke HTTP/1.1
Authorization: Bearer eyJhbxxx
User-Agent: curl/7.36.0
Host: host:port
Accept: application/json
Content-Length: 175
```

Response header:

```
HTTP/1.1 204 OK
Date: Thu, 31 Jul 2015 06:08:32 GMT
Server: Cosminexus HTTP Server
```

```

Access-Control-Expose-Headers: WWW-Authenticate
WWW-Authenticate: HSSO
1ec763c99e71383925094685e6c28492ea4b42a_vm011150_V0810
Access-Control-Allow-Origin: *
Access-Control-Allow-Methods: GET, POST, DELETE, PUT, HEAD, OPTIONS
Access-Control-Allow-Credentials: true
Cache-Control: no-cache
Transfer-Encoding: chunked
Content-Type: application/json

```

Response body:

```

{
  "instanceID" : "ff785246-c3c9-425c-87a5-109336e8b387",
  "created" : "2015-07-30T14:07:58.053+09:00",
  "updated" : "2015-07-30T14:07:58.053+09:00",
  "completed" : "2015-07-30T14:07:58.053+09:00",
  "state" : "success",
  "affectedResource" : [ "https://host:port/Automation/v1/objects/
Services/2004" ],
  "result" : []
}

```

Getting service help

HTTP request syntax (URI)

The following URI returns the web address to obtain detailed help of a specified service template. You can then display the help information of the target service template through a browser. This request needs the minimum role of Submit.

```

GET https://host:port/Automation/version/objects/Services/id/actions/
detailhelp

```

Request

The body of the request must be empty.

Response

The response body structure is as follows:

```

{
  "name" : "export",
  "href" : "Link-to-the-detail-help",
  "method" : "POST",
  "parameters" : []
}

```

Return codes

The following table describes the HTTP status codes that can be returned in response to a request.

Stat us code	HTTP name	Description
200	OK	Success.
401	Unauth orized	No login privilege.
404	Not found	No privilege to get services or no service exists.
412	Precon dition failed	The server is not running.
500	Server -side error	Processing error returned by the server.

Example code

Request with cURL command:

```
curl -v -H "Accept: application/json" -H "Authorization: Bearer eyJhbxxx" -
H -X GET https://host:port/Automation/v1/objects/ServiceTemplates/1116/
actions/detailhelp
```

Request header:

```
GET /Automation/v1/objects/ServiceTemplates/1116/actions/detailhelp HTTP/
1.1
Authorization: Bearer eyJhbxxx
User-Agent: curl/7.36.0
Host: host:port
Accept: application/json
```

Response body:

```
{
  "name" : "detailhelp",
  "href" : "https://host:port/Automation/services/custom/000000000000560/
remoteCommandExe.html",
  "method" : "GET",
  "parameters" : []
}
```

Preparing to apply a service template

HTTP request syntax (URI)

The following URI is the initial step to get the template of required arguments to apply a template. The returned parameters shows the template that is currently bound to the service. This request needs a minimum role of Modify.

```
GET https://host:port/Automation/version/objects/Services/id/actions/
applyTemplate
```

Request

The body of the request must be empty.

Response

The response body structure is as follows.

```
{
  "name" : "applyTemplate",
  "href" : "https://host:port/Automation/version/objects/Services/{id}/
actions/applyTemplate/invoke",
  "method" : "POST",
  "parameters" : [ {...} ]
}
```

The following table describes the objects specified as the `parameters` member.

Output	Resource Name	Number	Description
Current ServiceTemplate	ServiceTemplate	1	Current ServiceTemplate.

To complete this action, apply the service template.

Return codes

The following table describes the HTTP status codes that can be returned in response to a request.

Stat us cod e	HTTP name	Description
200	OK	Success.

Status code	HTTP name	Description
401	Unauthorized	No login privilege.
403	Forbidden	No privilege to get service templates.
404	Not found	No privilege to get services or no service exists.
412	Precondition failed	The server is not running.
500	Server-side error	Server processing error.

Example

Request with cURL command:

```
curl -v -H "Accept: application/json" -H "Authorization: Bearer eyJhbxxx" -X GET https://host:port/Automation/v1/objects/Services/2188/actions/applyTemplate
```

Request header:

```
GET /Automation/v1/objects/Services/2188/actions/applyTemplate HTTP/1.1
Authorization: Bearer eyJhbxxx
User-Agent: curl/7.36.0
Host: host:port
Accept: application/json
```

Response header:

```
HTTP/1.1 200 OK
Date: Thu, 31 Jul 2015 06:23:15 GMT
Server: Cosminexus HTTP Server
Access-Control-Expose-Headers: WWW-Authenticate
WWW-Authenticate: HSSO
57c04c224090c645f8abc0721e96c96594692ced_vm011150_v0810
Access-Control-Allow-Origin: *
Access-Control-Allow-Methods: GET, POST, DELETE, PUT, HEAD, OPTIONS
Access-Control-Allow-Credentials: true
```

```
Cache-Control: no-cache
Transfer-Encoding: chunked
Content-Type: application/json
```

Response body:

```
{
  "name" : "applyTemplate",
  "href" : "https://host:port/Automation/v1/objects/Services/2188/actions/
applyTemplate/invoke",
  "method" : "POST",
  "parameters" : [ {
    "instanceID" : 2111,
    "keyName" : "SP_GenericApplication",
    "displayName" : "Allocate Volumes for Generic Application",
    "iconURL" : "https://host:port/Automation/icon/services/
com.hitachi.software.dna.cts/SP_GenericApplication/01.14.00",
    "vendorID" : "com.hitachi.software.dna.cts",
    "version" : "01.14.00",
    "vendorName" : "Hitachi Vantara LLC",
    "tags" : "Add New Storage",
    "createTime" : "2015-07-30T14:14:29.000+09:00",
    "modifyTime" : "2015-07-30T14:14:29.000+09:00",
    "description" : "Intelligent allocation service that uses sets of
volumes from the associated infrastructure group to be consumed by
server(s) running a generic application",
    "releaseState" : "release",
    "latest" : false,
    "imageUrl" : "https://host:port/Automation/services/custom/
000000000002111/SP_GenericApplication_overview.png",
    "supportedScheduleType" : "immediate,schedule",
    "supportedActionType" : "",
    "needVUP" : false,
    "componentOutdated" : true,
    "usedServices" : 1,
    "usedTemplates" : 0
  } ]
}
```

Applying a service template

HTTP request syntax (URI)

The following URI allows you to apply a service template. This request needs a minimum role of Submit.

```
POST https://host:port/Automation/version/objects/Services/id/actions/
applyTemplate/invoke
```

Request

The request body structure is as follows:

```
{
  "name" : "applyTemplate",
  "href" : "https://host:port/Automation/version/objects/Services/{id}/
actions/applyTemplate/invoke",
  "method" : "POST",
  "parameters" : [ {...} ]
}
```

The following table describes the objects returned as the `parameters` member.

Output	Resource Name	Number	Description
ServiceTemplate	ServiceTemplate	1	The template to apply

The following table describes the valid properties.

Resource Name	Element Name	Number
ServiceTemplate	instanceID	1

Response

The response body structure is as follows:

```
{
  "instanceID" : "instance-id",
  "created" : "created-date-and-time",
  "updated" : "updated-date-and-time",
  "completed" : "completed-date-and-time",
  "state" : "state",
  "affectedResources" : [ {...} ],
  "result" : [ {...} ],
  "resultType" : "result-type"
}
```

The following table describes the objects returned as the `affectedResources` member.

Output	Resource Name	Number	Description
Link to affected Service	String	1	The link to the Service resource

Return codes

The following table describes the HTTP status codes that can be returned in response to a request.

Status code	HTTP name	Description
200	OK	Success.
400	Bad request	Argument is not valid.
401	Unauthorized	No login privilege.
404	Not found	No privilege to get services or no resource exists.
409	Conflict	Status of the changed destination of the template is not valid.
412	Precondition failed	The server is not running.
413	Request entity too large	The request size exceeds the maximum limit.
500	Server-side error	Server processing error.

Example code

Request with cURL command:

```
curl -v -H "Accept: application/json" -H "Content-Type: application/json" -H "Authorization: Bearer eyJhbxxx" -X POST --data-binary @./InputParameters.json https://host:port/Automation/v1/objects/Services/2188/actions/applyTemplate/invoke
```

Request header:

```
POST /Automation/v1/objects/Services/2188/actions/applyTemplate/invoke
HTTP/1.1
Authorization: Bearer eyJhbxxx
User-Agent: curl/7.36.0
Host: host:port
Accept: application/json
Content-Type: application/json
Content-Length: 1199
Expect: 100-continue
```

Response header:

```
HTTP/1.1 100 Continue
HTTP/1.1 200 OK
Date: Thu, 31 Jul 2015 06:32:06 GMT
Server: Cosminexus HTTP Server
Access-Control-Expose-Headers: WWW-Authenticate
WWW-Authenticate: HSSO
bcd3f3f7285cb238fb7d0dcfc6e74ff67cf95388_vm011150_V0810
Access-Control-Allow-Origin: *
Access-Control-Allow-Methods: GET, POST, DELETE, PUT, HEAD, OPTIONS
Access-Control-Allow-Credentials: true
Cache-Control: no-cache
Transfer-Encoding: chunked
Content-Type: application/json
```

Response body:

```
{
  "instanceID" : "10920fed-ad4f-4be1-9015-bd2066e5312c",
  "created" : "2015-07-30T14:23:38.683+09:00",
  "updated" : "2015-07-30T14:23:38.683+09:00",
  "completed" : "2015-07-30T14:23:38.683+09:00",
  "state" : "success",
  "affectedResource" : [ "https://host:port/Automation/v1/objects/Services/2188" ],
  "result" : []
}
```

Schedules

Ops Center Automator enables you to schedule tasks and services. Several management functions are available for the Schedule resource.

Getting a list of scheduled services

HTTP request syntax (URI)

The following URI shows a list of scheduled services. This list also includes services that are marked as `immediate`. You can also obtain the `instanceID` of the target scheduled service along with information, such as `submitter` or the associated `serviceID`. This request needs a minimum role of `Submit`.

```
GET https://host:port/Automation/version/objects/Schedules
```

Request

The body of the request must be empty.

Query Parameters	Filter Condition
serviceID	equal to the value
serviceGroupID	equal to the value
serviceTemplateID	equal to the value
scheduleStatus	equal to the value

A query parameter is a type of query string.

You can express a query parameter as follows:

```
?Query_parameter=value
```

For example:

```
?serviceID=16731
```



Note: By specifying `?scheduleStatus=running` as a query, you can exclude the finished schedule information. This includes any tasks (immediate or scheduled) that already running or any canceled tasks. In addition, only `=running` is supported in this query.

Response

The response body structure is as follows:

```
{
  "data": [ {...} ],
  "count " : count
}
```

The following table describes the objects specified as the `data` member.

Output	Resource Name	Number	Description
List of schedules	Schedule	0..n	Schedule resource that matches the search condition

Return codes

The following table describes the HTTP status codes that can be returned in response to a request.

Status code	HTTP name	Description
200	OK	Success.
400	Bad Request	Query parameter is not valid.
401	Unauthorized	No login privilege.
412	Precondition Failed	The server is not available.
500	Server-side Error	Server processing error.

Example code

Request with cURL command:

```
curl -v -H "Accept: application/json" -H "Content-Type: application/json" -H "Authorization: Bearer eyJhbxxx" -X GET https://host:port/Automation/v1/objects/Schedules
```

Request header:

```
GET /Automation/v1/objects/Schedules HTTP/1.1
Authorization: Bearer eyJhbxxx
User-Agent: curl/7.36.0
Host: host:port
Accept: application/json
Content-Type: application/json
```

Response header:

```
HTTP/1.1 200 OK
Date: Thu, 31 Jul 2014 06:54:39 GMT
Server: Cosminexus HTTP Server
Access-Control-Expose-Headers: WWW-Authenticate
WWW-Authenticate: HSSO
d2ac6f15f69065c555dbf25b6a6e13c32764fccd_vm011150_V0810
Access-Control-Allow-Origin: *
Access-Control-Allow-Methods: GET, POST, DELETE, PUT, HEAD, OPTIONS
Access-Control-Allow-Credentials: true
Cache-Control: no-cache
Transfer-Encoding: chunked
Content-Type: application/json
```

Response body:

```
{
  "data" : [ {
    "instanceID" : 6163,
    "name" : "Execute remote command_20140731152315",
    "submitter" : "System",
    "scheduleType" : "immediate",
    "createTime" : "2014-07-31T15:32:06.000+09:00",
    "modifyTime" : "2014-07-31T15:32:06.000+09:00",
    "description" : "",
    "serviceState" : "test",
    "serviceID" : 3569
  }, {
    "instanceID" : 6188,
    "name" : "Execute remote command_20140731155139",
    "submitter" : "System",
    "scheduleType" : "schedule",
    "createTime" : "2014-07-31T15:52:11.000+09:00",
```

```

    "modifyTime" : "2014-07-31T15:52:11.000+09:00",
    "description" : "",
    "scheduledStartTime" : "2014-07-31T17:00:00.000+09:00",
    "serviceState" : "test",
    "serviceID" : 3569
  }, {
    "instanceID" : 6171,
    "name" : "Execute remote command_20140731152120_Resubmit",
    "submitter" : "System",
    "scheduleType" : "immediate",
    "createTime" : "2014-07-31T15:44:26.000+09:00",
    "modifyTime" : "2014-07-31T15:44:26.000+09:00",
    "description" : "",
    "serviceState" : "test",
    "serviceID" : 3569
  } ],
  "count" : 3
}

```

Selecting a targeted service schedule

HTTP request syntax (URI)

The following URI allows you to select a schedule and obtain its detailed information. This request needs a minimum role of Submit.

```
GET https://host:port/Automation/version/objects/Schedules/id
```



Note: Obtain the ID of the targeted service schedule from the list of scheduled services.

Request

The body of the request must be empty.

Response

The response body structure is as follows:

```

{
  "instanceID" : instance-id,
  "name" : "registered-service-name",
  "submitter" : "submit-user-name",
  "status" : "status-of-schedule",
  "scheduleType" : "type-of-schedule",
  "createTime" : "created-date-and-time",
  "modifyTime" : "updated-date-and-time",
  "description" : "description-text",
  "scheduledStartTime" : "scheduled-start-time",
  "recurrenceInterval" : "interval-type",

```

```

"recurrenceMinutes" : "recurrence-minutes",
"recurrenceDayOfWeek" : "interval-of-weekly-job",
"recurrenceDayOfMonth" : "interval-of-monthly-job",
"recurrenceLastDayOfMonth" : {true|false},
"recurrenceStartDate" : "recurrence-start-date",
"recurrenceTime" : "exec-time-of-day",
"serviceState" : "service-state",
"serviceID" : service-id
}

```

Return codes

The following table describes the HTTP status codes that can be returned in response to a request.

Statu s code	HTTP name	Description
200	OK	Success.
401	Unauth orized	No login privilege.
404	Not found	Privilege is not valid or no resource exists.
412	Precon dition failed	The server is not available.
500	Server- side error	Server processing error.

Example code

Request with cURL command:

```

curl -v -H "Accept: application/json" -H "Content-Type: application/json" -H "Authorization: Bearer eyJhbxxx" -X GET https://host:port/Automation/v1/objects/Schedules/6188

```

Request header:

```

GET /Automation/v1/objects/Schedules/6188 HTTP/1.1
Authorization: Bearer eyJhbxxx
User-Agent: curl/7.36.0
Host: host:port

```

```
Accept: application/json
Content-Type: application/json
```

Response header:

```
HTTP/1.1 200 OK
Date: Thu, 31 Jul 2014 06:55:27 GMT
Server: Cosminexus HTTP Server
Access-Control-Expose-Headers: WWW-Authenticate
WWW-Authenticate: HSSO
elf1cle2b0e7e0b08f43d71309244dcd0f3d2d_vm011150_V0810
Access-Control-Allow-Origin: *
Access-Control-Allow-Methods: GET, POST, DELETE, PUT, HEAD, OPTIONS
Access-Control-Allow-Credentials: true
Cache-Control: no-cache
Transfer-Encoding: chunked
Content-Type: application/json
```

Response body:

```
{
  "instanceID" : 6188,
  "name" : "Execute remote command_20140731155139",
  "submitter" : "System",
  "scheduleType" : "schedule",
  "createTime" : "2014-07-31T15:52:11.000+09:00",
  "modifyTime" : "2014-07-31T15:52:11.000+09:00",
  "description" : "",
  "scheduledStartTime" : "2014-07-31T17:00:00.000+09:00",
  "serviceState" : "test",
  "serviceID" : 3569
}
```

Getting a list of scheduled actions

HTTP request syntax (URI)

The following URI shows a list of actions for the Schedule resource. This request needs a minimum role of Submit.

```
GET https://host:port/Automation/version/objects/Schedules/id/actions
```

Request

The body of the request must be empty.

Response

The response body structure is as follows:

```
{
  "data" : [ {
    "name" : "cancel",
    "url" : "https://host:port/Automation/version/objects/Schedules/{id}/
actions/cancel/invoke",
    "method" : "POST",
    "parameters" : []
  }, {
    "name" : "suspend",
    "url" : " https://host:port/Automation/version/objects/Schedules/{id}/
actions/suspend/invoke",
    "method" : "POST",
    "parameters" : []
  }, {
    "name" : "resume",
    "url" : " https://host:port/Automation/version/objects/Schedules/{id}/
actions/resume/invoke",
    "method" : "POST",
    "parameters" : []
  } ],
  "count" : 3
}
```

Return codes

The following table describes the HTTP status codes that can be returned in response to a request.

Status code	HTTP name	Description
200	OK	Success.
401	Unauth orized	No login privilege.
404	Not found	Privilege is not valid, or no resource exists
412	Precon dition Failed	The server is not available.
500	Server -side Error	Server processing error.

Example code

Request with cURL command:

```
curl -v -H "Accept: application/json" -H "Content-Type: application/json" -
H "Authorization: Bearer eyJhbxxx"
-X GET https://host:port/Automation/v1/objects/Schedules/6188/actions
```

Request header:

```
GET /Automation/v1/objects/Schedules/6188/actions HTTP/1.1
Authorization: Bearer eyJhbxxx
User-Agent: curl/7.36.0
Host: host:port
Accept: application/json
Content-Type: application/json
```

Response header:

```
HTTP/1.1 200 OK
Date: Thu, 31 Jul 2014 06:55:55 GMT
Server: Cosminexus HTTP Server
Access-Control-Expose-Headers: WWW-Authenticate
WWW-Authenticate: HSSO
45866acc2a89370d3ed8b6e9aa26b38aec3953_vm011150_V0810
Access-Control-Allow-Origin: *
Access-Control-Allow-Methods: GET, POST, DELETE, PUT, HEAD, OPTIONS
Access-Control-Allow-Credentials: true
Cache-Control: no-cache
Transfer-Encoding: chunked
Content-Type: application/json
```

Response body:

```
{
  "data" : [ {
    "name" : "cancel",
    "href" : "https://host:port/Automation/v1/objects/Schedules/6188/
actions/cancel/invoke",
    "method" : "POST",
    "parameters" : []
  }, {
    "name" : "suspend",
    "href" : "https://host:port/Automation/v1/objects/Schedules/6188/
actions/suspend/invoke",
    "method" : "POST",
    "parameters" : []
  }, {
    "name" : "resume",
    "href" : "https://host:port/Automation/v1/objects/Schedules/6188/
actions/resume/invoke",
```

```

    "method" : "POST",
    "parameters" : []
  } ],
  "count" : 3
}

```

Preparing to cancel a scheduled service

HTTP request syntax (URI)

The following URI is the initial step for canceling a scheduled service. This request needs a minimum role of Submit.

```
GET https://host:port/Automation/version/objects/Schedules/id/actions/
cancel
```



Note: After you cancel a scheduled service, it cannot be resumed. To temporarily suspend a scheduled service, you must prepare to suspend the service and then suspend the scheduled service.

Request

The body of the request must be empty.

Response

The response body structure is as follows:

```

{
  "name" : "cancel",
  "url" : "https://host:port/Automation/version/objects/Schedules/{id}/
actions/cancel/invoke",
  "method" : "POST",
  "parameters" : []
}

```

To complete this action, you must then cancel the service.

Return codes

The following table describes the HTTP status codes that can be returned in response to a request.

Status code	HTTP name	Description
200	OK	Success.

Status code	HTTP name	Description
401	Unauthorized	No login privilege.
404	Not found	Privilege is not valid or no resource exists.
412	Precondition failed	The server is not available.
500	Server-side error	Server processing error.

Example code

Request with cURL command:

```
curl -v -H "Accept: application/json" -H "Content-Type: application/json" -H "Authorization: Bearer eyJhbxxx" -X GET https://host:port/Automation/v1/objects/Schedules/6188/actions/cancel
```

Request header:

```
GET /Automation/v1/objects/Schedules/6188/actions/cancel HTTP/1.1
Authorization: Bearer eyJhbxxx
User-Agent: curl/7.36.0
Host: host:port
Accept: application/json
Content-Type: application/json
```

Response header:

```
HTTP/1.1 200 OK
Date: Thu, 31 Jul 2014 06:56:33 GMT
Server: Cosminexus HTTP Server
Access-Control-Expose-Headers: WWW-Authenticate
WWW-Authenticate: HSSO
f9d5ade2d913312d7b656e9c89e62334c89561_vm011150_V0810
Access-Control-Allow-Origin: *
Access-Control-Allow-Methods: GET, POST, DELETE, PUT, HEAD, OPTIONS
Access-Control-Allow-Credentials: true
Cache-Control: no-cache
```

```
Transfer-Encoding: chunked
Content-Type: application/json
```

Response body:

```
{
  "name" : "cancel",
  "href" : "https://host:port/Automation/v1/objects/Schedules/6188/actions/
cancel/invoke",
  "method" : "POST",
  "parameters" : []
}
```

Canceling a scheduled service

HTTP request syntax (URI)

The following URI allows you to complete the action of canceling a scheduled service. This request needs a minimum role of Submit.

```
POST https://host:port/Automation/version/objects/Schedules/id/actions/
cancel/invoke
```



Note: After you cancel a scheduled service, it cannot be resumed. You can temporarily suspend a scheduled service by preparing to suspend the service and then suspending the scheduled service.

Request

The request body structure is as follows:

```
{
  "name" : "cancel",
  "url" : "https://host:port/Automation/version/objects/Schedules/{id}/
actions/cancel/invoke",
  "method" : "POST",
  "parameters" : []
}
```

Response

The response body structure is as follows:

```
{
  "instanceID" : "instance-id",
  "created" : "created-date-and-time",
  "updated" : "updated-date-and-time",
  "completed" : "completed-date-and-time",
  "state" : "state",
  "status" : "status",
```

```

"affectedResources" : [ {...} ],
"result" : [ {...} ],
"result-type" : "result-type"
}

```

The following table describes the objects specified as the `affectedResources` member.

Output	Resource Name	Number	Description
Link to affected schedule	String	1	The link to the affected Schedule resource.

Return codes

The following table describes the HTTP status codes that can be returned in response to a request.

Status code	HTTP name	Description
200	OK	Success
400	Bad request	Argument is not valid.
401	Unauthorized	No login privilege.
404	Not found	Privilege is not valid or no resource exists.
409	Conflict	The task is not in waiting or holding status.
412	Precondition failed	The server is not available.
413	Request entity too large	The request size exceeds the maximum limit.
500	Server-side error	Server processing error.

Example code

Request with cURL command:

```
curl -v -H "Accept: application/json" -H "Content-Type: application/json" -H "Authorization: Bearer eyJhbxxx" -X POST --data-binary @./InputParameters.json https://host:port/Automation/v1/objects/Schedules/6188/actions/cancel/invoke
```

Request header:

```
POST /Automation/v1/objects/Schedules/6188/actions/cancel/invoke HTTP/1.1
Authorization: Bearer eyJhbxxx
User-Agent: curl/7.36.0
Host: host:port
Accept: application/json
Content-Type: application/json
Content-Length: 170
```

Response header:

```
HTTP/1.1 200 OK
Date: Thu, 31 Jul 2014 07:15:37 GMT
Server: Cosminexus HTTP Server
Access-Control-Expose-Headers: WWW-Authenticate
WWW-Authenticate: HSSO
eb4ac447cb55895949ad5e704d1f7151b5fe6f75_vm011150_V0810
Access-Control-Allow-Origin: *
Access-Control-Allow-Methods: GET, POST, DELETE, PUT, HEAD, OPTIONS
Access-Control-Allow-Credentials: true
Cache-Control: no-cache
Transfer-Encoding: chunked
Content-Type: application/json
```

Response body:

```
{
  "instanceID" : "6fb00e56-8749-45c5-a727-ee7b048f318c",
  "created" : "2014-07-31T16:15:38.258+09:00",
  "updated" : "2014-07-31T16:15:38.258+09:00",
  "completed" : "2014-07-31T16:15:38.258+09:00",
  "state" : "success",
  "affectedResource" : [ "https://host:port/Automation/v1/objects/Schedules/6188" ],
  "result" : []
}
```

Preparing to suspend a scheduled service

HTTP request syntax (URI)

The following URI is the initial step for suspending a scheduled service. This request needs a minimum role of Submit.

```
GET https://host:port/Automation/version/objects/Schedules/id/actions/
suspend
```



Note: Suspending allows you to temporarily stop a scheduled service and to resume it later. To cancel a scheduled service completely, you must prepare to cancel the service and then cancel the scheduled service.

Request

The body of the request must be empty.

Response

The response body structure is as follows:

To complete this action, you must then suspend the service.

```
{
  "name" : "suspend",
  "url" : "https://host:port/Automation/version/objects/Schedules/{id}/
actions/suspend/invoke",
  "method" : "POST",
  "parameters" : []
}
```

Return codes

The following table describes the HTTP status codes that can be returned in response to a request.

Statu s code	HTTP name	Description
200	OK	Success.
401	Unauth orized	No login privilege.
404	Not found	Privilege is not valid or no resource exists.

Status code	HTTP name	Description
412	Precondition failed	The server is not available.
500	Server-side error	Server processing error.

Example code

Request with cURL command:

```
curl -v -H "Accept: application/json" -H "Content-Type: application/json" -H "Authorization: Bearer eyJhbxxx"
-X GET https://host:port/Automation/v1/objects/Schedules/6188/actions/suspend
```

Request header:

```
GET /Automation/v1/objects/Schedules/6188/actions/suspend HTTP/1.1
Authorization: Bearer eyJhbxxx
User-Agent: curl/7.36.0
Host: host:port
Accept: application/json
Content-Type: application/json
```

Response header:

```
HTTP/1.1 200 OK
Date: Thu, 31 Jul 2014 06:57:02 GMT
Server: Cosminexus HTTP Server
Access-Control-Expose-Headers: WWW-Authenticate
WWW-Authenticate: HSSO 344067ec4b45cae5115ad7246538e207a5953_vm011150_V0810
Access-Control-Allow-Origin: *
Access-Control-Allow-Methods: GET, POST, DELETE, PUT, HEAD, OPTIONS
Access-Control-Allow-Credentials: true
Cache-Control: no-cache
Transfer-Encoding: chunked
Content-Type: application/json
```

Response body:

```
{
  "name" : "suspend",
  "href" : "https://host:port/Automation/v1/objects/Schedules/6188/actions/
```



```
suspend/invoke",
  "method" : "POST",
  "parameters" : []
}
```

Suspending a scheduled service

HTTP request syntax (URI)

The following URI allows you to suspend a scheduled service. This request needs a minimum role of Submit.

```
POST https://host:port/Automation/version/objects/Schedules/id/actions/
suspend/invoke
```



Note: Suspending allows you to temporarily stop a scheduled service and to resume it later. To cancel a scheduled service completely, you prepare to cancel the service and then cancel the scheduled service.

Request

The request body structure is as follows:

```
{
  "name" : "suspend",
  "url" : "https://host:port/Automation/version/objects/Schedules/{id}/
actions/suspend/invoke",
  "method" : "POST",
  "parameters" : []
}
```

Response

The response body structure is as follows:

```
{
  "instanceID" : "instance-id",
  "created" : "created-date-and-time",
  "updated" : "updated-date-and-time",
  "completed" : "completed-date-and-time",
  "state" : "state",
  "status" : "status",
  "affectedResources" : [ {...} ],
  "result" : [ {...} ],
  "resultType" : "result-type"
}
```

The following table describes the objects specified as the `affectedResources` member.

Output	Resource Name	Number	Description
Link to affected schedule	String	1	The link to the affected Schedule resource.

Return codes

The following table describes the HTTP status codes that can be returned in response to a request.

Status code	HTTP name	Used for
200	OK	Success.
400	Bad request	Argument is not valid.
401	Unauthorized	No login privilege.
404	Not found	Privilege is not valid or no resource exists.
409	Conflict	The task is not in waiting status
412	Precondition failed	The server is not available.
413	Request entity too large	The request size exceeds the maximum limit.
500	Server-side error	Server processing error.

Example code

Request with cURL command:

```
curl -v -H "Accept: application/json" -H "Content-Type: application/json" -H "Authorization: Bearer eyJhbGxxxx" -X POST --data-binary @./InputParameters.json https://host:port/
```

```
Automation/v1
/objects/Schedules/6188/actions/suspend/invoke
```

Request header:

```
POST /Automation/v1/objects/Schedules/5931/actions/suspend/invoke HTTP/1.1
Authorization: Bearer eyJhbxxx
User-Agent: curl/7.28.1
Host: host:port
Accept: application/json
Content-Type: application/json
Content-Length: 173
```

Response header:

```
HTTP/1.1 201 Created
Date: Wed, 12 Feb 2014 12:00:12 GMT
Server: Cosminexus HTTP Server
WWW-Authenticate: HSSO e935984d7c4cb04f268cb458e7ccf9ffedebf9e_V0300
Location: https://host:port/Automation/v1/objects/jobs/5e4874d9-0398-4b7d-919c-2cfe9235f98e
Cache-Control: no-cache
Transfer-Encoding: chunked
Content-Type: application/json
```

Response body:

```
{
  "instanceID" : "5e4874d9-0398-4b7d-919c-2cfe9235f98e",
  "created" : "2014-02-12T21:00:12.432+09:00",
  "updated" : "2014-02-12T21:00:12.432+09:00",
  "completed" : "2014-02-12T21:00:12.432+09:00",
  "state" : "terminated",
  "status" : "completed",
  "affectedResource" : [ "https://host:port/Automation/v1/objects/
Schedules/5931" ]
}
```

Preparing to resume a scheduled service

HTTP request syntax (URI)

The following URI is the first step to resume a suspended scheduled service. This request needs a minimum role of Submit.

```
GET https://host:port/Automation/version/objects/Schedules/id/actions/
resume
```

Request

The body of the request must be empty.

Response

The response body structure is as follows:

```
{
  "name" : "resume",
  "url" : "https://host:port/Automation/version/objects/Schedules/{id}/actions/resume/invoke",
  "method" : "POST",
  "parameters" : []
}
```



Note: To complete this action, you must resume the scheduled service.

Return codes

The following table describes the HTTP status codes that can be returned in response to a request.

Statu s code	HTTP name	Used for
200	OK	Resource retrieved or deleted successfully.
401	Unauth orized	No login privilege.
404	Bad request	Privilege is not valid or no resource exists.
412	Precon dition failed	The server is not available.
500	Server- side error	Server processing error.

Example code

Request with cURL command:

```
curl -v -H "Accept: application/json" -H "Content-Type: application/json" -H "Authorization: Bearer eyJhbxxx" -X GET https://host:port/Automation/v1/objects/Schedules/6188/actions/resume
```

Request header:

```
GET /Automation/v1/objects/Schedules/6188/actions/resume HTTP/1.1
Authorization: Bearer eyJhbxxx
User-Agent: curl/7.36.0
Host: host:port
Accept: application/json
Content-Type: application/json
```

Response header:

```
HTTP/1.1 200 OK
Date: Thu, 31 Jul 2014 07:00:17 GMT
Server: Cosminexus HTTP Server
Access-Control-Expose-Headers: WWW-Authenticate
WWW-Authenticate: HSSO
4623c51a6d0e21b84d1e933b27db36b2256ff47_vm011150_V0810
Access-Control-Allow-Origin: *
Access-Control-Allow-Methods: GET, POST, DELETE, PUT, HEAD, OPTIONS
Access-Control-Allow-Credentials: true
Cache-Control: no-cache
Transfer-Encoding: chunked
Content-Type: application/json
```

Response body:

```
{
  "name" : "resume",
  "href" : "https://host:port/Automation/v1/objects/Schedules/6188/actions/
resume/invoke",
  "method" : "POST",
  "parameters" : []
}
```

Resuming a scheduled service

HTTP request syntax (URI)

The following URI allows you to resume a scheduled service that has been suspended. This request needs a minimum role of Submit.

```
GET https://host:port/Automation/version/objects/Schedules/id/actions/
resume/invoke
```

Request

The request body structure is as follows:

```
{
  "name" : "resume",
```

```

    "url" : "https://host:port/Automation/version/objects/Schedules/{id}/
actions/resume/invoke",
    "method" : "POST",
    "parameters" : []
  }

```

Response

The response body structure is as follows:

```

{
  "instanceID" : "instance-id",
  "created" : "created-date-and-time",
  "updated" : "updated-date-and-time",
  "completed" : "completed-date-and-time",
  "state" : "state",
  "affectedResources" : [ {...} ],
  "result" : [ {...} ],
  "resultType" : "result-type"
}

```

The following table describes the objects specified as the `affectedResources` member.

Output	Resource Name	Number	Description
Link to affected schedule	String	1	The link to the affected Schedule resource.

Return codes

The following table describes the HTTP status codes that can be returned in response to a request.

Status code	HTTP name	Description
200	OK	Success.
400	Bad request	Argument is not valid.
401	Unauthorized	No login privilege.

Status code	HTTP name	Description
404	Not found	Privilege is not valid or no resource exists.
409	Conflict	The task is not in holding status.
412	Precondition failed	The server is not available.
500	Server-side error	Server processing error.

Example code

Request with cURL command:

```
curl -v -H "Accept: application/json" -H "Content-Type: application/json" -H "Authorization: Bearer eyJhbxxx" -X POST --data-binary @./InputParameters.json https://host:port/Automation/v1/objects/Schedules/6188/actions/resume/invoke
```

Request header:

```
POST /Automation/v1/objects/Schedules/6188/actions/resume/invoke HTTP/1.1
Authorization: Bearer eyJhbxxx
User-Agent: curl/7.36.0
Host: host:port
Accept: application/json
Content-Type: application/json
Content-Length: 172
```

Response header:

```
HTTP/1.1 200 OK
Date: Thu, 31 Jul 2014 07:01:47 GMT
Server: Cosminexus HTTP Server
Access-Control-Expose-Headers: WWW-Authenticate
WWW-Authenticate: HSSO
ff1f666164d3a53918cb3cac3925fd76b4df4d_vm011150_V0810
Access-Control-Allow-Origin: *
Access-Control-Allow-Methods: GET, POST, DELETE, PUT, HEAD, OPTIONS
Access-Control-Allow-Credentials: true
Cache-Control: no-cache
```

```
Transfer-Encoding: chunked
Content-Type: application/json
```

Response body:

```
{
  "instanceID" : "a0392d27-94ae-485d-af61-d573cff57a5b",
  "created" : "2014-07-31T16:01:47.873+09:00",
  "updated" : "2014-07-31T16:01:47.873+09:00",
  "completed" : "2014-07-31T16:01:47.873+09:00",
  "state" : "success",
  "affectedResource" : [ "https://host:port/Automation/v1/objects/
Schedules/6188" ],
  "result" : []
}
```

Tasks

A task is the running instance of a service and is generated when you run a service. As a result, whenever you submit a service, Hitachi Ops Center Automator creates a corresponding task (ID) that you can monitor, start and stop, and archive.

This module covers the management functions available for the Tasks resource.

Getting a list of tasks

HTTP request syntax (URI)

The following URI shows a list of tasks. You can identify the `instanceID` of the target task when operating a task. This request needs a minimum role of Submit.

```
GET https://host:port/Automation/version/objects/Tasks
```

Request

The body of the request must be empty.

Query Parameters	Filter Condition
serviceID	equal to the value
scheduleID	equal to the value
serviceGroupID	equal to the value
serviceTemplateID	equal to the value

Query Parameters	Filter Condition
tags	include all the values or not (can be specified multiple times by comma delimited string)
q	Search the full text of the search target schema. All values can be specified multiple times by using half-width space delimited string. Text is case-insensitive. Search target schema: name, submitter, description, serviceName, tags, notes

A query parameter is a type of query string.

You can express a query parameter as follows:

```
?query_parameter=value
```

For example:

```
?serviceID=16731
```

Response

The response body structure is as follows:

```
{
  "data ":[ {...} ],
  "count " : count
}
```

The following table describes the objects specified as the `data` member.

Output	Resource Name	Number	Description
List of tasks	Task	0..n	Task resource that matches the search condition

Return codes

The following table describes the HTTP status codes that can be returned in response to a request.

Status code	HTTP name	Description
200	OK	Success.
400	Bad request	Query parameter is not valid.
401	Unauthorized	No login privilege.
412	Precondition failed	The server is not available.
500	Server-side error	Server processing error.

Example code

Request with cURL command:

```
curl -v -H "Accept: application/json" -H "Authorization: Bearer eyJhbxxx" -X GET https://host:port /Automation/v1/objects/Tasks?serviceID=3569
```

Request header:

```
GET /Automation/v1/objects/Tasks?serviceID=3569 HTTP/1.1
Authorization: Bearer eyJhbxxx
User-Agent: curl/7.36.0
Host: host:port
Accept: application/json
```

Response header:

```
HTTP/1.1 200 OK
Date: Thu, 31 Jul 2014 06:34:43 GMT
Server: Cosminexus HTTP Server
Access-Control-Expose-Headers: WWW-Authenticate
WWW-Authenticate: HSSO
5b9bde37a79093e512f91b9c72c816d9c2407aca_vm011150_v0810
Access-Control-Allow-Origin: *
Access-Control-Allow-Methods: GET, POST, DELETE, PUT, HEAD, OPTIONS
Access-Control-Allow-Credentials: true
Cache-Control: no-cache
```

```
Transfer-Encoding: chunked
Content-Type: application/json
```

Response body:

```
{
  "data" : [ {
    "instanceID" : 3042,
    "name" : "Execute Remote Command_20150731105831",
    "status" : "completed",
    "startTime" : "2015-07-31T11:30:00.000+09:00",
    "completionTime" : "2015-07-31T11:30:33.000+09:00",
    "scheduledStartTime" : "2015-07-31T11:30:00.000+09:00",
    "submitter" : "System",
    "submitTime" : "2015-07-31T11:00:06.000+09:00",
    "modifyTime" : "2015-07-31T12:37:03.000+09:00",
    "serviceState" : "maintenance",
    "scheduleType" : "schedule",
    "description" : "",
    "serviceName" : "Execute Remote Command",
    "tags" : "Windows,Execute Script",
    "recurrenceInterval" : "weekly",
    "recurrenceTime" : "11:30:00.000+09:00",
    "recurrenceStartDate" : "2015-07-31",
    "serviceGroupName" : "service_group_1",
    "todo" : true,
    "notes" : "Notes Test",
    "supportedActionType" : "",
    "serviceTemplateID" : 560,
    "scheduleID" : 3020,
    "serviceGroupID" : 3,
    "serviceID" : 2004
  }
]
```

Selecting a task

HTTP request syntax (URI)

The following URI allows you to view details of a specific task by using the `instanceID` for that task. You first obtain a list of task `instanceIDs`. This request needs a minimum role of `Submit`.

```
GET https://host:port/Automation/version/objects/Tasks/id
```

Request

The body of the request must be empty.

Response

The response body structure is as follows:

```
{
  "instanceID" : instance-id,
  "name" : "task-name",
  "status" : "task-status",
  "startTime" : "start-date-and-time",
  "completionTime" : "completion-time",
  "scheduledStartTime" : "schedule-start-date-and-time",
  "submitter" : "submit-user-name",
  "submitTime" : "created-date-and-time",
  "modifyTime" : "updated-date-and-time",
  "serviceState" : "service-state",
  "scheduleType" : "schedule-type",
  "description" : "description",
  "serviceName" : "service-name",
  "tags" : "tags",
  "recurrenceInterval" : "recurrenceInterval",
  "recurrenceTime" : "recurrenceTime",
  "recurrenceStartDate" : "recurrenceStartDate",
  "serviceGroupName" : "serviceGroupName",
  "todo" : {true|false},
  "blackout" : {true|false},
  "notes" : "notes",
  "supportedActionType" : "supported-action-type",
  "stepStartTime" : "step-start-time",
  "serviceTemplateID" : service-template-id,
  "scheduleID" : schedule-id,
  "serviceGroupID" : service-group-id,
  "serviceID" : service-id
}
```

Return codes

The following table describes the HTTP status codes that can be returned in response to a request.

Stat us code	HTTP name	Description
200	OK	Success.
401	Unaut horize d	No login privilege.

Status code	HTTP name	Description
404	Not found.	Privilege is not valid or no resource exists.
412	Precondition failed	The server is not available.
500	Server-side error	Server processing error.

Example code

Request with cURL command:

```
curl -v -H "Accept: application/json" -H "Authorization: Bearer eyJhbxxx" -X GET https://host:port /Automation/v1/objects/Tasks/6148
```

Request header:

```
GET /Automation/v1/objects/Tasks/6148 HTTP/1.1
Authorization: Bearer eyJhbxxx
User-Agent: curl/7.36.0
Host: host:port
Accept: application/json
```

Response header:

```
HTTP/1.1 200 OK
Date: Thu, 31 Jul 2014 06:36:02 GMT
Server: Cosminexus HTTP Server
Access-Control-Expose-Headers: WWW-Authenticate
WWW-Authenticate: HSSO
f4dc6c664b7dfcd5bc35cc24e28a9a6d888675ba_vm011150_V0810
Access-Control-Allow-Origin: *
Access-Control-Allow-Methods: GET, POST, DELETE, PUT, HEAD, OPTIONS
Access-Control-Allow-Credentials: true
Cache-Control: no-cache
Transfer-Encoding: chunked
Content-Type: application/json
```

Response body:

```
{
  "instanceID" : 6148,
  "name" : "Execute remote command_20140731152120",
  "status" : "completed",
  "startTime" : "2014-07-31T15:21:27.000+09:00",
  "completionTime" : "2014-07-31T15:21:39.000+09:00",
  "submitter" : "System",
  "submitTime" : "2014-07-31T15:21:25.000+09:00",
  "modifyTime" : "2014-07-31T15:22:08.000+09:00",
  "serviceState" : "test",
  "scheduleType" : "immediate",
  "description" : "",
  "serviceName" : "Execute remote command",
  "tags" : "Basic,OS_Operations",
  "serviceGroupName" : "Default Service Group",
  "todo" : false,
  "notes" : "",
  "supportedActionType" : "",
  "serviceTemplateID" : 3557,
  "scheduleID" : 6146,
  "serviceGroupID" : 3,
  "serviceID" : 3569
}
```

Getting a list of task actions

HTTP request syntax (URI)

The following URI shows a list of actions for the Task resource. This request needs a minimum role of Submit.

```
GET https://host:port/Automation/version/objects/Tasks/id/actions
```

Request

The body of the request must be empty.

Response

The response structure is as follows:

```
{
  "data" : [ {
    "name" : "update",
    "href" : "https://host:port/Automation/version/objects/Tasks/{id}",
    "method" : "PUT",
    "parameters" : []
  }, {
    "name" : "delete",
```

```

    "url" : "https://host:port/Automation/version/objects/Tasks/{id}",
    "method" : "DELETE",
    "parameters" : []
  }, {
    "name" : "stop",
    "url" : "https://host:port/Automation/version/objects/Tasks/{id}/
actions/stop/invoke",
    "method" : "POST",
    "parameters" : []
  }, {
    "name" : "forceStop",
    "href" : "http://<host>:<port>/Automation/<version>/objects/Tasks/{id}/
actions/forceStop/invoke",
    "method" : "POST",
    "parameters" : []
  }, {
    "name" : "resubmit",
    "url" : "https://host:port/Automation/version/objects/Tasks/{id}/
actions/resubmit/invoke",
    "method" : "POST",
    "parameters" : []
  }, {
    "name" : "archive",
    "url" : "https://host:port/Automation/version/objects/Tasks/{id}/
actions/archive/invoke",
    "method" : "POST",
    "parameters" : []
  }, {
    "name" : "response",
    "href" : "https://host:port/Automation/version/objects/Tasks/{id}/
actions/response/invoke",
    "method" : "POST",
    "parameters" : []
  }, {
    "name" : "rerunStart",
    "href" : "http://<host>:<port>/Automation/<version>/objects/Tasks/{id}/
actions/rerunStart/invoke",
    "method" : "POST",
    "parameters" : []
  }, {
    "name" : " rerunStepStart",
    "href" : "http://<host>:<port>/Automation/<version>/objects/Tasks/{id}/
actions/rerunStepStart/invoke",
    "method" : "POST",
    "parameters" : []
  } ],
  "count" : 9
}

```

Return codes

The following table describes the HTTP status codes that can be returned in response to a request.

Status code	HTTP name	Description
200	OK	Success.
401	Unauthorized	No login privilege.
404	Bad request	No privilege to delete tasks.
412	Precondition failed	Server is not available.
500	Server-side error	Server processing error.

Example code

Request with cURL command:

```
curl -v -H "Accept: application/json" -H "Authorization: Bearer eyJhbxxx" -X GET https://host:port /Automation/v1/objects/Tasks/6148/actions
```

Request header:

```
GET /Automation/v1/objects/Tasks/6148/actions HTTP/1.1
Authorization: Bearer eyJhbxxx
User-Agent: curl/7.36.0
Host: host:port
Accept: application/json
```

Response header:

```
HTTP/1.1 200 OK
Date: Thu, 31 Jul 2014 06:37:16 GMT
Server: Cosminexus HTTP Server
Access-Control-Expose-Headers: WWW-Authenticate
WWW-Authenticate: HSSO
c8dfe397998957d7f0f76ea350746ec765b892fd_vm011150_v0810
Access-Control-Allow-Origin: *
Access-Control-Allow-Methods: GET, POST, DELETE, PUT, HEAD, OPTIONS
Access-Control-Allow-Credentials: true
Cache-Control: no-cache
```



```
Transfer-Encoding: chunked
Content-Type: application/json
```

Response body:

```
{
  "data" : [ {
    "name" : "delete",
    "href" : "https://host:port/Automation/v1/objects/Tasks/6148",
    "method" : "DELETE",
    "parameters" : []
  }, {
    "name" : "stop",
    "href" : "https://host:port/Automation/v1/objects/Tasks/6148/actions/stop/invoke",
    "method" : "POST",
    "parameters" : []
  }, {
    "name" : "resubmit",
    "href" : "https://host:port/Automation/v1/objects/Tasks/6148/actions/resubmit/invoke",
    "method" : "POST",
    "parameters" : []
  }, {
    "name" : "archive",
    "href" : "https://host:port/Automation/v1/objects/Tasks/6148/actions/archive/invoke",
    "method" : "POST",
    "parameters" : []
  } ],
  "count" : 4
}
```

Preparing to stop a task

HTTP request syntax (URI)

The following URI is the initial step to stopping a task. This request needs a minimum role of Submit.

```
GET https://host:port/Automation/version/objects/Tasks/id/actions/stop
```

Request

The body of the request must be empty.

Response

The response body structure is as follows:

```
{
  "name" : "stop",
  "url" : "https://host:port/Automation/version/objects/Tasks/{id}/actions/stop/invoke",
  "method" : "POST",
  "parameters" : []
}
```

To complete this action, you stop the task.

Return codes

The following table describes the HTTP status codes that can be returned in response to a request.

Status code	HTTP name	Used for
200	OK	Resource retrieved or deleted successfully.
401	Unauthorized	No login privilege.
404	Not found	Privilege is not valid or no resource exists.
412	Precondition failed	The server is not available.
500	Server-side error	Server processing error.

Example code

Request with cURL command:

```
curl -v -H "Accept: application/json" -H "Authorization: Bearer eyJhbxxx" -X GET https://host:port/Automation/v1/objects/Tasks/6148/actions/stop
```

Request header:

```
GET /Automation/v1/objects/Tasks/6148/actions/stop HTTP/1.1
Authorization: Bearer eyJhbxxx
User-Agent: curl/7.36.0
```

```
Host: host:port
Accept: application/json
```

Response header:

```
HTTP/1.1 200 OK
Date: Thu, 31 Jul 2014 06:38:43 GMT
Server: Cosminexus HTTP Server
Access-Control-Expose-Headers: WWW-Authenticate
WWW-Authenticate: HSSO
341afd74ecd83195876caef80c65b7d5499772_vm011150_V0810
Access-Control-Allow-Origin: *
Access-Control-Allow-Methods: GET, POST, DELETE, PUT, HEAD, OPTIONS
Access-Control-Allow-Credentials: true
Cache-Control: no-cache
Transfer-Encoding: chunked
Content-Type: application/json
```

Response body:

```
{
  "name" : "stop",
  "href" : "https://host:port/Automation/v1/objects/Tasks/6148/actions/stop/invoke",
  "method" : "POST",
  "parameters" : []
}
```

Stopping a task

HTTP request syntax (URI)

The following URI allows you to confirm the stoppage of a task. This request needs a minimum role of Submit.

```
POST https://host:port/Automation/version/objects/Tasks/id/actions/stop/invoke
```

Request

The body of the request must be empty.

For the content of the request body, use this format:

```
{
  "name" : "stop",
  "url" : "https://host:port/Automation/version/objects/Tasks/id/actions/stop/invoke",
  "method" : "POST",
}
```

```
"parameters" : []
}
```

Response

The response body structure is as follows:

```
{
  "instanceID" : "instance-id",
  "created" : "created-date-and-time",
  "updated" : "updated-date-and-time",
  "completed" : "completed-date-and-time",
  "state" : "state",
  "affectedResources" : [ {...} ],
  "result" : [ {...} ],
  "resultType" : "result-type"
}
```

The following table describes the objects specified as the `affectedResources` member.

Output	Resource Name	Number	Description
Link to affected task	String	1	The link to the updated Task resource.

Return codes

The following table describes the HTTP status codes that can be returned in response to a request.

Status code	HTTP name	Description
200	OK	Success
400	Bad request	Argument is not valid.
401	Unauthorized	Authentication/authorization credentials are not valid. Notify user that authentication is required to access a resource through the WWW-authenticate header. If the request which already contains the authorization header is being performed, show that the authentication credentials were refused.

Statu s code	HTTP name	Description
404	Not found	Privilege not valid, or no resource exists.
409	Conflic t	The task is not in: In Progress, Waiting for Response, or Abnormal Detection status.
412	Precon dition failed	The server is not available.
413	Reque st entity too large	The request size exceeds the maximum limit.
500	Server -side error	Processing error returned by the server.

Example code

Request with cURL command:

```
curl -v -H "Accept: application/json" -H "Content-Type: application/json" -H "Authorization: Bearer eyJhbxxx" -X POST --data-binary @./InputParameters.json https://host:port/Automation/v1/objects/Tasks/6215/actions/stop/invoke
```

Request header:

```
POST /Automation/v1/objects/Tasks/6215/actions/stop/invoke HTTP/1.1
Authorization: Bearer eyJhbxxx
User-Agent: curl/7.36.0
Host: host:port
Accept: application/json
Content-Type: application/json
Content-Length: 164
```

Response header:

```
HTTP/1.1 200 OK
Date: Thu, 31 Jul 2014 07:12:06 GMT
Server: Cosminexus HTTP Server
Access-Control-Expose-Headers: WWW-Authenticate
```

```

WWW-Authenticate: HSSO
e9139aa2c73544a6fb312ff27aff35b5f491e0_vm011150_V0810
Access-Control-Allow-Origin: *
Access-Control-Allow-Methods: GET, POST, DELETE, PUT, HEAD, OPTIONS
Access-Control-Allow-Credentials: true
Cache-Control: no-cache
Transfer-Encoding: chunked
Content-Type: application/json

```

Response body:

```

{
  "instanceID" : "d84e4c57-000e-4249-9347-70c80db0ee49",
  "created" : "2014-07-31T16:12:06.476+09:00",
  "updated" : "2014-07-31T16:12:06.476+09:00",
  "completed" : "2014-07-31T16:12:06.476+09:00",
  "state" : "success",
  "affectedResource" : [ "https://host:port/Automation/v1/objects/Tasks/6215" ],
  "result" : []
}

```

Preparing to force stop a task

HTTP request syntax (URI)

The following URI is the initial step to forcibly stop a task that cannot be stopped by the normal stop action. This request needs a minimum role of Submit.

```
GET https://host:port/Automation/version/objects/Tasks/id/actions/forceStop
```

Request

The body of the request must be empty.

Response

The response body structure is as follows:

```

{
  "name" : "forceStop",
  "url" : "https://host:port/Automation/version/objects/Tasks/{id}/actions/forceStop/invoke",
  "method" : "POST",
  "parameters" : []
}

```

To complete this action, you must forcibly stop the task.

Return codes

The following table describes the HTTP status codes that can be returned in response to a request.

Status code	HTTP name	Used for
200	OK	Resource retrieved or deleted successfully.
401	Unauthorized	No login privilege.
404	Not found	Privilege is not valid or no resource exists.
412	Precondition failed	The server is not available.
500	Server-side error	Server processing error.

Example code

Request with cURL command:

```
curl -v -H "Accept: application/json" -H "Authorization: Bearer eyJhbxxx" -X GET https://host:port /Automation/v1/objects/Tasks/6148/actions/forceStop
```

Request header:

```
GET /Automation/v1/objects/Tasks/6148/actions/forceStop HTTP/1.1
Authorization: Bearer eyJhbxxx
User-Agent: curl/7.36.0
Host: host:port
Accept: application/json
```

Response header:

```
HTTP/1.1 200 OK
Date: Thu, 14 Jul 2016 08:59:07 GMT
Server: Cosminexus HTTP Server
Cache-Control: no-cache
WWW-Authenticate: HSSO
98c6c637d0601db13c7251d173c62b6d5b02837_V1o8Y30JdDBUB3ljJSVPaRtjBSA=_V0810
Transfer-Encoding: chunked
Content-Type: application/json
```

Response body:

```
{
  "name" : "forceStop",
  "href" : "http://host:port/Automation/v1/objects/Tasks/6148/actions/forceStop/invoke",
  "method" : "POST",
  "parameters" : [ ]
}
```

Forcibly stopping a task

HTTP request syntax (URI)

The following URI allows you to confirm the forced stoppage of a task. This request needs a minimum role of Submit.

```
POST https://host:port/Automation/version/objects/Tasks/id/actions/forceStop/invoke
```

Request

The body of the request must be empty.

For the content of the request body, use this format:

```
{
  "name" : "forceStop",
  "url" : "https://host:port/Automation/version/objects/Tasks/id/actions/forceStop/invoke",
  "method" : "POST",
  "parameters" : []
}
```

Response

The response body structure is as follows:

```
{
  "instanceID" : "instance-id",
  "created" : "created-date-and-time",
  "updated" : "updated-date-and-time",
  "completed" : "completed-date-and-time",
  "state" : "state",
  "affectedResources" : [ {...} ],
  "result" : [ {...} ],
  "resultType" : "result-type"
}
```

The following table describes the objects specified as the `affectedResources` member.

Output	Resource Name	Number	Description
Link to affected task	String	1	The link to the updated Task resource.

Return codes

The following table describes the HTTP status codes that can be returned in response to a request.

Status code	HTTP name	Description
200	OK	Success
401	Unauthorized	No login privilege
404	Not found	Privilege is not valid or no resource exists.
412	Precondition failed	The server is not running.
413	Request entity too large	The request size exceeds the maximum limit.
500	Server-side error	Processing error returned by the server.

Example code

Request with cURL command:

```
curl -v -H "Accept: application/json" -H "Content-Type: application/json" -H "Authorization: Bearer eyJhbxxx" -X POST --data-binary @./InputParameters.json https://host:port/Automation/v1/objects/Tasks/6215/actions/forceStop/invoke
```

Request header:

```
POST /Automation/v1/objects/Tasks/6215/actions/forceStop/invoke HTTP/1.1
Authorization: Bearer eyJhbxxx
User-Agent: curl/7.36.0
Host: host:port
Accept: application/json
Content-Type: application/json
Content-Length: 164
```

Response header:

```

HTTP/1.1 200 OK
Date: Thu, 14 Jul 2016 09:05:19 GMT
Server: Cosminexus HTTP Server
Cache-Control: no-cache
WWW-Authenticate: HSSO
3a7437eeb21dc9f9c3a052483b722cb661b16258_Vlo8Y30JdDBUB3ljJSVPaRtjBSA=_V0810
Transfer-Encoding: chunked
Content-Type: application/json

```

Response body:

```

{
  "instanceID" : "cd4554f2-209d-4148-8706-9a0e639e99da",
  "created" : "2016-07-14T17:05:19.198+09:00",
  "updated" : "2016-07-14T17:05:19.198+09:00",
  "completed" : "2016-07-14T17:05:19.198+09:00",
  "state" : "success",
  "affectedResource" : [ "https://host:port/Automation/v1/objects/Tasks/6215" ],
  "result" : []
}

```

Preparing to resubmit a task

HTTP request syntax (URI)

The following URI is the initial step in resubmitting a task. This request needs a minimum role of Submit.

```
GET https://host:port/Automation/version/objects/Tasks/id/actions/resubmit
```

Request

The body of the request must be empty.

Response

The response body structure is as follows:

```

{
  "name" : "resubmit",
  "url" : "https://host:port/Automation/version/objects/Tasks/id/actions/resubmit/invoke",
  "method" : "POST",
  "parameters" : [ {...} ]
}

```

To complete this action, you resubmit the task.

The following table describes the objects specified as the `parameters` member.

Output	Resource Name	Number	Description
Schedule	Schedule	1	The run schedule of service.
List of propertyValues	propertyValue	0..n	The input property of service.

Return codes

The following table describes the HTTP status codes that can be returned in response to a request.

Status code	HTTP name	Used for
200	OK	Resource retrieved or deleted successfully.
401	Unauthorized	No login privilege.
404	Not found	Privilege is not valid or no resource exists.
412	Precondition failed	The server is not available.
500	Server-side error	Server processing error.

Example code

Request with cURL command:

```
curl -v -H "Accept: application/json" -H "Content-Type: application/json" -H "Authorization: Bearer eyJhbxxx" -X GET https://host:port/Automation/v1/objects/Tasks/6148/actions/resubmit
```

Request header:

```
GET /Automation/v1/objects/Tasks/6148/actions/resubmit HTTP/1.1
Authorization: Bearer eyJhbxxx
User-Agent: curl/7.36.0
Host: host:port
Accept: application/json
Content-Type: application/json
```

Response header:

```
HTTP/1.1 200 OK
Date: Thu, 31 Jul 2014 06:42:23 GMT
Server: Cosminexus HTTP Server
```

```

Access-Control-Expose-Headers: WWW-Authenticate
WWW-Authenticate: HSSO
bae7b5b811e2ac13bc63cc7975da7ae272bf4fff_vm011150_V0810
Access-Control-Allow-Origin: *
Access-Control-Allow-Methods: GET, POST, DELETE, PUT, HEAD, OPTIONS
Access-Control-Allow-Credentials: true
Cache-Control: no-cache
Transfer-Encoding: chunked
Content-Type: application/json

```

Response body:

```

{
  "name" : "resubmit",
  "href" : "https://host:port/Automation/v1/objects/Tasks/6148/actions/
resubmit/invoke",
  "method" : "POST",
  "parameters" : [ {
    "name" : "Execute remote command_20140731152120_Resubmit",
    "submitter" : "System",
    "scheduleType" : "immediate",
    "description" : "",
    "scheduledStartTime" : "2014-07-31T15:42:23.447+09:00",
    "recurrenceInterval" : "daily",
    "recurrenceDayOfWeek" : "",
    "recurrenceDayOfMonth" : "",
    "recurrenceLastDayOfMonth" : false,
    "recurrenceStartDate" : "2014-07-31",
    "recurrenceTime" : "00:00:00",
    "serviceID" : 3569
  }, {
    "instanceID" : 3564,
    "type" : "string",
    "keyName" : "common.targetHost",
    "value" : "172.17.9.36",
    "readOnly" : false,
    "hidden" : false,
    "serviceID" : 3569
  }, {
    "instanceID" : 3565,
    "type" : "string",
    "keyName" : "common.remoteCommand",
    "value" : "date",
    "readOnly" : false,
    "hidden" : false,
    "serviceID" : 3569
  }, {
    "instanceID" : 3568,
    "type" : "string",
    "keyName" : "common.remoteCommandParameter",

```

```

    "value" : "/t",
    "readOnly" : false,
    "hidden" : false,
    "serviceID" : 3569
  } ]
}

```

Resubmitting a task

HTTP request syntax (URI)

The following URI allows you to resubmit a task. This request needs a minimum role of Submit.

```
POST https://host:port/Automation/version/objects/Tasks/id/actions/
resubmit/invoke
```

Request

For the content of the request body, use this format:

```

{
  "name" : "resubmit",
  "url" : "https://host:port/Automation/version/objects/Tasks/{id}/actions/
resubmit/invoke",
  "method" : "POST",
  "parameters" : [ {...} ]
}

```

The following table describes the objects specified as the `parameters` member.

Output	Resource Name	Number	Description
Schedule	Schedule	1	The run schedule of the service.
List of propertyValues	propertyValue	0..n	The input property of the service.

The following tables show the valid properties.

- For common settings:

Resource Name	Element Name	Number
Schedule	name	1
Schedule	description	1
PropertyValue	keyName	0..n
PropertyValue	value	0..n
Schedule	scheduleType	1

- To run immediately: None
- For scheduled run:

Resource Name	Element Name	Number
Schedule	scheduledStartTime	1

- For recurring run:

Resource Name	Element Name	Number
Schedule	recurrenceInterval	1
Schedule	recurrenceMinutes	1
Schedule	recurrenceDayOfWeek	1
Schedule	recurrenceDayOfMonth	1
Schedule	recurrenceLastDayOfMonth	1
Schedule	recurrenceStartDate	1
Schedule	recurrenceTime	1

Response

The response body structure is as follows:

```
{
  "instanceID" : "instance-id",
  "created" : "created-date-and-time",
  "updated" : "updated-date-and-time",
  "completed" : "completed-date-and-time",
  "state" : "state",
```

```

"affectedResources" : [ {...} ],
"result" : [ {...} ],
"resultType" : "result-type"
}

```

The following table describes the objects returned as the `affectedResources` member.

Output	Resource Name	Number	Description
Link to created Schedule	String	1	The link to the created Schedule resource
Link to created Task	String	1	The link to the created Task resource

Return codes

The following table describes the HTTP status codes that can be returned in response to a request.

Status code	HTTP name	Description
200	OK	Success.
400	Bad request	Argument is not valid.
401	Unauthorized	No login privilege.
404	Not found	Privilege is not valid or no resource exists.
409	Conflict	The task has not yet Completed, has Failed, or is in Canceled status.
412	Precondition failed	The server is not available.
413	Request entity too large	The request size exceeds the maximum limit.
500	Server-side error	Server processing error.

Example code

Request with cURL command:

```

curl -v -H "Accept: application/json" -H "Content-Type: application/json" -H "Authorization: Bearer eyJhbxxx" -X POST --data-binary @./InputParameters.json https://host:port/

```

```
Automation/v1
/objects/Tasks/6148/actions/resubmit/invoke
```

Request header:

```
POST /Automation/v1/objects/Tasks/6148/actions/resubmit/invoke HTTP/1.1
Authorization: Bearer eyJhbxxx
User-Agent: curl/7.36.0
Host: host:port
Accept: application/json
Content-Type: application/json
Content-Length: 1234
Expect: 100-continue
```

Response header:

```
HTTP/1.1 100 Continue
HTTP/1.1 200 OK
Date: Thu, 31 Jul 2014 06:44:25 GMT
Server: Cosminexus HTTP Server
Access-Control-Expose-Headers: WWW-Authenticate
WWW-Authenticate: HSSO
71fe3e669923a2825b73d96141bacf9daa2b956_vm011150_V0810
Access-Control-Allow-Origin: *
Access-Control-Allow-Methods: GET, POST, DELETE, PUT, HEAD, OPTIONS
Access-Control-Allow-Credentials: true
Cache-Control: no-cache
Transfer-Encoding: chunked
Content-Type: application/json
```

Response body:

```
{
  "instanceID" : "fafelf21-f078-4d05-adde-7a16fd4b97ae",
  "created" : "2014-07-31T15:44:26.334+09:00",
  "updated" : "2014-07-31T15:44:26.334+09:00",
  "completed" : "2014-07-31T15:44:26.334+09:00",
  "state" : "success",
  "affectedResource" : [ "https://host:port/Automation/v1/objects/
Schedules/6171", "https://host:port/Automation/v1/objects/Tasks/6170" ],
  "result" : []
}
```


Preparing to archive a task

HTTP request syntax (URI)

The following URI is the initial step to archiving a task to returning the URL of the targeted task. This request needs a minimum role of Modify.

```
DELETE https://host:port/Automation/version/objects/Tasks/id
```



Note: You might need to manually archive old tasks that are no longer needed for reuse. No new tasks can be created when the total number of tasks in the **Tasks** tab of the Ops Center Automator application exceeds 5,000.

Request

The body of the request must be empty.

Response

The Location header includes a URL to the `archive` action. For example:

```
https://host:port/Automation/version/Tasks/id/actions/archive
```

To complete this action, you retrieve information to archive the task.

Return codes

The following table describes the HTTP status codes that can be returned in response to a request.

Status code	HTTP name	Description
204	No content	Success.
303	See other	Success.
401	Unauthorized	No login privilege.
403	Forbidden	No privilege to delete tasks.
412	Precondition failed	The server is not available.
500	Server-side error	Server processing error.

Example code

Request with cURL command:

```
curl -v -H "Accept: application/json" -H "Authorization: Bearer eyJhbxxx" -X DELETE https://host:port/Automation/v1/objects/Tasks/6148
```

Request header:

```
DELETE /Automation/v1/objects/Tasks/6148 HTTP/1.1
Authorization: Bearer eyJhbxxx
User-Agent: curl/7.36.0
Host: host:port
Accept: application/json
```

Response header:

```
HTTP/1.1 303 See Other
Date: Thu, 31 Jul 2014 06:36:43 GMT
Server: Cosminexus HTTP Server
Access-Control-Expose-Headers: WWW-Authenticate
WWW-Authenticate: HSSO
6b132bc612d8fc8f4816745f23b3da6c4df42880_vm011150_V0810
Access-Control-Allow-Origin: *
Location: https://10.197.193.245:22016/Automation/v1/objects/Tasks/6148/
actions/archive
Access-Control-Allow-Methods: GET, POST, DELETE, PUT, HEAD, OPTIONS
Access-Control-Allow-Credentials: true
Cache-Control: no-cache
Transfer-Encoding: chunked
Content-Type: text/html; charset=utf-8
```

Retrieving information to archive a task

HTTP request syntax (URI)

The following URI is the initial step to archiving a task to returning the URL of the targeted task. This request needs a minimum role of Modify.

```
GET https://host:port/Automation/version/objects/Tasks/id/actions/archive
```



Note: You might need to manually archive old tasks that are no longer needed for reuse. No new tasks can be created when the total number of tasks in the **Tasks** tab of the Ops Center Automator application exceeds 5,000.

Request

The body of the request must be empty.

Response

The response body structure is as follows:

```
{
  "name" : "archive",
  "url" : "https://host:port/Automation/version/objects/Tasks/id/actions/
archive/invoke",
```

```

"method" : "POST",
"parameters" : []
}

```

Return codes

The following table describes the HTTP status codes that can be returned in response to a request.

Status code	HTTP name	Used for
200	OK	Resource retrieved or deleted successfully.
401	Unauthorized	No login privilege.
404	Not found	Privilege is not valid or no resource exists.
412	Precondition failed	The server is not available.
500	Server-side error	Server processing error.

Example code

Request with cURL command:

```

curl -v -H "Accept: application/json" -H "Content-Type: application/json" -H "Authorization: Bearer eyJhbxxx" -X GET https://host:port/Automation/v1/objects/Tasks/6148/actions/archive

```

Request header:

```

GET /Automation/v1/objects/Tasks/6148/actions/archive HTTP/1.1
Authorization: Bearer eyJhbxxx
User-Agent: curl/7.36.0
Host: host:port
Accept: application/json
Content-Type: application/json

```

Response header:

```

HTTP/1.1 200 OK
Date: Thu, 31 Jul 2014 06:45:26 GMT
Server: Cosminexus HTTP Server
Access-Control-Expose-Headers: WWW-Authenticate
WWW-Authenticate: HSSO
49202ee23d4d9551153a1d6e7cb410687624424d_vm011150_V0810
Access-Control-Allow-Origin: *
Access-Control-Allow-Methods: GET, POST, DELETE, PUT, HEAD, OPTIONS
Access-Control-Allow-Credentials: true

```

```
Cache-Control: no-cache
Transfer-Encoding: chunked
Content-Type: application/json
```

Response body:

```
{
  "name" : "archive",
  "href" : "https://host:port/Automation/v1/objects/Tasks/6148/actions/
archive/invoke",
  "method" : "POST",
  "parameters" : []
}
```

Archiving a task

HTTP request syntax (URI)

The following URI allows you to confirm archiving a task that is no longer needed for reuse. This request needs a minimum role of Modify.

```
POST https://host:port/Automation/version/objects/Tasks/id/actions/archive/
invoke
```

Request

```
{
  "name" : "archive",
  "url" : "https://host:port/Automation/version/objects/Tasks/{id}/actions/
archive/invoke",
  "method" : "POST",
  "parameters" : []
}
```

Response

The response body structure is as follows:

```
{
  "instanceID" : "instance-id",
  "created" : "created-date-and-time",
  "updated" : "updated-date-and-time",
  "completed" : "completed-date-and-time",
  "state" : "state",
  "affectedResources" : [ {...} ],
  "result" : [ {...} ],
  "resultType" : "result-type"
}
```

The following table describes the objects specified as the `affectedResources` member.

Output	Resource Name	Number	Description
Link to affected task	String	1	The link to the affected Task resource.

Return codes

The following table describes the HTTP status codes that can be returned in response to a request.

Status code	HTTP name	Used for
200	Created	Success
400	Bad request	Argument is not valid.
401	Unauthorized	No login privilege.
404	Not found	Privilege is not valid or no resource exists.
409	Conflict	The task is not in Completed, Failed, or Terminated status.
412	Precondition failed	The server is not available.
413	Request entity too large	The request size exceeds the maximum limit.
500	Server-side error	Server processing error.

Example code

Request with cURL command:

```
curl -v -H "Accept: application/json" -H "Content-Type: application/json" -H "Authorization: Bearer eyJhbxxx" -X POST --data-binary @./InputParameters.json https://host:port/Automation/v1/objects/Tasks/6148/actions/archive/invoke
```

Request header:

```
POST /Automation/v1/objects/Tasks/6148/actions/archive/invoke HTTP/1.1
Authorization: Bearer eyJhbxxx
User-Agent: curl/7.36.0
Host: host:port
Accept: application/json
```

```
Content-Type: application/json
Content-Length: 170
```

Response header:

```
HTTP/1.1 200 OK
Date: Thu, 31 Jul 2014 06:48:09 GMT
Server: Cosminexus HTTP Server
Access-Control-Expose-Headers: WWW-Authenticate
WWW-Authenticate: HSSO
98de66d0ac8183b2c1e2e79b520fb85c5cce49c_vm011150_V0810
Access-Control-Allow-Origin: *
Access-Control-Allow-Methods: GET, POST, DELETE, PUT, HEAD, OPTIONS
Access-Control-Allow-Credentials: true
Cache-Control: no-cache
Transfer-Encoding: chunked
Content-Type: application/json
```

Response body:

```
{
  "instanceID" : "cd4554f2-209d-4148-8706-9a0e639e99da",
  "created" : "2014-07-31T15:48:10.198+09:00",
  "updated" : "2014-07-31T15:48:10.198+09:00",
  "completed" : "2014-07-31T15:48:10.198+09:00",
  "state" : "success",
  "affectedResource" : [ "https://host:port/Automation/v1/objects/
TaskHistories/6182" ],
  "result" : []
}
```

Preparing to rerun a task from the failed step

HTTP request syntax (URI)

The following URI is the initial step in rerunning a task (including the failed step). This request needs a minimum role of Submit.

```
GET https://host:port/Automation/version/objects/Tasks/id/actions/
rerunStart
```

Request

The body of the request must be empty.

Response

The response body structure is as follows:

```
{
  "name" : "rerunStart/invoke",
  "href" : "http://<host>:<port>/Automation/<version>/objects/Tasks/{id}/
actions/rerunStart",
  "method" : "POST",
  "parameters" : []
}
```

To complete this action, you rerun the task from the failed step.

Return codes

The following table describes the HTTP status codes that can be returned in response to a request.

Status code	HTTP name	Used for
200	OK	Success
401	Unauthorized	No login privilege.
404	Not found	Privilege is not valid or no resource exists.
412	Precondition failed	The server is not available.
500	Server-side error	Server processing error.

Example code

Request with cURL command:

```
curl -v -H "Accept: application/json" -H "Content-Type: application/json" -
H "Authorization: Bearer eyJhbxxx"
-X GET https://host:port/Automation/v1/objects/Tasks/6148/actions/
rerunStart
```

Request header:

```
GET /Automation/v1/objects/Tasks/6148/actions/rerunStart
Authorization: Bearer eyJhbxxx
User-Agent: curl/7.36.0
Host: host:port
Accept: application/json
```

Response header:

```

HTTP/1.1 200 OK
Date: Thu, 14 Jul 2016 09:06:26 GMT
Server: Cosminexus HTTP Server
Cache-Control: no-cache
WWW-Authenticate: HSSO
689e8cb78d4da2ca16866864bdf6906988688169_Vlo8Y30JdDBUB3ljJSVPaRtjBSA=_V0810
Transfer-Encoding: chunked
Content-Type: application/json

```

Response body:

```

{
  "name" : "rerunStart",
  "href" : "http://host:port/Automation/v1/objects/Tasks/6148/actions/
rerunStart/invoke",
  "method" : "POST",
  "parameters" : [ ]
}

```

Rerunning a task from the failed step

HTTP request syntax (URI)

The following URI allows you to rerun a task (including the failed step). This request needs a minimum role of Submit.

```

POST https://host:port/Automation/version/objects/Tasks/id/actions/
rerunStart/invoke

```

Request

For the content of the request body, use this format:

```

{ "name" : "rerunStart",
  "href" : "http://<host>:<port>/Automation/<version>/objects/Tasks/
{id}/actions/rerunStart/rerunStart",
  "method" : "POST",
  "parameters" : [ ] }

```

Response

The response body structure is as follows:

```

{
  "instanceID" : "instance-id",
  "created" : "created-date-and-time",
  "updated" : "updated-date-and-time",
  "completed" : "completed-date-and-time",
}

```



```

"state" : "state",
"affectedResources" : [ {...} ],
"result" : [ {...} ],
"resultType" : "result-type"
}

```

The following table describes the objects specified as the `affectedResources` member.

Output	Resource Name	Number	Description
Link to affected task	String	1	The link to the updated Task resource.

Return codes

The following table describes the HTTP status codes that can be returned in response to a request.

Status code	HTTP name	Description
200	OK	Success.
400	Bad request	Argument is not valid.
401	Unauthorized	No login privilege.
404	Not found	Privilege is not valid or no resource exists.
409	Conflict	The task has not yet Completed, has Failed, or is in Canceled status.
412	Precondition failed	The server is not available.
413	Request entity too large	The request size exceeds the maximum limit.
500	Server-side error	Server processing error.

Example code

Request with cURL command:

```

curl -v -H "Accept: application/json" -H "Content-Type: application/json" -
H "Authorization: Bearer eyJhbxxx"
-X POST --data-binary @./InputParameters.json https://host:port/
Automation/v1
/objects/Tasks/6148/actions/rerunStart/invoke

```

Request header:

```
POST /Automation/v1/objects/Tasks/30180/actions/rerunStart/invoke HTTP/1.1
Authorization: Bearer eyJhbxxx
User-Agent: curl/7.36.0
host:port
Accept: application/json
```

Response header:

```
HTTP/1.1 200 OK
Date: Thu, 14 Jul 2016 09:15:15 GMT
Server: Cosminexus HTTP Server
Cache-Control: no-cache
WWW-Authenticate: HSSO
fe8ad3b95ae23c985d9dfe6616166d80757fcd_Vlo8Y30JdDBUB3ljJSVPaRtjBSA=_V0810
Transfer-Encoding: chunked
Content-Type: application/json
```

Response body:

```
{
  "instanceID" : "cd4554f2-209d-4148-8706-9a0e639e99da",
  "created" : "2016-07-14T17:15:15.198+09:00",
  "updated" : "2016-07-14T17:15:15.198+09:00",
  "completed" : "2016-07-14T17:15:15.198+09:00",
  "state" : "success",
  "affectedResource" : [ "https://host:port/Automation/v1/objects/Tasks/30180" ],
  "result" : []
}
```

Preparing to rerun a task after the failed step

HTTP request syntax (URI)

The following URI is the initial step in rerunning a task (after the failed step). This request needs a minimum role of Submit.

```
GET https://host:port/Automation/version/objects/Tasks/id/actions/
rerunStepStart
```

Request

The body of the request must be empty.

Response

The response body structure is as follows:

```
{
  "name" : "rerunStart",
  "href" : "http://<host>:<port>/Automation/<version>/objects/Tasks/{id}/
actions/rerunStepStart/invoke",
  "method" : "POST",
  "parameters" : []
}
```

To complete this action, you rerun the task after the failed step.

Return codes

The following table describes the HTTP status codes that can be returned in response to a request.

Status code	HTTP name	Used for
200	OK	Success
401	Unauthorized	No login privilege.
404	Not found	Privilege not valid or no resource exists.
412	Precondition failed	The server is not available.
500	Server-side error	Server processing error.

Example code

Request with cURL command:

```
curl -v -H "Accept: application/json" -H "Content-Type: application/json" -
H "Authorization: Bearer eyJhbxxx"
-X GET https://host:port/Automation/v1/objects/Tasks/30180/actions/
rerunStepStart
```

Request header:

```
GET /Automation/v1/objects/Tasks/30180/actions/rerunStepStart HTTP/1.1
Authorization: Bearer eyJhbxxx
User-Agent: curl/7.36.0
Host: host:port
Accept: application/json
Content-Type: application/json
```

Response header:

```

HTTP/1.1 200 OK
Date: Thu, 14 Jul 2016 09:10:04 GMT
Server: Cosminexus HTTP Server
Cache-Control: no-cache
WWW-Authenticate: HSSO
dcb17ccd072bca7688114e63ae72f388eab847_V1o8Y30JdDBUB31jJSVPaRtjBSA=_V0810
Transfer-Encoding: chunked
Content-Type: application/json

```

Response body:

```

{
  "name" : "rerunStepStart",
  "href" : "http://host:port/Automation/v1/objects/Tasks/30180/actions/
rerunStepStart/invoke",
  "method" : "POST",
  "parameters" : [ ]
}

```

Rerunning a task after the failed step

HTTP request syntax (URI)

The following URI allows you to rerun a task (after the failed step). This request needs a minimum role of Submit.

```

POST https://host:port/Automation/version/objects/Tasks/id/actions/
rerunStepStart/invoke

```

Request

For the content of the request body, use this format:

```

{
  "name" : "rerunStepStart",
  "href" : "http://<host>:<port>/Automation/<version>/objects/Tasks/{id}/
actions/rerunStart/invoke",
  "method" : "POST",
  "parameters" : []
}

```

Response

The response body structure is as follows:

```

{
  "instanceID" : "instance-id",
  "created" : "created-date-and-time",

```

```

"updated" : "updated-date-and-time",
"completed" : "completed-date-and-time",
"state" : "state",
"affectedResources" : [ {...} ],
"result" : [ {...} ],
"resultType" : "result-type"
}

```

The following table describes the objects specified as the `affectedResources` member.

Output	Resource Name	Number	Description
Link to affected task	String	1	The link to the updated Task resource.

Return codes

The following table describes the HTTP status codes that can be returned in response to a request.

Status code	HTTP name	Description
200	OK	Success.
400	Bad request	Argument not valid.
401	Unauthorized	No login privilege.
404	Not found	Privilege not valid or no resource exists.
409	Conflict	The task has not yet Completed, has Failed, or is in Canceled status.
412	Precondition failed	The server is not available.
413	Request entity too large	The request size exceeds the maximum limit.
500	Server-side error	Server processing error.

Example code

Request with cURL command:

```

curl -v -H "Accept: application/json" -H "Content-Type: application/json" -H "Authorization: Bearer eyJhbxxx" -X POST --data-binary @./InputParameters.json https://host:port/

```

```
Automation/v1
/objects/Tasks/30180/actions/rerunStepStart/invoke
```

Request header:

```
POST /Automation/v1/objects/Tasks/30180/actions/rerunStepStart/invoke
HTTP/1.1
Authorization: Bearer eyJhbxxx
User-Agent: curl/7.36.0
Host: host:port
Accept: application/json
Content-Type: application/json
```

Response header:

```
HTTP/1.1 200 OK
Date: Thu, 14 Jul 2016 09:11:00 GMT
Server: Cosminexus HTTP Server
Cache-Control: no-cache
WWW-Authenticate: HSSO
cd134d41893282eb4dba7583ac9443ff8cdec9_Vlo8Y30JdDBUB31jJSVPaRtjBSA=_V0810
Transfer-Encoding: chunked
Content-Type: application/json
```

Response body:

```
{
  "instanceID" : "cd4554f2-209d-4148-8706-9a0e639e99da",
  "created" : "2016-07-14T17:11:00.198+09:00",
  "updated" : "2016-07-14T17:11:00.198+09:00",
  "completed" : "2016-07-14T17:11:00.198+09:00",
  "state" : "success",
  "affectedResource" : [ "https://host:port/Automation/v1/objects/Tasks/
30180" ],
  "result" : []
}
```

Updating a task

HTTP request syntax (URI)

The following URI allows you to update a specific task using the `instanceID` of the task. To obtain a list of task `instanceIDs`, you first get a list of tasks. This request needs a minimum role of Submit.

```
PUT https://host:port/Automation/version/objects/Tasks/id
```

Request

```
{
  "instanceID" : instance-id,
  "name" : "task-name",
  "status" : "task-status",
  "startTime" : "start-date-and-time",
  "endTime" : "end-date-and-time",
  "scheduledStartTime" : "schedule-start-date-and-time",
  "submitter" : "submit-user-name",
  "submitTime" : "created-date-and-time",
  "modifyTime" : "updated-date-and-time",
  "serviceState" : "service-state",
  "scheduleType" : "schedule-type",
  "description" : "description",
  "serviceName" : "service-name",
  "tags" : "tags",
  "recurrenceInterval" : "recurrenceInterval",
  "recurrenceTime" : "recurrenceTime",
  "recurrenceStartDate" : "recurrenceStartDate",
  "serviceGroupName" : "serviceGroupName",
  "toDo" : {true|false},
  "notes" : "notes",
  "stepTime" : "step-time",
  "supportedActionType" : "supported-action-type",
  "serviceTemplateID" : service-template-id,
  "scheduleID" : schedule-id,
  "serviceGroupID" : service-group-id,
  "serviceID" : service-id
}
```

The following table describes the valid properties.

Resource Name	Element Name	Number
Task	notes	1
Task	toDo	1

Response

The response body structure is as follows:

```
{
  "instanceID" : instance-id,
  "name" : "task-name",
  "status" : "task-status",
  "startTime" : "start-date-and-time",
  "endTime" : "end-date-and-time",
  "scheduledStartTime" : "schedule-start-date-and-time",
```

```

"submitter" : "submit-user-name",
"submitTime" : "created-date-and-time",
"modifyTime" : "updated-date-and-time",
"serviceState" : "service-state",
"scheduleType" : "schedule-type",
"description" : "description",
"serviceName" : "service-name",
"tags" : "tags",
"recurrenceInterval" : "recurrenceInterval",
"recurrenceTime" : "recurrenceTime",
"recurrenceStartDate" : "recurrenceStartDate",
"serviceGroupName" : "serviceGroupName",
"toDo" : {true|false},
"notes" : "notes",
"supportedActionType" : "supported-action-type",
"stepTime" : "step-time",
"serviceTemplateID" : service-template-id,
"scheduleID" : schedule-id,
"serviceGroupID" : service-group-id,
"serviceID" : service-id
}

```

Return codes

The following table describes the HTTP status codes that can be returned in response to a request.

Status code	HTTP name	Description
200	OK	Success.
400	Bad request	Query parameter is not valid.
401	Unauthorized	No login privilege.
403	Forbidden	No privilege to edit task.
404	Bad request	No privilege to get tasks or specified task does not exist.
412	Precondition failed	The server is not available.
413	Request entity too large	The request size exceeds the maximum limit.
500	Server-side error	Server processing error.

Example code

Request with cURL command:

```
curl -v -H "Accept: application/json" -H "Authorization: Bearer eyJhbxxx"
PUT --data-binary @./InputParameters.json https://host:port/Automation/v1/
objects/Tasks/3042
```

Request header:

```
PUT /Automation/v1/objects/Tasks/3042 HTTP/1.1
Authorization: Bearer eyJhbxxx
User-Agent: curl/7.36.0
Host: host:port
Accept: application/json
Content-Length: 667
```

Response header:

```
HTTP/1.1 200 OK
Date: Thu, 31 Jul 2014 06:34:43 GMT
Server: Cosminexus HTTP Server
Access-Control-Expose-Headers: WWW-Authenticate
WWW-Authenticate: HSSO
5b9bde37a79093e512f91b9c72c816d9c2407aca_vm011150_V0810
Access-Control-Allow-Origin: *
Access-Control-Allow-Methods: GET, POST, DELETE, PUT, HEAD, OPTIONS
Access-Control-Allow-Credentials: true
Cache-Control: no-cache
Transfer-Encoding: chunked
Content-Type: application/json
```

Response body:

```
{
  "instanceID" : 3042,
  "name" : "Execute Remote Command_20150731105831",
  "status" : "completed",
  "startTime" : "2015-07-31T11:30:00.000+09:00",
  "completionTime" : "2015-07-31T11:30:33.000+09:00",
  "scheduledStartTime" : "2015-07-31T11:30:00.000+09:00",
  "submitter" : "System",
  "submitTime" : "2015-07-31T11:00:06.000+09:00",
  "modifyTime" : "2015-07-31T12:37:03.000+09:00",
  "serviceState" : "release",
  "scheduleType" : "schedule",
  "description" : "",
  "serviceName" : "Execute Remote Command",
  "tags" : "Windows,Linux,Execute Script",
  "serviceGroupName" : "Default Service Group",
  "toDo" : true,
```

```

"notes" : "Notes Test",
"supportedActionType" : "",
"serviceTemplateID" : 560,
"scheduleID" : 3020,
"serviceGroupID" : 3,
"serviceID" : 2004
}

```

Preparing to respond to a task

HTTP request syntax (URI)

The following URI is the initial step responding to a task. This request needs a minimum role of Submit.

```
GET https://host:port/Automation/version/objects/Tasks/id/actions/response
```

Request

The body of the request must be empty.

Response

The response body structure is as follows:

```

{
  "name" : "response",
  "url" : "https://host:port/Automation/version/objects/Tasks/{id}/actions/
response/invoke",
  "method" : "POST",
  "parameters" : [ {...} ]
}

```

To complete this action, you respond to the task.

The following table describes the objects specified as the `parameters` member.

Output	Resource Name	Number	Description
Message and Response choices	ResponseInput	1	Response input information

Return codes

The following table describes the HTTP status codes that can be returned in response to a request.

Status code	HTTP name	Used for
200	OK	Resource retrieved or deleted successfully.
400	Bad request	Query parameter is not valid.
401	Unauthorized	No login privilege.
404	Not found	Privilege is not valid or no resource exists.
409	Conflict	The task is not in Waiting for Response status.
412	Precondition failed	The server is not available.
500	Server-side error	Server processing error.

Example code

Request with cURL command:

```
curl -v -H "Accept: application/json" -H "Content-Type: application/json" -H "Authorization: Bearer eyJhbxxx" -X GET https://host:port/Automation/v1/objects/Tasks/3179/actions/response
```

Request header:

```
GET /Automation/v1/objects/Tasks/3179/actions/response HTTP/1.1
Authorization: Bearer eyJhbxxx
User-Agent: curl/7.36.0
Host: host:port
Accept: application/json
Content-Type: application/json
```

Response header:

```
HTTP/1.1 200 OK
Date: Thu, 31 Jul 2015 06:42:23 GMT
Server: Cosminexus HTTP Server
Access-Control-Expose-Headers: WWW-Authenticate
WWW-Authenticate: HSSO
bae7b5b811e2ac13bc63cc7975da7ae272bf4fff_vm011150_V0810
Access-Control-Allow-Origin: *
Access-Control-Allow-Methods: GET, POST, DELETE, PUT, HEAD, OPTIONS
Access-Control-Allow-Credentials: true
```

```
Cache-Control: no-cache
Transfer-Encoding: chunked
Content-Type: application/json
```

Response body:

```
{
  "name" : "response",
  "href" : "https://host:port/Automation/v1/objects/Tasks/3179/actions/
response/invoke",
  "method" : "POST",
  "parameters" : [ {
    "instanceID" : 3239,
    "dialogText" : "",
    "labelButton0" : "OK",
    "screenURL" : "services/default/index.jsp",
    "taskID" : 3179
  } ]
}
```

Responding to a task

HTTP request syntax (URI)

The following URI allows you to resubmit a task. This request needs a minimum role of Submit.

```
POST https://host:port/Automation/version/objects/Tasks/id/actions/
response/invoke
```

Request

For the content of the request body, use this format:

```
{
  "name" : "response",
  "url" : "https://host:port/Automation/version/objects/Tasks/{id}/actions/
response/invoke",
  "method" : "POST",
  "parameters" : [ {...} ]
}
```

The following table describes the objects specified as the `parameters` member.

Input	Resource Name	Number	Description
ResponseInput	ResponseInput	1	Response input

The following tables provide the valid properties.

Resource Name	Element Name	Number
ResponseInput	instanceId	1
ResponseInput	dialogText	1
ResponseInput	labelbuttonX (X is any number)	1
ResponseInput	taskId	1

Response

The response body structure is as follows:

```
{
  "instanceID" : "instance-id",
  "created" : "created-date-and-time",
  "updated" : "updated-date-and-time",
  "completed" : "completed-date-and-time",
  "state" : "state",
  "affectedResources" : [ {...} ],
  "result" : [ {...} ],
  "resultType" : "result-type"
}
```

The following table describes the objects returned as the `affectedResources` member.

Output	Resource Name	Number	Description
Link to created Task	String	1	The link to the created Task resource

Return codes

The following table describes the HTTP status codes that can be returned in response to a request.

Status code	HTTP name	Description
200	OK	Success.
400	Bad request	Argument is not valid.
401	Unauthorized	No login privilege.
404	Not found	Privilege is not valid or no resource exists.
409	Conflict	The task is not in Waiting for Response status.
412	Precondition failed	The server is not available.
413	Request entity too large	The request size exceeds the maximum limit.
500	Server-side error	Server processing error.

Example code

Request with cURL command:

```
curl -v -H "Accept: application/json" -H "Content-Type: application/json" -H "Authorization: Bearer eyJhbxxx" -X POST --data-binary @./InputParameters.json https://host:port/Automation/v1/objects/Tasks/6148/actions/response/invoke
```

Request header:

```
POST /Automation/v1/objects/Tasks/3179/actions/response/invoke HTTP/1.1
Authorization: Bearer eyJhbxxx
User-Agent: curl/7.36.0
Host: host:port
Accept: application/json
Content-Type: application/json
Content-Length: 329
```

Response header:

```
HTTP/1.1 100 Continue
HTTP/1.1 200 OK
Date: Thu, 31 Jul 2015 06:44:25 GMT
Server: Cosminexus HTTP Server
Access-Control-Expose-Headers: WWW-Authenticate
```

```

WWW-Authenticate: HSSO
71fe3e669923a2825b73d96141bacf9daa2b956_vm011150_V0810
Access-Control-Allow-Origin: *
Access-Control-Allow-Methods: GET, POST, DELETE, PUT, HEAD, OPTIONS
Access-Control-Allow-Credentials: true
Cache-Control: no-cache
Transfer-Encoding: chunked
Content-Type: application/json

```

Response body:

```

{
  "instanceID" : "4fb38028-81d7-4573-851a-672e7524a4fc",
  "created" : "2015-07-31T13:42:15.030+09:00",
  "updated" : "2015-07-31T13:42:15.030+09:00",
  "completed" : "2015-07-31T13:42:15.030+09:00",
  "state" : "success",
  "affectedResource" : [ "https://host:port/Automation/v1/objects/Tasks/3179" ],
  "result" : []
}

```

Task histories

This module covers the management functions available for the Taskhistory resource:

Getting a list of task histories

HTTP request syntax (URI)

The following URI shows a list of task histories. This request needs a minimum role of Submit.

```
GET https://host:port/Automation/version/objects/TaskHistories
```

Request

The body of the request must be empty.

Query Parameters	Filter Condition
start (interpreted as starting time)	greater than or equal to or the value
end (interpreted as ending time)	less than or equal to the value
serviceGroupID	equal to the value
tags	include all the values or not (can be specified multiple times by comma delimited string)
q	Search the full text of the search target schema. All values can be specified multiple times by using half-width space delimited strings. Text is case-insensitive. Search target schema: name, submitter, serviceName, tags, description, notes

A query parameter is a type of query string.

You can express a query parameter as follows:

```
?Query_parameter=value
```

For example:

```
?serviceGroupID=16731
```

Response

The response structure is as follows:

```
{
  "data": [ {...} ],
  "count" : count}
```


The following table describes the objects specified as the `data` member.

Output	Resource Name	Number	Description
List of TaskHistories	TaskHistory	0..n	TaskHistory resource that matches the search condition

Return codes

The following table describes the HTTP status codes that can be returned in response to a request.

Status code	HTTP name	Description
200	OK	Success.
400	Bad request	Query parameter is not valid.
401	Unauthorized	No login privilege.
412	Precondition failed	The server is not available.
500	Server-side error	Server processing error.

Example code

Request with cURL command:

```
curl -v -H "Accept: application/json" -H "Authorization: Bearer eyJhbxxx" -X GET https://host:port /Automation/v1/objects/TaskHistories
```

Request header:

```
GET /Automation/v1/objects/TaskHistories HTTP/1.1
Authorization: Bearer eyJhbxxx
User-Agent: curl/7.36.0
Host: host:port
Accept: application/json
```

Response header:

```
HTTP/1.1 200 OK
Date: Wed, 30 Jul 2014 09:58:52 GMT
Server: Cosminexus HTTP Server
Access-Control-Expose-Headers: WWW-Authenticate
WWW-Authenticate: HSSO
526a9166914df2e72c3fcd4c2caa56d1b5d47df_vm011150_V0810
Access-Control-Allow-Origin: *
```

```

Access-Control-Allow-Methods: GET, POST, DELETE, PUT, HEAD, OPTIONS
Access-Control-Allow-Credentials: true
Cache-Control: no-cache
Transfer-Encoding: chunked
Content-Type: application/json

```

Response body:

```

{
  "data" : [ {
    "instanceID" : 2194,
    "name" : "Execute remote command_20140722182922",
    "submitter" : "System",
    "serviceName" : "Execute remote command",
    "tags" : "Basic,OS_Operations",
    "scheduleType" : "immediate",
    "startTime" : "2014-07-22T18:29:26.000+09:00",
    "completionTime" : "2014-07-22T18:29:33.000+09:00",
    "archiveTime" : "2014-07-30T04:00:02.000+09:00",
    "taskID" : 1279,
    "submitTime" : "2014-07-22T18:29:25.000+09:00",
    "status" : "completed",
    "description" : "",
    "serviceState" : "test",
    "todo" : false,
    "notes" : "",
    "serviceGroupName" : "Default Service Group",
    "serviceGroupID" : 3
  }, {
    "instanceID" : 2188,
    "name" : "Allocate Volumes for Exchange Server_20140722194845",
    "submitter" : "System",
    "serviceName" : "Allocate Volumes for Exchange Server",
    "tags" : "Exchange,Add New Storage",
    "scheduleType" : "immediate",
    "startTime" : "2014-07-22T19:50:07.000+09:00",
    "completionTime" : "2014-07-22T19:53:18.000+09:00",
    "archiveTime" : "2014-07-30T04:00:02.000+09:00",
    "taskID" : 2091,
    "submitTime" : "2014-07-22T19:50:06.000+09:00",
    "status" : "failed",
    "description" : "",
    "serviceState" : "test",
    "todo" : false,
    "notes" : "",
    "serviceGroupName" : "Default Service Group",
    "serviceGroupID" : 3
  } ],
  "count" : 2
}

```

Deleting task histories

HTTP request syntax (URI)

The following URI allows you to delete task histories using parameters. This request needs a minimum role of Modify.

```
DELETE https://host:port/Automation/version/objects/TaskHistories
```

Request

The body of the request must be empty.

Query Parameters	Filter Condition
start	greater than or equal to or the value
end	less than or equal to the value
serviceGroupID	equal to the value

A query parameter is a type of query string.

You can express a query parameter as follows:

```
?Query_parameter=version
```

For example:

```
?serviceGroupID=16731
```

Response

None

Return codes

The following table describes the HTTP status codes that can be returned in response to a request.

Status code	HTTP name	Description
204	No content	Request was successful, but if the response to be returned does not exist, return this code instead of 200.
400	Unauthorized	Query parameter not valid.
401	Unauthorized	No login privilege.
403	Not found	No privilege to delete task histories.
412	Precondition failed	The server is not running.
500	Server-side error	Server processing error.

Example code

Request with cURL command:

```
curl -v -H "Accept: application/json" -H "Authorization: Bearer eyJhbxxx" -X DELETE https://host:port /Automation/v1/objects/TaskHistories?serviceGroupID=3
```

Request header:

```
DELETE /Automation/v1/objects/TaskHistories?serviceGroupID=3 HTTP/1.1
Authorization: Bearer eyJhbxxx
User-Agent: curl/7.36.0
Host: host:port
Accept: application/json
```

Response header:

```
HTTP/1.1 204 No Content
Date: Wed, 30 Jul 2014 10:06:17 GMT
Server: Cosminexus HTTP Server
Access-Control-Expose-Headers: WWW-Authenticate
WWW-Authenticate: HSSO
2df06ec2c49cb82d18c34f307cbaaab6261db87e_vm011150_v0810
Access-Control-Allow-Origin: *
Access-Control-Allow-Methods: GET, POST, DELETE, PUT, HEAD, OPTIONS
Access-Control-Allow-Credentials: true
Cache-Control: no-cache
```

```
Content-Length: 0
Content-Type: application/json
```

Response body:

None

Selecting a task history

HTTP request syntax (URI)

The following URI allows you to obtain the detailed information of a task history. This request needs a minimum role of Submit.

```
GET https://host:port/Automation/version/objects/TaskHistories/id
```



Note: Obtain the ID of the targeted task history by getting the list of task histories.

Request

The body of the request must be empty.

Response

The response structure is as follows:

```
{
  "instanceID" : instance-id,
  "name" : "task-name",
  "submitter" : "submit-user-name",
  "serviceName" : "service-name",
  "tags" : "tags",
  "scheduleType" : "type-of-schedule",
  "scheduledStartTime" : "schedule-start-date-and-time",
  "startTime" : "start-date-and-time",
  "completionTime" : "completion-date-and-time",
  "stepStartTime" : "step-start-time",
  "recurrenceInterval" : "interval-type",
  "recurrenceMinutes" : "recurrence-minutes",
  "recurrenceDayOfWeek" : "interval-of-weekly-job",
  "recurrenceDayOfMonth" : "interval-of-monthly-job",
  "recurrenceLastDayOfMonth" : {true|false},
  "recurrenceTime" : "exec-time-of-day",
  "archiveTime" : "removed-date-and-time",
  "taskID" : task-id,
  "submitTime" : "submit-date-and-time",
  "recurrenceStartDate" : "recurrence-start-date-and-time",
  "status" : "task-status",
  "description" : "description",
  "serviceState" : "service-state",
```

```

"toDo" : {true|false},
"notes" : "notes",
"serviceGroupName" : "service-group-name",
"serviceGroupID" : service-group-id
}

```

Return codes

The following table describes the HTTP status codes that can be returned in response to a request.

Status code	HTTP name	Description
200	No content	Success
401	Unauthorized	No login privilege.
404	Not found	No privilege to get services or no service exists.
412	Precondition failed	A task generated from the specified service exists or the service is not available.
500	Server-side error	Server processing error.

Example code

Request with cURL command:

```

curl -v -H "Accept: application/json" -H "Content-Type: application/json" -H "Authorization: Bearer eyJhbxxx" -X GET https://host:port/Automation/v1/objects/TaskHistories/6183

```

Request header:

```

GET /Automation/v1/objects/TaskHistories/2188 HTTP/1.1
Authorization: Bearer eyJhbxxx
User-Agent: curl/7.36.0
Host: host:port
Accept: application/json

```

Response header:

```

HTTP/1.1 200 OK
Date: Wed, 30 Jul 2014 10:02:32 GMT
Server: Cosminexus HTTP Server
Access-Control-Expose-Headers: WWW-Authenticate
WWW-Authenticate: HSSO
538436c5e7e7ab15ec5156e8408a9f1ecb11f64_vm011150_V0810
Access-Control-Allow-Origin: *

```

```
Access-Control-Allow-Methods: GET, POST, DELETE, PUT, HEAD, OPTIONS
Access-Control-Allow-Credentials: true
Cache-Control: no-cache
Transfer-Encoding: chunked
Content-Type: application/json
```

Response body:

```
{
  "instanceID" : 2188,
  "name" : "Allocate Volumes for Exchange Server_20140722194845",
  "submitter" : "System",
  "serviceName" : "Allocate Volumes for Exchange Server",
  "tags" : "Exchange,Add New Storage",
  "scheduleType" : "immediate",
  "startTime" : "2014-07-22T19:50:07.000+09:00",
  "completionTime" : "2014-07-22T19:53:18.000+09:00",
  "archiveTime" : "2014-07-30T04:00:02.000+09:00",
  "taskID" : 2091,
  "submitTime" : "2014-07-22T19:50:06.000+09:00",
  "status" : "failed",
  "description" : "",
  "serviceState" : "test",
  "toDo" : false,
  "notes" : "",
  "serviceGroupName" : "Default Service Group",
  "serviceGroupID" : 3
}
```

Deleting a task history

HTTP request syntax (URI)

The following URI allows you to delete the task history of archived tasks that you no longer need. This request needs a minimum role of Modify.

Obtain the `instanceID` of the targeted task history by getting a list of task histories.

```
DELETE https://host:port/Automation/version/objects/TaskHistories/id
```

Request

The body of the request must be empty.

Response

None

Return codes

The following table describes the HTTP status codes that can be returned in response to a request.

Status code	HTTP name	Description
204	No content	Request was successful, but if the response to return does not exist, return this code instead of 200.
401	Unauthorized	No login privilege.
403	Forbidden	No privilege to delete task histories.
412	Precondition failed	A task generated from the specified service exists or the service is not available.
500	Server-side error	Server processing error.

Example code

Request with cURL command:

```
curl -v -H "Accept: application/json" -H "Authorization: Bearer eyJhbxxxx" -X DELETE https://host:port /Automation/v1/objects/TaskHistories/2188
```

Request header:

```
DELETE /Automation/v1/objects/TaskHistories/2188 HTTP/1.1
Authorization: Bearer eyJhbxxxx
User-Agent: curl/7.36.0
Host: host:port
Accept: application/json
```

Response header:

```
HTTP/1.1 204 No Content
Date: Wed, 30 Jul 2014 10:04:52 GMT
Server: Cosminexus HTTP Server
Access-Control-Expose-Headers: WWW-Authenticate
WWW-Authenticate: HSSO
5e60b5f963ee1a665099c7694b34d5a19144661_vm011150_V0810
Access-Control-Allow-Origin: *
Access-Control-Allow-Methods: GET, POST, DELETE, PUT, HEAD, OPTIONS
Access-Control-Allow-Credentials: true
Cache-Control: no-cache
```



```
Content-Length: 0
Content-Type: application/json
```

Response body:

None

Getting a list of task history actions

HTTP request syntax (URI)

The following URI shows a list of actions for the Taskhistory resource. This request needs a minimum role of Submit.

```
GET https://host:port/Automation/version/objects/TaskHistories/id/actions
```

Request

The body of the request must be empty.

Response

The response structure is shown as follows:

```
{
  "data" : [ {
    "name" : "delete",
    "url" : "https://host:port/Automation/version/objects/TaskHistories/
{id}",
    "method" : "DELETE",
    "parameters" : []
  } ],
  "count": 1
}
```

Return codes

The following table describes the HTTP status codes that can be returned in response to a request.

Status code	HTTP name	Description
200	OK	Success. A request has processed appropriately.

Status code	HTTP name	Description
401	Unauthorized	Authentication/authorization credentials are not valid. Notify user that authentication is required to access a resource through the WWW-authenticate header. If the request which already contains the authorization header is being performed, show that the authentication credentials were refused.
404	Not found	Privilege is not valid or no resource exists.
412	Precondition failed	The request was not received in a certain order and has failed a precondition.
500	Server-side error	Processing error returned by the server.

Example code

Request with cURL command:

```
curl -v -H "Accept: application/json" -H "Authorization: Bearer eyJhbxxx" -X GET https://host:port/Automation/v1/objects/TaskHistories/2188/actions
```

Request header:

```
GET /Automation/v1/objects/TaskHistories/2188/actions HTTP/1.1
Authorization: Bearer eyJhbxxx
User-Agent: curl/7.36.0
Host: host:port
Accept: application/json
```

Response header:

```
HTTP/1.1 200 OK
Date: Wed, 30 Jul 2014 10:03:39 GMT
Server: Cosminexus HTTP Server
Access-Control-Expose-Headers: WWW-Authenticate
WWW-Authenticate: HSSO
```

```

1595fdeeaafd2cf21b546d4b23ec4257c63e53a5_vm011150_V0810
Access-Control-Allow-Origin: *
Access-Control-Allow-Methods: GET, POST, DELETE, PUT, HEAD, OPTIONS
Access-Control-Allow-Credentials: true
Cache-Control: no-cache
Transfer-Encoding: chunked
Content-Type: application/json

```

Response body:

```

{
  "data" : [ {
    "name" : "delete",
    "href" : "https://host:port/Automation/v1/objects/TaskHistories/2188",
    "method" : "DELETE",
    "parameters" : []
  } ],
  "count" : 1
}

```

Property definitions

This module covers the management functions available for the PropertyDefinition resource:

Getting a list of property definitions

HTTP request syntax (URI)

The following URI shows a list of property definitions for a service or task. Properties definitions can include the host name, user ID, and password and can also be shared across multiple services or tasks. This request needs a minimum role of Submit.

```
GET https://host:port/Automation/version/objects/PropertyDefinitions
```

Request

The body of the request must be empty.

Query Parameters	Filter Condition
serviceID	equal to the value
taskID	equal to the value
serviceTemplateID	equal to the value

A query parameter is a type of query string.

You can express a query parameter as follows:

```
?Query_parameter=version
```

For example:

```
?serviceID=16731
```

Response

The response body structure is as follows:

```
{
  "data": [ {...} ],
  "count" : count
}
```

The following table describes the objects specified as the `data` member.

Output	Resource Name	Number	Description
List of property definitions	PropertyDefinition	0..n	PropertyDefinition resource that matches the search condition

Return codes

The following table describes the HTTP status codes that can be returned in response to a request.

Status code	HTTP name	Description
200	OK	Success. A request has processed appropriately.

Status code	HTTP name	Description
401	Unauthorized	Authentication/authorization credentials not valid. Notify user that authentication is required to access a resource through the WWW-authenticate header. If the request which already contains the authorization header is being performed, show that the authentication credentials were refused.
412	Precondition failed	The request was not received in a certain order and has failed a precondition.
500	Server-side error	Processing error returned by the server.

Example code

Request with cURL command:

```
curl -v -H "Accept: application/json" -H "Content-Type: application/json" -H "Authorization: Bearer eyJhbxxx" -X GET https://host:port/Automation/v1/objects/PropertyDefinitions?serviceID=5151 > Output.json
```



Note: In this example, the output from the query, `PropertyDefinitions?serviceID=5151` is sent to a text file called `Output.json` in your current folder. You can view or modify this file as needed to update a property definition.

Request header:

```
GET /Automation/v1/objects/PropertyDefinitions?serviceID=5151 HTTP/1.1
Authorization: Bearer eyJhbxxx
User-Agent: curl/7.28.1
Host: host:port
Accept: application/json
Content-Type: application/json
```

Response header:

```

HTTP/1.1 200 OK
Date: Wed, 12 Feb 2014 12:53:03 GMT
Server: Cosminexus HTTP Server
WWW-Authenticate: HSSO 4aac2080983c3b3c3061b6acff946aa3726537db_V0300
Cache-Control: no-cache
Transfer-Encoding: chunked
Content-Type: application/json

```

Response body:

```

{
  "data": [ { ... } ],
}

```

Getting a property definition

HTTP request syntax (URI)

The following URI shows a list of property definitions. This request needs a minimum role of Submit.

```
GET https://host:port/Automation/version/objects/PropertyDefinitions/id
```

Request

The body of the request must be empty.

Response

The response body structure is as follows:

```

{
  "instanceID" : instance-id,
  "keyName" : "key-name",
  "displayName" : "display-name",
  "defaultValue" : "default-value",
  "type" : "type",
  "visibility" : "visibility",
  "scope" : "scope",
  "description" : "description",
  "mode" : "mode",
  "required" : {true|false},
  "maxLength" : max-length,
  "minLength" : min-length,
  "minValue" : min-value,
  "maxValue" : max-value,
  "pattern" : "pattern",
  "valueList" : "value-list",
}

```

```

"propertyGroupName" : "property-group-name",
"validationScript" : "validation-script",
"readOnly" : {true|false},
"hidden" : {true|false},
"reference" : {true|false},
"serviceTemplateID" : service-template-id
}

```

Return codes

The following table describes the HTTP status codes that can be returned in response to a request.

Status code	HTTP name	Description
200	OK	Success.
401	Unauthorized	No login privilege.
404	Not found.	Privilege is not valid or no resource exists.
412	Precondition failed	The server is not available.
500	Server-side error	Server processing error.

Example code

Request with cURL command:

```

curl -v -H "Accept: application/json" -H "Content-Type: application/json" -
H "Authorization: Bearer eyJhbxxx" -X
GET https://host:port/Automation/v1/objects/PropertyDefinitions/1459

```

Request header:

```

GET /Automation/v1/objects/PropertyDefinitions/1459 HTTP/1.1
Authorization: Bearer eyJhbxxx
User-Agent: curl/7.28.1
Host: host:port
Accept: application/json
Content-Type: application/json

```

Response header:

```

HTTP/1.1 200 OK
Date: Wed, 12 Feb 2014 13:03:38 GMT
Server: Cosminexus HTTP Server
WWW-Authenticate: HSSO 5e692433c9c62df865e7119cbd5eaa88e197de2_V0810
Cache-Control: no-cache

```

```
Transfer-Encoding: chunked
Content-Type: application/json
```

Response body:

```
{
  "instanceID" : 1459,
  "keyName" : "Oracle.primaryServerName",
  "displayName" : "?dna_property.Oracle.primaryServerName.displayName?",
  "defaultValue" : "",
  "type" : "string",
  "visibility" : "exec",
  "scope" : "local",
  "description" : "?dna_property.Oracle.primaryServerName.description?",
  "mode" : "in",
  "required" : true,
  "maxLength" : 255,
  "minLength" : 1,
  "pattern" : "^[0-9a-zA-Z\\.\\-]*$",
  "readOnly" : false,
  "hidden" : false
}
```

Getting a list of property definitions actions

HTTP request syntax (URI)

The following URI shows a list of actions for the PropertyDefinition resource. This request needs a minimum role of Submit.

```
GET https://host:port/Automation/version/objects/PropertyDefinitions/id/
actions
```

Request

The body of the request must be empty.

Response

The response structure is as follows:

```
{
  "data" : [],
  "count" : count}
```

Return codes

The following table describes the HTTP status codes that can be returned in response to a request.

Status code	HTTP name	Description
200	OK	Resource retrieved or deleted successfully.
401	Unauthorized	Authentication/authorization credentials not valid.
404	Not found	Privilege not valid or no resource exists.
412	Precondition Failed	Request conflicts with another request, or conflicts with the current state of the object.
500	Server-side Error	Server processing error.

Example code

Request with cURL command:

```
curl -v -H "Accept: application/json" -H "Content-Type: application/json" -H "Authorization: Bearer eyJhbxxx" -X GET https://host:port/Automation/v1/objects/PropertyDefinitions/1459/actions
```

Request header:

```
GET /Automation/v1/objects/PropertyDefinitions/1459/actions HTTP/1.1
Authorization: Bearer eyJhbxxx
User-Agent: curl/7.28.1
Host: host:port
Accept: application/json
Content-Type: application/json
```

Response header:

```
HTTP/1.1 200 OK
Date: Wed, 12 Feb 2014 13:04:54 GMT
Server: Cosminexus HTTP Server
WWW-Authenticate: HSSO 9895715f1e64cf16ffee1630d192820b3d6ac1b_v0300
Cache-Control: no-cache
Transfer-Encoding: chunked
Content-Type: application/json
```

Response body:

```
{
  "data" : []
}
```

Property values

This module covers the management functions available for the Property/Value resource:

Getting a list of property values

HTTP request syntax (URI)

The following URI shows a list of property values for a property definition of a service or task. This request needs a minimum role of Submit.

```
GET https://host:port/Automation/version/objects/PropertyValues
```

Request

The body of the request must be empty.

Query Parameters	Filter Condition
serviceID	equal to the value
scheduleID	equal to the value
taskID	equal to the value

A query parameter is a type of query string.

You can express a query parameter as follows:

```
?Query_parameter=version
```

For example:

```
?serviceID=16731
```



Note: To get property values for a service, a schedule, or a task (for example), you must specify the corresponding query parameters for `serviceID`, `scheduleID`, or `taskID`, respectively. Without these query parameters, only the service share properties are returned as a response.

Response

The response body structure is as follows:

```
{
  "data": [ {...} ],
  "count" : count
}
```

The following table describes the objects specified as the `data` member.

Output	Resource Name	Number	Description
List of property values	PropertyValue	0..n	PropertyValue resource that matches the search condition

Return codes

The following table describes the HTTP status codes that can be returned in response to a request.

Status code	HTTP name	Description
200	OK	Success. A request has processed appropriately.
401	Unauthorized	Authentication/authorization credentials are not valid. Notify user that authentication is required to access a resource through the WWW-authenticate header. If the request which already contains the authorization header is being performed, show that the authentication credentials were refused.
412	Precondition failed	The request was not received in a certain order and has failed a precondition.
500	Server-side error	Processing error returned by the server.

Example code

Request with cURL command:

```
curl -v -H "Accept: application/json" -H "Content-Type: application/json" -
H "Authorization: Bearer eyJhbxxx"
-X GET https://host:port/Automation/v1/objects/PropertyValues?
serviceID=3569
```

Request header:

```
GET /Automation/v1/objects/PropertyValues?serviceID=3569 HTTP/1.1
Authorization: Bearer eyJhbxxx
User-Agent: curl/7.36.0
Host: host:port
Accept: application/json
Content-Type: application/json
```

Response header:

```
HTTP/1.1 200 OK
Date: Wed, 12 Feb 2014 13:07:40 GMT
Server: Cosminexus HTTP Server
WWW-Authenticate: HSSO 79879316d8774b77e381de745fb21aa2e735793_V0300
Cache-Control: no-cache
Transfer-Encoding: chunked
Content-Type: application/json
```

Response body:

```
{
  "data" : [ {
    "instanceID" : 3564,
    "type" : "string",
    "keyName" : "common.targetHost",
    "value" : "172.17.9.36",
    "readOnly" : false,
    "hidden" : false,
    "serviceID" : 3569
  }, {
    "instanceID" : 3565,
    "type" : "string",
    "keyName" : "common.remoteCommand",
    "value" : "date",
    "readOnly" : false,
    "hidden" : false,
    "serviceID" : 3569
  }, {
    "instanceID" : 3568,
    "type" : "string",
    "keyName" : "common.remoteCommandParameter",
```

```

    "value" : "/t",
    "readOnly" : false,
    "hidden" : false,
    "serviceID" : 3569
  }, {
    "instanceID" : 3574,
    "type" : "string",
    "keyName" : "common.stdoutProperty",
    "value" : "",
    "readOnly" : false,
    "hidden" : false,
    "serviceID" : 3569
  } ],
  "count" : 4
}

```

Getting a property value

HTTP request syntax (URI)

The following URI allows you to select a property value. This request needs a minimum role of Submit.

```
GET https://host:port/Automation/version/objects/PropertyValues/id
```

Request

The body of the request must be empty.

Response

The response body structure is as follows:

```

{
  "instanceID" : instance-id,
  "type" : "type",
  "keyName" : "key-name",
  "value" : "value",
  "readOnly" : {true|false},
  "hidden" : {true|false},
  "serviceID" : service-id,
  "scheduleID" : schedule-id,
  "taskID" : task-id
}

```

Return codes

The following table describes the HTTP status codes that can be returned in response to a request.

Status code	HTTP name	Description
200	OK	Success.
401	Unauthorized	No login privilege.
404	Not found.	Privilege is or no resource exists.
412	Precondition failed	The server is not available.
500	Server-side error	Server processing error.

Example code

Request with cURL command:

```
curl -v -H "Accept: application/json" -H "Content-Type: application/json" -H "Authorization: Bearer eyJhbxxx" -X GET https://host:port/Automation/v1/objects/PropertyValues/3568
```

Request header:

```
GET /Automation/v1/objects/PropertyValues/3568 HTTP/1.1
Authorization: Bearer eyJhbxxx
User-Agent: curl/7.36.0
Host: host:port
Accept: application/json
Content-Type: application/json
```

Response header:

```
HTTP/1.1 200 OK
Date: Thu, 31 Jul 2014 07:33:41 GMT
Server: Cosminexus HTTP Server
Access-Control-Expose-Headers: WWW-Authenticate
WWW-Authenticate: HSSO
046a97637ba2051dd7e9f76d973fb9aee25dc27_vm011150_V0810
Access-Control-Allow-Origin: *
Access-Control-Allow-Methods: GET, POST, DELETE, PUT, HEAD, OPTIONS
Access-Control-Allow-Credentials: true
Cache-Control: no-cache
Transfer-Encoding: chunked
Content-Type: application/json
```

Response body:

```
{
  "instanceID" : 3568,
  "type" : "string",
```

```

"keyName" : "common.remoteCommandParameter",
"value" : "/t",
"readOnly" : false,
"hidden" : false,
"serviceID" : 3569
}

```

Editing a specified property value

HTTP request syntax (URI)



Note: After you have updated the properties through the following PUT method, you can then submit or POST the modified service (through the specified `serviceID`).

The following URI allows you to change a property value, after you have edited the property value through an output file. This request needs a minimum role of Modify.

```
PUT https://host:port/Automation/version/objects/PropertyValues/id
```

Request

The request body structure is as follows:

```

{
  "instanceID" : instance-id,
  "type" : "type",
  "keyName" : "key-name",
  "value" : "value",
  "readOnly" : {true|false},
  "hidden" : {true|false},
  "serviceID" : service-id,
  "scheduleID" : schedule-id,
  "taskID" : task-id
}

```

The following table describes the valid properties.

Resource Name	Element Name	Number
PropertyValue	value	1



Note: The value will not be updated if the `readOnly` attribute is set to true.

Response

The response body structure is shown as follows:

```
{
  "instanceID" : "instance-id",
  "type" : "type",
  "keyName" : "key-name",
  "value" : "value",
  "readOnly" : {true|false},
  "hidden" : {true|false},
  "serviceID" : service-id,
  "scheduleID" : schedule-id,
  "taskID" : task-id,
}
```

Return codes

The following table describes the HTTP status codes that can be returned in response to a request.

Status code	HTTP name	Description
200	OK	Success.
400	Bad request	Property value is not valid, or uneditable resource.
401	Unauthorized	No login privilege.
404	Not found	No privilege to get services or no resource exists.
403	Forbidden	The property value exists, but cannot grant privilege to update the value.
412	Precondition failed	The server is not available.
413	Request entity too large	The request size exceeds the maximum limit.
500	Server-side error	Server processing error.

Example code

Request with cURL command:

```
curl -v -H "Accept: application/json" -H "Content-Type: application/json" -H "Authorization: Bearer eyJhbxxx" -X PUT --data-binary @./InputParameters.json https://host:port/
```



```
Automation/v1/objects
/PropertyValues/3568
```

Request header:

```
PUT /Automation/v1/objects/PropertyValues/3568 HTTP/1.1
Authorization: Bearer eyJhbxxx
User-Agent: curl/7.36.0
Host: host:port
Accept: application/json
Content-Type: application/json
Content-Length: 191
```

Response header:

```
HTTP/1.1 200 OK
Date: Thu, 31 Jul 2014 07:36:23 GMT
Server: Cosminexus HTTP Server
Access-Control-Expose-Headers: WWW-Authenticate
WWW-Authenticate: HSSO
c64612f05d5742425bf69429a03de2bd1f120bd_vm011150_V0810
Access-Control-Allow-Origin: *
Access-Control-Allow-Methods: GET, POST, DELETE, PUT, HEAD, OPTIONS
Access-Control-Allow-Credentials: true
Cache-Control: no-cache
Transfer-Encoding: chunked
Content-Type: application/json
```

Response body:

```
{
  "instanceID" : 3568,
  "type" : "string",
  "keyName" : "common.remoteCommandParameter",
  "value" : "2014/07/31",
  "readOnly" : false,
  "hidden" : false,
  "serviceID" : 3569
}
```

Editing multiple instances of a property value

HTTP request syntax (URI)

- Shows a mass update of the property value to carry out a specific service.
- Updates multiple service share properties.

This request needs a minimum role of Modify.



Note: You must first edit the property value through an output file. After you have updated the properties through the following PUT method, you can then submit or POST the modified service (specified through the `serviceID`).

The following URI allows you to update multiple instances of the same property value as follows:

```
PUT https://host:port/Automation/version/objects/PropertyValues
```

Request

The request body structure is as follows:

```
{
  "data": [ {...} ],
  "count" : count
}
```

When specifying the `serviceID` as a query, the update about all the non-corresponding resources will be ignored.

Query Parameter	Filter Condition
<code>serviceID</code>	equal to the value

When you do not specify the `serviceID` as a query, only the shared properties can be updated. In addition, specifying the `serviceID` also allows you to update the `readOnly` and `hidden` attributes.

A query parameter is a type of query string. You can express a query parameter as follows:

```
?Query_parameter=version
```

For example:

```
?serviceID=16731
```

The following table describes the valid properties.

Resource Name	Element Name	Number
PropertyValue	<code>instanceID</code>	0..n
PropertyValue	<code>value</code>	0..n
PropertyValue	<code>readOnly</code>	0..n
PropertyValue	<code>hidden</code>	0..n

The value will not be updated if the `readOnly` attribute is set to true.

Response

The response body structure is as follows:

```
{
  "data ":[ {...} ],
  "count" : count
}
```

Return codes

The following table describes the HTTP status codes that can be returned in response to a request.

Status code	HTTP name	Description
200	OK	Success.
400	Bad request	Query parameter is not valid.
401	Unauthorized	No login privilege.
403	Forbidden	The property value exists, but cannot grant privilege to update the value.
404	Not found	No privilege to get services or no resource exists.
412	Precondition failed	The server is not available.
413	Request entity too large	The request size exceeds the maximum limit.
500	Server-side error	Server processing error.

Example code

Request with cURL command:

```
curl -v -H "Accept: application/json" -H "Content-Type: application/json" -H "Authorization: Bearer eyJhbxxx" -X PUT --data-binary @./InputParameters.json https://host:port/Automation/v1/objects/PropertyValues
```

Request header:

```
PUT /Automation/v1/objects/PropertyValues HTTP/1.1
Authorization: Bearer eyJhbxxx
```

```
User-Agent: curl/7.36.0
Host: host:port
Accept: application/json
Content-Type: application/json
Content-Length: 636
```

Response header:

```
HTTP/1.1 200 OK
Date: Thu, 31 Jul 2014 11:33:36 GMT
Server: Cosminexus HTTP Server
Access-Control-Expose-Headers: WWW-Authenticate
WWW-Authenticate: HSSO
43c226156052594024df497bce55e3e88af078_vm011150_V0810
Access-Control-Allow-Origin: *
Access-Control-Allow-Methods: GET, POST, DELETE, PUT, HEAD, OPTIONS
Access-Control-Allow-Credentials: true
Cache-Control: no-cache
Transfer-Encoding: chunked
Content-Type: application/json
```

Response body:

```
{
  "data" : [ {
    "instanceID" : 3564,
    "type" : "string",
    "keyName" : "common.targetHost",
    "value" : "172.17.9.36",
    "readOnly" : false,
    "hidden" : false,
    "serviceID" : 3569
  }, {
    "instanceID" : 3565,
    "type" : "string",
    "keyName" : "common.remoteCommand",
    "value" : "date",
    "readOnly" : false,
    "hidden" : false,
    "serviceID" : 3569
  }, {
    "instanceID" : 3568,
    "type" : "string",
    "keyName" : "common.remoteCommandParameter",
    "value" : "2014/08/01",
    "readOnly" : false,
    "hidden" : false,
    "serviceID" : 3569
  } ],
}
```

```
"count" : 3
}
```

Getting a list of property values actions

HTTP request syntax (URI)

The following URI shows a list of actions for the PropertyValue resource. This request needs a minimum role of Submit.

```
GET https://host:port/Automation/version/objects/PropertyValues/id/actions
```

Request

The body of the request must be empty.

Response

The response body structure is as follows:

```
{
  "data" : [ {
    "name" : "update",
    "url" : "https://host:port/Automation/version/objects/PropertyValues/
{id}",
    "method" : "PUT",
    "parameters" : []
  } ]
}
```

Return codes

The following table describes the HTTP status codes that can be returned in response to a request.

Status code	HTTP name	Description
200	OK	Success.
401	Unauthorized	No login privilege.
404	Not found	Privilege is not valid or no resource exists.
412	Precondition failed	The server is not available.
500	Server-side error	Server processing error.

Example code

Request with cURL command:

```
curl -v -H "Accept: application/json" -H "Content-Type: application/json" -H "Authorization: Bearer eyJhbGxxxx" -X GET https://host:port/Automation/v1/objects/PropertyValues/3568/actions
```

Request header:

```
GET /Automation/v1/objects/PropertyValues/3568/actions HTTP/1.1
Authorization: Bearer eyJhbGxxxx
User-Agent: curl/7.36.0
Host: host:port
Accept: application/json
Content-Type: application/json
```

Response header:

```
HTTP/1.1 200 OK
Date: Thu, 31 Jul 2014 07:37:19 GMT
Server: Cosminexus HTTP Server
Access-Control-Expose-Headers: WWW-Authenticate
WWW-Authenticate: HSSO
7cb59ee52d520de21e6e93e9630feel707dfca5_vm011150_V0810
Access-Control-Allow-Origin: *
Access-Control-Allow-Methods: GET, POST, DELETE, PUT, HEAD, OPTIONS
Access-Control-Allow-Credentials: true
Cache-Control: no-cache
Transfer-Encoding: chunked
Content-Type: application/json
```

Response body:

```
{
  "data" : [ {
    "name" : "update",
    "href" : "https://host:port/Automation/v1/objects/PropertyValues/3568",
    "method" : "PUT",
    "parameters" : []
  } ],
  "count" : 1
}
```

Service groups

The service group or resource group consists of multiple services that combine automation tasks and are also used to control access to product features. By assigning service groups to user groups, you can also allow access to functions in Hitachi Ops Center Automator. This module covers the management functions available for the ServiceGroup resource:

Getting a list of service groups

HTTP request syntax (URI)

The following URI shows a list of service groups. This request needs a minimum role of Submit.

```
GET https://host:port/Automation/version/objects/ServiceGroups
```

Request

The body of the request must be empty.

Query Parameters	Filter Condition
userGroupID	equal to the value
role	(optional)

A query parameter is a type of query string.

You can express a query parameter as follows:

```
?Query_parameter=version
```

For example:

```
?userGroupID=16731
```

Response

The response body structure is as follows:

```
{
  "data": [ { ... } ],
  "count" : count
}
```

The following table describes the objects specified as the `data` member.

Output	Resource Name	Number	Description
List of service groups	ServiceGroup	0..n	ServiceGroup resource that matches the search condition

Return codes

The following table describes the HTTP status codes that can be returned in response to a request.

Status code	HTTP name	Description
200	OK	Success.
400	Bad request	Query parameter is not valid.
401	Unauthorized	No login privilege.
412	Precondition failed	The server is not available.
500	Server-side error	Server processing error.

Example code

Request with cURL command:

```
curl -v -H "Accept: application/json" -H "Authorization: Bearer eyJhbxxx" -X GET https://host:port/Automation/v1/objects/ServiceGroups
```

Request header:

```
GET /Automation/v1/objects/ServiceGroups HTTP/1.1
Authorization: Bearer eyJhbxxx
User-Agent: curl/7.36.0
Host: host:port
Accept: application/json
```

Response header:

```
HTTP/1.1 200 OK
Date: Wed, 30 Jul 2014 10:07:57 GMT
Server: Cosminexus HTTP Server
Access-Control-Expose-Headers: WWW-Authenticate
WWW-Authenticate: HSSO
f84cf6e6e111f61c0922efb7fd29f748893b2b_vm011150_V0810
Access-Control-Allow-Origin: *
Access-Control-Allow-Methods: GET, POST, DELETE, PUT, HEAD, OPTIONS
```



```
Access-Control-Allow-Credentials: true
Cache-Control: no-cache
Transfer-Encoding: chunked
Content-Type: application/json
```

Response body:

```
{
  "data" : [ {
    "instanceID" : 3,
    "objectID" : "Automator_RG_DEFAULT",
    "name" : "Default Service Group",
    "description" : "default service group"
  }, {
    "instanceID" : 2,
    "objectID" : "Automator_RG_ALL",
    "name" : "All Service Groups",
    "description" : "default service groups which contains all services"
  }, {
    "instanceID" : 2241,
    "objectID" : "RG_14067127004018",
    "name" : "test_Automator_SG_1",
    "description" : "test_Automator_SG_1"
  } ],
  "count" : 3
}
```

Creating a service group

HTTP request syntax (URI)



Note: After you create a service group, you can assign one or more user groups to this resource group.

The following URI allows you to create a service group. This action allows you to create a name and a description for the service group. The minimum role required is Admin.

```
POST https://host:port/Automation/version/objects/ServiceGroups
```

Request

The request body structure is as follows:

```
{
  "instanceID" : instance-id,
  "objectID" : "object-id",
  "name" : "name",
  "description" : "description"
}
```

The following table describes the valid properties.

Resource Name	Element Name	Number
ServiceGroup	Name	1
ServiceGroup	Description	1

Response

The response body structure is as follows:

```
{
  "instanceID" : instance-id,
  "objectID" : "object-id",
  "name" : "name",
  "description" : "description"
}
```

Return codes

The following table describes the HTTP status codes that can be returned in response to a request.

Status code	HTTP name	Description
201	OK	Success.
400	Bad request	Query parameter is not valid, or the specified service group already exists.
401	Unauthorized	No login privilege.
403	Forbidden	No privilege to create service groups.
412	Precondition failed	The server is not available.
413	Request entity too large	The request size exceeds the maximum limit.
500	Server-side error	Server processing error.

Example code

Request with cURL command:

```
curl -v -H "Accept: application/json" -H "Content-Type: application/json" -H "Authorization: Bearer eyJhbGxxxx" -X POST --data-binary @./InputParameters.json https://host:port/
```

```
Automation/v1
/objects/ServiceGroups
```

Request header:

```
POST /Automation/v1/objects/ServiceGroups HTTP/1.1
Authorization: Bearer eyJhbxxx
User-Agent: curl/7.36.0
Host: host:port
Accept: application/json
Content-Type: application/json
Content-Length: 119
```

Response header:

```
HTTP/1.1 201 Created
Date: Wed, 30 Jul 2014 11:01:28 GMT
Server: Cosminexus HTTP Server
Access-Control-Expose-Headers: WWW-Authenticate
WWW-Authenticate: HSSO 6448c27b01c9a6b256133e85a298288046e17_vm011150_V0810
Access-Control-Allow-Origin: *
Location: https://10.197.193.245:22016/Automation/v1/objects/
ServiceGroups/2255
Access-Control-Allow-Methods: GET, POST, DELETE, PUT, HEAD, OPTIONS
Access-Control-Allow-Credentials: true
Cache-Control: no-cache
Transfer-Encoding: chunked
Content-Type: application/json
```

Response body:

```
{
  "instanceID" : 2255,
  "objectID" : "RG_14067180885219",
  "name" : "test_Automator_SG_2",
  "description" : "test_Automator_SG_2"
}
```

Selecting a service group

HTTP request syntax (URI)

The following URI allows you to identify a service group and obtain its detailed information. This request needs a minimum role of Submit.

```
GET https://host:port/Automation/version/objects/ServiceGroups/id
```

Request

The body of the request must be empty.

Response

The response body structure is as follows:

```
{
  "instanceID" : instance-id,
  "objectID" : "object-id",
  "name" : "name",
  "description" : "description"
}
```

Return codes

The following table describes the HTTP status codes that can be returned in response to a request.

Status code	HTTP name	Description
200	OK	Success.
401	Unauthorized	No login privilege.
404	Not found.	Privilege is not valid or no resource exists.
412	Precondition failed	The server is not available.
500	Server-side error	Server processing error.

Example code

Request with cURL command:

```
curl -v -H "Accept: application/json" -H "Authorization: Bearer eyJhbxxx" -X GET https://host:port/Automation/v1/objects/ServiceGroups/2255
```

Request header:

```
GET /Automation/v1/objects/ServiceGroups/2255 HTTP/1.1
Authorization: Bearer eyJhbxxx
User-Agent: curl/7.36.0
Host: host:port
Accept: application/json
```

Response header:

```
HTTP/1.1 200 OK
Date: Wed, 30 Jul 2014 11:02:50 GMT
```

```

Server: Cosminexus HTTP Server
Access-Control-Expose-Headers: WWW-Authenticate
WWW-Authenticate: HSSO
f4683663f0355ed551d6f262eacbb6914e419a_vm011150_V0810
Access-Control-Allow-Origin: *
Access-Control-Allow-Methods: GET, POST, DELETE, PUT, HEAD, OPTIONS
Access-Control-Allow-Credentials: true
Cache-Control: no-cache
Transfer-Encoding: chunked
Content-Type: application/json

```

Response body:

```

{
  "instanceID" : 2255,
  "objectID" : "RG_14067180885219",
  "name" : "test_Automator_SG_2",
  "description" : "test_Automator_SG_2"
}

```

Editing a service group

HTTP request syntax (URI)

The following URI allows you to modify the name and description of a service group. The minimum role required to perform this function is Admin.

```
PUT https://host:port/Automation/version/objects/ServiceGroups/id
```

Request

The request body structure is as follows:

```

{
  "instanceID" : instance-id,
  "objectID" : "object-id",
  "name" : "name",
  "description" : "description"
}

```

The following table describes the valid properties.

Resource Name	Element Name	Number
ServiceGroup	Name	1
ServiceGroup	Description	1

Response

The response body structure is as follows:

```
{
  "instanceID" : instance-id,
  "objectID" : "object-id",
  "name" : "name",
  "description" : "description",
  "state" : "state",
  "status" : "status",
  "affectedResources" : [ {...} ],
  "result" : [ {...} ],
  "resultType" : "result-type"
}
```

The following table describes the objects specified as the `affectedResources` member.

Output	Resource Name	Number	Description
Link to affected service group	String	1	The link to the updated ServiceGroup resource.

Return codes

The following table describes the HTTP status codes that can be returned in response to a request.

Status code	HTTP name	Description
200	OK	Resource retrieved or deleted successfully.
400	Bad request	Argument is not valid or the existing service group is specified.
401	Unauthorized	Authentication/authorization credentials are not valid.
403	Forbidden	No privilege to change service groups.
404	Not found	No privilege to get service groups or no resource exists.
412	Precondition failed	Server is not available.
413	Request entity too large	The request size exceeds the maximum limit.

Status code	HTTP name	Description
500	Server-side error	Server processing error.

Example code

Request with cURL command:

```
curl -v -H "Accept: application/json" -H "Content-Type: application/json" -H "Authorization: Bearer eyJhbxxx" -X PUT --data-binary @./InputParameters.json https://host:port/Automation/v1/objects/ServiceGroups/2255
```

Request header:

```
PUT /Automation/v1/objects/ServiceGroups/2255 HTTP/1.1
Authorization: Bearer eyJhbxxx
User-Agent: curl/7.36.0
Host: host:port
Accept: application/json
Content-Type: application/json
Content-Length: 131
```

Response header:

```
HTTP/1.1 200 OK
Date: Wed, 30 Jul 2014 11:07:12 GMT
Server: Cosminexus HTTP Server
Access-Control-Expose-Headers: WWW-Authenticate
WWW-Authenticate: HSSO
d740eb816ee220d864326326d2316957e1ed68e_vm011150_V0810
Access-Control-Allow-Origin: *
Access-Control-Allow-Methods: GET, POST, DELETE, PUT, HEAD, OPTIONS
Access-Control-Allow-Credentials: true
Cache-Control: no-cache
Transfer-Encoding: chunked
Content-Type: application/json
```

Response body:

```
{
  "instanceID" : 2255,
  "objectID" : "RG_14067180885219",
  "name" : "test_Automator_SG_3",
  "description" : "test_Automator_SG_3"
}
```

Deleting a service group

HTTP request syntax (URI)

The following URI allows you to delete a service group. The minimum role required to perform this function is Admin.

```
DELETE https://host:port/Automation/version/objects/ServiceGroups/id
```

Request

The body of the request must be empty.

Response

The response structure is as follows:

None

Return codes

The following table describes the HTTP status codes that can be returned in response to a request.

Status code	HTTP name	Description
204	No content	Request was successful, but if the response to return does not exist, return this code instead of 200.
401	Unauthorized	No login privilege.
403	Forbidden	No privilege to delete service groups.
409	Conflict	A service, task history, or connection destination information assigned to the specified resource group exists,
412	Precondition failed	The server is not available.
500	Server-side error	Server processing error.

Example code

Request with cURL command:

```
curl -v -H "Accept: application/json" -H "Content-Type: application/json" -H "Authorization: Bearer eyJhbGxxxx" -X DELETE https://host:port/Automation/v1/objects/ServiceGroups/2255
```


Request header:

```
DELETE /Automation/v1/objects/ServiceGroups/2255 HTTP/1.1
Authorization: Bearer eyJhbxxx
User-Agent: curl/7.36.0
Host: host:port
Accept: application/json
Content-Type: application/json
```

Response header:

```
HTTP/1.1 204 No Content
Date: Wed, 30 Jul 2014 11:35:09 GMT
Server: Cosminexus HTTP Server
Access-Control-Expose-Headers: WWW-Authenticate
WWW-Authenticate: HSSO
4fd57e42414fe1c4e73a85a7c05c7c8ba32bca8d_vm011150_V0810
Access-Control-Allow-Origin: *
Access-Control-Allow-Methods: GET, POST, DELETE, PUT, HEAD, OPTIONS
Access-Control-Allow-Credentials: true
Cache-Control: no-cache
Content-Length: 0
Content-Type: application/json
```

Getting a list of service group actions

HTTP request syntax (URI)

The following URI shows a list of actions for the ServiceGroup resource. This request needs a minimum role of Submit.

```
GET https://host:port/Automation/version/objects/ServiceGroups/id/actions
```

Request

The body of the request must be empty.

Response

The response body structure is as follows:

```
{
  "data" : [ {
    "name" : "update",
    "url" : "https://host:port/Automation/version/objects/ServiceGroups/
{id}",
    "method" : "PUT",
    "parameters" : []
  }, {
    "name" : "delete",
```

```

    "url" : "https://host:port/Automation/version/objects/ServiceGroups/
{id}",
    "method" : "DELETE",
    "parameters" : []
  }, {
    "name" : "assign",
    "url" : "https://host:port/Automation/version/objects/ServiceGroups/
{id}/actions/assign/invoke",
    "method" : "POST",
    "parameters" : []
  }, {
    "name" : "unassign",
    "url" : "https://host:port/Automation/version/objects/ServiceGroups/
{id}/actions/unassign/invoke",
    "method" : "POST",
    "parameters" : []
  } ],
  "count" : 4
}

```

Return codes

The following table describes the HTTP status codes that can be returned in response to a request.

Status code	HTTP name	Description
200	OK	Success.
401	Unauthorized	No login privilege.
404	Not found	Privilege is not valid or no resource exists.
412	Precondition failed	The server is not available.
500	Server-side error	Server processing error.

Example code

Request with cURL command:

```
curl -v -H "Accept: application/json" -H "Authorization: Bearer eyJhbxxx" -X GET https://host:port/Automation/v1/objects/ServiceGroups/2255/actions
```

Request header:

```
GET /Automation/v1/objects/ServiceGroups/2255/actions HTTP/1.1
Authorization: Bearer eyJhbxxx
User-Agent: curl/7.36.0
```

```
Host: host:port
Accept: application/json
```

Response header:

```
HTTP/1.1 200 OK
Date: Wed, 30 Jul 2014 11:09:09 GMT
Server: Cosminexus HTTP Server
Access-Control-Expose-Headers: WWW-Authenticate
WWW-Authenticate: HSSO
756a954147ad3894c86c69c6137dd48c758ca2f_vm011150_V0810
Access-Control-Allow-Origin: *
Access-Control-Allow-Methods: GET, POST, DELETE, PUT, HEAD, OPTIONS
Access-Control-Allow-Credentials: true
Cache-Control: no-cache
Transfer-Encoding: chunked
Content-Type: application/json
```

Response body:

```
{
  "data" : [ {
    "name" : "update",
    "href" : "https://host:port/Automation/v1/objects/ServiceGroups/2255",
    "method" : "PUT",
    "parameters" : []
  }, {
    "name" : "delete",
    "href" : "https://host:port/Automation/v1/objects/ServiceGroups/2255",
    "method" : "DELETE",
    "parameters" : []
  }, {
    "name" : "assign",
    "href" : "https://host:port/Automation/v1/objects/ServiceGroups/2255/
actions/assign/invoke",
    "method" : "POST",
    "parameters" : []
  }, {
    "name" : "unassign",
    "href" : "https://host:port/Automation/v1/objects/ServiceGroups/2255/
actions/unassign/invoke",
    "method" : "POST",
    "parameters" : []
  } ],
  "count" : 4
}
```

Preparing to assign a service group to a user group with a role

HTTP request syntax (URI)

The following URI is the initial step to assign a service group to a user group with a role. For example, you can assign a group of services (such as provisioning the storage for an Oracle ASM server or an Exchange 2010 server) to an entire user group and then assign a role level (such as Modify or Submit) to that group. The minimum roles required to perform this function are Admin and UserMgmt.

```
GET https://host:port/Automation/version/objects/ServiceGroups/id/actions/assign
```

Request

The body of the request must be empty.

Response

The response body structure is as follows:

```
{
  "name" : "assign",
  "url" : " https://host:port/Automation/version/objects/ServiceGroups/id/actions/assign/invoke",
  "method" : "POST",
  "parameters" : [ {...} ]
}
```

The following table describes the objects specified as the "parameters" member.

Output	Resource Name	Number	Description
User group	userGroup	1	User group information



Note: You must assign a service group to a user group to complete this action.

Return codes

The following table describes the HTTP status codes that can be returned in response to a request.

Status code	HTTP name	Description
200	OK	Success.
401	Unauthorized	No login privilege.

Status code	HTTP name	Description
404	Not found	No privilege to assign service groups or no resource exists
412	Precondition failed	The server is not available.
500	Server-side error	Server processing error.

Example code

Request with cURL command:

```
curl -v -H "Accept: application/json" -H "Authorization: Bearer eyJhbxxx" -X GET https://host:port/Automation/v1/objects/ServiceGroups/2255/actions/assign
```

Request header:

```
GET /Automation/v1/objects/ServiceGroups/2255/actions/assign HTTP/1.1
Authorization: Bearer eyJhbxxx
User-Agent: curl/7.36.0
Host: host:port
Accept: application/json
```

Response header:

```
HTTP/1.1 200 OK
Date: Wed, 30 Jul 2014 11:11:08 GMT
Server: Cosminexus HTTP Server
Access-Control-Expose-Headers: WWW-Authenticate
WWW-Authenticate: HSSO 789ea774ccaa5e78fd063464celb6123277a_vm011150_V0810
Access-Control-Allow-Origin: *
Access-Control-Allow-Methods: GET, POST, DELETE, PUT, HEAD, OPTIONS
Access-Control-Allow-Credentials: true
Cache-Control: no-cache
Transfer-Encoding: chunked
Content-Type: application/json
```

Response body:

```
{
  "name" : "assign",
  "href" : "https://host:port/Automation/v1/objects/ServiceGroups/2255/actions/assign/invoke",
  "method" : "POST",
  "parameters" : [ {
    "name" : "",
```

```

    "distinguishedName" : "",
    "role" : {
      "name" : ""
    }
  } ]
}

```

Assigning a service group to a user group

HTTP request syntax (URI)

The following URI allows you to confirm the assignment of a service group to a user group. The minimum roles required to perform this function is Admin and UserMgmt.

```
POST https://host:port/Automation/version/objects/ServiceGroups/id/actions/assign/invoke
```

Request

The request body structure is as follows:

```

{
  "name" : "assign",
  "url" : " https://host:port/Automation/version/objects/ServiceGroups/{id}/actions/assign/invoke",
  "method" : "POST",
  "parameters" : [ {...} ]
}

```

The following table describes the objects specified as the `parameters` member.

Output	Resource Name	Number	Description
parameters	userGroup	1	User group information

The following table describes the valid properties for an internal group.

Resource Name	Element Name	Number	Description
userGroup	name	1	User group name
userGroup	role name	1	Role information (Admin/Modify/Submit/Develop)

The following table describes the valid properties for an external authenticator integration.

Resource Name	Element Name	Number	Description
userGroup	distinguishedName	1	distinguishedName
userGroup	role name	1	Role information (Admin/ Modify/ Submit/Develop)



Note: Priority is given to an external authenticator integration when both are specified.

Response

The response body structure is as follows:

```
{
  "instanceID" : instance-id,
  "created" : "created-date-and-time",
  "updated" : "updated-date-and-time",
  "completed" : "completed-date-and-time",
  "state" : "state",
  "status" : "status",
  "affectedResources" : [ {...} ],
  "result" : [ {...} ],
  "resultType" : "result-type"
}
```

The following table describes the objects specified as the `affectedResources` member.

Output	Resource Name	Number	Description
link to ServiceGroup	String	1	The link to the ServiceGroup resource

Return codes

The following table describes the HTTP status codes that can be returned in response to a request.

Status code	HTTP name	Description
200	OK	Success
400	Bad request	Argument is not valid.
401	Unauthorized	No login privilege.

Status code	HTTP name	Description
404	Not found	No privilege to assign service groups or no resource exists.
412	Precondition failed	The server is not available.
413	Request entity too large	The request size exceeds the maximum limit.
500	Server-side error	Server processing error.

Example code

Request with cURL command:

```
curl -v -H "Accept: application/json" -H "Content-Type: application/json" -H "Authorization: Bearer eyJhbxxx" -X POST --data-binary @./InputParameters.json https://host:port/Automation/v1/objects/ServiceGroups/2255/actions/assign/invoke
```

Request header:

```
POST /Automation/v1/objects/ServiceGroups/2255/actions/assign/invoke
HTTP/1.1
Authorization: Bearer eyJhbxxx
User-Agent: curl/7.36.0
Host: host:port
Accept: application/json
Content-Type: application/json
Content-Length: 245
```

Response header:

```
HTTP/1.1 200 OK
Date: Wed, 30 Jul 2014 11:16:06 GMT
Server: Cosminexus HTTP Server
Access-Control-Expose-Headers: WWW-Authenticate
WWW-Authenticate: HSSO
f4d3d3f76ae3bfb5f27344b8c8faa25a0bac6e7_vm011150_V0810
Access-Control-Allow-Origin: *
Access-Control-Allow-Methods: GET, POST, DELETE, PUT, HEAD, OPTIONS
Access-Control-Allow-Credentials: true
Cache-Control: no-cache
Transfer-Encoding: chunked
Content-Type: application/json
```


Response body:

```
{
  "instanceID" : "801f4a19-e808-44bf-aa06-8ebc3797c242",
  "created" : "2014-07-30T20:16:06.645+09:00",
  "updated" : "2014-07-30T20:16:06.645+09:00",
  "completed" : "2014-07-30T20:16:06.645+09:00",
  "state" : "success",
  "affectedResource" : [ "https://host:port/Automation/v1/objects/ServiceGroups/2255" ],
  "result" : []
}
```

Preparing to unassign a service group

HTTP request syntax (URI)

The following URI is the initial step to unassign a user group. The minimum roles required to perform this function is Admin and UserMgmt.

```
GET https://host:port/Automation/version/objects/ServiceGroups/id/actions/unassign
```

Request

The body of the request must be empty.

Response

The response body structure is as follows:

```
{
  "name" : "unassign",
  "url" : " https://host:port/Automation/version/objects/ServiceGroups/id/actions/unassign/invoke",
  "method" : "POST",
  "parameters" : [ {...} ]
}
```

The following table describes the objects specified as the `parameters` member.

Output	Resource Name	Number	Description
userGroup	userGroup	1	User group information



Note: To complete this action, you must unassign the service group.

Return codes

The following table describes the HTTP status codes that can be returned in response to a request.

Status code	HTTP name	Description
200	OK	Success.
401	Unauthorized	No login privilege.
404	Not found	No privilege to unassign service groups or no resource exists.
412	Precondition failed	The server is not available.
500	Server-side error	Server processing error.

Example code

Request with cURL command:

```
curl -v -H "Accept: application/json" -H "Authorization: Bearer eyJhbxxx" -X GET https://host:port/Automation/v1/objects/ServiceGroups/2255/actions/unassign
```

Request header:

```
GET /Automation/v1/objects/ServiceGroups/2255/actions/unassign HTTP/1.1
Authorization: Bearer eyJhbxxx
User-Agent: curl/7.36.0
Host: host:port
Accept: application/json
```

Response header:

```
HTTP/1.1 200 OK
Date: Wed, 30 Jul 2014 11:31:43 GMT
Server: Cosminexus HTTP Server
Access-Control-Expose-Headers: WWW-Authenticate
WWW-Authenticate: HSSO
68868ce6d3177466f38d46ec365ac6edf1985d_vm011150_V0810
Access-Control-Allow-Origin: *
Access-Control-Allow-Methods: GET, POST, DELETE, PUT, HEAD, OPTIONS
Access-Control-Allow-Credentials: true
Cache-Control: no-cache
Transfer-Encoding: chunked
Content-Type: application/json
```

Response body:

```
{
  "name" : "unassign",
  "href" : "https://host:port/Automation/v1/objects/ServiceGroups/2255/
actions/unassign/invoke",
  "method" : "POST",
  "parameters" : [ {
    "name" : "",
    "distinguishedName" : ""
  } ]
}
```

Unassigning a service group

HTTP request syntax (URI)

The following URI allows you to confirm the unassignment of a service group to a user group. The minimum roles required to perform this function is Admin and UserMgmt.

```
POST https://host:port/Automation/version/objects/ServiceGroups/id/actions/
unassign/invoke
```

Request

The request body structure is as follows:

```
{
  "name" : "unassign",
  "url" : " https://host:port/Automation/version/objects/ServiceGroups/
{id}/actions/unassign/invoke",
  "method" : "POST",
  "parameters" : [ {...} ]
}
```

The following table describes the objects specified as the `parameters` member.

Output	Resource Name	Number	Description
userGroup	userGroup	1	User group information

The following table describes the valid properties for an internal group.

Resource Name	Element Name	Number	Description
userGroup	name	1	User group name

The following table describes the valid properties for an external authenticator integration.

Resource Name	Element Name	Number	Description
userGroup	distinguishedName	1	distinguishedName



Note: Priority is given to an external authenticator integration when both are specified.

Response

The response body structure is as follows:

```
{
  "instanceID" : instance-id,
  "created" : "created-date-and-time",
  "updated" : "updated-date-and-time",
  "completed" : "completed-date-and-time",
  "state" : "state",
  "affectedResources" : [ {...} ],
  "result" : [ {...} ],
  "resultType" : "result-type"
}
```

The following table describes the objects specified as the `affectedResources` member.

Output	Resource Name	Number	Description
Link to ServiceGroup	String	1	The link to the updated Service Group resource.

Return codes

The following table describes the HTTP status codes that can be returned in response to a request.

Status code	HTTP name	Description
200	OK	Success
400	Bad request	Argument is not valid.
401	Unauthorized	No login privilege.

Status code	HTTP name	Description
404	Not found	No privilege to unassign service groups or no resource exists.
412	Precondition failed	The server is not available.
413	Request entity too large	The request size exceeds the maximum limit.
500	Server-side error	Server processing error.

Example code

Request with cURL command:

```
curl -v -H "Accept: application/json" -H "Content-Type: application/json" -H "Authorization: Bearer eyJhbxxx" -X POST --data-binary @./InputParameters.json https://host:port/Automation/v1/objects/ServiceGroups/2255/actions/unassign/invoke
```

Request header:

```
POST /Automation/v1/objects/ServiceGroups/2255/actions/unassign/invoke
HTTP/1.1
Authorization: Bearer eyJhbxxx
User-Agent: curl/7.36.0
Host: host:port
Accept: application/json
Content-Type: application/json
Content-Length: 225
```

Response header:

```
HTTP/1.1 200 OK
Date: Wed, 30 Jul 2014 11:33:40 GMT
Server: Cosminexus HTTP Server
Access-Control-Expose-Headers: WWW-Authenticate
WWW-Authenticate: HSSO
12a2921f321c8926facf3be6cf7c6e92d6ddce0_vm011150_V0810
Access-Control-Allow-Origin: *
Access-Control-Allow-Methods: GET, POST, DELETE, PUT, HEAD, OPTIONS
Access-Control-Allow-Credentials: true
Cache-Control: no-cache
Transfer-Encoding: chunked
Content-Type: application/json
```

Response body:

```
{
  "instanceID" : "b59d9976-a571-4cb5-8c52-2f84c59a06c1",
  "created" : "2014-07-30T20:33:41.305+09:00",
  "updated" : "2014-07-30T20:33:41.305+09:00",
  "completed" : "2014-07-30T20:33:41.305+09:00",
  "state" : "success",
  "affectedResource" : [ "https://1host:port/Automation/v1/objects/ServiceGroups/2255" ],
  "result" : []
}
```

Service template

Service templates are preconfigured templates that are customized to your specific environment and processes creating services that automate complex tasks such as resource provisioning.

Getting a list of service templates

HTTP request syntax (URI)

The following URI allows you to obtain a list of service templates. You can obtain the `instanceID` of a service template to perform a supported service template sequence (such as "deleting a service template"). This request needs a minimum role of Modify.

```
GET https://host:port/Automation/version/objects/ServiceTemplates
```

Request

The body of the request must be empty.

Query Parameters	Filter Condition
tags	include all the values or not (can be specified multiple times by comma delimited string)
usingServiceTemplateID	equal to the value
vendorID	equal to the value (Case-insensitive)
keyName	equal to the value (Case-insensitive)

Query Parameters	Filter Condition
version	equal to the value (Case-insensitive)

A query parameter is a type of query string. You can express a query parameter as follows:

```
?Query_parameter=value
```

For example:

```
?usingServiceTemplateID=16731
```

Response

The response body structure is as follows:

```
{
  "data": [ {...} ],
  "count" : count}
```

The following table describes the objects specified as the `data` member.

Output	Resource Name	Number	Description
List of service templates	ServiceTemplate	0..n	ServiceTemplate resource that matches the search condition

Return codes

The following table lists the HTTP status codes that can be returned in response to a request.

Status code	HTTP name	Description
200	OK	Success.
400	Bad request	Query parameter is not valid.
401	Unauthorized	No login privilege.
403	Forbidden	No privilege to get service templates.
412	Precondition failed	The server is not running.

Status code	HTTP name	Description
500	Server-side error	Server processing error.

Example code

Request with cURL command:

```
curl -v -H "Accept: application/json" -H "Authorization: Bearer eyJhbxxxx" -X GET https://host:port/Automation/v1/objects/ServiceTemplates
```

Request header:

```
GET /Automation/v1/objects/ServiceTemplates HTTP/1.1
Authorization: Bearer eyJhbxxxx
User-Agent: curl/7.36.0
Host: host:port
Accept: application/json
```

Response header:

```
HTTP/1.1 200 OK
Date: Thu, 31 Jul 2015 05:55:15 GMT
Server: Cosminexus HTTP Server
Access-Control-Expose-Headers: WWW-Authenticate
WWW-Authenticate: HSSO
34dfb124a5fcef089f853d1391341dfbee4cb_vm011150_V0810
Access-Control-Allow-Origin: *
Access-Control-Allow-Methods: GET, POST, DELETE, PUT, HEAD, OPTIONS
Access-Control-Allow-Credentials: true
Cache-Control: no-cache
Transfer-Encoding: chunked
Content-Type: application/json
```

Response body:

```
{
  "data" : [ {
    "instanceID" : 560,
    "keyName" : "remoteCommandExe",
    "displayName" : "Execute Remote Command",
    "iconURL" : "https://host:port/Automation/icon/services/com.hitachi.software.dna.cts/remoteCommandExe/01.20.00",
    "vendorID" : "com.hitachi.software.dna.cts",
    "version" : "01.20.00",
    "vendorName" : "Hitachi Vantara LLC",
    "tags" : "Execute Script,Linux,Windows",
    "createTime" : "2015-07-29T15:27:02.000+09:00",
    "modifyTime" : "2015-07-29T15:27:02.000+09:00",
```



```

    "description" : "Executes a command on the remote execution target
server.",
    "releaseState" : "release",
    "latest" : true,
    "supportedScheduleType" : "immediate,schedule,recurrence",
    "supportedActionType" : "",
    "needVUP" : false,
    "componentOutdated" : false,
    "usedServices" : 0,
    "usedTemplates" : 0
  }, {
    "instanceID" : 1116,
    "keyName" : "SP_GenericApplication",
    "displayName" : "Allocate Volumes for Generic Application",
    "iconURL" : "https://host:port/Automation/services/custom/
0000000000001116/SP_GenericApplication_overview.png",
    "supportedScheduleType" : "immediate,schedule",
    "supportedActionType" : "",
    "needVUP" : false,
    "componentOutdated" : false,
    "usedServices" : 0,
    "usedTemplates" : 0
  } ],
  "count" : 2
}

```

Selecting a service template

HTTP request syntax (URI)

The following URI allows you to identify a service template and obtain its detailed information so that you can edit an object service template. This request needs a minimum role of Modify.

```
GET https://host:port/Automation/version/objects/ServiceTemplates/id
```

Request

None

Response

The response body structure is as follows:

```

{
  "instanceID" : instance-id,
  "keyName" : "key-name",
  "displayName" : "display-name",
  "iconURL" : "icon-URL",
  "vendorID" : "vendor-ID",
  "version" : " version ",
  "vendorName" : "vendor-name",

```

```

"tags" : "tag",
"createTime" : "created-date-and-time",
"modifyTime" : "updated-date-and-time",
"description" : "description",
"releaseState" : "release-state",
"latest" : {true|false},
"imageUrl" : "imageUrl",
"supportedScheduleType" : "supported-schedule-type",
"supportedActionType" : "supported-action-type",
"needVUP" : {true|false},
"componentOutdated" : {true|false},
"usedServices" : used-services,
"usedTemplates" : used-templates,
"disableFeatures" : "disable-features"
}

```

Return codes

The following table describes the HTTP status codes that can be returned in response to a request.

Status code	HTTP name	Description
200	OK	Success.
401	Unauthorized	No login privilege.
403	Forbidden	No privilege to get service templates.
404	Not found.	Privilege is not valid or no resource exists.
412	Precondition failed	The server is not available.
500	Server-side error	Server processing error.

Example code

Request with cURL command:

```

curl -v -H "Accept: application/json" -H "Authorization: Bearer eyJhbxxx" -X GET https://host:port/Automation/v1/objects/ServiceTemplates/1116

```

Request header:

```

GET /Automation/v1/objects/Services/5185 HTTP/1.1
Authorization: Bearer eyJhbxxx
User-Agent: curl/7.36.0
Host: host:port
Accept: application/json

```

Response header:

```

HTTP/1.1 200 OK
Date: Thu, 31 Jul 2015 05:57:18 GMT
Server: Cosminexus HTTP Server
Access-Control-Expose-Headers: WWW-Authenticate
WWW-Authenticate: HSSO 6dee6b613fb3ea9cec3732a1e7e6ed5513810_vm011150_V0810
Access-Control-Allow-Origin: *
Access-Control-Allow-Methods: GET, POST, DELETE, PUT, HEAD, OPTIONS
Access-Control-Allow-Credentials: true
Cache-Control: no-cache
Transfer-Encoding: chunked
Content-Type: application/json

```

Response body:

```

{
  "instanceID" : 1116,
  "keyName" : "SP_GenericApplication",
  "displayName" : "Allocate Volumes for Generic Application",
  "iconURL" : "https://host:port/Automation/icon/services/
com.hitachi.software.dna.cts/SP_GenericApplication/01.20.00",
  "vendorID" : "com.hitachi.software.dna.cts",
  "version" : "01.20.00",
  "vendorName" : "Hitachi Vantara LLC",
  "tags" : "Add New Storage",
  "createTime" : "2015-07-29T16:48:25.000+09:00",
  "modifyTime" : "2015-07-29T16:48:25.000+09:00",
  "description" : "Intelligent allocation service that uses sets of
volumes from the associated infrastructure group to be consumed by
server(s) running a generic application",
  "releaseState" : "release",
  "latest" : true,
  "imageUrl" : "https://host:port/Automation/services/custom/
000000000001116/SP_GenericApplication_overview.png",
  "supportedScheduleType" : "immediate,schedule", "supportedActionType" :
"",
  "needVUP" : false,
  "componentOutdated" : false,
  "usedServices" : 0,
  "usedTemplates" : 0
}

```

Deleting a service template

HTTP request syntax (URI)

The following URI allows you to delete a service template. This request needs a minimum role of Develop.

```
DELETE https://host:port/Automation/version/objects/ServiceTemplate/id
```

Request

The body of the request must be empty.

Response

None

Return codes

The following table describes the HTTP status codes that can be returned in response to a request.

Status code	HTTP name	Description
204	No content	Request was successful, but if the response to return does not exist, return this code instead of 200.
401	Unauthorized	No login privilege.
403	Forbidden	This user is not allowed to perform this request. If there is no update privilege, delete the related resource.
409	Conflict	A service is generated from the relevant service template or a service template using the relevant service template.
412	Precondition failed	The server is not running.
500	Server-side error	Processing error returned by the server.

Example code

Request with cURL command:

```
curl -v -H "Accept: application/json" -H "Authorization: Bearer eyJhbxxx" -X DELETE https://host:port/Automation/v1/objects/ServiceTemplate/6021
```

Request header:

```
DELETE /Automation/v1/objects/ServiceTemplate/6021 HTTP/1.1
Authorization: Bearer eyJhbxxx
User-Agent: curl/7.36.0
Host: host:port
Accept: application/json
```

Response header:

```
HTTP/1.1 204 OK
Date: Thu, 31 Jul 2015 06:08:32 GMT
Server: Cosminexus HTTP Server
Access-Control-Expose-Headers: WWW-Authenticate
WWW-Authenticate: HSSO
1ec763c99e71383925094685e6c28492ea4b42a_vm011150_V0810
Access-Control-Allow-Origin: *
Access-Control-Allow-Methods: GET, POST, DELETE, PUT, HEAD, OPTIONS
Access-Control-Allow-Credentials: true
Cache-Control: no-cache
```

Response body:

None

Getting a list of service template actions

HTTP request syntax (URI)

The following URI shows a list of actions for the service templates resource. This request needs a minimum role of Modify.

```
GET https://host:port/Automation/version/objects/ServiceTemplates/id/actions
```

Request

The body of the request must be empty.

Response

The response body structure is as follows:

```
{
  "data" : [ {
    "name" : "delete",
    "href" : "https://host:port/Automation/version/objects/ServiceTemplates/{id}",
    "method" : "DELETE",
    "parameters" : []
  }, {
    "name" : "export",
    "href" : "https://host:port/Automation/version/objects/ServiceTemplates/{id}/actions/export/invoke",
    "method" : "POST",
    "parameters" : []
  }, {
    "name" : "detailhelp",
    "href" : "https://host:port/Automation/version/objects/ServiceTemplates/{id}/actions/detailhelp",
    "method" : "GET",
    "parameters" : []
  }, {
    "name" : "bind",
    "href" : "https://host:port/Automation/version/objects/ServiceTemplates/{id}/actions/bind/invoke",
    "method" : "POST",
    "parameters" : []
  } ],
  "count" : 4
}
```

Return codes

The following table describes the HTTP status codes that can be returned in response to a request.

Status code	HTTP name	Description
200	OK	Success.
401	Unauthorized	No login privilege.
404	Not found	Privilege is not valid or no resource exists.
412	Precondition failed	The server is not running.
500	Server-side error	Server processing error.

Example code

Request with cURL command:

```
curl -v -H "Accept: application/json" -H "Authorization: Bearer eyJhbxxx" -X GET https://host:port/Automation/v1/objects/Services/5185/actions
```

Request header:

```
GET /Automation/v1/objects/Services/5185/actions HTTP/1.1
Authorization: Bearer eyJhbxxx
User-Agent: curl/7.36.0
Host: host:port
Accept: application/json
```

Response header:

```
HTTP/1.1 200 OK
Date: Thu, 31 Jul 2015 06:14:25 GMT
Server: Cosminexus HTTP Server
Access-Control-Expose-Headers: WWW-Authenticate
WWW-Authenticate: HSSO
a664c6399a53caae6075ac26a0ac9014d42e2081_vm011150_V0810
Access-Control-Allow-Origin: *
Access-Control-Allow-Methods: GET, POST, DELETE, PUT, HEAD, OPTIONS
Access-Control-Allow-Credentials: true
Cache-Control: no-cache
Transfer-Encoding: chunked
Content-Type: application/json
```

Response body:

```
{
  "data" : [ {
    "name" : "delete",
    "href" : "https://host:port/Automation/v1/objects/ServiceTemplates/1116",
    "method" : "DELETE",
    "parameters" : []
  }, {
    "name" : "export",
    "href" : "https://host:port/Automation/v1/objects/ServiceTemplates/1116/actions/export/invoke",
    "method" : "POST",
    "parameters" : []
  }, {
    "name" : "detailhelp",
    "href" : "https://host:port/Automation/v1/objects/ServiceTemplates/1116/actions/detailhelp",
    "method" : "GET",
    "parameters" : []
  }, {
```

```

    "name" : "bind",
    "href" : "https://host:port/Automation/v1/objects/ServiceTemplates/
1116/actions/bind/invoke",
    "method" : "POST",
    "parameters" : []
  } ],
  "count" : 4
}

```

Preparing to import a service template

HTTP request syntax (URI)

The following URI is the initial step to preparing to import (and copy) the HTML code of a service template from another Hitachi Command Suite server. This request needs a minimum role of Develop.

```
GET https://host:port/Automation/version/services/ServiceTemplates/actions/
import
```

Request

The body of the request must be empty.

Response

The HTML address that contains the information required for importing the service template

Return codes

The following table describes the HTTP status codes that can be returned in response to a request.

Status code	HTTP name	Description
200	OK	Success.
401	Unauthorized	No login privilege.
403	Forbidden	No import privilege.
406	Not acceptable	Specification of accept header is not valid.
412	Precondition failed	The server is not running.
500	Server-side error	Server processing error.

Example

Request with cURL command:

```
curl -v -H "Accept: text/html" -H "Authorization: Bearer eyJhbxxx" -X GET
https://host:port/Automation/v1/services/ServiceTemplates/actions/import
```

Request header:

```
GET /Automation/v1/services/ServiceTemplates/actions/import HTTP/1.1
Authorization: Bearer eyJhbxxx
User-Agent: curl/7.36.0
Host: host:port
Accept: text/html
```

Response header:

```
HTTP/1.1 200 OK
Date: Thu, 31 Jul 2015 06:23:15 GMT
Server: Cosminexus HTTP Server
Access-Control-Expose-Headers: WWW-Authenticate
WWW-Authenticate: HSSO
57c04c224090c645f8abc0721e96c96594692ced_vm011150_V0810
Access-Control-Allow-Origin: *
Access-Control-Allow-Methods: GET, POST, DELETE, PUT, HEAD, OPTIONS
Access-Control-Allow-Credentials: true
Cache-Control: no-cache
Transfer-Encoding: chunked
Content-Type: text/html
```

Response body:

```
<html>
<body>
<form method="POST" action="https://host:port/Automation/v1/services/
ServiceTemplates/actions/import/invoke" enctype="multipart/form-data">
  <input name="file" type="file"></input>
  <input type="submit" value="Submit">
</form>
</body>
</html>
```

Importing a service template

HTTP request syntax (URI)

The following URI allows you to import a service template from another server. This allows you to run that service template through your own server. This request needs a minimum role of Develop.

```
POST https://host:port/Automation/version/services/ServiceTemplates/
actions/import/invoke
```

Request

This request returns the binary data of the service template file.

Response

The response body structure is as follows

```
{
  "instanceID" : "instance-id",
  "created" : "created-date-and-time",
  "updated" : "updated-date-and-time",
  "completed" : "completed-date-and-time",
  "state" : "state",
  "affectedResources" : [ {...} ],
  "result" : [ {...} ],
  "resultType" : "result-type"
}
```

The following table describes the objects returned as the `affectedResources` member.

Output	Resource Name	Number	Description
Link to imported ServiceTemplate	String	1	The link to the created Service Template resource.

The following table describes the objects returned as the `result` member.

Output	Resource Name	Number	Description
Information	Information	1	Run message.

Return codes

The following table describes the HTTP status codes that can be returned in response to a request.

Status code	HTTP name	Description
200	OK	Success.
400	Bad request	Either a file other than .st or .zip file is specified or the specified .st or .zip file is broken or not valid.
403	Forbidden	No import privilege.
404	Not found	No privilege to get services or no service exists.
412	Precondition failed	The server is not available or the number of tasks has reached the upper bound.
413	Request entity too large	The request size exceeds the maximum limit.
415	Unsupported media type	Specification of Content-Type header not valid.
500	Server-side error	Server-side processing error.

Example code

Request with cURL command:

```
curl -v -H "Accept: application/json" -H "Authorization: Bearer eyJhbxxx" -H "Content-Type: multipart/form-data" -X POST -F "file=@SP_GenericApplication_01.20.00.st" https://host:port/Automation/v1/services/ServiceTemplates/actions/import/invoke
```

Request header:

```
POST /Automation/v1/services/ServiceTemplates/actions/import/invoke
HTTP/1.1
Authorization: Bearer eyJhbxxx
User-Agent: curl/7.36.0
Host: host:port
Accept: application/json
Content-Type: application/json
Content-Length: 1224
Expect: 100-continue
```

```
Content-Type: multipart/form-data; boundary=-----
5564f06622f7727e
```

Response header:

```
HTTP/1.1 100 Continue
HTTP/1.1 200 OK
Date: Thu, 31 Jul 2015 06:32:06 GMT
Server: Cosminexus HTTP Server
Access-Control-Expose-Headers: WWW-Authenticate
WWW-Authenticate: HSSO
bcdcf3f7285cb238fb7d0dcfc6e74ff67cf95388_vm011150_V0810
Access-Control-Allow-Origin: *
Access-Control-Allow-Methods: GET, POST, DELETE, PUT, HEAD, OPTIONS
Access-Control-Allow-Credentials: true
Cache-Control: no-cache
Transfer-Encoding: chunked
Content-Type: application/json
```

Response body:

```
{
  "instanceID" : "f4c5065a-ff42-45df-bca9-e2d79b4b5bb7",
  "created" : "2015-07-29T16:48:26.528+09:00",
  "updated" : "2015-07-29T16:48:26.528+09:00",
  "completed" : "2015-07-29T16:48:26.528+09:00",
  "state" : "success",
  "affectedResource" : [ "https://host:port/Automation/v1/objects/
ServiceTemplates/1116" ],
  "result" : [ {
    "message" : "The service template was imported successfully (service
template file name: SP_GenericApplication_01.20.00.st).",
    "messageID" : "KNAE03111-I"
  } ]
}
```

Preparing to export a service template

HTTP request syntax (URI)

The following URI is the initial step to preparing to export (and send) a service template to another Hitachi Command Suite server. This request needs a minimum role of Submit.

```
GET https://host:port/Automation/version/services/ServiceTemplates/id/
actions/export
```

Request

The body of the request must be empty.

Response

The HTML address that contains the information required for exporting the service template

Return codes

The following table describes the HTTP status codes that can be returned in response to a request.

Status code	HTTP name	Description
200	OK	Success.
401	Unauthorized	No login privilege.
404	Not found	Either the resource, the process, or the Read privilege to the resource is missing.
412	Precondition failed	The server is not available.
500	Server-side error	Server processing error.

Example

Request with cURL command:

```
curl -v -H "Accept: application/json" -H "Authorization: Bearer eyJhbxxx" -X GET https://host:port/Automation/v1/objects/ServiceTemplates/1116/actions/export
```

Request header:

```
GET /Automation/v1/objects/ServiceTemplates/1116/actions/export HTTP/1.1
Authorization: Bearer eyJhbxxx
User-Agent: curl/7.36.0
Host: host:port
Accept: application/json
```

Response header:

```
HTTP/1.1 200 OK
Date: Thu, 31 Jul 2015 06:23:15 GMT
Server: Cosminexus HTTP Server
Access-Control-Expose-Headers: WWW-Authenticate
WWW-Authenticate: HSSO
57c04c224090c645f8abc0721e96c96594692ced_vm011150_v0810
Access-Control-Allow-Origin: *
Access-Control-Allow-Methods: GET, POST, DELETE, PUT, HEAD, OPTIONS
Access-Control-Allow-Credentials: true
```

```
Cache-Control: no-cache
Transfer-Encoding: chunked
Content-Type: application/json
```

Response body:

```
{
  "name" : "export",
  "href" : "https://host:port/Automation/v1/objects/ServiceTemplates/1116/
actions/export/invoke",
  "method" : "POST",
  "parameters" : []
}
```

Exporting a service template

HTTP request syntax (URI)

The following URI allows you to export a service template to another server. This allows you to run that service template through another server. This request needs a minimum role of Develop.

```
POST https://host:port/Automation/version/objects/Services/id/actions/
export/invoke
```

Request

None

Response

The response is the ServiceTemplate file.

Return codes

The following table describes the HTTP status codes that can be returned in response to a request.

Status code	HTTP name	Description
200	OK	Success.
401	Unauthorized	No login privilege.
404	Not found	Privilege is not valid, no resource exists, or no export privilege.
406	Not acceptable	Specification of accept header is not valid.

Status code	HTTP name	Description
412	Precondition failed	The server is not running.
500	Server-side error	Server processing error.

Example code

Request with cURL command:

```
curl -v -H "Accept: application/octet-stream" -H "Authorization: Bearer eyJhbxxx" -H "Content-Type: application/json" -X POST https://host:port/Automation/v1/objects/ServiceTemplates/1116/actions/export/invoke > exportdata01.st
```

Request header:

```
POST /Automation/v1/objects/ServiceTemplates/1116/actions/export/invoke
HTTP/1.1
Authorization: Bearer eyJhbxxx
User-Agent: curl/7.36.0
Host: host:port
Accept: application/octet-stream
Content-Type: application/json
```

Response header:

```
HTTP/1.1 100 Continue
HTTP/1.1 200 OK
Date: Thu, 31 Jul 2015 06:32:06 GMT
Server: Cosminexus HTTP Server
Access-Control-Expose-Headers: WWW-Authenticate
WWW-Authenticate: HSSO
bcdcf3f7285cb238fb7d0dcfc6e74ff67cf95388_vm011150_V0810
Access-Control-Allow-Origin: *
Content-disposition: attachment;
filename="com.hitachi.software.dna.cts_SP_GenericApplication_01.20.00.st"
Access-Control-Allow-Methods: GET, POST, DELETE, PUT, HEAD, OPTIONS
Access-Control-Allow-Credentials: true
Cache-Control: no-cache
Transfer-Encoding: chunked
Content-Type: application/octet-stream
```

Response body:

```
{ [data not shown]
100 2056k    0 2056k    0    0 6591k    0 --:--:-- --:--:-- --:--:--
6948k
```

Getting service template help

HTTP request syntax (URI)

The following URI returns the web address to obtain detailed help of a specified service template. You can then display the help information of the target service template through a browser. This request needs a minimum role of Modify.

```
GET https://host:port/Automation/version/objects/ServiceTemplates/id/
actions/detailhelp
```

Request

The body of the request must be empty.

Response

The response body structure is as follows:

```
{
  "name" : "export",
  "href" : "Link-to-the-detail-help",
  "method" : "POST",
  "parameters" : []
}
```

Return codes

The following table describes the HTTP status codes that can be returned in response to a request.

Status code	HTTP name	Description
200	OK	Success.
401	Unauthorized	No login privilege.
404	Not found	No privilege to get service templates or no service template exists.
412	Precondition failed	The server is not running.
500	Server-side error	Processing error returned by the server.

Example code

Request with cURL command:

```
curl -v -H "Accept: application/json" -H "Authorization: Bearer eyJhbxxx" -
H -X GET https://host:port/Automation/v1/objects/ServiceTemplates/1116/
actions/detailhelp
```

Request header:

```
GET /Automation/v1/objects/ServiceTemplates/1116/actions/detailhelp HTTP/
1.1
Authorization: Bearer eyJhbxxx
User-Agent: curl/7.36.0
Host: host:port
Accept: application/json
```

Response body:

```
{
  "name" : "detailhelp",
  "href" : "https://host:port/Automation/services/custom/000000000001116/
r_all_vol_details.html",
  "method" : "GET",
  "parameters" : []
}
```

Preparing to bind and run a service template

HTTP request syntax (URI)

The following URI is the initial step to get the template of required arguments for bind action. Acquire the template of the arguments required to run the process (Bind) of the target service template. This request needs a minimum role of Modify.

```
GET https://host:port/Automation/version/objects/ServiceTemplates/id/
actions/bind
```

Request

The body of the request must be empty.

Response

The response body structure is as follows.

```
{
  "name" : "bind",
  "href" : "http://host:port/Automation/version/objects/
ServiceTemplates/{id}/actions/bind/invoke",
  "method" : "POST",
```

```
"parameters" : [ {...} ]
}
```

The following table describes the objects specified as the `parameters` member.

Output	Resource Name	Number	Description
Service	Service	1	The service added from the service template
List of PropertyValues	PropertyValue	0..n	The input property of service

Return codes

The following table describes the HTTP status codes that can be returned in response to a request.

Status code	HTTP name	Description
200	OK	Success.
401	Unauthorized	No login privilege.
404	Not found	No privilege to get services or no service template exists.
412	Precondition failed	The server is not running.
500	Server-side error	Server processing error.

Example code

Request with cURL command:

```
curl -v -H "Accept: application/json" -H "Authorization: Bearer eyJhbxxx" -H -X GET host:port/Automation/v1/objects/ServiceTemplates/560/actions/bind
```

Request header:

```
GET /Automation/v1/objects/ServiceTemplates/560/actions/bind HTTP/1.1
Authorization: Bearer eyJhbxxx
User-Agent: curl/7.36.0
Host: host:port
Accept: application/json
```

Response header:

```

HTTP/1.1 200 OK
Date: Thu, 30 Jul 2015 02:08:29 GMT
Server: Cosminexus HTTP Server
Access-Control-Expose-Headers: WWW-Authenticate
WWW-Authenticate: HSSO
77efd47709df8b7f65468cb4778e804db1e6c_Vlo8Y30JdDBUB3ljJSVPaRtjBSA=_V0810
Access-Control-Allow-Origin: *
Access-Control-Allow-Methods: GET, POST, DELETE, PUT, HEAD, OPTIONS
Access-Control-Allow-Credentials: true
Cache-Control: no-cache
Transfer-Encoding: chunked
Content-Type: application/json

```

Response body:

```

{
  "name" : "bind",
  "href" : "http://<host>:<port>/Automation/v1/objects/
ServiceTemplates/560/actions/bind/invoke",
  "method" : "POST",
  "parameters" : [ {
    "name" : "Execute Remote Command",
    "description" : "Executes a command on the remote execution target
server.",
    "tags" : "Execute Script,Linux,Windows",
    "serviceTemplateName" : "remoteCommandExe",
    "serviceState" : "test",
    "serviceGroupName" : "Default Service Group",
    "supportedScheduleType" : "immediate,schedule,recurrence",
    "supportedActionType" : "",
    "serviceTemplateID" : 560
  }, {
    "type" : "string",
    "keyName" : "common.targetHost",
    "value" : "",
    "readOnly" : false,
    "hidden" : false
  }, {
    "type" : "string",
    "keyName" : "common.remoteCommand",
    "value" : "",
    "readOnly" : false,
    "hidden" : false
  }, {
    "type" : "string",
    "keyName" : "common.remoteCommandParameter",
    "value" : "",
    "readOnly" : false,

```

```
"hidden" : false
} ]
```

Binding and running a service template

HTTP request syntax (URI)

The following URI allows you to add a service along with the binded/selected property values and then run the service template. This request needs a minimum role of Modify.

```
POST https://host:port/Automation/version/objects/ServiceTemplates/id/
actions/bind/invoke
```

Request

```
{
  "name" : "bind",
  "href" : "https://host:port/Automation/version/objects/
ServiceTemplates/id/actions/bind/invoke",
  "method" : "POST",
  "parameters" : [ {...} ]
}
```

The following table describes the objects specified as the `parameters` member.

Input	Resource Name	Number	Description
Service	Service	1	The service to add.
List of property values	Property value	0..n	The input property of a service.

The following table describes the valid properties.

Output	Resource Name	Number
Service	name	1
Service	description	1
Service	tags	1
Service	supportedScheduleType	1
Service	serviceState	1
Service	serviceGroupName	1

Output	Resource Name	Number
PropertyValues	value	0..n

Response

The response body structure is as follows.

```
{
  "instanceID" : "instance-id",
  "created" : "created-date-and-time",
  "updated" : "updated-date-and-time",
  "completed" : "completed-date-and-time",
  "state" : "state",
  "affectedResources" : [ {...} ],
  "result" : [ {...} ],
  "resultType" : "result-type"
}
```

The following table describes the objects specified as the `parameters` member.

Output	Resource Name	Number	Description
Link to created service.	String	1	The link to the created Service resource

Return codes

The following table describes the HTTP status codes that can be returned in response to a request.

Status code	HTTP name	Description
200	OK	Success.
400	Bad request	One of the following: <ul style="list-style-type: none"> Argument is not valid. The privileges assigned to the service group are not valid.

Status code	HTTP name	Description
		<ul style="list-style-type: none"> The existing service name is already specified. The number of services and number of tags has reached the maximum limit.
401	Unauthorized	No login privilege.
403	Forbidden	No privilege to get service templates.
404	Not found	No privilege add services.
412	Precondition failed	The server is not running.
413	Request entity too large	The request size exceeds the maximum limit.
500	Server-side error	Server processing error.

Example code

Request with cURL command:

```
curl -v -H "Accept: application/json" -H "Content-Type: application/json" -H "Authorization: Bearer eyJhbxxx" -X POST --data-binary @./InputParameters.json https://host:port/Automation/v1/objects/ServiceTemplates/560/actions/bind/invoke
```

Request header:

```
POST /Automation/v1/objects/ServiceTemplates/560/actions/bind/invoke
HTTP/1.1
Authorization: Bearer eyJhbxxx
User-Agent: curl/7.36.0
Host: host:port
Accept: application/json
Content-Type: application/json
Content-Length: 1001
```

Response header:

```
HTTP/1.1 200 OK
Date: Thu, 30 Jul 2015 02:08:29 GMT
Server: Cosminexus HTTP Server
Access-Control-Expose-Headers: WWW-Authenticate
```

```

WWW-Authenticate: HSSO
77efd47709df8b7f65468cb4778e804db1e6c_Vlo8Y30JdDBUB3ljJSVPaRtjBSA=_V0810
Access-Control-Allow-Origin: *
Access-Control-Allow-Methods: GET, POST, DELETE, PUT, HEAD, OPTIONS
Access-Control-Allow-Credentials: true
Cache-Control: no-cache
Transfer-Encoding: chunked
Content-Type: application/json

```

Response body:

```

{
  "instanceID" : "55e8c5b7-b0ab-4016-ba62-f334b67c20c4",
  "created" : "2015-07-30T11:30:39.042+09:00",
  "updated" : "2015-07-30T11:30:39.042+09:00",
  "completed" : "2015-07-30T11:30:39.042+09:00",
  "state" : "success",
  "affectedResource" : [ "https://host:port/Automation/v1/objects/
Services/2004" ],
  "result" : []
}

```

Property information

This module covers the management functions available for the PropertyInformation resource:

Getting a list of property information

HTTP request syntax (URI)

The following URI shows a list of property information for a service, task, service template, or schedule. Property information includes IDs and can also be shared across multiple services or tasks. This request needs a minimum role of Submit.

```
GET https://host:port/Automation/version/objects/PropertyInformations
```

Request

The body of the request must be empty.

Query Parameters	Filter Condition
serviceID	equal to the value
taskID	equal to the value

Query Parameters	Filter Condition
scheduleID	equal to the value
shared	Function of whether a parameter name is valid or not. Specify by: ? [parameter name] or ? [parameter name]=



Note: If a query parameter is not specified, an error occurs.

A query parameter is a type of query string.

You can express a query parameter as follows:

```
?Query_parameter=version
```

For example:

```
?serviceID=16731
```

Response

The response body structure is as follows:

```
{
  "data": [ { ... } ],
  "count" : }
```

The following table describes the objects specified as the `data` member.

Output	Resource Name	Number	Description
List of property information	PropertyInformation	0..n	PropertyInformation resource that matches the search condition

Return codes

The following table describes the HTTP status codes that can be returned in response to a request.

Status code	HTTP name	Description
200	OK	Success. A request has processed appropriately.
401	Unauthorized	No login privilege.
412	Precondition failed	The server is not running.
500	Server-side error	Processing error returned by the server.

Example code

Request with cURL command:

```
curl -v -H "Accept: application/json" -H "Content-Type: application/json" -H "Authorization: Bearer eyJhbxxx" -X GET https://host:port/Automation/v1/objects/PropertyInformations?serviceID=2004
```

Request header:

```
GET /Automation/v1/objects/PropertyInformations?serviceID=2004 HTTP/1.1
Authorization: Bearer eyJhbxxx
User-Agent: curl/7.28.1
Host: host:port
Accept: application/json
Content-Type: application/json
```

Response header:

```
HTTP/1.1 200 OK
Date: Wed, 12 Feb 2015 12:53:03 GMT
Server: Cosminexus HTTP Server
WWW-Authenticate: HSSO 4aac2080983c3b3c3061b6acff946aa3726537db_V0300
Cache-Control: no-cache
Transfer-Encoding: chunked
Content-Type: application/json
```

Response body:

```
{
  "data" : [ {
    "instanceID" : 2010,
    "keyName" : "common.targetHost",
    "displayName" : "Host name of execution target server",
    "defaultValue" : "",
```

```

    "value" : "",
    "type" : "string",
    "visibility" : "exec",
    "scope" : "local",
    "description" : "Specifies the host name or IP address of the
execution target server. IPv6 addresses are not supported.",
    "mode" : "in",
    "required" : true,
    "maxLength" : 255,
    "minLength" : 1,
    "pattern" : "^[0-9a-zA-Z\\.\\-]*$",
    "propertyGroupName" : "reserved.defaultGroup",
    "validationScript" : "",
    "readOnly" : false,
    "hidden" : false,
    "reference" : false,
    "serviceTemplateID" : 560,
    "serviceID" : 2004
  }, {
    "instanceID" : 2013,
    "keyName" : "common.remoteCommand",
    "displayName" : "Command",
    "defaultValue" : "",
    "value" : "",
    "type" : "string",
    "visibility" : "exec",
    "scope" : "local",
    "description" : "Specify the full path of the command to be executed
on the execution target server. If the path contains a space, enclose the
entire path in double quotation marks.",
    "mode" : "in",
    "required" : true,
    "maxLength" : 256,
    "minLength" : 1,
    "propertyGroupName" : "reserved.defaultGroup",
    "validationScript" : "",
    "readOnly" : false,
    "hidden" : false,
    "reference" : false,
    "serviceTemplateID" : 560,
    "serviceID" : 2004
  }, {
    "instanceID" : 2017,
    "keyName" : "common.remoteCommandParameter",
    "displayName" : "Command parameters",
    "defaultValue" : "",
    "value" : "",
    "type" : "string",
    "visibility" : "exec",
    "scope" : "local",
    "description" : "Specify the parameters for the command to be executed

```

```

on the execution target server. If a parameter contains a space, enclose
the entire parameter in double quotation marks.",
  "mode" : "in",
  "required" : false,
  "maxLength" : 1024,
  "minLength" : 1,
  "propertyGroupName" : "reserved.defaultGroup",
  "validationScript" : "",
  "readOnly" : false,
  "hidden" : false,
  "reference" : false,
  "serviceTemplateID" : 560,
  "serviceID" : 2004
}, {
  "instanceID" : 2016,
  "keyName" : "common.stdoutProperty",
  "displayName" : "Standard output string",
  "defaultValue" : "",
  "value" : "",
  "type" : "string",
  "visibility" : "exec",
  "scope" : "local",
  "description" : "This property contains the character string output to
standard output by the specified command. ",
  "mode" : "out",
  "required" : false,
  "propertyGroupName" : "reserved.defaultGroup",
  "validationScript" : "",
  "readOnly" : false,
  "hidden" : false,
  "reference" : false,
  "serviceTemplateID" : 560,
  "serviceID" : 2004
} ],
"count" : 4
}

```

Property groups

This module covers the management functions available for the PropertyGroup resource.

Getting a list of property groups

HTTP request syntax (URI)

The following URI shows a list of property groups for a service or task. This request needs a minimum role of Submit.

```
GET https://host:port/Automation/version/objects/PropertyGroups
```

Request

The body of the request must be empty.

A query

Query Parameters	Filter Condition
serviceTemplateID	equal to the value
serviceID	equal to the value
scheduleID	equal to the value
taskID	equal to the value

parameter is a type of query string.

You can express a query parameter as follows:

```
?Query_parameter=version
```

For example:

```
?serviceID=16731
```



Note: To get property groups for a service template, service, a schedule, or a task (for example), you must specify the corresponding query parameters. Otherwise, an error is returned. In addition, you can only specify one query parameter at a time. You cannot specify multiple query parameters.

Response

The response body structure is as follows:

```
{
  "data": [ { ... } ],
  "count" : count}
```

The following table describes the objects specified as the `data` member.

Output	Resource Name	Number	Description
List of property groups	PropertyGroup	0..n	PropertyGroup resource that matches the search condition

Return codes

The following table describes the HTTP status codes that can be returned in response to a request.

Status code	HTTP name	Description
200	OK	Success. A request has processed appropriately.
400	Bad request	Query parameter is not valid.
401	Unauthorized	No login privilege.
412	Precondition failed	The server is not running.
500	Server-side error	Processing error returned by the server.

Example code

Request with cURL command:

```
curl -v -H "Accept: application/json" -H "Content-Type: application/json" -H "Authorization: Bearer eyJhbxxx" -X GET https://host:port/Automation/v1/objects/PropertyGroups?serviceID=3134
```

Request header:

```
GET /Automation/v1/objects/PropertyGroups?serviceID=3134 HTTP/1.1
Authorization: Bearer eyJhbxxx
User-Agent: curl/7.36.0
Host: host:port
Accept: application/json
Content-Type: application/json
```

Response header:

```

HTTP/1.1 200 OK
Date: Wed, 12 Feb 2015 13:07:40 GMT
Server: Cosminexus HTTP Server
WWW-Authenticate: HSSO 79879316d8774b77e381de745fb21aa2e735793_V0300
Cache-Control: no-cache
Transfer-Encoding: chunked
Content-Type: application/json

```

Response body:

```

{
  "data" : [ {
    "keyName" : "reserved.defaultGroup",
    "displayName" : "reserved.defaultGroup",
    "description" : "",
    "ordinal" : 0,
    "validationScript" : "",
    "display" : "config,submit,taskDetail"
  } ],
  "count" : 1
}

```

Task logs

This module covers the management functions available for the TaskLog resource.

Getting a task log

HTTP request syntax (URI)

The following URI shows task log for a specified task. You can identify the `instanceID` of the target task when operating a task. This request needs a minimum role of Submit.

```
GET https://host:port/Automation/version/objects/TaskLogs
```

Request

The body of the request must be empty.

Query Parameters	Filter Condition
taskID	equal to the value
readSize	less than or equal to the value

Query Parameters	Filter Condition
offset	equal to the value
reverse	Function of whether a parameter name is valid or not. Specify by: ? [parameter name] or ? [parameter name]=)

A query parameter is a type of query string.

You can express a query parameter as follows:

```
?query_parameter=value
```

For example:

```
?taskID=16731
```

Response

The response body structure is as follows:

```
{
  "data ":[ {...} ],
  "count " : count
}
```

The following table describes the objects specified as the `data` member.

Output	Resource Name	Number	Description
Task log	TaskLog	0..n	TaskLog resource that matches the search condition

Return codes

The following table describes the HTTP status codes that can be returned in response to a request.

Status code	HTTP name	Description
200	OK	Success.

Status code	HTTP name	Description
400	Bad request	Query parameter is not valid.
401	Unauthorized	No login privilege.
412	Precondition failed	The server is not running.
500	Server-side error	Server processing error.

Example code

Request with cURL command:

```
curl -v -H "Accept: application/json" -H "Authorization: Bearer eyJhbxxx" -X GET https://host:port /Automation/v1/objects/TaskLogs?taskID=5028^&readSize=1000000^&offset=0
```

Request header:

```
GET /Automation/v1/objects/TaskLogs?taskID=5028&readSize=1000000&offset=0
HTTP/1.1
Authorization: Bearer eyJhbxxx
User-Agent: curl/7.36.0
Host: host:port
Accept: application/json
```

Response header:

```
HTTP/1.1 200 OK
Date: Thu, 31 Jul 2015 06:34:43 GMT
Server: Cosminexus HTTP Server
Access-Control-Expose-Headers: WWW-Authenticate
WWW-Authenticate: HSSO
5b9bde37a79093e512f91b9c72c816d9c2407aca_vm011150_v0810
Access-Control-Allow-Origin: *
Access-Control-Allow-Methods: GET, POST, DELETE, PUT, HEAD, OPTIONS
Access-Control-Allow-Credentials: true
Cache-Control: no-cache
Transfer-Encoding: chunked
Content-Type: application/json
```

Response body:

```
{
  "data" : [ {
    "instanceID" : 5028,
    "text" : "**** Windows 7
6.1
```



```

TZ=Asia/Tokyo                2015/08/03 15:38:46.825\r\n
yyyy/mm/dd hh:mm:ss.sss      pid      tid      message-
id          message(LANG=ja)\r\n1327 2015/08/03 15:38:46.907
Automation      3AD397B4 169188DB KNAE08001-I      Started executing
plug-in (task name: Execute Remote Command_20150803153816, task ID: 5028,
step ID: /remoteHostCommandExe, execution ID: @A103).\r\n1448 2015/08/03
15:38:47.094      Automation      3AD397B4 169188DB KNAE08129-I
The general command plug-in started (command: hostname).\r\n1450
2015/08/03 15:38:47.095      Automation      3AD397B4 169188DB KNAE08071-
I      The setting to elevate to root privileges for SSH connections
is now disabled.\r\n1467 2015/08/03 15:38:47.406      Automation
3AD397B4 169188DB KNAE08082-I      A connection to the destination
host was established and authenticated (connection target: 127.0.0.1,
protocol: local).\r\n1485 2015/08/03 15:38:47.492      Automation
3AD397B4 169188DB KNAE08130-I      The general command plug-in was
completed successfully (command: hostname).\r\n1522 2015/08/03
15:38:47.549      Automation      3AD397B4 169188DB KNAE08002-I
Plug-in execution completed (task name: Execute Remote
Command_20150803153816, task ID: 5028, step ID: /remoteHostCommandExe,
execution ID: @A103, plug-in return code: 0).\r\n",
    "totalSize" : 1445,
    "readSize" : 1445,
    "lineCount" : 9,
    "offset" : 0,
    "reverse" : false
  } ],
  "count" : 1
}

```

Tag groups

This module covers the management functions available for the TagGroup resource.

Getting a list of tag groups

HTTP request syntax (URI)

The following URI performs two functions:

- Acquires the list of tag groups
- Shows the list of tags that are bound to the tag group

You can identify the `instanceID` of the target task when operating a task. This request needs a minimum role of Submit.

```
GET https://host:port/Automation/version/objects/TagGroups
```

Request

None

Response

The response body structure is as follows:

```
{
  "data ":[ {...} ],
  "count " : count
}
```

The following table describes the objects specified as the `data` member.

Output	Resource Name	Number	Description
List of tag groups	TagGroup	0..n	TagGroup resource that matches the search condition

Return codes

The following table describes the HTTP status codes that can be returned in response to a request.

Status code	HTTP name	Description
200	OK	Success.
401	Unauthorized	No login privilege.
412	Precondition failed	The server is not running.
500	Server-side error	Server processing error.

Example code

Request with cURL command:

```
curl -v -H "Accept: application/json" -H "Authorization: Bearer eyJhbxxx" -X GET https://host:port /Automation/v1/objects/TagGroups
```

Request header:

```
GET /Automation/v1/objects/TagGroups HTTP/1.1
Authorization: Bearer eyJhbxxx
User-Agent: curl/7.36.0
```

```
Host: host:port
Accept: application/json
```

Response header:

```
HTTP/1.1 200 OK
Date: Thu, 31 Jul 2015 06:34:43 GMT
Server: Cosminexus HTTP Server
Access-Control-Expose-Headers: WWW-Authenticate
WWW-Authenticate: HSSO
5b9bde37a79093e512f91b9c72c816d9c2407aca_vm011150_V0810
Access-Control-Allow-Origin: *
Access-Control-Allow-Methods: GET, POST, DELETE, PUT, HEAD, OPTIONS
Access-Control-Allow-Credentials: true
Cache-Control: no-cache
Transfer-Encoding: chunked
Content-Type: application/json
```

Response body:

```
{
  "data" : [ {
    "instanceID" : 34,
    "name" : "Applications",
    "tags" : "SQL Server,XenDesktop,Oracle Database,Cluster,Exchange"
  }, {
    "instanceID" : 42,
    "name" : "Hypervisors",
    "tags" : "VMware vSphere,Hyper-V"
  }, {
    "instanceID" : 45,
    "name" : "Storage Services",
    "tags" : "Replicate Storage,Add Like Storage,Snapshot,Add New Storage"
  }, {
    "instanceID" : 54,
    "name" : "Uncategorized",
    "tags" : "Basic,Hitachi Vantara,Windows,Linux,Execute Script,Report
Volume Information to Replication Manager"
  } ],
  "count" : 4
}
```

Tags

This module covers the management functions available for the Tag resource.

Getting a list of tags for a resource

The following URI shows a list of tags that correspond to one of the following resource types:

- ServiceTemplate
- Service
- Task
- TaskHistory

This request needs a minimum role of Submit.

HTTP request syntax (URI)

```
GET https://host:port/Automation/version/objects/Tags
```

Request

The body of the request must be empty.

Query Parameters	Filter Condition
detail	Function of whether the parameter name is valid or not. Specify by: ? [parameter name] or ? [parameter name]=
resourceType	equal to the value



Note: Observe the following:

- Values which can be specified to `resourceType` (ServiceTemplate, Service, Task, TaskHistory).
- If specifying `resourceType`, the query parameter which can use the specified resource is valid. For example, if specifying `resourceType=ServiceTemplate`, you can specify the Tags query which can be used with the ServiceTemplate API.

You can express a query parameter as follows:

```
?Query_parameter=value
```

For example:

```
?serviceID=16731
```

Response

The response body structure is as follows:

```
{
  "data ":[ {...} ],
  "count " : count
}
```

The following table describes the objects specified as the `data` member.

Output	Resource Name	Number	Description
List of tasks	Task	0..n	Task resource that matches the search condition

Return codes

The following table describes the HTTP status codes that can be returned in response to a request.

Status code	HTTP name	Description
200	OK	Success.
401	Unauthorized	No login privilege.
412	Precondition failed	The server is not running.
500	Server-side error	Server processing error.

Example code

Request with cURL command:

```
curl -v -H "Accept: application/json" -H "Authorization: Bearer eyJhbxxx" -X GET https://host:port /Automation/v1/objects/Tags
```

Request header:

```
GET /Automation/v1/objects/Tags HTTP/1.1
Authorization: Bearer eyJhbxxx
User-Agent: curl/7.36.0
Host: host:port
Accept: application/json
```

Response header:

```

HTTP/1.1 200 OK
Date: Thu, 31 Jul 2014 06:34:43 GMT
Server: Cosminexus HTTP Server
Access-Control-Expose-Headers: WWW-Authenticate
WWW-Authenticate: HSSO
5b9bde37a79093e512f91b9c72c816d9c2407aca_vm011150_V0810
Access-Control-Allow-Origin: *
Access-Control-Allow-Methods: GET, POST, DELETE, PUT, HEAD, OPTIONS
Access-Control-Allow-Credentials: true
Cache-Control: no-cache
Transfer-Encoding: chunked
Content-Type: application/json

```

Response body:

```

{
  "data" : [ {
    "instanceID" : 35,
    "name" : "Replicate Storage",
    "tagGroupID" : 45
  }, {
    "instanceID" : 36,
    "name" : "SQL Server",
    "tagGroupID" : 34
  }, {
    "instanceID" : 37,
    "name" : "Add Like Storage",
    "tagGroupID" : 45
  }, {
    "instanceID" : 38,
    "name" : "Snapshot",
    "tagGroupID" : 45
  }, {
    "instanceID" : 39,
    "name" : "Add New Storage",
    "tagGroupID" : 45
  }, {
    "instanceID" : 40,
    "name" : "VMware vSphere",
    "tagGroupID" : 42
  }, {
    "instanceID" : 41,
    "name" : "XenDesktop",
    "tagGroupID" : 34
  }, {
    "instanceID" : 43,
    "name" : "Hyper-V",
    "tagGroupID" : 42
  }, {

```

```

    "instanceID" : 44,
    "name" : "Oracle Database",
    "tagGroupID" : 34
  }, {
    "instanceID" : 46,
    "name" : "Cluster",
    "tagGroupID" : 34
  }, {
    "instanceID" : 47,
    "name" : "Exchange",
    "tagGroupID" : 34
  }, {
    "instanceID" : 51,
    "name" : "Basic",
    "tagGroupID" : 54
  }, {
    "instanceID" : 52,
    "name" : "Hitachi",
    "tagGroupID" : 54
  }, {
    "instanceID" : 552,
    "name" : "Windows",
    "tagGroupID" : 54
  }, {
    "instanceID" : 559,
    "name" : "Linux",
    "tagGroupID" : 54
  }, {
    "instanceID" : 564,
    "name" : "Execute Script",
    "tagGroupID" : 54
  }, {
    "instanceID" : 1004,
    "name" : "Report Volume Information to Replication Manager",
    "tagGroupID" : 54
  } ],
  "count" : 17
}

```

External server connection

This module covers the management functions available for the ExternalServerConnection resource.

Getting a list of external server connections

HTTP request syntax (URI)

The following URI shows a list of service connections (such as HCSCConnection, vCenterConnection, and so on). This request needs a minimum role of Submit.

```
GET https://host:port/Automation/version/objects/ExternalServerConnections
```

Request

The body of the request must be empty.

Response

The response body structure is as follows:

```
{
  "data": [ {...} ],
  "count" : count
}
```

The following table describes the objects specified as the `data` member.

Output	Resource Name	Number	Description
List of external server connections	ExternalServerConnection	0..n	ExternalServerConnection resource that matches the search condition

Return codes

The following table lists the HTTP status codes that can be returned in response to a request.

Status code	HTTP name	Description
200	OK	Success.
400	Bad request	Query parameter is not valid.
401	Unauthorized	No login privilege.
403	Forbidden	No reference privilege
412	Precondition failed	The server is not running.
500	Server-side error	Server processing error.

Example code

Request with cURL command:

```
curl -v -H "Accept: application/json" -H "Authorization: Bearer eyJhbxxx" -X GET https://host:port/Automation/v1/objects/ExternalServerConnections
```

Request header:

```
GET /Automation/v1/objects/ExternalServerConnections HTTP/1.1
Authorization: Bearer eyJhbxxx
User-Agent: curl/7.36.0
Host: host:port
Accept: application/json
```

Response header:

```
HTTP/1.1 200 OK
Date: Thu, 31 Jul 2014 05:55:15 GMT
Server: Cosminexus HTTP Server
Access-Control-Expose-Headers: WWW-Authenticate
WWW-Authenticate: HSSO
34dfb124a5fcef089f853d1391341dfbee4cb_vm011150_V0810
Access-Control-Allow-Origin: *
Access-Control-Allow-Methods: GET, POST, DELETE, PUT, HEAD, OPTIONS
Access-Control-Allow-Credentials: true
Cache-Control: no-cache
Transfer-Encoding: chunked
Content-Type: application/json
```

Response body:

```
{
  "data" : [ {
    "instanceID" : 9335,
    "name" : "hdvm",
    "createTime" : "2016-03-23T14:59:02.000+09:00",
    "modifyTime" : "2016-03-23T14:59:02.000+09:00",
    "productName" : "DeviceManager",
    "protocol" : "http",
    "ipAddress" : "10.196.184.182",
    "port" : 22015,
    "userID" : "system",
    "status" : "success",
    "active" : true,
    "connectedTime" : "2016-03-23T14:59:09.000+09:00"
  } ],
  "count" : 1
}
```

Host

This module covers the management functions available for the Host resource:

Getting a list of hosts

HTTP request syntax (URI)

The following URI shows a list of hosts. This request needs a minimum role of Submit.

```
GET https://host:port/Automation/version/objects/Hosts
```

Request

The body of the request must be empty.

Query Parameters	Filter Condition
externalServerConnectionID	Can either include this value or not. Note: It cannot be specified multiple times.

A query parameter is a type of query string.

You can express a query parameter as follows:

```
?Query_parameter=version
```

For example:

```
?externalServerConnectionID=16731
```

Response

The response body structure is as follows:

```
{
  "data ":[ {...} ],
  "count " : count
}
```

The following table describes the objects specified as the `data` member.

Output	Resource Name	Number	Description
List of hosts	Host	0..n	Host resource that matches the search condition

Return codes

The following table describes the HTTP status codes that can be returned in response to a request.

Status code	HTTP name	Description
200	OK	Success.
400	Bad request	Query parameter is not valid.
401	Unauthorized	No login privilege.
412	Precondition failed	The server is not available.
500	Server-side error	Server processing error.

Example code

Request with cURL command:

```
curl -v -H "Accept: application/json" -H "Authorization: Bearer eyJhbxxx" -X GET https://host:port/Automation/v1/objects/Hosts
```

Request header:

```
GET /Automation/v1/objects/Hosts HTTP/1.1
Authorization: Bearer eyJhbxxx
User-Agent: curl/7.36.0
Host: host:port
Accept: application/json
```

Response header:

```
HTTP/1.1 200 OK
Date: Tue, 15 Dec 2015 07:55:45 GMT
Server: Cosminexus HTTP Server
Cache-Control: no-cache
WWW-Authenticate: HSSO
a9122fc5943c191dae623af5a5292d5a58cf793_ZA1DR1YHFW5UdyNW_V0810
Transfer-Encoding: chunked
Content-Type: application/json
```

Response body:

```
{
  "data" : [ {
    "instanceID" : "6995_576939",
    "hostName" : "host01",
    "hostID" : 576939,
    "wwn" : "00.00.00.00.00.00.00.06, 00.00.00.00.00.00.00.08",
    "wwnNickname" : "-",
    "iscsiName" : "-",
    "ipAddress" : "-",
    "operatingSystem" : "Windows",
    "capacityInKb" : 0,
    "cluster" : "-",
    "model" : "-",
    "hostType" : "-",
    "fileServerType" : "-",
    "deviceManagerName" : "hdvm",
    "displayName" : "host01",
    "hostInfoID" : 576939,
    "externalServerConnectionID" : 6995
  }, {
    "instanceID" : "6995_576944",
    "hostName" : "host02",
    "hostID" : 576944,
    "wwn" : "00.00.00.00.00.00.00.10, 00.00.00.00.00.00.00.12",
    "wwnNickname" : "-",
    "iscsiName" : "-",
    "ipAddress" : "-",
    "operatingSystem" : "Windows",
    "capacityInKb" : 0,
    "cluster" : "-",
    "model" : "-",
    "hostType" : "-",
    "fileServerType" : "-",
    "deviceManagerName" : "hdvm",
    "displayName" : "host02",
    "hostInfoID" : 576944,
    "externalServerConnectionID" : 6995
  } ],
  "count" : 2
}
```

Storage systems

This module covers the management functions available for the StorageSystem resource.

Getting a list of storage systems

HTTP request syntax (URI)

The following URI allows you to obtain a list of storage systems. This request needs a minimum role of Submit.

```
GET https://host:port/Automation/version/objects/StorageSystems
```

Request

The body of the request must be empty.

Response

The response body structure is as follows:

```
{
  "data": [ {...} ],
  "count" : count
}
```

The following table describes the objects specified as the `data` member.

Output	Resource Name	Number	Description
List of storage systems	StorageSystem	0..n	StorageSystem resource that matches the search condition

Return codes

The following table lists the HTTP status codes that can be returned in response to a request.

Status code	HTTP name	Description
200	OK	Success.
400	Bad request	Query parameter is not valid.
401	Unauthorized	No login privilege.
403	Forbidden	No reference privilege
412	Precondition failed	The server is not running.
500	Server-side error	Server processing error.

Example code

Request with cURL command:

```
curl -v -H "Accept: application/json" -H "Authorization: Bearer eyJhbxxx" -X GET https://host:port/Automation/v1/objects/StorageSystems
```

Request header:

```
GET /Automation/v1/objects/StorageSystems HTTP/1.1
Authorization: Bearer eyJhbxxx
User-Agent: curl/7.36.0
Host: host:port
Accept: application/json
```

Response header:

```
HTTP/1.1 200 OK
Date: Thu, 31 Jul 2014 05:55:15 GMT
Server: Cosminexus HTTP Server
Access-Control-Expose-Headers: WWW-Authenticate
WWW-Authenticate: HSSO
34dfb124a5fcef089f853d1391341dfbee4cb_vm011150_V0810
Access-Control-Allow-Origin: *
Access-Control-Allow-Methods: GET, POST, DELETE, PUT, HEAD, OPTIONS
Access-Control-Allow-Credentials: true
Cache-Control: no-cache
Transfer-Encoding: chunked
Content-Type: application/json
```

Response body:

```
{
  "data" : [ {
    "instanceID" : "6995_310",
    "storageArrayID" : 310,
    "name" : "VSP@10.197.73.234",
    "displayName" : "VSP@10.197.73.234",
    "storageSystemInfoID" : 310,
    "externalServerConnectionID" : 6995
  } ],
  "count" : 1
}
```

Other resources

This module covers the resources found in other domains:

Getting user information

HTTP request syntax (URI)

The following URI shows information about the current user. This resource needs a minimum role of Submit.

```
GET https://host:port/Automation/version/user
```

Request

The body of the request must be empty.

Response

The response body structure is as follows:

```
{
  "userName" : "user-name",
  "accessPermission" : [ "access-permission1",... ],
  "fullName" : "full-name",
  "description" : "description",
  "email" : "e-mail"
  "resourceGroup" : [ {
    "instanceID" : "instance-id",
    "name" : "resource-group-name",
    "description" : "description",
    "accessPermission" : [ "access-permission1",... ]
  } ],
  "logonTime" : "logon-time"
}
```

Example code

Request with cURL command:

```
curl -v -H "Accept: application/json" -H "Authorization: Bearer eyJhbxxx" -X GET https://host:port/Automation/v1/user
```

Request header:

```
GET /Automation/v1/user HTTP/1.1
Authorization: Bearer eyJhbxxx
User-Agent: curl/7.36.0
Host: host:port
Accept: application/json
```

Response header:

```
HTTP/1.1 200 OK
Date: Wed, 30 Jul 2014 09:57:02 GMT
```

```

Server: Cosminexus HTTP Server
Access-Control-Expose-Headers: WWW-Authenticate
WWW-Authenticate: HSSO
2367971783cfaelf2041f3fffd4866da75763_vm011150_V0810
Access-Control-Allow-Origin: *
Access-Control-Allow-Methods: GET, POST, DELETE, PUT, HEAD, OPTIONS
Access-Control-Allow-Credentials: true
Cache-Control: no-store, no-transform
Transfer-Encoding: chunked
Content-Type: application/json

```

Response body:

```

{
  "userName" : "System",
  "accessPermission" : [ "User Management" ],
  "fullName" : "",
  "description" : "Built-in account",
  "email" : "",
  "resourceGroup" : [ {
    "instanceID" : "Automation_RG_ALL",
    "name" : "All Service Groups",
    "description" : "default service groups which contains all services",
    "accessPermission" : [ "Develop", "Execute", "Modify", "Admin",
"View" ]
  } ],
  "loginTime" : "2015-12-14T00:00:32.096-08:00"
}

```

Getting the version information

HTTP request syntax (URI)

The following URI shows information about the current product and API versions. This resource needs a minimum role of Submit.

```
GET https://host:port/Automation/version/configuration/version
```

Request

The body of the request must be empty.

Response

The response structure is as follows:

```

{
  "productName" : "product-name",
  "product Version " : "product-version",

```



```
"apiVersion" : "api-version"
}
```

Example code

Request with cURL command:

```
curl -v -H "Accept: application/json" -H "Authorization: Bearer eyJhbxxx" -X GET https://host:port/Automation/v1/configuration/version
```

Request header:

```
GET /Automation/v1/configuration/version HTTP/1.1
Authorization: Bearer eyJhbxxx
User-Agent: curl/7.36.0
Host: host:port
Accept: application/json
```

Response header:

```
HTTP/1.1 200 OK
Date: Wed, 31 Jul 2019 07:55:28 GMT
Server: Cosminexus HTTP Server
Access-Control-Expose-Headers: WWW-Authenticate
WWW-Authenticate: HSSO 978d185de7aa4616dc6c886286c6d3ea01d23e4_WIN-JLTV0PQLK2A_V0810
Access-Control-Allow-Origin: *
Access-Control-Allow-Methods: GET, POST, DELETE, PUT, HEAD, OPTIONS
Access-Control-Allow-Credentials: true
Cache-Control: no-cache
Transfer-Encoding: chunked
Content-Type: application/json
```

Response body:

```
{
  "productName" : "Hitachi Ops Center Automator",
  "productVersion" : "10.0-00",
  "apiVersion" : "01.01.00"
}
```

Appendix A: Reference information

This module describes the built-in service templates and plug-ins, reserved properties, and locale settings for plug-ins.

HTTP status codes

The API uses the following standard HTTP status codes to convey the results of the REST operations:

Status code	HTTP name	Description
200	OK	Success. A request has processed appropriately.
201	Created	Return this code instead of 200 if a resource creation processing is successful.
204	No content	Request was successful, but if the response to return does not exist, return this code instead of 200.
303	See other	Request was processed successfully using another URI. Return this code instead of 200.
400	Bad request	Request contents missing or not valid.
401	Unauthorized	Authentication/authorization credentials are not valid. Notify user that authentication is required to access a resource through the WWW-authenticate header. If the request which already contains the authorization header is being performed, show that the authentication credentials were refused.
403	Forbidden	This user is not allowed to perform this request. If there is no update privilege, delete the related resource.
404	Not found	Either the resource, the operation, or the Read privilege to the resource is missing.

Status code	HTTP name	Description
405	Method not allowed	Requested HTTP verb not allowed on this resource.
406	Not acceptable	Response format is not supported.
409	Conflict	Request cannot be finished since it conflicts with the current data existing in the server.
412	Precondition failed	The request was not received in a certain order and has failed a precondition.
415	Unsupported media type	Request format is not supported.
500	Server-side error	Processing error returned by the server.



Note: The table gives general descriptions of each status code. Specific information and descriptions might vary depending on the URI. For specific status code descriptions, see the return codes provided for each resource URI.

Using the log file for API troubleshooting

Reviewing the log files can be helpful when troubleshooting the Automator API.

The public log (`logs/Server*.log`) contains the error message when an error occurs.

API resource map

The following table gives a map of the API resources according to their GUI location. The table does not represent all available resources.

GUI				
Tab	Window	Operation/ Condition	Filter by Query	Resource
Service	Service List	Acquire service list.	N/A	Invoke the GET method of Services and acquire service list.

GUI				
Tab	Window	Operation/ Condition	Filter by Query	Resource
			serviceGroup ID	<ol style="list-style-type: none"> 1. Invoke the GET method of ServiceGroups and acquire resource group list. 2. Identify the target <code>instanceID</code> from resource group list, specify it as a query, and invoke the GET method of Services.
	Edit Service	Edit the service.	N/A	Update the service <ol style="list-style-type: none"> 1. Invoke the GET method of Services and acquire service list. 2. Identify the target <code>instanceID</code> from service list and invoke the GET method of Services/<code><instanceID></code>.

GUI				
Tab	Window	Operation/ Condition	Filter by Query	Resource
				<p>3. Edit the Service object of the response of 2).</p> <p>4. Specify the object edited at 3) as an argument, and invoke the PUT method of Services/ <i><instanceID></i>.</p>
			N/A	<p>Updated the property</p> <p>1. Invoke the GET method of Services and acquire service list.</p> <p>2. Identify the target <code>serviceID</code> from service list, invoke the GET method of PropertyValues? <code>serviceID=<serviceID></code>, and acquire a list of PropertyValues.</p>

GUI				
Tab	Window	Operation/ Condition	Filter by Query	Resource
				<p>3. Identify and edit the target instance ID from the list of PropertyValues.</p> <p>4. Specify the object edited at 3) as an argument, and invoke the PUT method of PropertyValues/ <instanceID>.</p>
	Delete Service	Delete the service.	N/A	<p>1. Invoke the GET method of Services and acquire service list.</p> <p>2. Identify the target instance ID from service list and invoke the DELETE method of Services/ <instanceID>.</p>

GUI				
Tab	Window	Operation/ Condition	Filter by Query	Resource
	Submit Service	Submit the service to run immediately.	N/A	<ol style="list-style-type: none"> 1. Invoke the GET method of Services and acquire service list. 2. Identify the target <code>instance ID</code> from service list and invoke the GET method of Services/ <code><instance/ D>/actions/ submit</code>. 3. Change the schedule and property of a response of 2) accordingly . 4. Specify the object edited at 3) as an argument, and invoke the POST method of Services/ <code><instance/ D>/actions/ submit/ invoke</code>.

GUI				
Tab	Window	Operation/ Condition	Filter by Query	Resource
				To change the interval to immediate/ scheduled/ periodical, change the <code>scheduleType</code> or <code>taskType</code> .
Task	Task list	Acquire task list.	N/A	Invoke the GET method of Task and acquire task list.
			<code>serviceID</code>	<ol style="list-style-type: none"> 1. Invoke the GET method of Service and acquire service list. 2. Identify the target <code>instanceID</code> from a service list, specify it as a query, and invoke the GET method of Task.
			<code>serviceGroupID</code>	<ol style="list-style-type: none"> 1. Invoke the GET method of ServiceGroup and acquire resource group list.

GUI				
Tab	Window	Operation/ Condition	Filter by Query	Resource
				2. Identify the target <code>instance ID</code> from resource group list, specify it as a query, and invoke the GET method of Task.
			<code>scheduleID</code>	1. Invoke the GET method of Schedule and acquire schedule list. 2. Identify the target <code>instance ID</code> from schedule list, specify it as a query, and invoke the GET method of Task.
		Display task details dialog box.	N/A	Acquire task summary 1. Invoke the GET method of Task and acquire task list.

GUI				
Tab	Window	Operation/ Condition	Filter by Query	Resource
				2. Identify the target <code>instanceID</code> from task list and invoke the GET method of Tasks/ <code><instanceID></code> .
			N/A	Acquire task property 1. Invoke the GET method of Task and acquire task list. 2. Identify the target <code>taskID</code> from task list and invoke the GET method of PropertyValue? <code>taskID=taskID</code> .
		Suspend the schedule.	N/A	1. Invoke the GET method of Task and acquire task list.

GUI				
Tab	Window	Operation/ Condition	Filter by Query	Resource
				<p>2. Identify <code>instance ID</code> of the target schedule and invoke the GET method of Services/ <code><instanceID>/actions/suspend</code>.</p> <p>3. Edit the return value of 2) and invoke the POST method of Services/ <code><instanceID>/actions/suspend/invoke</code>.</p>
		Cancel the schedule.	N/A	<p>1. Invoke the GET method of Task and acquire task list.</p> <p>2. Identify <code>instance ID</code> of the target schedule and invoke the GET method of Services/ <code><instanceID>/actions/cancel</code>.</p>

GUI				
Tab	Window	Operation/ Condition	Filter by Query	Resource
) Edit the return value of 2) and invoke the POST method of Services/ <instanceID>/ actions/cancel/ invoke.
		Resume the schedule.	N/A	<ol style="list-style-type: none"> 1. Invoke the GET method of Task and acquire task list. 2. Identify instance ID of the target schedule and invoke the GET method of Services/ <instanceID>/actions/ resume. 3. Edit the return value of 2) and invoke the POST method of Services/ <instanceID>/actions/ resume/ invoke.
		Resubmit the task.	N/A	<ol style="list-style-type: none"> 1. Invoke the GET method of Task and acquire task list.

GUI				
Tab	Window	Operation/ Condition	Filter by Query	Resource
				<p>2. Identify the target <code>instance ID</code> from task list and invoke the GET method of Tasks/ <code><instance/ D>/actions/ resubmit</code>.</p> <p>3. Edit the return value of 2) and invoke the POST method of Tasks/ <code><instance/ D>/actions/ resubmit/ invoke</code>.</p>
		Archive the task.	N/A	<p>1. Invoke the GET method of Task and acquire task list.</p> <p>2. Identify the target <code>instance ID</code> from task list and invoke the GET method of Tasks/ <code><instance/ D>/actions/ archive</code>.</p>

GUI				
Tab	Window	Operation/ Condition	Filter by Query	Resource
				3. Edit the return value of 2) and invoke the POST method of Tasks/ <i><instance/ D>/actions/ archive/</i> invoke.
		Stop the task.	N/A	1. Invoke the GET method of Task and acquire task list. 2. Identify the target <i>instance ID</i> from task list and invoke the GET method of Tasks/ <i><instance/ D>/actions/ stop.</i> 3. Edit the return value of 2) and invoke the POST method of Tasks/ <i><instance/ D>/actions/ stop/</i> invoke.

GUI				
Tab	Window	Operation/ Condition	Filter by Query	Resource
	Task History List	Acquire the task history.	N/A	Invoke the GET method of TaskHistory and acquire task history list.
			start	Specify the start date and time (start) as a query, invoke the GET method of TaskHistory, and acquire a task history list.
			end	Specify the end date and time (end) as a query, invoke the GET method of TaskHistory, and acquire task history list.
			serviceGroup ID	<ol style="list-style-type: none"> 1. Invoke the GET method of ServiceGroup and acquire resource group list. 2. Identify the target instance ID from resource group list, specify it as a query, and invoke the GET method of TaskHistory.

GUI				
Tab	Window	Operation/ Condition	Filter by Query	Resource
	Delete Task History	Delete the task history.	N/A	<ol style="list-style-type: none"> 1. Invoke the GET method of TaskHistory and acquire task history list. 2. Identify the target <code>instanceID</code> from task history list, and invoke the DELETE method of Tasks/<code><instanceID></code>.
Administration	Create Resource Group	Create a resource group.	N/A	Invoke the GET method of ServiceGroup and acquire resource group list.
			<code>role</code>	Specify the arbitrary role as a query, invoke the GET method of ServiceGroup, and acquire resource group list.
			<code>userGroupID</code>	No method is available to identify the <code>userGroupID</code> .

GUI				
Tab	Window	Operation/ Condition	Filter by Query	Resource
	Edit Resource Group	Edit the resource group.	N/A	<ol style="list-style-type: none"> 1. Invoke the GET method of ServiceGroup and acquire resource group list. 2. Identify the target <code>instance ID</code> from resource group list, and invoke the GET method of ServiceGroups/<code><instanceID></code>. 3. Edit the ServiceGroup object of the response of 2). 4. Specify the object edited at 3) as an argument, and invoke the PUT method of ServiceGroups/<code><instanceID></code>.

GUI				
Tab	Window	Operation/ Condition	Filter by Query	Resource
	Delete Resource Group	Delete the resource group.	N/A	<ol style="list-style-type: none"> 1. Invoke the GET method of ServiceGroup and acquire resource group list. 2. Identify the target <code>instance ID</code> from resource group list, and invoke the DELETE method of ServiceGroups/<code><instanceID></code>.
	Edit User Group/Add Resource Group	Edit the resource group to the user group.	N/A	<ol style="list-style-type: none"> 1. Invoke the GET method of ServiceGroup and acquire resource group list.

GUI				
Tab	Window	Operation/ Condition	Filter by Query	Resource
				<p>2. Identify the target instance ID from resource group list, and invoke the GET method of ServiceGroups/<i><instanceID>/actions/assign</i>.</p> <p>3. Edit the assign object of the response of 2). Specify the user group name set as UserGroupName by confirming it on GUI.</p> <p>4. Specify the object edited at 3) as an argument, and invoke the POST method of ServiceGroups/<i><instanceID>/actions/assign/invoke</i>.</p>

GUI				
Tab	Window	Operation/ Condition	Filter by Query	Resource
	Edit User Group/Edit Role of Resource Group	Edit the resource group to the user group.	N/A	<ol style="list-style-type: none"> 1. Invoke the GET method of ServiceGroup and acquire resource group list. 2. Identify the target <code>instance ID</code> from resource group list, and invoke the GET method of ServiceGroups/<code><instanceID>/actions/assign</code>. 3. Edit the assign object of the response of 2). Specify the user group name set as <code>UserGroupName</code> by confirming it on GUI.

GUI				
Tab	Window	Operation/ Condition	Filter by Query	Resource
				<p>4. Specify the object edited at 3) as an argument, and invoke the POST method of ServiceGroups/<i><instanceID>/actions/assign/</i>invoke.</p>
	Edit User Group/Delete Resource Group	Remove the resource group from the user group.	N/A	<p>1. Invoke the GET method of ServiceGroup and acquire resource group list.</p> <p>2. Identify the target <i>instanceID</i> from resource group list, and invoke the GET method of ServiceGroups/<i><instanceID>/actions/</i>unassign.</p>

GUI				
Tab	Window	Operation/ Condition	Filter by Query	Resource
				<p>3. Edit the unassign object of the response of 2). Specify the user group name set as UserGroup Name by confirming it on GUI.</p> <p>4. Specify the object edited at 3) as an argument, and invoke the POST method of ServiceGroups/<i><instanceID></i>/actions/unassign/invoke.</p>

Appendix B: Service and content properties list

This module describes the Ops Center Automator API services and properties.



Note: Do not use any properties that are not listed in this module. They are for internal use only.

Add host to cluster in vCenter service properties

Use the following properties to modify or create values for the Add Host to Cluster in vCenter Service.

Add host to cluster in vCenter service (edit)

keyName	Type	Description	Range	Default value
vCenterConnection	File	Specify a vCenter connection.	See Following File type property list.	-
ESXCluster	String	Specify a ESX Cluster.	-	-
ESXHosts	File	Specify ESX servers to which existing datastores need to be allocated.	See Following File type property list.	-
ConfigurationManagerConnection	File	Shows a table in which you can choose the Configuration Manager connection.	See Following File type property list.	-
StorageSystem	File	Shows a table in which you can choose the storage system.	See Following File type property list.	-

keyName	Type	Description	Range	Default value
ResourceGroup	File	Specify a resource group.	See Following File type property list.	-
PortSelection	String	Select storage port selection condition. "Smaller number of hosts": Select the port with the smallest registered WWN. (Default value) "Smaller number of volumes": Select the port with the smallest registered LUN.	"Smaller number of hosts" / "Smaller number of volumes"	"Smaller number of hosts"
ResourceCriteria	File	Specify the Storage Port Configuration Expressions (Name and Value) that meets the specified criteria (Equals, Not Equals, Starts with, and Ends with) based on the selected condition (All or Any).	See Following File type property list.	-
ScriptForHostGroupNaming	File	Write down a script to decide names of Host Groups.	-	See the following script example.

keyName	Type	Description	Range	Default value
HostMode	String	Specify Host Mode.	"HP-UX", "SOLARIS", "AIX", "WIN", "LINUX/IRIX", "TRU64", "OVMS", "NETWARE", "VMWARE", "VMWARE_EX", "WIN_EX"	VMWARE_EX
HostModeOptions	String	Specify Host Mode Options.	"HP-UX", "SOLARIS", "AIX", "WIN", "LINUX/IRIX", "TRU64", "OVMS", "NETWARE", "VMWARE", "VMWARE_EX", "WIN_EX"	VMWARE_EX
UseFabricSettings	Boolean	Specify whether to use fabric settings or not.	true / false	true
BNAConnections	File	Specify BNA Connections.	See Following File type property list.	-
BNAResourceGroup	String	Specify Resource Group.	-	-
TargetFabrics	String	Specify target fabrics.	-	-
UseExistingZone	Boolean	Specify whether to use existing zone.	true / false	false
UseActiveZoneOnly	Boolean	Specify whether to use only active zone.	true / false	true
NumOfHopsRestriction	Boolean	Specify whether to enable Num. of Hops Restriction.	true / false	false

keyName	Type	Description	Range	Default value
MaximumNumOfHops	Integer	Specify the maximum number of hops.	-	-
UpdateZoneConfiguration	Boolean	Determines whether to add to an existing zone or create a new zone. If Use Existing Zone is true, this setting is ignored even if entered.	true / false	true

keyName	Type	Description	Range	Default value
UseExistingZoneAliases	Boolean	Determines whether to use existing zone aliases. Specify True to use predefined zone aliases regardless of the specified naming conventions. If you specify False, the system selects zone aliases that follow the naming conventions. In either case, if there are no existing zone aliases, the system creates new ones that follow the naming conventions. When selecting the existing Zone Alias, Zone naming is fixed as HostZoneAliasName_StorageZoneAliasName.	true / false	false
UpdateCurrentActiveZone Configuration	Boolean	Determines whether to use Zone Active configuration when adding or creating a zone.	true / false	true

keyName	Type	Description	Range	Default value
ZoneConfigurationsToUpdate	String	Lists the zone configuration names to add (separated by commas). If Update Zone Configuration is false, this setting is ignored.	-	-
IntervalForEachFabricSettings	Integer	Specify wait time between configuring each fabric (min).	-	-
ScriptForZoneNaming	File	Specify naming rule for zone as script.	-	See the following script example.
ScriptForHostZoneAliasNaming	File	Specify naming rule for Zone Alias of host WWN as script.	-	See the following script.
ScriptForStorageZoneAliasNaming	File	Specify naming rule for Zone Alias of storage port as script.	-	See the following script example.

File type property list

Table 38 vCenterConnection

Data nesting information		Description	Range
values			
	productName	Product name of registering to Web Service Connection	"vCenter"
	name	Name	-
	ipAddress	IP address	-
	port	Port	-
	protocol	Protocol	-

Data nesting information		Description	Range
	userID	User ID	-
	status	Status of connection	-
	connectedTime	Connected time	-

Table 39 ConfigurationManagerConnection

Data nesting information		Description	Range
values			
	productName	Product name of registering to Web Service Connection	"ConfigurationManager"
	name	Name	-
	ipAddress	IP address	-
	port	Port	-
	protocol	Protocol	-
	userID	User ID	-
	status	Status of connection	-
	connectedTime	Connected time	-

Table 40 StorageSystem

Data nesting information		Description	Range
values			
	storageDeviceId	Storage Device ID	-
	model	Model	-
	serialNumber	Serial Number	-
	svplp	SVP IP Address	-

Table 41 ResourceGroup

Data nesting information		Description	Range
values			

Data nesting information		Description	Range
	resourceGroupId	Resource Group ID	-
	resourceGroupName	Resource Group Name	-
	virtualStorageId	Virtual Storage System ID	-

Table 42 ResourceCriteria

Data nesting information		Description	Range
values			
	storagePortCriteria	Storage Port Criteria	-
	condition	Condition	-
	expressions	Expression	-
	name	Name	"Name"
	op	Operation	"Equals", "Not Equals", "Starts With", "Ends With"
	value	Value	-
	join	Join condition of the Expressions	"All", "Any"

Table 43 BNACConnections

Data nesting information		Description	Range
values			
	productName	Category	-
	name	Name	-
	ipAddress	IP address / Host Name	-
	port	Port	-
	protocol	Protocol	-
	userID	User ID	-
	status	Status	-
	connectedTime	Connected time	-

Table 44 ScriptForHostGroupNaming

Specifications of the script	Description
script	Function that is written in the syntax of ECMA Script 5. The following conditions of arguments and return must be satisfied.
arguments	<p>arguments[0]: The object with the following properties is passed as an argument.</p> <p>mold: The ID of the host</p> <p>(Managed Object ID in vCenter) name: The name of the host.</p> <p>clusterName: The name of the cluster to which the host belongs.</p> <p>clusterMold: The ID of the cluster to which the host belongs.</p> <p>(Managed Object ID in vCenter) ipAddresses: The IP addresses for management of the host.</p> <p>wwns: The WWNs of the host (: separated hex value)</p>
return	<p>Script must return the string that satisfies the following conditions:</p> <ol style="list-style-type: none"> 1. Available characters: Only alphanumeric characters and " _ - 2. The first character is alphabetic 3. Host Group name is up to 64 characters
example	<pre>function(host) { /** * Following attributes are available. * * - host.moId: string * The ID of the host (Managed Object ID in vCenter) * * - host.name: string * The name of the host. * * - host.clusterName: string * The name of the cluster to which the host belongs. * * - host.clusterMoId: string * The ID of the cluster to which the host belongs. * (Managed Object ID in vCenter) * * - host.ipAddresses: string * The IP addresses for management of the host. * * - host.wwns: [string] * The WWNs of the host (: separated hex value) * */ var hostGroupName = host.name; if (! hostGroupName) { hostGroupName = "HostGroupForDataStore"; } return hostGroupName; }</pre>

Table 45 ScriptForZoneNaming / ScriptForHostZoneAliasNaming / ScriptForStorageZoneAliasNaming

Specifications of the script	Description
script	Function that is written in the syntax of ECMA Script 5. The following conditions of arguments and return must be satisfied.
arguments	<p>arguments[0]: The object with the following properties is passed as an argument.</p> <p>hostname: Host name</p> <p>hostPortWorldWideName: WWN of HBA. Separator notation is based on BNA.</p> <p>storagePortWorldWideName: WWN of CHA. Separator notation is based on BNA.</p> <p>storageSystemFamily: Display model name of the physical storage system</p> <p>storageSystemName: Name of physical storage system on Device Manager</p> <p>storageSystemSerialNumber: Serial number of physical storage system</p> <p>storagePortName: Display port name of the storage system</p> <p>virtualStorageArrayFamily: Display model name of virtual storage (if non-virtual, "-")</p> <p>virtualStorageSystemName: Name of virtual storage on Device Manager (if non-virtual, "-")</p> <p>virtualSerialNumber: Serial number of virtual storage (if non-virtual, "-")</p> <p>serviceProperties: List of the service properties passed to the plug-in</p>
return	<p>Script must return the string that satisfies the following conditions:</p> <ol style="list-style-type: none"> 1. Available characters: Only alphanumeric characters and " _ -" 2. The first character is alphabetic 3. Zone is up to 60 characters, Zone Alias is up to 64 characters 4. About Zone, the string starting from "LSAN_", "TI_", "QOSHn+_", "QOSMn+_", "QOSLn_" is not allowed (case ignored. "n" is number.)
example	<pre>(function(args) { var name; if(! args.virtualSerialNumber args.virtualSerialNumber == "-") { name =</pre>

Specifications of the script	Description
	<pre>args.hostName + "_" + args.storageSystemName + "_" + args.storagePortName; }else{ name = args.hostName + "_" + args.virtualStorageSystemName + "_" + args.storagePortName; } if (!(name === null typeof(name) == "string" name instanceof String)) { throw new Error("Zone name must be a string: "+ name); } name = name.replace(/^[A-Za- z0-9_]/g, '_'); if(name.length > 60){ throw new Error("Zone name must be within 60 characters: "+ name); } if (/^[A-Z]/i.test(name) == false) { throw new Error("Zone name must start with a alphabet: "+ name); } if (/^LSAN_/i.test(name) /^TI_/i.test(name) /^QOS[HML][0-9]+_/ i.test(name)) { throw new Error("Zone name has the prefix LSAN_, TI_ or QOSxx_ cannot be for normal zone: "+name); } return name; })</pre>

Add host to cluster in vCenter service (submit)

keyName	Type	Description	Range	Default value
vCenterConnection	File	Specify a vCenter connection.	See the following file type property list.	-
ESXCluster	String	Specify a ESX Cluster.	-	-
ESXHosts	File	Specify ESX servers to which existing datastores need to be allocated.	See the following file type property list.	-
ConfigurationManagerCon nection	File	Shows a table in which you can choose the Configuration Manager connection.	See the following file type property list.	-

keyName	Type	Description	Range	Default value
StorageSystem	File	Shows a table in which you can choose the storage system.		-
ResourceGroup	File	Specify a resource group.	See the following file type property list.	-
PortSelection	String	Select storage port selection condition. "Smaller number of hosts": Select the port with the smallest registered WWN. (Default value) "Smaller number of volumes": Select the port with the smallest registered LUN.	"Smaller number of hosts" / "Smaller number of volumes"	"Smaller number of hosts"
ResourceCriteria	File	Specify the Storage Port Configuration Expressions (Name and Value) that meets the specified criteria (Equals, Not Equals, Starts with, and Ends with) based on the selected condition (All or Any).	See the following file type property list.	-
ScriptForHostGroupNaming	File	Write down a script to decide names of Host Groups.	-	See the following script example.

keyName	Type	Description	Range	Default value
HostMode	String	Specify Host Mode.	"HP-UX", "SOLARIS", "AIX", "WIN", "LINUX/IRIX", "TRU64", "OVMS", "NETWARE", "VMWARE", "VMWARE_EX", "WIN_EX"	VMWARE_EX
HostModeOptions	String	Specify Host Mode Options.	"HP-UX", "SOLARIS", "AIX", "WIN", "LINUX/IRIX", "TRU64", "OVMS", "NETWARE", "VMWARE", "VMWARE_EX", "WIN_EX"	VMWARE_EX
UseFabricSettings	Boolean	Specify whether to use fabric settings or not.	true / false	true
BNAConnections	File	Specify BNA Connections.	See the following file type property list.	-
BNAResourceGroup	String	Specify Resource Group.	-	-
TargetFabrics	String	Specify target fabrics.	-	-
UseExistingZone	Boolean	Specify whether to use existing zone.	true / false	false
UseActiveZoneOnly	Boolean	Specify whether to use only active zone.	true / false	true
NumOfHopsRestriction	Boolean	Specify whether to enable Num. of Hops Restriction.	true / false	false

keyName	Type	Description	Range	Default value
MaximumNumOfHops	Integer	Specify the maximum number of hops.	-	-
UpdateZoneConfiguration	Boolean	Determines whether to add to an existing zone or create a new zone. If Use Existing Zone is true, this setting is ignored even if entered.	true / false	true

keyName	Type	Description	Range	Default value
UseExistingZoneAliases	Boolean	Determines whether to use existing zone aliases. Specify True to use predefined zone aliases regardless of the specified naming conventions. If you specify False, the system selects zone aliases that follow the naming conventions. In either case, if there are no existing zone aliases, the system creates new ones that follow the naming conventions. When selecting the existing Zone Alias, Zone naming is fixed as HostZoneAliasName_StorageZoneAliasName.	true / false	false
UpdateCurrentActiveZone Configuration	Boolean	Determines whether to use Zone Active configuration when adding or creating a zone.	true / false	true

keyName	Type	Description	Range	Default value
ZoneConfigurationsToUpdate	String	Lists the zone configuration names to add (separated by commas). If Update Zone Configuration is false, this setting is ignored.	-	-
IntervalForEachFabricSettings	Integer	Specify wait time between configuring each fabric (min).	-	-
ScriptForZoneNaming	File	Specify naming rule for zone as script.	-	See the following script example.
ScriptForHostZoneAliasNaming	File	Specify naming rule for Zone Alias of host WWN as script.	-	See the following script example.
ScriptForStorageZoneAliasNaming	File	Specify naming rule for Zone Alias of storage port as script.	-	See the following script example.

File type property list

Table 46 vCenterConnection

Data nesting information		Description	Range
values			
	productName	Product name of registering to Web Service Connection	"vCenter"
	name	Name	-
	ipAddress	IP address	-
	port	Port	-
	protocol	Protocol	-

Data nesting information		Description	Range
	userID	User ID	-
	status	Status of connection	-
	connectedTime	Connected time	-

Table 47 ConfigurationManagerConnection

Data nesting information		Description	Range
values			
	productName	Product name of registering to Web Service Connection	"ConfigurationManager"
	name	Name	-
	ipAddress	IP address	-
	port	Port	-
	protocol	Protocol	-
	userID	User ID	-
	status	Status of connection	-
	connectedTime	Connected time	-

Table 48 StorageSystem

Data nesting information		Description	Range
values			
	storageDeviceId	Storage Device ID	-
	model	Model	-
	serialNumber	Serial Number	-
	svplp	SVP IP Address	-

Table 49 ResourceGroup

Data nesting information		Description	Range
values			

Data nesting information		Description	Range
	resourceGroupId	Resource Group ID	-
	resourceGroupName	Resource Group Name	-
	virtualStorageId	Virtual Storage System ID	-

Table 50 ResourceCriteria

Data nesting information		Description	Range
values			
	storagePortCriteria	Storage Port Criteria	-
	condition	Condition	-
	expressions	Expression	-
	name	Name	"Name"
	op	Operation	"Equals", "Not Equals", "Starts With", "Ends With"
	value	Value	-
	join	Join condition of the Expressions	"All", "Any"

Table 51 BNACConnections

Data nesting information		Description	Range
values			
	productName	Category	-
	name	Name	-
	ipAddress	IP address / Host Name	-
	port	Port	-
	protocol	Protocol	-
	userID	User ID	-
	status	Status	-
	connectedTime	Connected time	-

Table 52 ScriptForHostGroupNaming

Specifications of the script	Description
script	Function that is written in the syntax of ECMA Script 5. The following conditions of arguments and return must be satisfied.
arguments	<p>arguments[0]: The object with the following properties is passed as an argument.</p> <p>mold: The ID of the host</p> <p>(Managed Object ID in vCenter) name: The name of the host.</p> <p>clusterName: The name of the cluster to which the host belongs.</p> <p>clusterMold: The ID of the cluster to which the host belongs.</p> <p>(Managed Object ID in vCenter) ipAddresses: The IP addresses for management of the host.</p> <p>wwns: The WWNs of the host (: separated hex value)</p>
return	<p>Script must return the string that satisfies the following conditions:</p> <ol style="list-style-type: none"> 1. Available characters: Only alphanumeric characters and “ _ ” 2. The first character is alphabetic 3. Host Group name is up to 64 characters
example	<pre>function(host) { /** * Following attributes are available. * * - host.moId: string * The ID of the host (Managed Object ID in vCenter) * * - host.name: string * The name of the host. * * - host.clusterName: string * The name of the cluster to which the host belongs. * * - host.clusterMoId: string * The ID of the cluster to which the host belongs. * (Managed Object ID in vCenter) * * - host.ipAddresses: string * The IP addresses for management of the host. * * - host.wwns: [string] * The WWNs of the host (: separated hex value) * */ var hostGroupName = host.name; if (! hostGroupName) { hostGroupName = "HostGroupForDataStore"; } return hostGroupName; }</pre>

Table 53 ScriptForZoneNaming / ScriptForHostZoneAliasNaming / ScriptForStorageZoneAliasNaming

Specifications of the script	Description
script	Function that is written in the syntax of ECMA Script 5. The following conditions of arguments and return must be satisfied.
arguments	<p>arguments[0]: The object with the following properties is passed as an argument.</p> <p>hostname: Host name</p> <p>hostPortWorldWideName: WWN of HBA. Separator notation is based on BNA.</p> <p>storagePortWorldWideName: WWN of CHA. Separator notation is based on BNA.</p> <p>storageSystemFamily: Display model name of the physical storage system</p> <p>storageSystemName: Name of physical storage system on Device Manager</p> <p>storageSystemSerialNumber: Serial number of physical storage system</p> <p>storagePortName: Display port name of the storage system</p> <p>virtualStorageArrayFamily: Display model name of virtual storage (if non-virtual, "-")</p> <p>virtualStorageSystemName: Name of virtual storage on Device Manager (if non-virtual, "-")</p> <p>virtualSerialNumber: Serial number of virtual storage (if non-virtual, "-")</p> <p>serviceProperties: List of the service properties passed to the plug-in</p>
return	<p>Script must return the string that satisfies the following conditions:</p> <ol style="list-style-type: none"> 1. Available characters: Only alphanumeric characters and " _" 2. The first character is alphabetic 3. Zone is up to 60 characters, Zone Alias is up to 64 characters 4. About Zone, the string starting from "LSAN_", "TI_", "QOSHn+", "QOSMn+", "QOSLn_" is not allowed (case ignored. "n" is number.)
example	<pre>(function(args) { var name; if(! args.virtualSerialNumber args.virtualSerialNumber == "-"){ name =</pre>

Specifications of the script	Description
	<pre>args.hostName + "_" + args.storageSystemName + "_" + args.storagePortName; }else{ name = args.hostName + "_" + args.virtualStorageSystemName + "_" + args.storagePortName; } if (!(name === null typeof(name) == "string" name instanceof String)) { throw new Error("Zone name must be a string: "+ name); } name = name.replace(/^[A-Za-z0- 9_]/g, '_'); if(name.length > 60){ throw new Error("Zone name must be within 60 characters: "+ name); } if (/^[A-Z]/i.test(name) == false) { throw new Error("Zone name must start with a alphabet: "+ name); } if (/^LSAN_/i.test(name) /^TI_/i.test(name) /^QOS[HML][0-9]+_/ i.test(name)) { throw new Error("Zone name has the prefix LSAN_, TI_ or QOSxx_ cannot be for normal zone: "+name); } return name; })</pre>

Add host to cluster in vCenter service (task details)

Use the following information to add Host to Cluster in vCenter Service.

keyName	Type	Description	Range
Ldevs	File	-	See the "File type property list" section following this table.
LunPaths	File	-	See the "File type property list" section following this table.
ZoneConfigurationCreationResult	File	-	See the "File type property list" section following this table.
ZoneCreationResult	File	-	See the "File type property list" section following this table.
ZoneAliasCreationResult	File	-	See the "File type property list" section following this table.
ZoneConfigurationUpdateResult	File	-	See the "File type property list" section following this table.
ZoneUpdateResult	File	-	See the "File type property list" section following this table.

keyName	Type	Description	Range
ZoneAliasUpdateResult	File	-	See the "File type property list" section following this table.

File type property list**Table 54 Ldevs**

Data nesting information		Description	Range
value ¹			
	ldevId	LDEV ID	-
	virtualLdevId	Virtual LDEV ID	-
	label	Label	-
	byteFormatCapacity	Capacity	-
	blockCapacity	Block Capacity	-
	poolId	Pool ID	-
	resourceGroupId	Resource Group ID	-
	numOfPorts	No. of Ports	-
	numOfUsedBlock	No. of Used Blocks	-
	isFullAllocationEnabled	Full Allocation Enabled	-
	emulationType	Emulation Type	-
	clprId	CLPR ID	-
	mpBladeId	MP Blade ID	-
	dataReductionMode	Date Reduction Mode	-
	isAluaEnabled	ALUA Enabled	-
	status	Status	-
	ssid	SSID	-
	dataReductionStatus	Data Reduction Status	-
1. Repeatable. Repeatable items must be repeated and must include all lower layer tags.			

Table 55 LunPaths

Data nesting information		Description	Range
values ¹			
	hostName	Host Name	-
	hostPortName	Host Port WWN	-
	portWorldWideName	Storage Port WWN	-
	storageDeviceId	Storage Device ID	-
	portName	Storage Port Name	-
	lun	LUN	-
	portType	Port Type	-
	capacity	Capacity	-
	ldevId	LDEV ID	-
	hostGroupNameOrScsiTarget	Host Group Name	-
	hostGroupNumber	Host Group Number	-
	hostMode	Host Mode	-
	hostModeOptions	Host Mode Options	-
	storageSystemModel	Storage System Model	-
	storageSystemSerialNumber	Storage System Serial No.	-
	ldevLabel	LDEV Label	-
	virtualStorageMachineResourceGroupName	Resource Group Name	-
	virtualLdevId	Virtual LDEV ID	-
	poolId	Pool ID	-
	asymmetricAccessStatus	Asymmetric Access State	-
1. Repeatable. Repeatable items must be repeated and must include all lower layer tags.			

Table 56 ZoneConfigurationCreationResult

Data nesting information		Description	Range
values ¹			
	name	Name	-
	zoneNames	Zone Names	-
	bnaname	BNA Name	-
	fabricName	Fabric Name	-
1. Repeatable. Repeatable items must be repeated and must include all lower layer tags.			

Table 57 ZoneCreationResult

Data nesting information		Description	Range
values ¹			
	name	Name	-
	displayNames	Type	-
	aliasNames	Alias Names	-
	memberNames	Member Names	-
	bnaname	BNA Name	-
	fabricName	Fabric Name	-
1. Repeatable. Repeatable items must be repeated and must include all lower layer tags.			

Table 58 ZoneAliasCreationResult

Data nesting information		Description	Range
values ¹			
	name	Name	-
	memberNames	Member Names	-
	bnaname	BNA Name	-
	fabricName	Fabric Name	-
1. Repeatable. Repeatable items must be repeated and must include all lower layer tags.			

Table 59 ZoneConfigurationUpdateResult

Data nesting information		Description	Range
values ¹			
	name	Name	-
	zoneNames	Zone Names	-
	bnaname	BNA Name	-
	fabricName	Fabric Name	-
1. Repeatable. Repeatable items must be repeated and must include all lower layer tags.			

Table 60 ZoneUpdateResult

Data nesting information		Description	Range
values ¹			
	name	Name	-
	type	Type	-
	aliasNames	Alias Names	-
	memberNames	Member Names	-
	bnaname	BNA Name	-
	fabricName	Fabric Name	-
1. Repeatable. Repeatable items must be repeated and must include all lower layer tags.			

Table 61 ZoneAliasUpdateResult

Data nesting information		Description	Range
values ¹			
	name	Name	-
	memberNames	Member Names	-
	bnaname	BNA Name	-
	fabricName	Fabric Name	-
1. Repeatable. Repeatable items must be repeated and must include all lower layer tags.			

Allocate fabric aware volumes and create datastore for ESX cluster

Use the following properties to modify or create values for the allocate fabric aware volumes and create datastore for ESX cluster.

Allocate fabric aware volumes and create datastore for ESX cluster (edit)

keyName	Type	Description	Range	Default value
vCenterConnection	File	Specify a vCenter connection.	See Following File type property list.	-
ESXCluster	File	Specify an ESX Cluster.	See Following File type property list.	-
performLIPReset	Boolean	Perform an LIP Reset on the ESX host. If LIP Reset is enabled, you must register agentless remote connection settings for each ESX Server.	true / false	false
esxPromptPattern	String	Specifies the command prompt pattern to use when running esxccli on the ESX server. You do not need to specify this if "Perform LIP Reset" is disabled.	-	^[^\\]*\\
ConfigurationManagerConnection	File	Gives a table in which you can choose the Configuration Manager connection.	See Following File type property list.	-

keyName	Type	Description	Range	Default value
StorageSystem	File	Gives a table in which you can choose the storage system.	See Following File type property list.	-
ResourceGroup	File	Specify a resource group.	See Following File type property list.	-
VirtualModel	String	Select a Virtual Model associated with VSM. This is needed when allocating volumes to VSM.	<p>"R900": If the virtual model is "VSP 5100, 5500, 5100H, 5500H" or "VSP 5200, 5600, 5200H, 5600H".</p> <p>"R800": If the virtual model is "VSP G1000/VSP G1500".</p> <p>"R700": If the virtual model is "VSP".</p> <p>"R600": If the virtual model is "USP VM", "USP V.</p> <p>"HM850": If the virtual model is "VSP F350, F370, F700, F900", "VSP G350, G370, G700, G900", "VSP G150".</p>	-

keyName	Type	Description	Range	Default value
			<p>"HM800": If the virtual model is "VSP G400, G600 and VSP F400, F600," "VSP G200".</p> <p>"HM700": If the virtual model is "HUS VM".</p> <p>"D850": If the virtual model is "HUS110", "HUS130", "HUS150".</p>	
VirtualSerialNumber	String	Specify the Virtual Serial Number if the selected resource group is VSM.	-	-
PortSelection	String	<p>Select the storage port selection condition. "Smaller number of hosts": Select the port with the smallest registered WWN. (Default value)</p> <p>"Smaller number of volumes: Select the port with the smallest registered LUN.</p>	"Smaller number of hosts" / "Smaller number of volumes"	"Smaller number of hosts"

keyName	Type	Description	Range	Default value
ResourceCriteria	File	Specify the Storage Port Configuration Expressions (Name and Value) that meets the specified criteria (Equals, Not Equals, Starts with, and Ends with) based on the selected condition (All or Any).	See Following File type property list.	-
VolumeSettings	File	Specify the volume information to use when creating volumes.	See Following File type property list.	-
ScriptForHostGroupNaming	File	Specify a naming rule for the Host Group name as a script.	-	See the following script example
HostMode	String	Specify the Host Mode.	"HP-UX", "SOLARIS", "AIX", "WIN", "LINUX/IRIX", "TRU64", "OVMS", "NETWARE", "VMWARE", "VMWARE_EX", "WIN_EX"	VMWARE_EX
HostModeOptions	String	Specify the Host Mode Options.	"HP-UX", "SOLARIS", "AIX", "WIN", "LINUX/IRIX", "TRU64", "OVMS", "NETWARE", "VMWARE", "VMWARE_EX", "WIN_EX"	VMWARE_EX
UseFabricSettings	Boolean	Specify whether to use fabric settings.	true / false	true

keyName	Type	Description	Range	Default value
BNAConnections	File	Specify BNA connections.	See Following File type property list.	-
BNAResourceGroup	String	Specify a resource group.	-	-
TargetFabrics	String	Specify target fabrics.	-	-
UseExistingZone	Boolean	Specify whether to use an existing zone.	true / false	false
UseActiveZoneOnly	Boolean	Specify whether to use active zones only.	true / false	true
NumOfHopsRestriction	Boolean	Specify whether to enable Num. of Hops Restriction.	true / false	false
MaximumNumOfHops	Integer	Specify the maximum number of hops.	-	0
UpdateZoneConfiguration	Boolean	Determines whether to add to an existing zone or create a new zone. If Use Existing Zone is true, this setting is ignored even if entered.	true / false	true

keyName	Type	Description	Range	Default value
UseExistingZoneAliases	Boolean	Determines whether to use existing zone aliases. Specify True to use predefined zone aliases regardless of the specified naming conventions. If you specify False, the system selects zone aliases that follow the naming conventions. In either case, if there are no existing zone aliases, the system creates new ones that follow the naming conventions. When selecting the existing Zone Alias, Zone naming is fixed as HostZoneAliasName_StorageZoneAliasName.	true / false	false
UpdateCurrentActiveZone Configuration	Boolean	Determines whether to use Zone Active configuration when adding or creating a zone.	true / false	true
ZoneConfigurationsToUpdate	String	Lists the zone configuration names to add (separated by commas). If Update Zone Configuration is false, this setting is ignored.	-	-
IntervalForEachFabricSettings	Integer	Specify the wait time between configuring each fabric (min).	-	0

keyName	Type	Description	Range	Default value
ScriptForZoneNaming	File	Specify the naming for the zone as script.	-	See the following script example
ScriptForHostZoneAliasNaming	File	Specify the naming for the Zone Alias of the host WWN as script.	-	See the following script example
ScriptForStorageZoneAliasNaming	File	Specify the naming rule for the Zone Alias of the storage port as script.	-	See the following script example
DatastoreCluster	String	Specify a Datastore Cluster in which to add created DataStores.	-	-
DatastoreNamePrefix	String	Specify a prefix for the datastores.	-	-
VMFSVersion	String	Specify the VMFS version for the datastore.	5 / 6	6
BlockSize	String	Specify the block size for the datastore.	1	1
StorageIOControl	Boolean	Specify whether to enable storage I/O control for the datastore.	true / false	false
ThresholdType	String	Specify the type of threshold; Latency Threshold or Throughput Threshold.	"Latency Threshold", "Throughput Threshold"	Latency Threshold
ThresholdValue	Integer	If you enable storage I/O control, specify the latency threshold.	5-100	30

keyName	Type	Description	Range	Default value
toAddress	String	Specify the To email addresses. Use a comma to separate multiple addresses.	-	-
ccAddress	String	Specify the Cc email addresses. Use a comma to separate multiple addresses.	-	-
mailSubject	String	Specify the email subject.	-	-
mailBody	String	Specify the email body.	-	-
dialogText	File	Specify HTML or text in the Response Entry dialog box. To change a service property value in the Response Entry dialog box, specify the property key for the 'name' attribute of an input tag (<input>) or a select tag (<select>).	-	ESX servers don't recognize the newly added volumes. Make sure to let ESX servers to recognize them by resetting HBA or restarting the server, then click Proceed .

File type property list

Table 62 vCenterConnection

Data nesting information		Description	Range
values			
	productName	Product name to register when creating a Web Service Connection.	"vCenter"
	name	Name.	-
	ipAddress	IP address.	-
	port	Port.	-
	protocol	Protocol.	-
	userID	User ID.	-
	status	Status of the connection.	-
	connectedTime	Connected time.	-

Table 63 ESXCluster

Data nesting information		Description	Range
values			
	storageDeviceId	Storage Device ID.	-
	model	Model.	-
	serialNumber	Serial Number.	-
	svplp	SVP IP Address.	-

Table 64 ConfigurationManagerConnection

Data nesting information		Description	Range
values			
	productName	Product name to register when creating a Web Service Connection	"ConfigurationManager"
	name	Name.	-
	ipAddress	IP address.	-

Data nesting information		Description	Range
	port	Port.	-
	protocol	Protocol.	-
	userID	User ID.	-
	status	Status of the connection.	-
	connectedTime	Connected time.	-

Table 65 StorageSystem

Data nesting information		Description	Range
values			
	storageDeviceId	Storage Device ID.	-
	model	Model.	-
	serialNumber	Serial Number.	-
	svplp	SVP IP Address.	-

Table 66 ResourceGroup

Data nesting information		Description	Range
values			
	resourceGroupId	Resource Group ID.	-
	resourceGroupName	Resource Group Name.	-
	virtualStorageId	Virtual Storage System ID.	-

Table 67 ResourceCriteria

Data nesting information		Description	Range
values			
	storagePortCriteria	Storage Port Criteria.	-
	condition	Condition.	-
	expressions	Expression.	-

Data nesting information		Description	Range
	name	Name.	"Name".
	op	Operation.	"Equals", "Not Equals", "Starts With", "Ends With".
	value	Value.	-
	join	Join condition of the Expressions.	"All", "Any".

Table 68 VolumeSettings

Data nesting information		Description	Range
values			
	numberOfVolumes	Number of Volumes	
	ldevIdStartsFrom	LDEV ID starts from	0-16777215
	volumeCapacity	Volume Capacity	2048-
	pool		
	poolID	Pool ID	
	poolName	Pool Name	
	poolType	Pool Type	
	usedCapacityRate	Used Capacity Rate(%)	
	availableVolumeCapacity	Available Capacity	
	totalPoolCapacity	Total Capacity	
	numOfLdevs	Number of Volumes	
	volumeLabel	Volume Label	^[A-Za-z0-9\.\:@_][A-Za-z0-9\.\:@_]*\$
	lunStartsFrom	LUN starts from	0-2048
	virtualLdevIdStartsFrom	Virtual LDEV ID starts from	0-65279

Table 69 BNACConnections

Data nesting information		Description	Range
values			
	productName	Category.	-
	name	Name.	-
	ipAddress	IP address / Host Name.	-
	port	Port.	-
	protocol	Protocol.	-
	userID	User ID.	-
	status	Status.	-
	connectedTime	Connected time.	-

Table 70 ScriptForHostGroupNaming

Specifications of the script	Description
script	Function that is written in the syntax of ECMA Script 5. The following conditions of arguments and return values must be satisfied.
arguments	<p>arguments[0]: The object with the following properties is passed as an argument.</p> <p>mold: The ID of the host</p> <p>(Managed Object ID in vCenter) name: The name of the host.</p> <p>clusterName: The name of the cluster to which the host belongs.</p> <p>clusterMold: The ID of the cluster to which the host belongs.</p> <p>(Managed Object ID in vCenter) ipAddresses: The IP addresses for management of the host.</p> <p>wwns: The WWNs of the host (: separated hex value)</p>
return	<p>Script must return the string that satisfies the following conditions:</p> <ol style="list-style-type: none"> 1. Available characters: Only alphanumeric characters and “_” 2. The first character is alphabetic 3. Host Group name is up to 64 characters
example	<pre>function(host) { /** * Following attributes are available. * * - host.moId: string * The ID of the host (Managed Object ID in vCenter) * * - host.name:</pre>

Specifications of the script	Description
	<pre> string * The name of the host. * * - host.clusterName: string * The name of the cluster to which the host belongs. * * - host.clusterMoId: string * The ID of the cluster to which the host belongs. * (Managed Object ID in vCenter) * * - host.ipAddresses: string * The IP addresses for management of the host. * * - host.wwns: [string] * The WWNs of the host (: separated hex value) * */ var hostGroupName = host.name; if (!hostGroupName) { hostGroupName = "HostGroupForDataStore"; } return hostGroupName; } </pre>

**Table 71 ScriptForZoneNaming / ScriptForHostZoneAliasNaming /
ScriptForStorageZoneAliasNaming**

Specifications of the script	Description
script	Function that is written in the syntax of ECMA Script 5. The following conditions of arguments and return values must be satisfied.
arguments	<p>arguments[0]: The object with the following properties is passed as an argument.</p> <p>hostname: Host name</p> <p>hostPortWorldWideName: WWN of HBA. Separator notation is based on BNA.</p> <p>storagePortWorldWideName: WWN of CHA. Separator notation is based on BNA.</p> <p>storageSystemFamily: Display model name of the physical storage system</p> <p>storageSystemName: Name of physical storage system on Device Manager</p> <p>storageSystemSerialNumber: Serial number of physical storage system</p> <p>storagePortName: Display port name of the storage system</p> <p>virtualStorageArrayFamily: Display model name of virtual storage (if non-virtual, "-")</p> <p>virtualStorageSystemName: Name of virtual storage on Device Manager (if non-virtual, "-")</p>

Specifications of the script	Description
	virtualSerialNumber: Serial number of virtual storage (if non-virtual, "-") serviceProperties: List of the service properties passed to the plug-in
return	Script must return the string that satisfies the following conditions: <ol style="list-style-type: none"> 1. Available characters: Only alphanumeric characters and "_" 2. The first character is alphabetic 3. Zone is up to 60 characters, Zone Alias is up to 64 characters 4. About Zone, the string starting from "LSAN_", "TI_", "QOSHn+_ ", "QOSMn+_ ", "QOSLn_" is not allowed (case ignored. "n" is number.)
example	<pre>(function(args) { var name; if(! args.virtualSerialNumber args.virtualSerialNumber == "-"){ name = args.hostName + "_" + args.storageSystemName + "_" + args.storagePortName; }else{ name = args.hostName + "_" + args.virtualStorageSystemName + "_" + args.storagePortName; } if (!(name === null typeof(name) == "string" name instanceof String)) { throw new Error("Zone name must be a string: "+ name); } name = name.replace(/^[A-Za-z0-9_]/g, '_'); if(name.length > 60){ throw new Error("Zone name must be within 60 characters: "+ name); } if (/^[A-Z]/ i.test(name) == false) { throw new Error("Zone name must start with a alphabet: "+ name); } if (/^LSAN_/ i.test(name) /^TI_/i.test(name) /^QOS[HML][0- 9]_+/i.test(name)) { throw new Error("Zone name has the prefix LSAN_, TI_ or QOSxx_ cannot be for normal zone: "+name); } return name; })</pre>

Allocate fabric aware volumes and create datastore for ESX cluster (submit)

keyName	Type	Description	Range	Default value
vCenterConnection	File	Specify a vCenter connection.	See the following File Type property list.	-

keyName	Type	Description	Range	Default value
ESXCluster	File	Specify an ESX Cluster.	See the following File Type property list.	-
performLIPReset	Boolean	Perform an LIP Reset on the ESX host. If LIP Reset is enabled, you must register agentless remote connection settings for each ESX Server.	true / false	false
esxPromptPattern	String	Specifies the command prompt pattern to use when running <code>esxccli</code> on the ESX server. You do not need to specify this if "Perform LIP Reset" is disabled.	-	^[^\\]*\\
ConfigurationManagerConnection	File	Gives a table in which you can choose the Configuration Manager connection.	See the following File Type property list.	-
StorageSystem	File	Gives a table in which you can choose the storage system.	See the following File Type property list.	-
ResourceGroup	File	Specify a resource group.	See the following File Type property list.	-

keyName	Type	Description	Range	Default value
VirtualModel	String	Select a Virtual Model associated with VSM. This is needed when allocating volumes to VSM.	<p>"R900": If the virtual model is "VSP 5100, 5500, 5100H, 5500H" or "VSP 5200, 5600, 5200H, 5600H".</p> <p>"R800": If the virtual model is "VSP G1000/VSP G1500".</p> <p>"R700": If the virtual model is "VSP".</p> <p>"R600": If the virtual model is "USP VM","USP V.</p> <p>"HM850": If the virtual model is "VSP F350, F370, F700, F900","VSP G350, G370, G700, G900","VSP G150".</p> <p>"HM800": If the virtual model is "VSP G400, G600 and VSP F400, F600," "VSP G200".</p> <p>"HM700": If the virtual model is "HUS VM".</p>	-

keyName	Type	Description	Range	Default value
			"D850": If the virtual model is "HUS110", "HUS130", "HUS150".	
VirtualSerialNumber	String	Specify the Virtual Serial Number if the selected resource group is VSM.	-	-
PortSelection	String	Select the storage port selection condition. "Smaller number of hosts": Select the port with the smallest registered WWN. (Default value) "Smaller number of volumes: Select the port with the smallest registered LUN.	"Smaller number of hosts" / "Smaller number of volumes"	"Smaller number of hosts"
ResourceCriteria	File	Specify the Storage Port Configuration Expressions (Name and Value) that meets the specified criteria (Equals, Not Equals, Starts with, and Ends with) based on the selected condition (All or Any).	See the following File Type property list.	-
VolumeSettings	File	Specify the volume information to use when creating volumes.	See the following File Type property list.	-
ScriptForHostGroupNaming	File	Specify a naming rule for the Host Group name as a script.	-	See the following script example

keyName	Type	Description	Range	Default value
HostMode	String	Specify the Host Mode.	"HP-UX", "SOLARIS", "AIX", "WIN", "LINUX/IRIX", "TRU64", "OVMS", "NETWARE", "VMWARE", "VMWARE_E X", "WIN_EX"	VMWAR E_EX
HostModeOptions	String	Specify the Host Mode Options.	"HP-UX", "SOLARIS", "AIX", "WIN", "LINUX/IRIX", "TRU64", "OVMS", "NETWARE", "VMWARE", "VMWARE_E X", "WIN_EX"	VMWAR E_EX
UseFabricSettings	Boolean	Specify whether to use fabric settings.	true / false	true
BNAConnections	File	Specify BNA connections.	See the following File Type property list.	
BNAResourceGroup	String	Specify a resource group.	-	-
TargetFabrics	String	Specify target fabrics.	-	-
UseExistingZone	Boolean	Specify whether to use an existing zone.	true / false	false
UseActiveZoneOnly	Boolean	Specify whether to use active zones only.	true / false	true
NumOfHopsRestriction	Boolean	Specify whether to enable Num. of Hops Restriction.	true / false	false

keyName	Type	Description	Range	Default value
MaximumNumOfHops	Integer	Specify the maximum number of hops.		0
UpdateZoneConfiguration	Boolean	Determines whether to add to an existing zone or create a new zone. If Use Existing Zone is true, this setting is ignored even if entered.	true / false	true
UseExistingZoneAliases	Boolean	Determines whether to use existing zone aliases. Specify True to use predefined zone aliases regardless of the specified naming conventions. If you specify False, the system selects zone aliases that follow the naming conventions. In either case, if there are no existing zone aliases, the system creates new ones that follow the naming conventions. When selecting the existing Zone Alias, Zone naming is fixed as HostZoneAliasName_StorageZoneAliasName.	true / false	false
UpdateCurrentActiveZone Configuration	Boolean	Determines whether to use Zone Active configuration when adding or creating a zone.	true / false	true

keyName	Type	Description	Range	Default value
ZoneConfigurationsToUpdate	String	Lists the zone configuration names to add (separated by commas). If Update Zone Configuration is false, this setting is ignored.	-	-
IntervalForEachFabricSettings	Integer	Specify the wait time between configuring each fabric (min).	-	0
ScriptForZoneNaming	File	Specify the naming for the zone as script.	-	See the following script example.
ScriptForHostZoneAliasNaming	File	Specify the naming for the Zone Alias of the host WWN as script.	-	See the following script example.
ScriptForStorageZoneAliasNaming	File	Specify the naming rule for the Zone Alias of the storage port as script.	-	See the following script example.
DatastoreCluster	String	Specify a Datastore Cluster in which to add created DataStores.	-	-
DatastoreNamePrefix	String	Specify a prefix for the datastores.	-	-
VMFSVersion	String	Specify the VMFS version for the datastore that is to be created.	5 / 6	6
BlockSize	String	Specify the block size for the datastore.	1	1
StorageIOControl	Boolean	Specify whether to enable storage I/O control for the datastore.	true / false	false

keyName	Type	Description	Range	Default value
ThresholdType	String	Specify the type of threshold; Latency Threshold or Throughput Threshold.	"Latency Threshold", "Throughput Threshold"	Latency Threshold
ThresholdValue	Integer	If you enable storage I/O control, specify the latency threshold.	5-100	30
toAddress	String	Specify the To email addresses. Use a comma to separate multiple addresses.	-	-
ccAddress	String	Specify the Cc email addresses. Use a comma to separate multiple addresses.	-	-
mailSubject	String	Specify the email subject.	-	-
mailBody	String	Specify the email body.	-	-

keyName	Type	Description	Range	Default value
dialogText	File	Specify HTML or text in the Response Entry dialog box. To change a service property value in the Response Entry dialog box, specify the property key for the 'name' attribute of an input tag (<input>) or a select tag (<select>).	-	ESX servers don't recognize the newly added volumes. Make sure to let ESX servers to recognize them by resetting HBA or restarting the server, then click Proceed.

File type property list

Table 72 vCenterConnection

Data nesting information		Description	Range
values			
	productName	Product name to register when creating a Web Service Connection.	"vCenter"
	name	Name.	-
	ipAddress	IP address.	-
	port	Port.	-
	protocol	Protocol.	-
	userID	User ID.	-
	status	Status of the connection.	-

Data nesting information		Description	Range
	connectedTime	Connected time.	-

Table 73 ESXCluster

Data nesting information		Description	Range
values			
	storageDeviceId	Storage Device ID.	-
	model	Model.	-
	serialNumber	Serial Number.	-
	svplp	SVP IP Address.	-

Table 74 ConfigurationManagerConnection

Data nesting information		Description	Range
values			
	productName	Product name to register when creating a Web Service Connection	"ConfigurationManager"
	name	Name.	-
	ipAddress	IP address.	-
	port	Port.	-
	protocol	Protocol.	-
	userID	User ID.	-
	status	Status of the connection.	-
	connectedTime	Connected time.	-

Table 75 StorageSystem

Data nesting information		Description	Range
values			
	storageDeviceId	Storage Device ID.	-
	model	Model.	-

Data nesting information		Description	Range
	serialNumber	Serial Number.	-
	svplp	SVP IP Address.	-

Table 76 ResourceGroup

Data nesting information		Description	Range
values			
	resourceGroupId	Resource Group ID.	-
	resourceGroupName	Resource Group Name.	-
	virtualStorageId	Virtual Storage System ID.	-

Table 77 ResourceCriteria

Data nesting information		Description	Range
values			
	storagePortCriteria	Storage Port Criteria.	-
	condition	Condition.	-
	expressions	Expression.	-
	name	Name.	"Name".
	op	Operation.	"Equals", "Not Equals", "Starts With", "Ends With".
	value	Value.	-
	join	Join condition of the Expressions.	"All", "Any".

Table 78 VolumeSettings

Data nesting information		Description	Range
values			
	numberOfVolumes	Number of Volumes	

Data nesting information		Description	Range
	ldevIdStartsFrom	LDEV ID starts from	0-16777215
	volumeCapacity	Volume Capacity	2048-
	pool		
	poolID	Pool ID	
	poolName	Pool Name	
	poolType	Pool Type	
	usedCapacityRate	Used Capacity Rate(%)	
	availableVolumeCapacity	Available Capacity	
	totalPoolCapacity	Total Capacity	
	numOfLdevs	Number of Volumes	
	volumeLabel	Volume Label	^[A-Za-z0-9\._@_][A-Za-z0-9\._@_]*\$
	lunStartsFrom	LUN starts from	0-2048
	virtualLdevIdStartsFrom	Virtual LDEV ID starts from	0-65279

Table 79 BNACConnections

Data nesting information		Description	Range
values			
	productName	Category.	-
	name	Name.	-
	ipAddress	IP address / Host Name.	-
	port	Port.	-
	protocol	Protocol.	-
	userID	User ID.	-
	status	Status.	-
	connectedTime	Connected time.	-

Table 80 ScriptForHostGroupNaming

Specifications of the script	Description
script	Function that is written in the syntax of ECMA Script 5. The following conditions of arguments and return values must be satisfied.
arguments	<p>arguments[0]: The object with the following properties is passed as an argument.</p> <p>mold: The ID of the host</p> <p>(Managed Object ID in vCenter) name: The name of the host.</p> <p>clusterName: The name of the cluster to which the host belongs.</p> <p>clusterMold: The ID of the cluster to which the host belongs.</p> <p>(Managed Object ID in vCenter) ipAddresses: The IP addresses for management of the host.</p> <p>wwns: The WWNs of the host (: separated hex value)</p>
return	<p>Script must return the string that satisfies the following conditions:</p> <ol style="list-style-type: none"> 1. Available characters: Only alphanumeric characters and “_” 2. The first character is alphabetic 3. Host Group name is up to 64 characters
example	<pre>function(host) { /** * Following attributes are available. * * - host.moId: string * The ID of the host (Managed Object ID in vCenter) * * - host.name: string * The name of the host. * * - host.clusterName: string * The name of the cluster to which the host belongs. * * - host.clusterMoId: string * The ID of the cluster to which the host belongs. * (Managed Object ID in vCenter) * * - host.ipAddresses: string * The IP addresses for management of the host. * * - host.wwns: [string] * The WWNs of the host (: separated hex value) */ var hostGroupName = host.name; if (!hostGroupName) { hostGroupName = "HostGroupForDataStore"; } return hostGroupName; }</pre>

**Table 81 ScriptForZoneNaming / ScriptForHostZoneAliasNaming /
ScriptForStorageZoneAliasNaming**

Specifications of the script	Description
script	Function that is written in the syntax of ECMA Script 5. The following conditions of arguments and return values must be satisfied.
arguments	<p>arguments[0]: The object with the following properties is passed as an argument.</p> <p>hostname: Host name</p> <p>hostPortWorldWideName: WWN of HBA. Separator notation is based on BNA.</p> <p>storagePortWorldWideName: WWN of CHA. Separator notation is based on BNA.</p> <p>storageSystemFamily: Display model name of the physical storage system</p> <p>storageSystemName: Name of physical storage system on Device Manager</p> <p>storageSystemSerialNumber: Serial number of physical storage system</p> <p>storagePortName: Display port name of the storage system</p> <p>virtualStorageArrayFamily: Display model name of virtual storage (if non-virtual, "-")</p> <p>virtualStorageSystemName: Name of virtual storage on Device Manager (if non-virtual, "-")</p> <p>virtualSerialNumber: Serial number of virtual storage (if non-virtual, "-")</p> <p>serviceProperties: List of the service properties passed to the plug-in</p>
return	<p>Script must return the string that satisfies the following conditions:</p> <ol style="list-style-type: none"> 1. Available characters: Only alphanumeric characters and "_" 2. The first character is alphabetic 3. Zone is up to 60 characters, Zone Alias is up to 64 characters 4. About Zone, the string starting from "LSAN_", "TI_", "QOSHn+_ ", "QOSMn+_ ", "QOSLn_" is not allowed (case ignored. "n" is number.)
example	<pre>(function(args) { var name; if(! args.virtualSerialNumber args.virtualSerialNumber == "-") { name =</pre>

Specifications of the script	Description
	<pre>args.hostName + "_" + args.storageSystemName + "_" + args.storagePortName; }else{ name = args.hostName + "_" + args.virtualStorageSystemName + "_" + args.storagePortName; } if (!(name === null typeof(name) == "string" name instanceof String)) { throw new Error("Zone name must be a string: "+ name); } name = name.replace(/^[A-Za- z0-9_]/g, '_'); if(name.length > 60){ throw new Error("Zone name must be within 60 characters: "+ name); } if (/^[A-Z]/i.test(name) == false) { throw new Error("Zone name must start with a alphabet: "+ name); } if (/^LSAN_/i.test(name) /^TI_/i.test(name) /^QOS[HML][0-9]+_/ i.test(name)) { throw new Error("Zone name has the prefix LSAN_, TI_ or QOSxx_ cannot be for normal zone: "+name); } return name; })</pre>

Allocate fabric aware volumes and create datastore for ESX cluster (task details)

Use the following information to show the task details to allocate fabric aware volumes and to create datastore for ESX cluster.

keyName	Type	Description	Range
Ldevs	File		See the "File type property list" section following this table.
LunPaths	File		See the "File type property list" section following this table.
Datastores	File		See the "File type property list" section following this table.
ZoneConfigurationCreationResult	File		See the "File type property list" section following this table.
ZoneCreationResult	File		See the "File type property list" section following this table.
ZoneAliasCreationResult	File		See the "File type property list" section following this table.

keyName	Type	Description	Range
ZoneConfigurationUpdateResult	File		See the "File type property list" section following this table.
ZoneUpdateResult	File		See the "File type property list" section following this table.
ZoneAliasUpdateResult	File		See the "File type property list" section following this table.

File type property list

Table 82 Ldevs

Data nesting information		Description	Range
value ¹			
	ldevId	LDEV ID	-
	virtualLdevId	Virtual LDEV ID	-
	label	Label	-
	byteFormatCapacity	Capacity	-
	blockCapacity	Block Capacity	-
	poolId	Pool ID	-
	resourceGroupId	Resource Group ID	-
	numOfPorts	No. of Ports	-
	numOfUsedBlock	No. of Used Blocks	-
	isFullAllocationEnabled	Full Allocation Enabled	-
	emulationType	Emulation Type	-
	clprId	CLPR ID	-
	mpBladeId	MP Blade ID	-
	dataReductionMode	Date Reduction Mode	-
	isAluaEnabled	ALUA Enabled	-
	status	Status	-
	ssid	SSID	-
	dataReductionStatus	Data Reduction Status	-

Data nesting information	Description	Range
1. Repeatable. Repeatable items must be repeated and must include all lower layer tags.		

Table 83 LunPaths

Data nesting information		Description	Range
values ¹			
	hostName	Host Name	-
	hostPortName	Host Port WWN	-
	portWorldWideName	Storage Port WWN	-
	storageDeviceId	Storage Device ID	-
	portName	Storage Port Name	-
	lun	LUN	-
	portType	Port Type	-
	capacity	Capacity	-
	ldevId	LDEV ID	-
	hostGroupNameOrScsiTarget	Host Group Name	-
	hostGroupNumber	Host Group Number	-
	hostMode	Host Mode	-
	hostModeOptions	Host Mode Options	-
	storageSystemModel	Storage System Model	-
	storageSystemSerialNumber	Storage System Serial No.	-
	ldevLabel	LDEV Label	-
	virtualStorageMachineResourceGroupName	Resource Group Name	-
	virtualLdevId	Virtual LDEV ID	-
	poolId	Pool ID	-
	asymmetricAccessStatus	Asymmetric Access State	-
1. Repeatable. Repeatable items must be repeated and must include all lower layer tags.			

Table 84 Datastores

Data nesting information		Description	Range
values ¹			
	datastoreName	Datastore Name	-
	canonicalName	Canonical Name	-
	datastoreAccessMode	Access Mode	-
	storageIOControlEnabled	I/O Control Enabled	-
	vmfsVersion	VMFS Version	-
	latencyThreshold	Latency Threshold	-
1. Repeatable. Repeatable items must be repeated and must include all lower layer tags.			

Table 85 ZoneConfigurationCreationResult

Data nesting information		Description	Range
values ¹			
	name	Name	-
	zoneNames	Zone Names	-
	bnaname	BNA Name	-
	fabricName	Fabric Name	-
1. Repeatable. Repeatable items must be repeated and must include all lower layer tags.			

Table 86 ZoneCreationResult

Data nesting information		Description	Range
values ¹			
	name	Name	-
	displayNames	Type	-
	aliasNames	Alias Names	-
	memberNames	Member Names	-
	bnaname	BNA Name	-

Data nesting information		Description	Range
	fabricName	Fabric Name	-
1. Repeatable. Repeatable items must be repeated and must include all lower layer tags.			

Table 87 ZoneAliasCreationResult

Data nesting information		Description	Range
values ¹			
	name	Name	-
	memberNames	Member Names	-
	bnaname	BNA Name	-
	fabricName	Fabric Name	-
1. Repeatable. Repeatable items must be repeated and must include all lower layer tags.			

Table 88 ZoneConfigurationUpdateResult

Data nesting information		Description	Range
values ¹			
	name	Name	-
	zoneNames	Zone Names	-
	bnaname	BNA Name	-
	fabricName	Fabric Name	-
1. Repeatable. Repeatable items must be repeated and must include all lower layer tags.			

Table 89 ZoneUpdateResult

Data nesting information		Description	Range
values ¹			
	name	Name	-
	type	Type	-
	aliasNames	Alias Names	-

Data nesting information		Description	Range
	memberNames	Member Names	-
	bnaname	BNA Name	-
	fabricName	Fabric Name	-
1. Repeatable. Repeatable items must be repeated and must include all lower layer tags.			

Table 90 ZoneAliasUpdateResult

Data nesting information		Description	Range
values ¹			
	name	Name	-
	memberNames	Member Names	-
	bnaname	BNA Name	-
	fabricName	Fabric Name	-
1. Repeatable. Repeatable items must be repeated and must include all lower layer tags.			

Allocate fabric aware volumes with Configuration Manager service properties

Use the following properties to modify or create values for the Allocate fabric aware volumes with Configuration Manager service.

Allocate fabric aware volumes with Configuration Manager (edit)

keyName	Type	Description	Range	Default value
ConfigurationManagerConnection	File	Specify the Configuration Manager Connection.	See the "File type property list" section following this table.	-
StorageSystem	File	Specify the Storage System.	See the "File type property list" section following this table.	-

keyName	Type	Description	Range	Default value
ResourceGroup	File	Specify the Resource Group.	See the "File type property list" section following this table.	-
Pool	File	Specify the pool.	See the "File type property list" section following this table.	-
CapacityFormat	String	Specify the volume capacity format as Byte or Block	"Byte" or "Block"	"Byte"
VolumeSettings	File	Specify the parameters required to create new volumes.	See the "File type property list" section following this table.	-
ResourceCriteria	File	Specify the resource criteria.	See the "File type property list" section following this table.	-
PortType	String	Specify the port type as Fibre or iSCSI.	"Fibre" or "iSCSI"	"Fibre"
HostGroupSettings	File	Specify the parameters that are needed to create a new Host Group/ iSCIS Target.	See the "File type property list" section following this table.	-
provisioning.fabricSetting.enabled	Boolean	Specifying True enables fabric information collection functionality.	-	"True"

keyName	Type	Description	Range	Default value
provisioning.fabricSetting.connection.names	String	Specify the connection name defined in the Web Service Connections on the Administration Tab. Separate multiple values by commas. If this value is omitted, the system uses all connections that are defined for the product name listed in the Web Service Connections.	-	-
provisioning.fabricSetting.resourcegroups	String	Specify the switch management server resource group. Separate multiple values by commas.	-	-
provisioning.fabricSetting.fabrics	String	Specify the fabric name. Separate multiple values by commas. If this value is omitted, the system uses all the fabrics that the BNA monitors.	-	-

keyName	Type	Description	Range	Default value
provisioning.fabricSetting.usingExistingZone	Boolean	Specifies whether to select a predefined zone or any connectable path. If you specify True, the system selects paths within the range of the existing Zone setting. If you specify False, the system selects connectable paths regardless of the existing Zone setting.	-	"True"
provisioning.fabricSetting.hops.restriction	Boolean	Determines whether the service will fail if there is no path that matches the specified collection range.	-	"False"
provisioning.fabricSetting.hops.range	Integer	When using the Host Restriction option, specify the collection range by the number of hops.	0	0
provisioning.zoneSetting.enabled	Boolean	Specify True to enable the modify zone settings functionality.	-	"True"

keyName	Type	Description	Range	Default value
provisioning.zoneSetting.useExistingZoneAliases	Boolean	Specify True to use predefined Zone Aliases regardless of the naming conventions the user specifies. If you specify False, the system selects Zone Aliases that follow the naming conventions. In either case, if there are no existing Zone Aliases, the system creates new Zone Aliases that follow the naming conventions.	-	"False"
provisioning.zoneSetting.updateActiveZoneConfiguration	Boolean	Specify True to add a Zone to the active Zone Configuration.	-	"True"
provisioning.zoneSetting.zoneConfigurationName	String	To add a zone to a Zone Configuration other than the active configuration, specify the name of the Zone Configuration in which to add the zone.	-	-

keyName	Type	Description	Range	Default value
provisioning.zoneSetting.namingScript.zone	File	Specify the naming convention script that determines the Zone name for the path.	-	See the following script example.
provisioning.zoneSetting.namingScript.hostZoneAlias	File	Specify the naming convention script that determines the Zone Alias name for the host port.	-	See the following script example.
provisioning.zoneSetting.namingScript.storageZoneAlias	File	Specify the naming convention script that determines the Zone Alias name for the storage port.	-	See the following script example.

**Table 91 provisioning.zoneSetting.expression.zone/
provisioning.zoneSetting.namingExpression.hostZoneAlias/
provisioning.zoneSetting.naming.Expression.storageZoneAlias**

Specifications of the script	Explanation
script	Function that is written in the syntax of ECMAScript 5. The following conditions of arguments and return must be satisfied.
arguments	arguments[0]: The object with the following properties is passed as an argument. hostname: Host name hostPortWorldWideName: WWN of HBA. Separator notation is based on BNA. storagePortWorldWideName: WWN of CHA. Separator notation is based on BNA. storageSystemFamily: Display model name of the physical storage system

Specifications of the script	Explanation
	<p>storageSystemName: Name of physical storage system on Device Manager</p> <p>storageSystemSerialNumber: Serial number of physical storage system</p> <p>storagePortName: Display port name of the storage system</p> <p>virtualStorageArrayFamily: Display model name of virtual storage (if non-virtual, "-")</p> <p>virtualStorageSystemName: Name of virtual storage on Device Manager (if non-virtual, "-")</p> <p>virtualSerialNumber: Serial number of virtual storage (if non-virtual, "-")</p> <p>serviceProperties: List of the service properties passed to the plug-in</p>
return	<p>Script must return the string that satisfies the following conditions.</p> <ol style="list-style-type: none"> 1. Only alphanumeric characters and "_" are allowed. 2. The first character must be alphabetic. 3. Zone can be up to 60 characters. Zone Alias can be up to 64 characters 4. A string starting with LSAN_, "TI_", "QOSHn+_ ", "QOSMn+_ ", "QOSLn_" is not allowed for the Zone (where <i>n</i> is a number).
example	<pre>(function(args) { var name; if(! args.virtualSerialNumber args.virtualSerialNumber == "-"){ name = args.hostName + "_" + args.storageSystemName + "_" + args.storagePortName; }else{ name = args.hostName + "_" + args.virtualStorageSystemName + "_" + args.storagePortName; } if (!(name === null typeof(name) == "string" name instanceof String)) {</pre>

Specifications of the script	Explanation
	<pre> throw new Error("Zone name must be a string: "+ name); } name = name.replace(/[^A-Za-z0-9_]/g, '_'); if(name.length > 60){ throw new Error("Zone name must be within 60 characters: "+ name); } if (/^[A-Z]/i.test(name) == false) { throw new Error("Zone name must start with a alphabet: "+ name); } if (/^LSAN_/i.test(name) /^TI_/i.test(name) / ^QOS[HML][0-9]+_/i.test(name)) { throw new Error("Zone name has the prefix LSAN_, TI_ or QOSxx_ cannot be for normal zone: "+name); } return name; }) </pre>

File type property list

Table 92 ConfigurationManagerConnection

Data nesting information		Description	Range
values			
	productName	Product name of registering to Web Service Connection.	"ConfigurationManager"
	name	Name.	-
	ipAddress	IP address.	-
	port	Port.	-
	protocol	Protocol.	-
	userID	User ID.	-
	status	Status of connection.	-

Data nesting information		Description	Range
	connectedTime	Connected time.	-

Table 93 StorageSystem

Data nesting information		Description	Range
values			
	storageDeviceId	Storage Device ID.	-
	model	Model.	-
	serialNumber	Serial Number.	-
	svplp	SVP IP Address.	-

Table 94 ResourceGroup

Data nesting information		Description	Range
values			
	resourceGroupId	Resource Group ID.	-
	resourceGroupName	Resource Group Name.	-
	virtualStorageId	Virtual Storage System ID.	-

Table 95 Pool

Data nesting information		Description	Range
values			
	poolId	Pool ID.	-
	poolName	Pool name.	-
	poolType	Pool Type.	-
	usedCapacityRate	Used capacity rate.	-
	availableVolumeCapacity	Available Volume capacity.	-
	totalPoolCapacity	Total Pool capacity.	-
	numOfLdevs	Number of LDEVs.	-

Table 96 Volume Settings

Data nesting information		Description	Range
values ¹			
	volumeUsage	Volume usage	A maximum of 64 characters can be entered.
	numberOfVolumes	Number of volumes	1-500
	ldevIdStartsFrom	LDEV ID starts from	0-FFFFFF
	volumeCapacityInMiB ²	Volume capacity	1-
	blockCapacity ³	Volume capacity	96000-
	volumeLabel	Volume label	A maximum of 64 characters can be entered.
	lunStartsFrom	LUN starts from	0-07FF
	virtualLdevIdStartsFrom	Virtual LDEV ID starts from	0-FEFF
<p>1. Repeatable. Repeatable items must be repeated and must include all lower layer tags.</p> <p>2. When "CapacityFormat" is "Byte", volumeCapacityInMiB can be specified.</p> <p>3. When "CapacityFormat" is "Block", blockCapacity can be specified.</p>			

Table 97 ResourceCriteria

Data nesting information				Description	Range
values ¹					
	storagePortCriteria			Storage Port Criteria	-
		expressions		Expressions	-
			name	Name	"Name"
			op	Operation	"Equals", "Not Equals", "Starts With", "Ends With"
			value	Value	-
		join		Join condition of the Expressions	"All", "Any"

Data nesting information	Description	Range
1. Repeatable. Repeatable items must be repeated and must include all lower layer tags.		

Table 98 HostGroupSettings

Data nesting information	Description	Range
values ¹		
hostGroupName ²	Host Group name.	A maximum of 64 characters can be entered.
iScsiTargetName ³	iSCSI target name.	A maximum of 32 characters can be entered.
wwnSettings ^{1, 4}	WWN settings.	
wwn	WWN.	A maximum of 16 characters is allowed in hexadecimal.
wwnNickname	WWN nickname.	A maximum of 64 characters can be entered.
iScsiSettings ^{1, 5}	iSCSI settings.	
iScsiName	iSCSI name.	"Specify in iqn format or eui format. - iqn format: Specify 5-223 characters by using the following characters: a-z,0-9,.,-, : -eui format: Specify 20 characters in hexadecimal."
iScsiNickName	iSCSI nickname.	A maximum of 32 characters can be entered.
hostMode ⁶	Host Mode.	"HP-UX", "SOLARIS", "AIX", "WIN", "LINUX/IRIX", "TRU64", "OVMS", "NETWARE", "VMWARE", "VMWARE_EX", "WIN_EX"
hostModeOptions	Host Mode options.	See "Values that can be specified in the hostmodeoptions parameter" in the <i>Hitachi Command Suite CLI Reference Guide</i> .
1. Repeatable. Repeatable items must be repeated and must include all lower layer tags. 2. When "PortType" is "Fibre", hostGroupName can be specified. 3. When "PortType" is "iSCSI", iScsiTargetName can be specified. 4. When "PortType" is "Fibre", wwnSettings can be specified.		

Data nesting information	Description	Range
<p>5. When "PortType" is "iSCSI", iScsiSettings can be specified.</p> <p>6. See "Values that can be specified in the hostmode parameter" in the <i>Hitachi Command Suite CLI Reference Guide</i>.</p>		

Allocate fabric aware volumes with Configuration Manager (submit)

keyName	Type	Description	Range	Default value
ConfigurationManagerConnection	File	Specify the Configuration Manager Connection.	See the "File type property list" section following this table.	-
StorageSystem	File	Specify the Storage System.	See the "File type property list" section following this table.	-
ResourceGroup	File	Specify the Resource Group.	See the "File type property list" section following this table.	-
Pool	File	Specify the pool.	See the "File type property list" section following this table.	-
CapacityFormat	String	Specify the volume capacity format as Byte or Block	"Byte" or "Block"	"Byte"
VolumeSettings	File	Specify the parameters required to create new volumes.	See the "File type property list" section following this table.	-
ResourceCriteria	File	Specify the resource criteria.	See the "File type property list" section following this table.	-

keyName	Type	Description	Range	Default value
PortType	String	Specify the port type as Fibre or iSCSI.	"Fibre" or "iSCSI"	"Fibre"
HostGroupSettings	File	Specify the parameters that are needed to create a new Host Group/ iSCSI Target.	See the "File type property list" section following this table.	-
provisioning.fabricSetting.enabled	Boolean	Specifying True enables fabric information collection functionality.	-	"True"
provisioning.fabricSetting.connection.names	String	Specify the connection name defined in the Web Service Connections on the Administration Tab. Separate multiple values by commas. If this value is omitted, the system uses all connections that are defined for the product name listed in the Web Service Connections.	-	-
provisioning.fabricSetting.resourcegroups	String	Specify the switch management server resource group. Separate multiple values by commas.	-	-

keyName	Type	Description	Range	Default value
provisioning.fabricSetting.fabrics	String	Specify the fabric name. Separate multiple values by commas. If this value is omitted, the system uses all the fabrics that the BNA monitors.	-	-
provisioning.fabricSetting.usingExistingZone	Boolean	Specifies whether to select a predefined zone or any connectable path. If you specify True, the system selects paths within the range of the existing Zone setting. If you specify False, the system selects connectable paths regardless of the existing Zone setting.	-	"True"
provisioning.fabricSetting.hops.restriction	Boolean	Determines whether the service will fail if there is no path that matches the specified collection range.	-	"False"
provisioning.fabricSetting.hops.range	Integer	When using the Host Restriction option, specify the collection range by the number of hops.	0	0

keyName	Type	Description	Range	Default value
provisioning.zoneSetting.enabled	Boolean	Specify True to enable the modify zone settings functionality.	-	"True"
provisioning.zoneSetting.useExistingZoneAliases	Boolean	Specify True to use predefined Zone Aliases regardless of the naming conventions the user specifies. If you specify False, the system selects Zone Aliases that follow the naming conventions. In either case, if there are no existing Zone Aliases, the system creates new Zone Aliases that follow the naming conventions.	-	"False"
provisioning.zoneSetting.updateActiveZoneConfiguration	Boolean	Specify True to add a Zone to the active Zone Configuration.	-	"True"
provisioning.zoneSetting.zoneConfigurationName	String	To add a zone to a Zone Configuration other than the active configuration, specify the name of the Zone Configuration in which to add the zone.	-	-

keyName	Type	Description	Range	Default value
provisioning.zoneSetting.namingScript.zone	File	Specify the naming convention script that determines the Zone name for the path.	-	See the following script example.
provisioning.zoneSetting.namingScript.hostZoneAlias	File	Specify the naming convention script that determines the Zone Alias name for the host port.	-	See the following script example.
provisioning.zoneSetting.namingScript.storageZoneAlias	File	Specify the naming convention script that determines the Zone Alias name for the storage port.	-	See the following script example.

File type property list

Table 99 ConfigurationManagerConnection

Data nesting information		Description	Range
values			
	productName	Product name of registering to Web Service Connection.	"ConfigurationManager"
	name	Name.	-
	ipAddress	IP address.	-
	port	Port.	-
	protocol	Protocol.	-
	userID	User ID.	-
	status	Status of connection.	-
	connectedTime	Connected time.	-

Table 100 StorageSystem

Data nesting information		Description	Range
values			
	storageDeviceId	Storage Device ID.	-
	model	Model.	-
	serialNumber	Serial Number.	-
	svplp	SVP IP Address.	-

Table 101 ResourceGroup

Data nesting information		Description	Range
values			
	resourceGroupId	Resource Group ID.	-
	resourceGroupName	Resource Group Name.	-
	virtualStorageId	Virtual Storage System ID.	-

Table 102 Pool

Data nesting information		Description	Range
values			
	poolId	Pool ID.	-
	poolName	Pool name.	-
	poolType	Pool Type.	-
	usedCapacityRate	Used capacity rate.	-
	availableVolumeCapacity	Available Volume capacity.	-
	totalPoolCapacity	Total Pool capacity.	-
	numOfLdevs	Number of LDEVs.	-

Table 103 Volume Settings

Data nesting information		Description	Range
values ¹			
	volumeUsage	Volume usage	A maximum of 64 characters can be entered.
	numberOfVolumes	Number of volumes	1-500
	ldevIdStartsFrom	LDEV ID starts from	0-FFFFFF
	volumeCapacityInMiB ²	Volume capacity	1-
	blockCapacity ³	Volume capacity	96000-
	volumeLabel	Volume label	A maximum of 64 characters can be entered.
	lunStartsFrom	LUN starts from	0-07FF
	virtualLdevIdStartsFrom	Virtual LDEV ID starts from	0-FEFF
<p>1. Repeatable. Repeatable items must be repeated and must include all lower layer tags.</p> <p>2. When "CapacityFormat" is "Byte", volumeCapacityInMiB can be specified.</p> <p>3. When "CapacityFormat" is "Block", blockCapacity can be specified.</p>			

Table 104 ResourceCriteria

Data nesting information				Description	Range
values ¹					
	storagePortCriteria			Storage Port Criteria	-
		expressions		Expressions	-
			name	Name	"Name"
			op	Operation	"Equals", "Not Equals", "Starts With", "Ends With"
			value	Value	-
		join		Join condition of the Expressions	"All", "Any"

Data nesting information	Description	Range
1. Repeatable. Repeatable items must be repeated and must include all lower layer tags.		

Table 105 HostGroupSettings

Data nesting information	Description	Range
values ¹		
hostGroupName ²	Host Group name.	A maximum of 64 characters can be entered.
iScsiTargetName ³	iSCSI target name.	A maximum of 32 characters can be entered.
wwnSettings ^{1, 4}	WWN settings.	
wwn	WWN.	A maximum of 16 characters is allowed in hexadecimal.
wwnNickname	WWN nickname.	A maximum of 64 characters can be entered.
iScsiSettings ^{1, 5}	iSCSI settings.	
iScsiName	iSCSI name.	"Specify in iqn format or eui format. - iqn format: Specify 5-223 characters by using the following characters: a-z,0-9,.,-, : -eui format: Specify 20 characters in hexadecimal."
iScsiNickName	iSCSI nickname.	A maximum of 32 characters can be entered.
hostMode ⁶	Host Mode.	"HP-UX", "SOLARIS", "AIX", "WIN", "LINUX/IRIX", "TRU64", "OVMS", "NETWARE", "VMWARE", "VMWARE_EX", "WIN_EX"
hostModeOptions	Host Mode options.	See "Values that can be specified in the hostmodeoptions parameter" in the <i>Hitachi Command Suite CLI Reference Guide</i> .
1. Repeatable. Repeatable items must be repeated and must include all lower layer tags. 2. When "PortType" is "Fibre", hostGroupName can be specified. 3. When "PortType" is "iSCSI", iScsiTargetName can be specified. 4. When "PortType" is "Fibre", wwnSettings can be specified.		

Data nesting information	Description	Range
5. When "PortType" is "iSCSI", iScsiSettings can be specified. 6. See "Values that can be specified in the hostmode parameter" in the <i>Hitachi Command Suite CLI Reference Guide</i> .		

Allocate fabric aware volumes with Configuration Manager (task details)

Use the following information to show the task details of allocated fabric aware volumes with Configuration Manager.

keyName	Type	Description	Range
LUNPathConfigurationInformation	File	Stores the allocated LUN path information from the volume allocation results.	See the "File type property list" section following this table.
provisioning.taskResult.createdZoneConfigurations	File	List of new zone.	-
provisioning.taskResult.createdZones	File	List of new zones.	-
provisioning.taskResult.createdZoneAliases	File	Stores the new zone aliases.	-
provisioning.taskResult.updatedZoneConfigurations	File	Stores the new zone aliases.	-
provisioning.taskResult.updatedZones	File	Stores the new zone aliases.	-
provisioning.taskResult.updatedZoneAliases	File	Stores the new zone aliases.	-

File type property list

Table 106 LUNPathConfigurationInformation

Data nesting information	Description	Range
value ¹		

Data nesting information		Description	Range
	storageDeviceId	Storage device ID	-
	volumeUsage	Volume Usage	-
	hostPort	WWN/iSCSI name	-
	storagePort	Storage port	-
	lun	LUN	-
	portType	Port type	-
	capacity	Capacity	-
	provisionedCapacity	Provisioned capacity	-
	ldevId	LDEV ID	-
	hostGroupNameOrIscsiTarget	Host Group name/iSCSI target name	-
	hostGroupNumber	Host Group number	-
	hostMode	Host Mode	-
	hostModeOptions	Host Mode options	-
	model	Model	-
	serialNumber	Serial number	-
	ldevLabel	LDEV label	-
	virtualStorageMachineResourceGroupName	Resource Group in Virtual Storage System	-
	virtualModel	Model in Virtual Storage System	-
	virtualSerialNumber	Serial number in Virtual Storage System	-
	resourceGroupName	Virtual Storage Machine Resource Group name	-
	virtualLdevId	Virtual LDEV ID	-
	configurationManager	Configuration Manager	-
	poolId	Pool ID	-
	poolName	Pool name	-
	asymmetricAccessStatus	ALUA settings	-

Data nesting information	Description	Range
1. Repeatable Repeatable items must be repeated and must include all lower layer tags.		

Table 107 provisioning.taskResult.zoneConfiguration

Data nesting information	Explanation	Range
values ^{1, 2}	List of new Zone Configuration	-
name ²	Name of new Zone Configuration name	-
bnaname ²	Name of BNA that manages the settings	-
fabricName ²	Name of Fabric where the settings exist	-
zoneNames ^{1, 2}	Zone to add to the created Zone Configuration	-
1. Repeatable. Repeatable items must be repeated and must include all lower layer tags. 2. 8.5.0 or later		

Table 108 provisioning.taskResult.createdZones

Data nesting information	Explanation	Range
values ^{1, 2}	List of new zone	
name ²	Name of new zone	-
bnaname ²	Name of BNA that manages the settings	-
fabricName ²	Name of Fabric where the settings exist	-
Zone Alias to add to the created Zone ^{1, 2}	Zone to add to the created Zone Configuration	-
memberNames ^{1, 2}	WWN of the port added to the created Zone	-
1. Repeatable. Repeatable items must be repeated and must include all lower layer tags. 2. 8.5.0 or later		

Table 109 provisioning.taskResult.createdZoneAliases

Data nesting information		Explanation	Range
values ^{1, 2}		List of new zone alias	
	name ²	Name of new zone alias	-
	bnaname ²	Name of BNA that manages the settings	-
	fabricName ²	Name of Fabric where the settings exist	-
	memberNames ^{1, 2}	WWN of the port added to the created Zone	-
1. Repeatable. Repeatable items must be repeated and must include all lower layer tags. 2. 8.5.0 or later			

Table 110 provisioning.taskResult.updatedZoneConfigurations

Data nesting information		Explanation	Range
values ^{1, 2}		Zone to add to the created Zone Configuration	
	name ²	Name of updated zone configuration	-
	bnaname ²	Name of BNA that manages the settings	-
	fabricName ²	Name of Fabric where the settings exist	-
	zoneNames ^{1, 2}	Name of added zone	-
1. Repeatable. Repeatable items must be repeated and must include all lower layer tags. 2. 8.5.0 or later			

Table 111 provisioning.taskResult.updatedZones

Data nesting information		Explanation	Range
values ^{1, 2}		List of zones where the settings were updated	
	name ²	Name of zone where settings were updated	-

Data nesting information		Explanation	Range
	bnaname ²	Name of BNA that manages the settings	-
	fabricName ²	Name of Fabric where the settings exist	-
	aliasNames ^{1, 2}	Name of added Zone alias	-
	memberNames ^{1, 2}	WWN of the added port	-
1. Repeatable. Repeatable items must be repeated and must include all lower layer tags. 2. 8.5.0 or later			

Table 112 provisioning.taskResult.updatedZoneAliases

Data nesting information		Explanation	Range
values ^{1, 2}		List of Zone alias where settings were updated	
	name ²	Name of Zone alias where settings were updated	-
	bnaname ²	Name of BNA that manages the settings	-
	fabricName ²	Name of Fabric where the settings exist	-
	memberNames ^{1, 2}	WWN of added port	-
1. Repeatable. Repeatable items must be repeated and must include all lower layer tags. 2. 8.5.0 or later			

Allocate like volumes with Configuration Manager service properties

Use the following properties to modify or create values for the Allocate like volumes with Configuration Manager service.

Allocate Like Volumes with Configuration Manager (edit)

Key name	Type	Description	Range	Default value
cmRestConnection	file	Specify the Configuration Manager connection.	See the following file type property list	-
storage	file	Specify the storage system.	See the following file type property list	-
SourceVolumeFilter	file	Use the filters to display only the source volumes that match the specified criteria.	See the following file type property list	-
SourceVolumeFilterJoin Type	string	Use the "and" and the "or" operators to join multiple filters.	and, or	and
SourceVolume	file	Specify the source volumes.	See the following file type property list	-
CapacityInMiB	integer	Specify the volume capacity.	See "capacity" row in the "AddVirtualVolume command parameters" table in the <i>Hitachi Command Suite CLI Reference Guide</i> .	-
NumberOfVolumes	integer	Specify the number of volumes.	1-500	1
pool	file	Specify the pool.	See the following file type property list	-

Key name	Type	Description	Range	Default value
VolumeLabel	string	Specify the volume label.	A maximum of 64 characters can be entered.	-
LdevIdStartsFrom	integer	Specify the startup LDEV ID for the volume to be allocated.	0-FEFF	-
LunStartsFrom	integer	Specify the starting logical unit number assigned to the volume for a host.	0-07FF	-
VirtualLdevIdStartsFrom	integer	Specify the startup virtual LDEV ID for the volume to be allocated.	0-FEFF	-
ResourceGroup	file	LDEV ID will be searched from specified resource group. If it is not specified, it will be searched from same resource group as the source volume.	See the following file type property list	-

File type property list

Table 113 cmRestConnection

Data nesting information		Description	Range
value			
	productName	Category	-
	name	Name	-
	ipAddress	IP Address/Host Name	-
	port	Port	-
	protocol	Protocol	-
	userID	User ID	-
	status	Status	-
	connectedTime	Connected Time	-

Table 114 storage

Data nesting information		Description	Range
value			
	storageDeviceId	Storage Device ID	-
	model	Model	-
	serialNumber	Serial Number	-
	isSecure	Secure Connection	-
	svplp	SVP IP Address	-
	ctl1lp	Controller 1 IP	-
	ctl2lp	Controller 2 IP	-
	targetCtl	Operated Controller	-

Table 115 SourceVolumeFilter

Data nesting information		Description	Range
value ¹			
	field	Field	"LDEV ID", "Label", "Pool ID"
	operator	Operator	<p>When specifying "LDEV ID" or "Pool ID", the following operators can be specified: "=", "<", ">", "<=", ">=", "!=".</p> <p>When specifying "Label", the following operators can be specified: "=", "!=", "starts with", "ends with".</p> <p>When specifying "Pool ID", the following operators can be specified: "=", "<", ">", "<=", ">=", "!=".</p>
	value	Value	-
<p>1. Repeatable. When you repeat a repeatable item, you must include all lower layer tags in each repeated item.</p>			

Table 116 SourceVolume

Data nesting information		Description	Range
value			
	ldevId	LDEV ID	-
	label	Label	-
	poolId	Pool ID	-
	byteFormatCapacity	Capacity	-

Table 117 Pool

Data nesting information		Description	Range
value			
	poolId	Pool ID	-
	poolName	Pool Type	-
	poolType	Pool Type	-
	usedCapacityRate	Used Capacity Rate(%)	-
	availableVolumeCapacity	Available Capacity	-
	totalPoolCapacity	Total Capacity	-
	numOfLdevs	Number of Volumes	-

Table 118 ResourceGroup

Data nesting information		Description	Range
value			
	resourceGroupId	Resource group	-

Allocate Like Volumes with Configuration Manager (submit)

Key name	Type	Description	Range	Default value
cmRestConnection	file	Specify the Configuration Manager connection.	See the following file type property list	-
storage	file	Specify the storage system.	See the following file type property list	-
SourceVolumeFilter	file	Use the filters to display only the source volumes that match the specified criteria.	See the following file type property list	-
SourceVolumeFilterJoinType	string	Use the "and" and the "or" operators to join multiple filters.	and, or	and
SourceVolume	file	Specify the source volumes.	See the following file type property list	-
CapacityInMiB	integer	Specify the volume capacity.	See "capacity" row in the "AddVirtualVolume command parameters" table in the <i>Hitachi Command Suite CLI Reference Guide</i> .	-
NumberOfVolumes	integer	Specify the number of volumes.	1-500	1
pool	file	Specify the pool.	See the following file type property list	-

Key name	Type	Description	Range	Default value
VolumeLabel	string	Specify the volume label.	A maximum of 64 characters can be entered.	-
LdevIdStartsFrom	integer	Specify the startup LDEV ID for the volume to be allocated.	0-FEFF	-
LunStartsFrom	integer	Specify the starting logical unit number assigned to the volume for a host.	0-07FF	-
VirtualLdevIdStartsFrom	integer	Specify the startup virtual LDEV ID for the volume to be allocated.	0-FEFF	-
ResourceGroup	file	LDEV ID will be searched from specified resource group. If it is not specified, it will be searched from same resource group as the source volume.	See the following file type property list	-

File type property list

Table 119 cmRestConnection

Data nesting information		Description	Range
value			
	productName	Category	-
	name	Name	-
	ipAddress	IP Address/Host Name	-
	port	Port	-
	protocol	Protocol	-

Data nesting information		Description	Range
	userID	User ID	-
	status	Status	-
	connectedTime	Connected Time	-

Table 120 storage

Data nesting information		Description	Range
value			
	storageDeviceId	Storage Device ID	-
	model	Model	-
	serialNumber	Serial Number	-
	isSecure	Secure Connection	-
	svplp	SVP IP Address	-
	ctl1lp	Controller 1 IP	-
	ctl2lp	Controller 2 IP	-
	targetCtl	Operated Controller	-

Table 121 SourceVolumeFilter

Data nesting information		Description	Range
value ¹			
	field	Field	"LDEV ID", "Label", "Pool ID"
	operator	Operator	<p>When specifying "LDEV ID" or "Pool ID", the following operators can be specified: "=", "<", ">", "<=", ">=", "!=".</p> <p>When specifying "Label", the following operators can be specified: "=", "!=", "starts with", "ends with".</p> <p>When specifying "Pool ID", the following operators can be specified: "=", "<", ">", "<=", ">=", "!=".</p>
	value	Value	-

Data nesting information	Description	Range
1. Repeatable. When you repeat a repeatable item, you must include all lower layer tags in each repeated item.		

Table 122 SourceVolume

Data nesting information	Description	Range
value		
	ldevId	LDEV ID
	label	Label
	poolId	Pool ID
	byteFormatCapacity	Capacity

Table 123 Pool

Data nesting information	Description	Range
value		
	poolId	Pool ID
	poolName	Pool Type
	poolType	Pool Type
	usedCapacityRate	Used Capacity Rate (%)
	availableVolumeCapacity	Available Capacity
	totalPoolCapacity	Total Capacity
	numOfLdevs	Number of Volumes

Table 124 ResourceGroup

Data nesting information	Description	Range
value		
	resourceGroupId	Resource group

Allocate Like Volumes with Configuration Manager (task detail)

Key name	Type	Description	Range
LUNPathConfigurationInformation	file	Stores the allocated LUN path information from the volume allocation results.	See the following file type property list

File type property list

Table 125 LUNPathConfigurationInformation

Data nesting information		Description	Range
value ¹			
	hostPort	Host Port	-
	storagePort	Storage Port	-
	lun	LUN	-
	portType	Port Type	-
	capacity	Capacity	-
	ldevId	Volume	-
	hostGroupNameOrIscsiTarget	Host Group Name/iSCSI Target	-
	model	Model	-
	serialNumber	Serial No.	-
	ldevLabel	LDEV Label	-
	resourceGroupName	Resource Group	-
	virtualLdevId	Virtual LDEV ID	-
	configurationManager	Configuration Manager	-
	poolId	Pool	-
	parityGroup	Parity Group	-
	attributes	Attributes	-
1. Repeatable. When you repeat a repeatable item, you must include all lower layer tags in each repeated item.			

Allocate Volumes, Fabric, and Datastore for ESXi Host service properties

Use the following properties to modify or create values for the Allocate Volumes, Fabric, and Datastore for ESXi Host service.

Allocate Volumes, Fabric, and Datastore for ESXi Host (edit)

KeyName	Type	Description	Range	Default Value
ConfigurationManagerConnection	file	Specify the Configuration Manager Connection.	See the following file type property list	-
StorageSelection	string	Specify whether to select storage system at volume allocation. If you specify 'Automatic', then a storage system will be selected automatically.	Automatic,Manual	Automatic
StorageSystem	file	Specify the Storage System.	See the following file type property list	-
ResourceGroupSelection	string	Specify whether to select resource group at volume allocation. If you select 'Meta resource', then the meta resource group will be selected.	Meta resource,Manual	Meta resource

KeyName	Type	Description	Range	Default Value
ResourceGroup	file	Specify the Resource Group.	See the following file type property list	-
PoolSelection	string	Specify whether to select pool at volume allocation. If you select 'Automatic', then a pool will be selected automatically.	Automatic,Manual	Automatic
Pool	file	Specify the pool.	See the following file type property list	-
CapacityFormat	string	Select the volume capacity format.	Byte,Block	Byte
VolumeSettings	file	Specify the parameters for creating new volumes.	See the following file type property list	-
ResourceCriteria	file	Specify the resource criteria.	See the following file type property list	-
vCenterConnection	file	Specify the vCenter connection.	See the following file type property list	-
ESXiHost	file	Specify the ESXi Host.	See the following file type property list	-

KeyName	Type	Description	Range	Default Value
PerformLIPReset	boolean	<p>Select true to perform LIP reset on the ESXi host when the created volumes are not visible on the ESXi host.</p> <p>Note: If the ESXi host has specific paths, the specific paths might also reset.</p> <p>If you enable LIP Reset, you must also register agentless remote connection settings for each ESXi server.</p>	-	false
HostMode	file	Specify the parameters for creating a new host group.	See the following file type property list	-
FabricSettingEnabled	boolean	Select this option to enable fabric information collection.	-	false
FabricConnectionType	string	This property defines connection type information.	BNA,DCNM	BNA

KeyName	Type	Description	Range	Default Value
FabricConnections	file	Specify the connection defined in the Web Service Connections on the Administration Tab. If this value is omitted, the system uses all connections that are defined for the product name listed in the Web Service Connections.	See the following file type property list	-
FabricResourcegroups	string	Specify the switch management server resource group. Separate multiple values by commas.	-	All
TargetFabrics	string	Specify the fabric name. Separate multiple values by commas. If this value is omitted, the system uses all the fabrics that the BNA monitors.	-	-

KeyName	Type	Description	Range	Default Value
UsingExistingZone	boolean	Specifies whether to select a predefined zone or any connectable path. If you select this option, the system selects paths within the range of the existing Zone setting. If you do not select this option, the system selects connectable paths regardless of the existing Zone setting.	-	true
FabricHopsRestriction	boolean	Determines whether the service will fail if there is no path that matches the specified collection range.	-	false
FabricHopsRange	integer	When using the Host Restriction option, specify the collection range by the number of hops.	0-0	0

KeyName	Type	Description	Range	Default Value
ZoneSettingEnabled	boolean	Select this option to enable the modification of zone settings.	-	false
UseExistingZoneAliases	boolean	Select this option to use predefined Zone Aliases regardless of the naming conventions the user specifies. If you do not select this option, the system selects Zone Aliases that follow the naming conventions. In either case, if there are no existing Zone Aliases, the system creates new Zone Aliases that follow the naming conventions.	-	false
UpdateActiveZoneConfiguration	boolean	Select this option to add a Zone to the active Zone Configuration.	-	true

KeyName	Type	Description	Range	Default Value
ZoneConfigurationNameToUpdate	string	To add a zone to a Zone Configuration other than the active configuration, specify the name of the Zone Configuration in which to add the zone.	-	-
NamingScriptZone	file	Specify the naming convention script that determines the Zone name for the path.	-	-
NamingScriptHostZoneAlias	file	Specify the naming convention script that determines the Zone Alias name for the host port.	-	-
NamingScriptStorageZoneAlias	file	Specify the zone information.	-	-
DatastoreCluster	string	Specify the Datastore Cluster to which add created DataStores.	-	-
DatastoreNamePrefix	string	Specify the prefix for Datastores.	Maximum 76 characters	-

KeyName	Type	Description	Range	Default Value
VMFSVersion	string	Specify the VMFS version for the datastore that is to be created.	5, 6	6
BlockSize	string	Specify the block size for the datastore that is to be created.	1	1
StorageIOControl	boolean	Specify whether to enable storage I/O control for the datastore that is to be created.	true or false	false
ThresholdType	string	Specify type of threshold; Latency Threshold or Throughput Threshold.	Latency Threshold, Throughput Threshold	Latency Threshold
ThresholdValue	integer	If you enable storage I/O control, specify the value of latency threshold.	5-100	30
toAddress	string	Specify the To email addresses. Use a comma to separate multiple addresses.	-	-

KeyName	Type	Description	Range	Default Value
ccAddress	string	Specify the Cc email addresses. Use a comma to separate multiple addresses.	-	-
bccAddress	string	Specify the Bcc email addresses. Use a comma to separate multiple addresses.	-	-
encodeType	string	Specify us-ascii, iso-2022-jp, shift_jis, euc-jp, or utf-8 for the email encoding.	-	utf-8
mailSubject	string	Specify the email subject.	-	ESXi host needs to recognize newly added volumes
mailBody	string	Specify the email body.	-	ESXi host doesn't recognize the newly added volumes. Make sure to let ESXi host to recognize them by resetting HBA or restarting server, then click Proceed.

KeyName	Type	Description	Range	Default Value
dialogText	file	Specify HTML or text in the Response Entry dialog box. To change a service property value in the Response Entry dialog box, specify the property key for the 'name' attribute of an input tag (<input>) or a select tag (<select>).	-	The ESXi host does not recognize the newly added volumes. Make sure that the ESXi host recognizes them by resetting HBA or restarting the server, and then clicking Proceed.
responseTimeout	string	Specify a timeout (in minutes) for the Response Entry dialog box.	-	1440

File type property list

Table 126 ConfigurationManagerConnection

Data nesting information		Description	Range
value			
	productName	Category	"ConfigurationManager"
	name	Name	-
	ipAddress	IP Address/Host Name	-
	port	Port	-
	protocol	Protocol	-

Data nesting information		Description	Range
	userID	User ID	-
	status	Status	-
	connectedTime	Connected Time	-

Table 127 StorageSystem

Data nesting information		Description	Range
value			
	storageDeviceId	Storage Device ID	-
	model	Model	-
	serialNumber	Serial Number	-
	svplp	SVP IP Address	-

Table 128 ResourceGroup

Data nesting information		Description	Range
value			
	resourceGroupId	Resource Group ID	-
	resourceGroupName	Resource Group Name	-
	virtualStorageId	Virtual Storage System ID	-
	virtualStorageMachine	Virtual Storage System	-

Table 129 Pool

Data nesting information		Description	Range
value			
	poolId	Pool ID	-
	poolName	Pool Name	-
	poolType	Pool Type	-
	usedCapacityRate	Used Capacity Rate(%)	-

Data nesting information		Description	Range
	availableVolumeCapacity	Available Capacity	-
	totalPoolCapacity	Total Capacity	-
	numOfLdevs	Number of Volumes	-

Table 130 VolumeSettings

Data nesting information			Description	Range
value ¹				
	volumeUsage		Volume Usage	1-64 characters. ^[A-Za-z0-9 ~!@#%&()_+ =\\{\\} \\[\\]\\.']*
	numberOfVolumes		Number of Volumes	1-200
	volumeCapacityInMiB		Volume Capacity	47-268435456
	blockCapacity		Volume Capacity	96000-549755813888
	volumeLabel		Volume Label	max 32 characters. ^[A-Za-z0-9 ~!@#%&()_+ =\\{\\} \\[\\]\\.']*
	ldevSetting		LDEV Setting	-
		ldevIdStartsFrom	LDEV ID Starts From	0-16777215
		virtualLdevIdStartsFrom	Virtual LDEV ID Starts From	0-65279
	lunSetting		LUN Setting	-
		lunStartsFrom	LUN Starts From	0-2047
1. Repeatable. When you repeat a repeatable item, you must include all lower layer tags in each repeated item.				

Table 131 ResourceCriteria

Data nesting information				Description	Range
value ¹					
	volumeUsage			Volume Usage	-
	storagePortCriteria			Storage Port	-
		expressions ¹		Expressions	-
			name	Attribute	["Name"]
			op	Operator	["Equals", "Not Equals", "Starts With", "Ends With"]
			value	Value	-
		join		Conditions Above	["All", "Any"]
1. Repeatable. When you repeat a repeatable item, you must include all lower layer tags in each repeated item.					

Table 132 vCenterConnection

Data nesting information		Description	Range
value			
	productName	Category	"vCenter"
	name	Name	-
	ipAddress	IP Address/Host Name	-
	port	Port	-
	protocol	Protocol	-
	userID	User ID	-
	status	Status	-
	connectedTime	Connected Time	-

Table 133 ESXiHost

Data nesting information		Description	Range
value			

Data nesting information		Description	Range
	mold	Managed Object ID	-
	name	Name	-
	ipAddresses	IP Addresses	-
	wwns	WWNs	-

Table 134 HostMode

Data nesting information		Description	Range
value			
	hostMode	Host Mode	["VMWARE_EX"]
	hostModeOption ¹	Host Mode Options	[2, 6, 7, 12, 13, 14, 15, 22, 23, 25, 33, 39, 40, 41, 42, 43, 48, 49, 50, 51, 52, 54, 57, 60, 61, 63, 65, 67, 68, 69, 71, 72, 73, 78, 80, 81, 82, 83, 88, 96, 97, 100, 102, 105, 110, 113, 114]
1. Repeatable. When you repeat a repeatable item, you must include all lower layer tags in each repeated item.			

Table 135 FabricConnections

Data nesting information		Description	Range
value			-
	productName	Category	-
	name	Name	-
	ipAddress	IP Address/Host Name	-
	port	Port	-
	protocol	Protocol	-
	userID	User ID	-
	status	Status	-
	connectedTime	Connected Time	-

Table 136 ScriptForHostGroupNaming

Specifications of the script	Description
script	Function that is written in the syntax of ECMAScript 5. The following conditions of arguments and return must be satisfied.
arguments	<p>arguments[0]: The object with the following properties is passed as an argument:</p> <ul style="list-style-type: none"> ▪ mold: The ID of the host (Managed Object ID in vCenter) ▪ name: The name of the host. ▪ clusterName: The name of the cluster to which the host belongs. ▪ clusterMold: The ID of the cluster to which the host belongs.(Managed Object ID in vCenter) ▪ ipAddresses: The IP addresses for management of the host. ▪ wwns: The WWNs of the host (: separated hex value)
return	<p>Script must return the string that satisfies the following conditions:</p> <ol style="list-style-type: none"> 1. Available characters: Only alphanumeric characters and “_” 2. The first character is alphabetic. 3. Host Group Name is up to 64 characters.
example	<pre>function(host) { /** * Following attributes are available. * * - host.moId: string * The ID of the host (Managed Object ID in vCenter) * * - host.name: string * The name of the host. * * - host.clusterName: string * The name of the cluster to which the host belongs. * * - host.clusterMoId: string * The ID of the cluster to which the host belongs. * (Managed Object ID in vCenter) * * - host.ipAddresses: string * The IP addresses for management of the host. * * - host.wwns: [string] * The WWNs of the host (: separated hex value) */ }</pre>

Specifications of the script	Description
	<pre> var hostGroupName = host.name; if (!hostGroupName) { hostGroupName = "HostGroupForDataStore"; } return hostGroupName; } </pre>

**Table 137 ScriptForZoneNaming/ScriptForHostZoneAliasNaming/
ScriptForStorageZoneAliasNaming**

Specifications of the script	Description
script	Function that is written in the syntax of ECMAScript 5. The following conditions of arguments and return must be satisfied.
arguments	<p>arguments[0]: The object with the following properties is passed as an argument:</p> <ul style="list-style-type: none"> ▪ hostname: Host name ▪ hostPortWorldWideName: WWN of HBA. Separator notation is based on BNA. ▪ storagePortWorldWideName: WWN of CHA. Separator notation is based on BNA. ▪ storageSystemFamily: Display model name of the physical storage system ▪ storageSystemName: Name of physical storage system on Configuration Manager ▪ storageSystemSerialNumber: Serial number of physical storage system ▪ storagePortName: Display port name of the storage system ▪ virtualStorageArrayFamily: Display model name of virtual storage (if non-virtual, "-") ▪ virtualStorageSystemName: Name of virtual storage on Configuration Manager (if non-virtual, "-") ▪ virtualSerialNumber: Serial number of virtual storage (if non-virtual, "-") ▪ serviceProperties: List of the service properties passed to the plug-in
return	<p>Script must return the string that satisfies the following conditions:</p> <ol style="list-style-type: none"> 1. Available characters: Only alphanumeric characters and "_"

Specifications of the script	Description
	<p>2. The first character is alphabetic.</p> <p>3. Zone is up to 60 characters, Zone Alias is up to 64 characters.</p> <p>4. About Zone, the string starting from "LSAN_", "TI_", "QOSHn+_ ", "QOSMn+_ ", "QOSLn_" is not allowed (case ignored. "n" is number.)</p>
example	<pre> (function(args) { var name; if(! args.virtualSerialNumber args.virtualSerialNumber == "-"){ name = args.hostName + "_" + args.storageSystemName + "_" + args.storagePortName; }else{ name = args.hostName + "_" + args.virtualStorageSystemName + "_" + args.storagePortName; } if (!(name === null typeof(name) == "string" name instanceof String)) { throw new Error("Zone name must be a string: "+ name); } name = name.replace(/^[A-Za-z0-9_]/g, '_'); if(name.length > 60){ throw new Error("Zone name must be within 60 characters: "+ name); } if (/^[A-Z]/i.test(name) == false) { throw new Error("Zone name must start with a alphabet: "+ name); } if (/^LSAN_/i.test(name) /^TI_/i.test(name) / ^QOS[HML][0-9]+_/i.test(name)) { throw new Error("Zone name has the prefix LSAN_, TI_ or QOSxx_ cannot be for normal zone: "+name); } return name; }) </pre>

Allocate Volumes, Fabric, and Datastore for ESXi Host (submit)

KeyName	Type	Description	Range	Default Value
ConfigurationManagerConnection	file	Specify the Configuration Manager Connection.	See the following file type property list	-
StorageSelection	string	Specify whether to select storage system at volume allocation. If you specify 'Automatic', then a storage system will be selected automatically.	Automatic,Manual	Automatic
StorageSystem	file	Specify the Storage System.	See the following file type property list	-
ResourceGroupSelection	string	Specify whether to select resource group at volume allocation. If you select 'Meta resource', then the meta resource group will be selected.	Meta resource,Manual	Meta resource
ResourceGroup	file	Specify the Resource Group.	See the following file type property list	-

KeyName	Type	Description	Range	Default Value
PoolSelection	string	Specify whether to select pool at volume allocation. If you select 'Automatic', then a pool will be selected automatically.	Automatic,Manual	Automatic
Pool	file	Specify the pool.	See the following file type property list	-
CapacityFormat	string	Select the volume capacity format.	Byte,Block	Byte
VolumeSettings	file	Specify the parameters for creating new volumes.	See the following file type property list	-
ResourceCriteria	file	Specify the resource criteria.	See the following file type property list	-
vCenterConnection	file	Specify the vCenter connection.	See the following file type property list	-
ESXiHost	file	Specify the ESXi Host.	See the following file type property list	-

KeyName	Type	Description	Range	Default Value
PerformLIPReset	boolean	<p>Select true to perform LIP reset on the ESXi host when the created volumes are not visible on the ESXi host.</p> <p>Note: If the ESXi host has specific paths, the specific paths might also reset.</p> <p>If you enable LIP Reset, you must also register agentless remote connection settings for each ESXi server.</p>	-	false
HostMode	file	Specify the parameters for creating a new host group.	See the following file type property list	-
FabricSettingEnabled	boolean	Select this option to enable fabric information collection.	-	false
FabricConnectionType	string	This property defines connection type information.	BNA,DCNM	BNA

KeyName	Type	Description	Range	Default Value
FabricConnections	file	Specify the connection defined in the Web Service Connections on the Administration Tab. If this value is omitted, the system uses all connections that are defined for the product name listed in the Web Service Connections.	See the following file type property list	-
FabricResourcegroups	string	Specify the switch management server resource group. Separate multiple values by commas.	-	All
TargetFabrics	string	Specify the fabric name. Separate multiple values by commas. If this value is omitted, the system uses all the fabrics that the BNA monitors.	-	-

KeyName	Type	Description	Range	Default Value
UsingExistingZone	boolean	Specifies whether to select a predefined zone or any connectable path. If you select this option, the system selects paths within the range of the existing Zone setting. If you do not select this option, the system selects connectable paths regardless of the existing Zone setting.	-	true
FabricHopsRestriction	boolean	Determines whether the service will fail if there is no path that matches the specified collection range.	-	false
FabricHopsRange	integer	When using the Host Restriction option, specify the collection range by the number of hops.	0-0	0

KeyName	Type	Description	Range	Default Value
ZoneSettingEnabled	boolean	Select this option to enable the modification of zone settings.	-	false
UseExistingZoneAliases	boolean	Select this option to use predefined Zone Aliases regardless of the naming conventions the user specifies. If you do not select this option, the system selects Zone Aliases that follow the naming conventions. In either case, if there are no existing Zone Aliases, the system creates new Zone Aliases that follow the naming conventions.	-	false
UpdateActiveZoneConfiguration	boolean	Select this option to add a Zone to the active Zone Configuration.	-	true

KeyName	Type	Description	Range	Default Value
ZoneConfigurationNameToUpdate	string	To add a zone to a Zone Configuration other than the active configuration, specify the name of the Zone Configuration in which to add the zone.	-	-
NamingScriptZone	file	Specify the naming convention script that determines the Zone name for the path.	-	-
NamingScriptHostZoneAlias	file	Specify the naming convention script that determines the Zone Alias name for the host port.	-	-
NamingScriptStorageZoneAlias	file	Specify the zone information.	-	-
DatastoreCluster	string	Specify the Datastore Cluster to which add created DataStores.	-	-
DatastoreNamePrefix	string	Specify the prefix for Datastores.	Maximum 76 characters	-

KeyName	Type	Description	Range	Default Value
VMFSVersion	string	Specify the VMFS version for the datastore that is to be created.	5, 6	6
BlockSize	string	Specify the block size for the datastore that is to be created.	1	1
StorageIOControl	boolean	Specify whether to enable storage I/O control for the datastore that is to be created.	true or false	false
ThresholdType	string	Specify type of threshold; Latency Threshold or Throughput Threshold.	Latency Threshold, Throughput Threshold	Latency Threshold
ThresholdValue	integer	If you enable storage I/O control, specify the value of latency threshold.	5-100	30
toAddress	string	Specify the To email addresses. Use a comma to separate multiple addresses.	-	-

KeyName	Type	Description	Range	Default Value
ccAddress	string	Specify the Cc email addresses. Use a comma to separate multiple addresses.	-	-
bccAddress	string	Specify the Bcc email addresses. Use a comma to separate multiple addresses.	-	-
encodeType	string	Specify us-ascii, iso-2022-jp, shift_jis, euc-jp, or utf-8 for the email encoding.	-	utf-8
mailSubject	string	Specify the email subject.	-	ESXi host needs to recognize newly added volumes
mailBody	string	Specify the email body.	-	ESXi host doesn't recognize the newly added volumes. Make sure to let ESXi host to recognize them by resetting HBA or restarting server, then click Proceed.

KeyName	Type	Description	Range	Default Value
dialogText	file	Specify HTML or text in the Response Entry dialog box. To change a service property value in the Response Entry dialog box, specify the property key for the 'name' attribute of an input tag (<input>) or a select tag (<select>).	-	The ESXi host does not recognize the newly added volumes. Make sure that the ESXi host recognizes them by resetting HBA or restarting the server, and then clicking Proceed.
responseTimeout	string	Specify a timeout (in minutes) for the Response Entry dialog box.	-	1440

File type property list

Table 138 ConfigurationManagerConnection

Data nesting information		Description	Range
value			
	productName	Category	"ConfigurationManager"
	name	Name	-
	ipAddress	IP Address/Host Name	-
	port	Port	-
	protocol	Protocol	-

Data nesting information		Description	Range
	userID	User ID	-
	status	Status	-
	connectedTime	Connected Time	-

Table 139 StorageSystem

Data nesting information		Description	Range
value			
	storageDeviceId	Storage Device ID	-
	model	Model	-
	serialNumber	Serial Number	-
	svplp	SVP IP Address	-

Table 140 ResourceGroup

Data nesting information		Description	Range
value			
	resourceGroupId	Resource Group ID	-
	resourceGroupName	Resource Group Name	-
	virtualStorageId	Virtual Storage System ID	-
	virtualStorageMachine	Virtual Storage System	-

Table 141 Pool

Data nesting information		Description	Range
value			
	poolId	Pool ID	-
	poolName	Pool Name	-
	poolType	Pool Type	-
	usedCapacityRate	Used Capacity Rate(%)	-

Data nesting information		Description	Range
	availableVolumeCapacity	Available Capacity	-
	totalPoolCapacity	Total Capacity	-
	numOfLdevs	Number of Volumes	-

Table 142 VolumeSettings

Data nesting information			Description	Range
value ¹				
	volumeUsage		Volume Usage	1-64 characters. ^[A-Za-z0-9 ~!@#\\\$%\'^&()_ + - = { } \\ \\' \\.]*\$
	numberOfVolumes		Number of Volumes	1-200
	volumeCapacityInMiB		Volume Capacity	47-268435456
	blockCapacity		Volume Capacity	96000-549755813888
	volumeLabel		Volume Label	max 32 characters. ^[A-Za-z0-9 ~!@#\\\$%\'^&()_ + - = { } \\ \\' \\.\\. \\: \\\\ \\/*\$
	ldevSetting		LDEV Setting	-
		ldevIdStartsFrom	LDEV ID Starts From	0-16777215
		virtualLdevIdStartsFrom	Virtual LDEV ID Starts From	0-65279
	lunSetting		LUN Setting	-
		lunStartsFrom	LUN Starts From	0-2047

1. Repeatable. When you repeat a repeatable item, you must include all lower layer tags in each repeated item.

Table 143 ResourceCriteria

Data nesting information				Description	Range
value ¹					
	volumeUsage			Volume Usage	-
	storagePortCriteria			Storage Port	-
		expressions ¹		Expressions	-
			name	Attribute	["Name"]
			op	Operator	["Equals", "Not Equals", "Starts With", "Ends With"]
			value	Value	-
		join		Conditions Above	["All", "Any"]
1. Repeatable. When you repeat a repeatable item, you must include all lower layer tags in each repeated item.					

Table 144 vCenterConnection

Data nesting information		Description	Range
value			
	productName	Category	"vCenter"
	name	Name	-
	ipAddress	IP Address/Host Name	-
	port	Port	-
	protocol	Protocol	-
	userID	User ID	-
	status	Status	-
	connectedTime	Connected Time	-

Table 145 ESXiHost

Data nesting information		Description	Range
value			

Data nesting information		Description	Range
	mold	Managed Object ID	-
	name	Name	-
	ipAddresses	IP Addresses	-
	wwns	WWNs	-

Table 146 HostMode

Data nesting information		Description	Range
value			
	hostMode	Host Mode	["VMWARE_EX"]
	hostModeOption ¹	Host Mode Options	[2, 6, 7, 12, 13, 14, 15, 22, 23, 25, 33, 39, 40, 41, 42, 43, 48, 49, 50, 51, 52, 54, 57, 60, 61, 63, 65, 67, 68, 69, 71, 72, 73, 78, 80, 81, 82, 83, 88, 96, 97, 100, 102, 105, 110, 113, 114]
1. Repeatable. When you repeat a repeatable item, you must include all lower layer tags in each repeated item.			

Table 147 FabricConnections

Data nesting information		Description	Range
value			-
	productName	Category	-
	name	Name	-
	ipAddress	IP Address/Host Name	-
	port	Port	-
	protocol	Protocol	-
	userID	User ID	-
	status	Status	-
	connectedTime	Connected Time	-

Table 148 ScriptForHostGroupNaming

Specifications of the script	Description
script	Function that is written in the syntax of ECMAScript 5. The following conditions of arguments and return must be satisfied.
arguments	<p>arguments[0]: The object with the following properties is passed as an argument:</p> <ul style="list-style-type: none"> ▪ mold: The ID of the host (Managed Object ID in vCenter) ▪ name: The name of the host. ▪ clusterName: The name of the cluster to which the host belongs. ▪ clusterMold: The ID of the cluster to which the host belongs.(Managed Object ID in vCenter) ▪ ipAddresses: The IP addresses for management of the host. ▪ wwns: The WWNs of the host (: separated hex value)
return	<p>Script must return the string that satisfies the following conditions:</p> <ol style="list-style-type: none"> 1. Available characters: Only alphanumeric characters and “_” 2. The first character is alphabetic. 3. Host Group Name is up to 64 characters.
example	<pre>function(host) { /** * Following attributes are available. * * - host.moId: string * The ID of the host (Managed Object ID in vCenter) * * - host.name: string * The name of the host. * * - host.clusterName: string * The name of the cluster to which the host belongs. * * - host.clusterMoId: string * The ID of the cluster to which the host belongs. * (Managed Object ID in vCenter) * * - host.ipAddresses: string * The IP addresses for management of the host. * * - host.wwns: [string] * The WWNs of the host (: separated hex value) */ }</pre>

Specifications of the script	Description
	<pre> var hostGroupName = host.name; if (!hostGroupName) { hostGroupName = "HostGroupForDataStore"; } return hostGroupName; } </pre>

**Table 149 ScriptForZoneNaming/ScriptForHostZoneAliasNaming/
ScriptForStorageZoneAliasNaming**

Specifications of the script	Description
script	Function that is written in the syntax of ECMAScript 5. The following conditions of arguments and return must be satisfied.
arguments	<p>arguments[0]: The object with the following properties is passed as an argument:</p> <ul style="list-style-type: none"> ▪ hostname: Host name ▪ hostPortWorldWideName: WWN of HBA. Separator notation is based on BNA. ▪ storagePortWorldWideName: WWN of CHA. Separator notation is based on BNA. ▪ storageSystemFamily: Display model name of the physical storage system ▪ storageSystemName: Name of physical storage system on Configuration Manager ▪ storageSystemSerialNumber: Serial number of physical storage system ▪ storagePortName: Display port name of the storage system ▪ virtualStorageArrayFamily: Display model name of virtual storage (if non-virtual, "-") ▪ virtualStorageSystemName: Name of virtual storage on Configuration Manager (if non-virtual, "-") ▪ virtualSerialNumber: Serial number of virtual storage (if non-virtual, "-") ▪ serviceProperties: List of the service properties passed to the plug-in
return	<p>Script must return the string that satisfies the following conditions:</p> <ol style="list-style-type: none"> 1. Available characters: Only alphanumeric characters and "_"

Specifications of the script	Description
	<p>2. The first character is alphabetic.</p> <p>3. Zone is up to 60 characters, Zone Alias is up to 64 characters.</p> <p>4. About Zone, the string starting from "LSAN_", "TI_", "QOSHn+", "QOSMn+", "QOSLn_" is not allowed (case ignored. "n" is number.)</p>
example	<pre> (function(args) { var name; if(! args.virtualSerialNumber args.virtualSerialNumber == "-"){ name = args.hostName + "_" + args.storageSystemName + "_" + args.storagePortName; }else{ name = args.hostName + "_" + args.virtualStorageSystemName + "_" + args.storagePortName; } if (!(name === null typeof(name) == "string" name instanceof String)) { throw new Error("Zone name must be a string: "+ name); } name = name.replace(/^[A-Za-z0-9_]/g, '_'); if(name.length > 60){ throw new Error("Zone name must be within 60 characters: "+ name); } if (/^[A-Z]/i.test(name) == false) { throw new Error("Zone name must start with a alphabet: "+ name); } if (/^LSAN_/i.test(name) /^TI_/i.test(name) / ^QOS[HML][0-9]+_/i.test(name)) { throw new Error("Zone name has the prefix LSAN_, TI_ or QOSxx_ cannot be for normal zone: "+name); } return name; }) </pre>

Allocate Volumes, Fabric, and Datastore for ESXi Host (task details)

KeyName	Type	Description	Range
LUNPathConfigurationInformation	file	Stores the allocated LUN path information from the volume allocation results.	See the following file type property list
DatastoreInformation	file	Stores the new Datastore information.	See the following file type property list
/ExecuteZoningConfiguration/ ConfigureWwnZoning/ provisioning.taskResult.createdZoneConfigurations	file	Stores the new zone configuration.	See the following file type property list
/ExecuteZoningConfiguration/ ConfigureWwnZoning/ provisioning.taskResult.createdZones	file	Stores the new zone information.	See the following file type property list
/ExecuteZoningConfiguration/ ConfigureWwnZoning/ provisioning.taskResult.createdZoneAliases	file	Stores the new zone aliases.	See the following file type property list
/ExecuteZoningConfiguration/ ConfigureWwnZoning/ provisioning.taskResult.updatedZoneConfigurations	file	Stores the updated zone configuration.	See the following file type property list
/ExecuteZoningConfiguration/ ConfigureWwnZoning/ provisioning.taskResult.updatedZones	file	Stores the updated zone information.	See the following file type property list
/ExecuteZoningConfiguration/ ConfigureWwnZoning/ provisioning.taskResult.updatedZoneAliases	file	Stores the updated zone aliases.	See the following file type property list

Table 150 LUNPathConfigurationInformation

Data nesting information		Description	Range
value ¹			

Data nesting information		Description	Range
	hostName	Host Name	-
	volumeUsage	Volume Usage	-
	hostPort	Host Port	-
	storagePort	Storage Port	-
	lun	LUN	-
	portType	Port Type	-
	capacity	Capacity	-
	provisionedCapacity	Provisioned Capacity	-
	ldevId	Volume	-
	hostGroupNameOrIscsiTarget	Host Group Name/ iSCSI Target	-
	model	Model	-
	serialNumber	Serial No.	-
	ldevLabel	LDEV Label	-
	resourceGroupName	Resource Group	-
	virtualLdevId	Virtual LDEV ID	-
	virtualSerialNumber	Virtual Serial No.	-
	virtualModel	Virtual Model	-
	configurationManager	Configuration Manager	-
	poolId	Pool	-
	poolName	Pool Name	-
1. Repeatable. When you repeat a repeatable item, you must include all lower layer tags in each repeated item.			

Table 151 DataStoreInformation

Data nesting information		Description	Range
value ¹			
	datastoreName	Datastore Name	-

Data nesting information		Description	Range
	canonicalName	Canonical Name	-
	datastoreAccessMode	Access Mode	-
	storageIOControlEnabled	I/O Control Enabled	-
	vmfsVersion	VMFS Version	-
	latencyThreshold	Latency Threshold	-
	throughputThreshold	Throughput Threshold	-
1. Repeatable. When you repeat a repeatable item, you must include all lower layer tags in each repeated item.			

**Table 152 /ExecuteZoningConfiguration/ConfigureWwnZoning/
provisioning.taskResult.createdZoneConfigurations**

Data nesting information		Description	Range
value ¹			
	name	Name	-
	zoneNames	Zone Names	-
	bnaname	BNA Name	-
	fabricName	Fabric Name	-
1. Repeatable. When you repeat a repeatable item, you must include all lower layer tags in each repeated item.			

**Table 153 /ExecuteZoningConfiguration/ConfigureWwnZoning/
provisioning.taskResult.createdZones**

Data nesting information		Description	Range
value ¹			
	name	Name	-
	displayName	Type	-
	aliasNames	Alias Names	-
	memberNames	Member Names	-
	bnaname	BNA Name	-

Data nesting information		Description	Range
	fabricName	Fabric Name	-
1. Repeatable. When you repeat a repeatable item, you must include all lower layer tags in each repeated item.			

**Table 154 /ExecuteZoningConfiguration/ConfigureWwnZoning/
provisioning.taskResult.createdZoneAliases**

Data nesting information		Description	Range
value ¹			
	name	Name	-
	memberNames	Member Names	-
	bnaname	BNA Name	-
	fabricName	Fabric Name	-
1. Repeatable. When you repeat a repeatable item, you must include all lower layer tags in each repeated item.			

**Table 155 /ExecuteZoningConfiguration/ConfigureWwnZoning/
provisioning.taskResult.updatedZoneConfigurations**

Data nesting information		Description	Range
value ¹			
	name	Name	-
	zoneNames	Zone Names	-
	bnaname	BNA Name	-
	fabricName	Fabric Name	-
1. Repeatable. When you repeat a repeatable item, you must include all lower layer tags in each repeated item.			

**Table 156 /ExecuteZoningConfiguration/ConfigureWwnZoning/
provisioning.taskResult.updatedZones**

Data nesting information		Description	Range
value ¹			

Data nesting information		Description	Range
	name	Name	-
	type	Type	-
	aliasNames	Alias names	
	memberNames	Member names	
	bnaname	BNA Name	-
	fabricName	Fabric Name	-
1. Repeatable. When you repeat a repeatable item, you must include all lower layer tags in each repeated item.			

**Table 157 /ExecuteZoningConfiguration/ConfigureWwnZoning/
provisioning.taskResult.updatedZoneAliases**

Data nesting information		Description	Range
value ¹			
	name	Name	-
	memberNames	Member names	
	bnaname	BNA Name	-
	fabricName	Fabric Name	-
1. Repeatable. When you repeat a repeatable item, you must include all lower layer tags in each repeated item.			

Allocate volumes from virtual storage machine service properties

Use the following properties to modify or create values for the allocate volumes from virtual storage machine service.

Allocate volumes from virtual storage machine (edit)

key Name	Explanation	Input/Output	Type	Range	Default value
ConfigurationManagerConnection	Configuration Manager Connection.	Input	File	See the "File type property list" section following this table.	
StorageSystem	Storage System.	Input	File	See the "File type property list" section following this table.	
VirtualStorageMachine	Virtual Storage Machine.	Input	string	Virtual Storage Machine specified in Shared Properties.	
NumberOfVolumes	Number of Volumes.	Input	integer	1-500.	
LDEVIDStartsFrom	Starting number of LDEVID.	Input	integer	00:00:00-00:FE:FF.	
VolumeCapacity	Volume capacity.	Input	integer	See the "capacity" row in the "AddVirtualVolume command parameters" table in the Hitachi Command Suite CLI Reference Guide.	
Pool	Pool.	Input	File	See the "File type property list" section following this table.	
VolumeLabel	Volume level.	Input	string	Enter a maximum of 64 characters.	

key Name	Explanation	Input/Output	Type	Range	Default value
LUN Starts from	Starting number of LUN.	Input	integer	0-07FF.	
ExistingOrCreateNew	Existing or Create new.	Input	string	"Existing Host Group/iSCSI Target" or "New Host Group/iSCSI Target".	Existing Host Group/iSCSI Target
ExistingHostGroupsOrISCSITargets	Existing Host Groups or iSCSI Targets.	Input	File	See the "File type property list" section following this table.	
PortType	Port Type.	Input	string	"Fibre" or "iSCSI".	Fibre
HostGroupSettings	Host Group Settings which created new.	Input	File	See the "File type property list" section following this table.	
ReservationTargets	Reservation Targets.	Input	File	See the "File type property list" section following this table.	

File type property list

Table 158 ConfigurationManagerConnection

Data nesting information		Explanation	Range
values			
	productName	Product name to register to the Web Service Connection	"ConfigurationManager"
	name	Name	-
	ipAddress	IpAddress	-
	Port	Port	-
	protocol	Protocol	-
	userID	UserID	-

Data nesting information		Explanation	Range
	status	Status of the connection	-
	connectedTime	Connected time	-

Table 159 StorageSystem

Data nesting information		Explanation	Range
values			
	storageDeviceId	Storage Device ID	-
	model	Model	-
	serialNumber	Serial Number	-
	svplp	SVP IP Address	-

Table 160 ReservationTargets

Data nesting information		Explanation	Range
values ¹			
	configurationManagerConnection	Configuration Manager Connection	
	productName	Product name of registering to Web Service Connection	"Configuration Manager"
	name	Name	-
	ipAddress	IP Address	-
	port	Port	-
	protocol	Protocol	-
	userID	User ID	-
	status	Status of the connection	-
	connectedTime	Connected time	-
	storageSystem	Storage System	-
	storageDeviceId	Storage Device ID	-
	model	Model	-

Data nesting information			Explanation	Range
		serialNumber	Serial Number	-
		svplp	SVP IP Address	-
1. Repeatable. Repeatable items must be repeated and must include all lower layer tags.				

Table 161 ExistingHostGroupsOriSCSITargets

Data nesting information			Explanation	Range
values ¹				
	storageDeviceId		Storage Device ID	-
	portId		Port ID	-
	hostGroupNumber		Host Group number	-
	hostGroupName		Host Group name	-
	iscsiName		iSCSI name	-
	hostMode		Host Mode	-
1. Repeatable. Repeatable items must be repeated and must include all lower layer tags.				

Table 162 Pool

Data nesting information			Explanation	Range
values				
	poolId		Pool ID	-
	poolName		Pool name	-
	poolType		Pool Type	-
	usedCapacityRate		Used capacity rate	-
	availableVolumeCapacity		Available Volume capacity	-
	totalPoolCapacity		Total Pool capacity	-
	numOfLdevs		Number of LDEVs	-

Table 163 HostGroupSettings

Data nesting information			Explanation	Range
values ¹				
	port		Port	-
	wwnSettings ^{1, 2}		WWN Settings	
		wwn	WWN	Enter a maximum of 16 characters in hexadecimal format.
		wwnNickname	WWN Nickname	Enter a maximum of 64 characters.
	hostGroupName ³		Host Group name	Enter a maximum of 64 characters.
	iScsiSettings ^{1, 4}		iScsiSettings	-
		iScsiName	iSCSI name	Specify in iqn or eui format. -iqn format: Specify 5-223 characters by using the following characters: a-z,0-9,.,-, : -eui format: Specify 20 characters in hexadecimal.
		iScsiNickname	iSCSI Nickname	Enter a maximum of 32 characters.
	iScsiTargetName ⁵		iSCSI Target Name	Enter a maximum of 32 characters
	hostMode		Host Mode	See "Values that can be specified in the hostmode parameter" in the Hitachi Command Suite CLI Reference Guide.
	hostModeOptions		Host Mode Options	See "Values that can be specified in the hostmodeoptions parameter" in the Hitachi Command Suite CLI Reference Guide.
<div>1. Repeatable. Repeatable items must be repeated and must include all lower layer tags.</div> <div>2. When "PortType" is "Fibre", you can specify WWN Settings.</div> <div>3. When "PortType" is "Fibre", you can specify hostGroupName.</div>				

Data nesting information	Explanation	Range
4. When "PortType" is "iSCSI", you can specify iSCSI Settings.		
5. When "PortType" is "iSCSI", you can specify iSCSI Target Name.		

Allocate volumes from virtual storage machine (submit)

key Name	Explanation	Input/Output	Type	Range	Default value
ConfigurationManagerConnection	Configuration Manager Connection.	Input	File	See the "File type property list" section following this table.	
StorageSystem	Storage System.	Input	File	See the "File type property list" section following this table.	
VirtualStorageMachine	Virtual Storage Machine.	Input	string	Virtual Storage Machine specified in Shared Properties.	
NumberOfVolumes	Number of Volumes.	Input	integer	1-500.	
LDEVIDStartsFrom	Starting number of LDEVID.	Input	integer	00:00:00-00:FE:FF.	

key Name	Explanation	Input/Output	Type	Range	Default value
VolumeCapacity	Volume capacity.	Input	integer	See the "capacity" row in the "AddVirtualVolume command parameters" table in the Hitachi Command Suite CLI Reference Guide.	
Pool	Pool.	Input	File	See the "File type property list" section following this table.	
VolumeLabel	Volume level.	Input	string	Enter a maximum of 64 characters.	
LUN Starts from	Starting number of LUN.	Input	integer	0-07FF.	
ExistingOrCreateNew	Existing or Create new.	Input	string	"Existing Host Group/iSCSI Target" or "New Host Group/iSCSI Target".	Existing Host Group/iSCSI Target
ExistingHostGroupsOrISCSITargets	Existing Host Groups or iSCSI Targets.	Input	File	See the "File type property list" section following this table.	
PortType	Port Type.	Input	string	"Fibre" or "iSCSI".	Fibre

key Name	Explanation	Input/Output	Type	Range	Default value
HostGroupSettings	Host Group Settings which created new.	Input	File	See the "File type property list" section following this table.	
ReservationTargets	Reservation Targets.	Input	File	See the "File type property list" section following this table.	

File type property list

Table 164 ConfigurationManagerConnection

Data nesting information		Explanation	Range
values			
	productName	Product name to register to the Web Service Connection	"ConfigurationManager"
	name	Name	-
	ipAddress	IpAddress	-
	Port	Port	-
	protocol	Protocol	-
	userID	UserID	-
	status	Status of the connection	-
	connectedTime	Connected time	-

Table 165 StorageSystem

Data nesting information		Explanation	Range
values			
	storageDeviceId	Storage Device ID	-
	model	Model	-
	serialNumber	Serial Number	-

Data nesting information		Explanation	Range
	svplp	SVP IP Address	-

Table 166 ReservationTargets

Data nesting information		Explanation	Range
values ¹			
	configurationManagerCon nection	Configuration Manager Connection	
	productName	Product name of registering to Web Service Connection	"Configuration Manager"
	name	Name	-
	ipAddress	IP Address	-
	port	Port	-
	protocol	Protocol	-
	userID	User ID	-
	status	Status of the connection	-
	connectedTime	Connected time	-
	storageSystem	Storage System	-
	storageDeviceId	Storage Device ID	-
	model	Model	-
	serialNumber	Serial Number	-
	svplp	SVP IP Address	-
1. Repeatable. Repeatable items must be repeated and must include all lower layer tags.			

Table 167 ExistingHostGroupsOriSCSITargets

Data nesting information		Explanation	Range
values ¹			
	storageDeviceId	Storage Device ID	-
	portId	Port ID	-

Data nesting information		Explanation	Range
	hostGroupNumber	Host Group number	-
	hostGroupName	Host Group name	-
	iscsiName	iSCSI name	-
	hostMode	Host Mode	-
1. Repeatable. Repeatable items must be repeated and must include all lower layer tags.			

Table 168 Pool

Data nesting information		Explanation	Range
values			
	poolId	Pool ID	-
	poolName	Pool name	-
	poolType	Pool Type	-
	usedCapacityRate	Used capacity rate	-
	availableVolumeCapacity	Available Volume capacity	-
	totalPoolCapacity	Total Pool capacity	-
	numOfLdevs	Number of LDEVs	-

Table 169 HostGroupSettings

Data nesting information		Explanation	Range
values ¹			
	port	Port	-
	wwnSettings ^{1, 2}	WWN Settings	
	wwn	WWN	Enter a maximum of 16 characters in hexadecimal format.
	wwnNickname	WWN Nickname	Enter a maximum of 64 characters.
	hostGroupName ³	Host Group name	Enter a maximum of 64 characters.

Data nesting information			Explanation	Range
	iScsiSettings ^{1, 4}		iScsiSettings	-
		iScsiName	iSCSI name	Specify in iqn or eui format. -iqn format: Specify 5-223 characters by using the following characters: a-z,0-9,.,-, : -eui format: Specify 20 characters in hexadecimal.
		iScsiNickname	iSCSI Nickname	Enter a maximum of 32 characters.
	iScsiTargetName ⁵		iSCSI Target Name	Enter a maximum of 32 characters
	hostMode		Host Mode	See "Values that can be specified in the hostmode parameter" in the Hitachi Command Suite CLI Reference Guide.
	hostModeOptions		Host Mode Options	See "Values that can be specified in the hostmodeoptions parameter" in the Hitachi Command Suite CLI Reference Guide.
<div>1. Repeatable. Repeatable items must be repeated and must include all lower layer tags.</div> <div>2. When "PortType" is "Fibre", you can specify WWN Settings.</div> <div>3. When "PortType" is "Fibre", you can specify hostGroupName.</div> <div>4. When "PortType" is "iSCSI", you can specify iSCSI Settings.</div> <div>5. When "PortType" is "iSCSI", you can specify iSCSI Target Name.</div>				

Allocate volumes from virtual storage machine (task details)

key Name	Explanation	Input/ Output	Type	Range
PrimarySite_PrimaryVolumes LUNPathConfigurationInform ation	Primary volumes LUN path configuration information for the primary site.	Output	File	See the "File type property list" section following this table.

key Name	Explanation	Input/ Output	Type	Range
OtherSite_HAReservedVolumesInformation	Reserved volumes information for other sites.	Output	File	See the "File type property list" section following this table.

File type property list

Table 170 PrimarySite_PrimaryVolumesLUNPathConfigurationInformation

Data nesting information		Explanation	Range
values ¹			
	hostWWN	WWN/iSCSI name	-
	storagePort	Storage port	-
	lun	LUN	-
	portType	Port type	-
	capacity	Capacity	-
	ldevId	LDEV ID	-
	hostGroupNameOrIscsiTarget	Host Group name/iSCSI target name	-
	model	Model	-
	serialNumber	Serial number	-
	ldevLabel	LDEV label	-
	virtualStorageMachineResourceGroupName	Virtual Storage Machine resource group name	-
	virtualModel	Virtual model	-
	virtualSerialNumber	Virtual serial number	-
	configurationManager	Configuration Manager	-
	poolId	Pool ID	-
	asymmetricAccessStatus	Asymmetric access status	-
1. Repeatable. Repeatable items must be repeated and must include all lower layer tags.			

Table 171 OtherSite_HAReservedVolumesInformation

Data nesting information		Explanation	Range
values ¹			
	IddevId	LDEV ID	-
	model	Model	-
	serialNumber	Serial number	-
	IddevLabel	LDEV label	-
	virtualStorageMachineResourceGroupName	Virtual Storage Machine resource group name	-
	virtualModel	Virtual model	-
	virtualSerialNumber	Virtual serial number	-
	configurationManager	Configuration Manager	-
	PoolId	Pool ID	-
1. Repeatable. Repeatable items must be repeated and must include all lower layer tags.			

Allocate Volumes with 2DC Remote Replication service properties

Use the following properties to modify or create values for the Allocate Volumes with 2DC Remote Replication service.

Allocate Volumes with 2DC Remote Replication service (edit)

KeyName	Type	Description	Range	Default Value
ConfigurationManagerConnection	File	Specify the Configuration Manager Connection for P-Vols.	See the following File type property list	-
StorageSystem	File	Specify the Storage System for P-Vols.	See the following File type property list	-

KeyName	Type	Description	Range	Default Value
ExistingOrCreateNewVolume	String	Specify whether to use existing volumes or create new ones.	"NewVolumes" or "Existing Volumes"	NewVolumes
ResourceGroupSelection	string	Specify whether to select resource group at volume allocation. If you select 'Meta resource', then the meta resource group will be selected.	"Meta resource" or "Manual"	Meta resource
ResourceGroup	File	Specify the Resource Group for P-Vols.	See the following File type property list	-
PoolSelection	string	Specify whether to select pool at volume allocation. If you select 'Automatic', then a pool will be selected automatically.	"Automatic" or "Manual"	Automatic
Pool	File	Specify the pool for P-Vols.	See the following File type property list	-
CapacityFormat	String	Specify the volume capacity format as Byte or Block.	"Byte" or "Block"	Byte
VolumeSettings	File	Specify the parameters required to create new volumes for P-Vols.	See the following File type property list	-

KeyName	Type	Description	Range	Default Value
VolumeFilter	file	Specify conditions for filtering the candidate volumes. Not all candidates are displayed when there are many candidate volumes. Specify the conditions to narrow down the volume list.	See the following File type property list	-
VolumeFilterJoinType	string	Specify the source volume filter join type.	"and" or "or"	and
RowsPage	integer	Specify the rows per page to display in the volumes.	100, 500, or 1000 (in dex)	1000
CurrentPage	integer	Specify the number of pages to display in the volumes.	1-integer maximum value	1
Volumes	file	Specify the volume to be used as the Primary Volume.	See the following File type property list	-
ResourceCriteria	File	Specify the resource criteria.	See the following File type property list	-
PortType	String	Specify the port type as Fibre or iSCSI.	"Fibre" or "iSCSI"	"Fibre"
HostMode	file	Specify the parameters for creating a new host group.	See the following File type property list	{"hostMode": "WIN_EX", "hostModeOption": []}
NumberOfHosts	string	Select the number of hosts to allocate per volume.	"Single" or "Multiple"	Single

KeyName	Type	Description	Range	Default Value
MultipleHostsPerStoragePort ¹	boolean	Select to share storage ports with multiple hosts.	true or false	false
MultipleHostsPerHostGroup ²	boolean	Select to share host groups with multiple hosts.	true or false	false
HostSettingsForSingleHost ³	file	Specify information about the hosts where the volumes will be allocated.	See the following File type property list	-
HostSettingsForMultiHost ¹	file	Specify information about the hosts where the volumes will be allocated.	See the following File type property list	-
PrimaryFabricSettingEnabled	boolean	Specifying true enables fabric information collection functionality.	true or false	false
PrimaryConnectionNames	String	Specify the connection name defined in the Web Service Connections on the Administration Tab. Separate multiple values by commas. If this value is omitted, the system uses all connections that are defined for the product name listed in the Web Service Connections.	-	-
PrimaryFabricResourcegroups	String	Specify the switch management server resource group. Separate multiple values by commas.	-	"All"

KeyName	Type	Description	Range	Default Value
PrimaryTargetFabrics	String	Specify the fabric name. Separate multiple values by commas. If this value is omitted, the system uses all the fabrics that the BNA monitors.	-	-
PrimaryUsingExistingZone	boolean	Specifies whether to select a predefined zone or any connectable path. If you specify True, the system selects paths within the range of the existing Zone setting. If you specify False, the system selects connectable paths regardless of the existing Zone setting.	true or false	true
PrimaryFabricHopsRestriction	boolean	Determines whether the service will fail if there is no path that matches the specified collection range.	true or false	false
PrimaryFabricHopsRange	integer	When using the Number of Hops Restriction option, specify the collection range by the number of hops.	0-0	0
PrimaryZoneSettingEnabled	boolean	Specify True to enable the modify zone settings functionality.	true or false	false

KeyName	Type	Description	Range	Default Value
PrimaryUseExistingZoneAliases	boolean	Specify True to use predefined Zone Aliases regardless of the naming conventions the user specifies. If you specify False, the system selects Zone Aliases that follow the naming conventions. In either case, if there are no existing Zone Aliases, the system creates new Zone Aliases that follow the naming conventions.	true or false	false
PrimaryUpdateActiveZoneConfiguration	boolean	Specify True to add a Zone to the active Zone Configuration.	true or false	true
PrimaryZoneConfigurationNameToUpdate	String	To add a zone to a Zone Configuration other than the active configuration, specify the name of the Zone Configuration in which to add the zone.	-	-
PrimaryNamingScriptZone	File	Specify the naming convention script that determines the Zone name for the path.	See the following script specifications	-
PrimaryNamingScriptHostZoneAlias	File	Specify the naming convention script that determines the Zone Alias name for the host port.	See the following script specifications	-

KeyName	Type	Description	Range	Default Value
PrimaryNamingScriptStorageZoneAlias	File	Specify the zone information.	See the following script specifications	-
SecondaryConfigurationManagerConnection	File	Specify the Configuration Manager Connection for S-Vols.	See the following File type property list	-
SecondaryStorageSystem	File	Specify the Storage System for S-Vols.	See the following File type property list	-
SecondaryResourceGroupSelection	string	Specify whether to select resource group at volume allocation. If you select 'Meta resource', then the meta resource group will be selected.	"Meta Resource" or "Manual"	Meta Resource
SecondaryResourceGroup	File	Specify the Resource Group for S-Vols.	See the following File type property list	-
SecondaryPoolSelection	string	Specify whether to select pool at volume allocation. If you select 'Automatic', then a pool will be selected automatically.	"Automatic" or "Manual"	Automatic
SecondaryPool	File	Specify the pool for S-Vols.	See the following File type property list	-
SecondaryVolumeSettings	File	Specify the parameters required to create new volumes for S-Vols.	See the following File type property list	-

KeyName	Type	Description	Range	Default Value
SecondaryVolumeForExistingPVol	file	Specify the parameters required to create new volumes.	See the following File type property list	-
SecondaryVolumeFilter	file	Specify conditions for filtering the candidate volumes. Not all candidates are displayed when there are many candidate volumes. Specify the conditions to narrow down the volume list.	See the following File type property list	-
SecondaryVolumeFilterJoinType	string	Specify the source volume filter join type.	"and" or "or"	and
SecondaryRowsPage	integer	Specify the rows per page to display in the volumes.	100, 500 or 1000 (in dex)	1000
SecondaryCurrentPage	integer	Specify the number of pages to display in the volumes.	1-integer maximum value	1
SecondaryVolumes	file	Specify the volume to be used as the Secondary Volume.	See the following File type property list	-
SecondaryResourceCriteria	File	Specify the resource criteria.	See the following File type property list	-
SecondaryResourceCriteriaForExistingPVol	File	Specify the resource criteria.	See the following File type property list	-
SecondaryPortType	String	Specify the port type as Fibre or iSCSI.	"Fibre" or "iSCSI"	"Fibre"

KeyName	Type	Description	Range	Default Value
SecondaryHostMode	file	Specify the parameters to create a new host group.	See the following File type property list	{"hostMode": "WIN_EX", "hostModeOption": []}
SecondaryNumberOfHosts	string	Select the number of hosts to allocate per volume.	"Single" or "Multiple"	single
SecondaryMultipleHostsPerStoragePort ¹	boolean	Select to share storage ports with multiple hosts.	true or false	false
SecondaryMultipleHostsPerHostGroup ²	boolean	Select to share host groups with multiple hosts.	true or false	false
SecondaryHostSettingForSingleHost ³	file	Specify information about the hosts where the volumes will be allocated.	See the following File type property list	-
SecondaryHostSettingForMultiHost ¹	file	Specify information about the hosts where the volumes will be allocated.	See the following File type property list	-
SecondaryFabricSettingEnabled	boolean	Specifying true enables fabric information collection functionality.	true or false	false

KeyName	Type	Description	Range	Default Value
SecondaryConnectionNames	String	Specify the connection name defined in the Web Service Connections on the Administration Tab. Separate multiple values by commas. If this value is omitted, the system uses all connections that are defined for the product name listed in the Web Service Connections.	-	-
SecondaryFabricResourceGroups	String	Specify the switch management server resource group. Separate multiple values by commas.	-	"All"
SecondaryTargetFabrics	String	Specify the fabric name. Separate multiple values by commas. If this value is omitted, the system uses all the fabrics that the BNA monitors.	-	-
SecondaryUsingExistingZone	boolean	Specifies whether to select a predefined zone or any connectable path. If you specify True, the system selects paths within the range of the existing Zone setting. If you specify False, the system selects connectable paths regardless of the existing Zone setting.	true or false	true

KeyName	Type	Description	Range	Default Value
SecondaryFabricHopsRestriction	boolean	Determines whether the service will fail if there is no path that matches the specified collection range.	true or false	false
SecondaryFabricHopsRange	integer	When using the Number of Hops Restriction option, specify the collection range by the number of hops.	0-0	0
SecondaryZoneSettingEnabled	boolean	Specify True to enable the modify zone settings functionality.	true or false	false
SecondaryUseExistingZoneAliases	boolean	Specify True to use predefined Zone Aliases regardless of the naming conventions the user specifies. If you specify False, the system selects Zone Aliases that follow the naming conventions. In either case, if there are no existing Zone Aliases, the system creates new Zone Aliases that follow the naming conventions.	true or false	false
SecondaryUpdateActiveZoneConfiguration	boolean	Specify True to add a Zone to the active Zone Configuration.	true or false	true

KeyName	Type	Description	Range	Default Value
SecondaryZoneConfigurationNameToUpdate	String	To add a zone to a Zone Configuration other than the active configuration, specify the name of the Zone Configuration in which to add the zone.	-	-
SecondaryNamingScriptZone	File	Specify the naming convention script that determines the Zone name for the path.	See the following script specifications	-
SecondaryNamingScriptHostZoneAlias	File	Specify the naming convention script that determines the Zone Alias name for the host port.	See the following script specifications	-
SecondaryNamingScriptStorageZoneAlias	File	Specify the zone information.	See the following script specifications	-
ReplicationType	String	Specify the pair type.	"Synchronous Remote Clone" or "Asynchronous Remote Clone"	"Synchronous Remote Clone"
ExistingOrCreateNewCopyGroup	String	Specify whether to use an existing copy group or create a new one.	"New Copy Group" or "Existing Copy Group"	"New Copy Group"
CopyGroupName	String	Specify the name of the new copy group to create. When "ExistingOrCreateNewCopyGroup" is "New Copy Group", CopyGroupName can be specified.	The length should be less than 29. The string should consist of the following character set. A-Z,a-z,0-9,-,.,:,@,_,	-

KeyName	Type	Description	Range	Default Value
			A string beginning with '-' is not allowed.	
ExistingCopyGroup	File	Specify the existing copy group. When "ExistingOrCreateNewCopyGroup" is "Existing Copy Group", ExistingCopyGroup can be specified.	See the following File type property list	-
CopyPace	integer	Specify the copy speed. The larger value you specify the faster the copy speed will be. When "ReplicationType" is "Synchronous Remote Clone", CopyPace can be specified.	1 to 15 (in dex)	3
FenceLevelForSync	String	Specify the fence level. When "ReplicationType" is "Synchronous Remote Clone", FenceLevelForSync can be specified.	"NEVER" or "STATUS" or "DATA"	"DATA"
FenceLevelForAsync	String	Specify the fence level. When "ReplicationType" is "Asynchronous Remote Clone", FenceLevelForAsync can be specified.	"ASYNC"	"ASYNC"

KeyName	Type	Description	Range	Default Value
PrimaryJNLG	File	Specify the journal group of the primary volume. When "ReplicationType" is "Asynchronous Remote Clone" and "ExistingOrCreateNewCopyGroup" is "New Copy Group", PrimaryJNLG can be specified.	See the following File type property list	-
SecondaryJNLG	File	Specify the journal group of the secondary volume. When "ReplicationType" is "Asynchronous Remote Clone" and "ExistingOrCreateNewCopyGroup" is "New Copy Group", SecondaryJNLG can be specified.	See the following File type property list	-
UseTheNocopyOption	boolean	Specify whether to perform initial copy when creating a pair.	true or false	true

KeyName	Type	Description	Range	Default Value
AssignCTG	boolean	Specify whether to register the new pairs in a consistency group. When "ReplicationType" is "Synchronous Remote Clone" or "Global-active Device" and "ExistingOrCreateNewCopyGroup" is "New Copy Group", AssignCTG can be specified.	true or false	true
CTGIDSelection	String	Specify whether to select the consistency group ID automatically or manually. When "ReplicationType" is "Synchronous Remote Clone" or "Global-active Device" and "ExistingOrCreateNewCopyGroup" is "New Copy Group" and "AssignCTG" is true, or when "ReplicationType" is "Asynchronous Remote Clone" and "ExistingOrCreateNewCopyGroup" is "New Copy Group", CTGIDSelection can be specified.	"Auto Selection" or "Manual Selection"	"Auto Selection"
CTGID	String	Specify the consistency group ID by using a hexadecimal (base 16) number.	The range of selectable CTG ID is changed due to specified	

KeyName	Type	Description	Range	Default Value
		When "CTGIDSelection" is "Manual Selection", CTGID can be specified.	primary and secondary storage systems as follows: <ul style="list-style-type: none"> ▪ VSP G200 0 to F (in hex) ▪ VSP G400, G600, VSP F400, F600, VSP N400, N600 0 to 3F (in hex) ▪ VSP E1090, VSP E1090H, VSP E590, VSP E790, VSP E590H, VSP E790H, VSP G130, VSP G350, VSP G370, VSP G700, VSP F350, VSP F370, VSP F700, VSP G800, VSP F800, VSP N800 0 to 7F (in hex) 	

KeyName	Type	Description	Range	Default Value
			<ul style="list-style-type: none"> VSP E990, VSP G900, VSP F900, VSP G1000, VSP P G1500, VSP F1500 0 to FF (in hex) VSP 5100, 5500, 5100H, 5500H, VSP 5200, 5600, 5200H, 5600H 0 to 3FF (in hex) <p>When storage models are different between the primary and the secondary, the narrower range takes precedence.</p>	
MUNumberSelection	String	<p>Specify whether to select the MU (mirror unit) number automatically or manually.</p> <p>When "ReplicationType" is "Asynchronous Remote Clone" and "ExistingOrCreateNewCopyGroup" is "New Copy Group", MUNumberSelection can be specified.</p>	"Auto Selection" or "Manual Selection"	"Auto Selection"

KeyName	Type	Description	Range	Default Value
MUNumber	String	Specify the MU (mirror unit) number by using a number from 0 to 3. When "MUNumberSelection" is "Manual Selection", MUNumber can be specified.	0 to 3	0
PathGroupIDSelection	String	Specify whether to select the path group ID automatically or manually.	"Auto Selection" or "Manual Selection"	"Auto Selection"
PathGroupID	String	Specify the path group ID by using a hexadecimal (base 16) number in the range from 00 to FF. When "PathGroupIDSelection" is "Manual Selection", PathGroupID can be specified.	00 to FF (in hex)	00
ReductionForceCopy	boolean	Specify whether to forcibly create a pair for the volume for which the capacity saving function (deduplication and compression) is enabled.	true or false	false
DeltaResyncSuspend	boolean	Specify whether to use delta resync between the storage systems of the secondary sites.	true or false	false
1. When "NumberOfHosts" is "Multiple" 2. When "MultipleHostsPerStoragePort" is true				

KeyName	Type	Description	Range	Default Value
3. When "NumberOfHosts" is "Single"				

File type property list**Table 172 ConfigurationManagerConnection**

Data nesting information		Description	Range
value			
	productName	Product name of registering to Web Service Connection	"ConfigurationManager"
	name	Name	-
	ipAddress	IpAddress	-
	port	Port	-
	protocol	Protocol	-
	userID	UserID	-
	status	Status of the connection	-
	connectedTime	Connected time	-

Table 173 StorageSystem

Data nesting information		Description	Range
value			
	storageDeviceId	Storage Device ID	-
	model	Model	-
	serialNumber	Serial Number	-
	svplp	SVP IP Address	-

Table 174 ResourceGroup

Data nesting information		Description	Range
value			

Data nesting information		Description	Range
	resourceGroupId	Resource Group ID	-
	resourceGroupName	Resource Group Name	-
	virtualStorageId	Virtual Storage System ID	-

Table 175 Pool

Data nesting information		Description	Range
value			
	poolId	Pool ID	-
	poolName	Pool name	-
	poolType	Pool Type	-
	usedCapacityRate	Used capacity rate	-
	availableVolumeCapacity	Available Volume capacity	-
	totalPoolCapacity	Total Pool capacity	-
	numOfLdevs	Number of LDEVs	-

Table 176 VolumeSettings

Data nesting information		Description	Range
value ¹			
	volumeUsage	Volume Usage	A maximum of 64 characters can be entered. And the string should be consisted from only following character set. A-Z,a-z,0-9,~,!,@, #,\$,%,&,(,),_,+,-,=,{,},[,],',,`
	numberOfVolumes	Number of Volumes	1-500
	ldevIdStartsFrom	LDEV ID Starts from	0-FFFFFF
	volumeCapacityInMiB ²	Volume Capacity	-
	blockCapacity ³	Volume Capacity	-

Data nesting information		Description	Range
	volumeLabel	Volume Label	A maximum of 32 characters can be entered. And the string should be consisted from only following character set. A-Z,a-z,0-9,!,#,\$,%,&,'(,),+,-,;,=,@,[,],^,_,`,{,},~,/,\\
	lunStartsFrom	LUN Starts From	0-07FF
	virtualLdevIdStartsFrom	Virtual LDEV ID Starts From	0-FEFF
<ol style="list-style-type: none"> 1. Repeatable. Repeatable items must be repeated and must include all lower layer tags. 2. When "CapacityFormat" is "Byte", volumeCapacityInMiB can be specified. 3. When "CapacityFormat" is "Block", blockCapacity can be specified. 			

Table 177 VolumeFilter

Data nesting information		Description	Range
value ¹			
	field	Field	"LDEV ID (Dec)", "LDEV ID (Hex)", "Label", "Pool ID", "Port ID", "Host Group Name"
	operator	Operator	When you specify "LDEV ID (Dec)" or "LDEV ID (Hex)" or "Pool ID", the following operators can be specified: "=", "<", ">", "<=", ">=", "!=". When you specify "Label" or "Port ID" or "Host Group Name", the following operators can be specified: "=", "!=", "startsWith", "endsWith".
	value	Value	-
<ol style="list-style-type: none"> 1. Repeatable. When you repeat a repeatable item, you must include all lower layer tags in each repeated item. 			

Table 178 Volumes

Data nesting information		Description	Range
value ¹			
	ldevId	LDEV ID	-
	virtualLdevId	Virtual LDEV ID	-

Data nesting information		Description	Range
	label	Label	-
	resourceGroupId	Resource group ID	-
	poolId	Pool ID	-
	byteFormatCapacity	Capacity	-
	blockCapacity	Block capacity	-
	lun	LUN ID	-
	copyPairAttributes	Copy pair attributes	
1. Repeatable. When you repeat a repeatable item, you must include all lower layer tags in each repeated item.			

Table 179 ResourceCriteria

Data nesting information				Description	Range
value ¹					
	volumeUsage ²			Volume Usage	-
	storagePortCriteria			Storage Port Criteria	-
		expressions ¹		Condition	-
			name	Attribute	"Name"
			op	Operator Type	"Equals", "Not Equals", "Starts With", "Ends With"
			value	Value	-
		join		Join condition of the Expressions	"All", "Any"
1. Repeatable. Repeatable items must be repeated and must include all lower layer tags. 2. Select from volume usage specified in "Volume Settings".					

Table 180 HostMode

Data nesting information		Description	Range
value			
	hostMode ¹	Host Mode	"HP-UX", "SOLARIS", "AIX", "WIN", "LINUX/IRIX", "TRU64", "OVMS", "NETWARE", "VMWARE", "VMWARE_EX", "WIN_EX"
	hostModeOptions ²	Host Mode Options	-
<ol style="list-style-type: none"> 1. See "Values that can be specified in the hostmode parameter" in the <i>Hitachi Command Suite CLI Reference Guide</i>. 2. See "Values that can be specified in the hostmodeoptions parameter" in the <i>Hitachi Command Suite CLI Reference Guide</i>. 			

Table 181 HostSettingsForSingleHost

Data nesting information			Description	Range
value				
	hostName		Host name	A maximum of 64 characters can be entered.
	wwnSettings ^{1, 2}			-
		wwn	WWN	16 characters in hexadecimal.
		wwnNickname	WWN nickname	A maximum of 64 characters can be entered. The string must consist of only the following characters: A-Z,a-z,0-9,-,.,:,@,_ The string cannot start with a hyphen (-).
		enableALUA	Enable Asymmetric Logical Unit Access (ALUA)	true or false
		enableHMONonPreferred	Enable HMO non preferred	true or false
	iScsiSettings ^{1, 3}		iSCSI settings	-

Data nesting information			Description	Range
		iScsiName	iSCSI name	Specify in iqn format or eui format. -iqn format: Specify 5-223 characters by using the following characters: a-z,0-9,.,-,: - eui format: Specify 20 characters in hexadecimal.
		iScsiNickname	iSCSI nickname	A maximum of 32 characters can be entered. The string must consist of only the following characters: A-Z,a-z,0-9,-,.,@,_ The string cannot start with a hyphen (-).
<ol style="list-style-type: none"> 1. Repeatable. When you repeat a repeatable item, you must include all lower layer tags in each repeated item.. 2. When "PortType" is "Fibre", wwnSettings can be specified. 3. When "PortType" is "iSCSI", iScsiSettings can be specified.. 				

Table 182 HostSettingsForMultiHost

Data nesting information			Description	Range
value				
	hostName		Host name	A maximum of 64 characters can be entered.
	wwnSettings ^{1, 2}			-
		wwn	WWN	16 characters in hexadecimal.
		wwnNickname	WWN nickname	A maximum of 64 characters can be entered. The string must consist of only the following characters: A-Z,a-z,0-9,-,.,@,_ The string cannot start with a hyphen (-).

Data nesting information			Description	Range
		enableALUA	Enable Asymmetric Logical Unit Access (ALUA)	true or false
		enableHMONonPreferred	Enable HMO non preferred	true or false
	iScsiSettings ^{1, 3}		iSCSI settings	-
		iScsiName	iSCSI name	Specify in iqn format or eui format. -iqn format: Specify 5-223 characters by using the following characters: a-z,0-9,.,-,: - eui format: Specify 20 characters in hexadecimal.
		iScsiNickname	iSCSI nickname	A maximum of 32 characters can be entered. The string must consist of only the following characters: A-Z,a-z,0-9,-,.,@,_ The string cannot start with a hyphen (-).
<ol style="list-style-type: none"> 1. Repeatable. When you repeat a repeatable item, you must include all lower layer tags in each repeated item.. 2. When "PortType" is "Fibre", wwnSettings can be specified. 3. When "PortType" is "iSCSI", iScsiSettings can be specified.. 				

Table 183 SecondaryConfigurationManagerConnection

Data nesting information		Description	Range
value			
	productName	Product name of registering to Web Service Connection	"ConfigurationManager"
	name	Name	-
	ipAddress	IpAddress	-
	port	Port	-

Data nesting information		Description	Range
	protocol	Protocol	-
	userID	UserID	-
	status	Status of the connection	-

Table 184 SecondaryStorageSystem

Data nesting information		Description	Range
value			
	storageDeviceId	Storage Device ID	-
	model	Model	-
	serialNumber	Serial Number	-
	svplp	SVP IP Address	-

Table 185 SecondaryResourceGroup

Data nesting information		Description	Range
value			
	resourceGroupId	Resource Group ID	-
	resourceGroupName	Resource Group Name	-
	virtualStorageId	Virtual Storage System ID	-

Table 186 SecondaryPool

Data nesting information		Description	Range
value			
	poolId	Pool ID	-
	poolName	Pool name	-
	poolType	Pool Type	-
	usedCapacityRate	Used capacity rate	-
	availableVolumeCapacity	Available Volume capacity	-

Data nesting information		Description	Range
	totalPoolCapacity	Total Pool capacity	-
	numOfLdevs	Number of LDEVs	-

Table 187 SecondaryVolumeSettings

Data nesting information		Description	Range
value ¹			
	volumeUsage ²	Volume Usage	A maximum of 64 characters can be entered. And the string should be consisted from only following character set. A-Z,a-z,0-9,~,!,@,#,\$,%,^,&,(,),_,+,-,=,{,},[,],',,`
	ldevIdStartsFrom	LDEV ID Starts from	0-FFFFFF
	volumeLabel	Volume Label	A maximum of 32 characters can be entered. And the string should be consisted from only following character set. A-Z,a-z,0-9,!,#,\$,%,&',(,),+,-,:;=,@,[,],^,_,`,{,},~,/,\\
	lunStartsFrom	LUN Starts From	0-07FF
	virtualLdevIdStartsFrom	Virtual LDEV ID Starts From	0-FEFF
<p>1. Repeating. Repeating items must be repeated and must include all lower layer tags.</p> <p>2. Select from volume usages specified in Volume Settings".</p>			

Table 188 SecondaryVolumeSettingsForExistingPVol

Data nesting information		Description	Range
value ¹			
	PvolLdevId	Primary volume LDEV ID	
	ldevIdStartsFrom	LDEV ID starts from	0-FFFFFF

Data nesting information		Description	Range
	volumeLabel	Volume label	A maximum of 32 characters can be entered. The string must consist of the following characters A-Z,a-z,0-9,!,\$,%,&',(,),+,-,:;=@, [], ^, _ , { }, ~ , / , \
	lunStartsFrom	LUN starts from	0-07FF
1. Repeatable. When you repeat a repeatable item, you must include all lower layer tags in each repeated item.			

Table 189 SecondaryVolumeFilter

Data nesting information		Description	Range
value ¹			
	field	Field	"LDEV ID (Dec)", "LDEV ID (Hex)", "Label", "Pool ID", "Port ID", "Host Group Name"
	operator	Operator	When you specify "LDEV ID (Dec)" or "LDEV ID (Hex)" or "Pool ID", the following operators can be specified: "=", "<", ">", "<=", ">=", "!=". When you specify "Label" or "Port ID" or "Host Group Name", the following operators can be specified: "=", "!=", "startsWith", "endsWith".
	value	Value	-
1. Repeatable. When you repeat a repeatable item, you must include all lower layer tags in each repeated item.			

Table 190 SecondaryVolumes

Data nesting information		Description	Range
value ¹			
	ldevId	LDEV ID	-
	virtualLdevId	Virtual LDEV ID	-
	label	Label	-
	resourceGroupId	Resource group ID	-
	poolId	Pool ID	-

Data nesting information		Description	Range
	byteFormatCapacity	Capacity	-
	blockCapacity	Block capacity	-
	lun	LUN ID	-
	copyPairAttributes	Copy pair attributes	
1. Repeatable. When you repeat a repeatable item, you must include all lower layer tags in each repeated item.			

Table 191 SecondaryResourceCriteria

Data nesting information				Description	Range
value ¹					
	volumeUsage ²			Volume Usage	-
	storagePortCriteria			Storage Port Criteria	-
		expressions ¹		Condition	-
			name	Attribute	"Name"
			op	Operator Type	"Equals", "Not Equals", "Starts With", "Ends With"
			value	Value	-
		join		Join condition of the Expressions	"All", "Any"
1. Repeatable. Repeatable items must be repeated and must include all lower layer tags. 2. Select from volume usage specified in "Volume Settings".					

Table 192 SecondaryResourceCriteriaForExistingPVol

Data nesting information			Description	Range
value ¹				
	PvolLdevId		Primary volume LDEV ID	-
	storagePortCriteria		Storage port criteria	-

Data nesting information				Description	Range
		expressions ¹		Condition	-
			name	Attribute	"Name"
			op	Operator type	"Equals", "Not Equals", "Starts With", "Ends With"
			value	Value	-
		join		Join condition of the expressions	"All", "Any"
<ol style="list-style-type: none"> 1. Repeatable. When you repeat a repeatable item, you must include all lower layer tags in each repeated item. 					

Table 193 SecondaryHostMode

Data nesting information		Description	Range
value			
	hostMode ¹	Host Mode	"HP-UX", "SOLARIS", "AIX", "WIN", "LINUX/IRIX", "TRU64", "OVMS", "NETWARE", "VMWARE", "VMWARE_EX", "WIN_EX"
	hostModeOptions ²	Host Mode Options	-
<ol style="list-style-type: none"> 1. See "Values that can be specified in the hostmode parameter" in the <i>Hitachi Command Suite CLI Reference Guide</i>. 2. See "Values that can be specified in the hostmodeoptions parameter" in the <i>Hitachi Command Suite CLI Reference Guide</i>. 			

Table 194 SecondaryHostSettingsForSingleHost

Data nesting information			Description	Range
value				
	hostName		Host name	A maximum of 64 characters can be entered.
	wwnSettings ^{1, 2}			-
		wwn	WWN	16 characters in hexadecimal.

Data nesting information			Description	Range
		wwnNickname	WWN nickname	A maximum of 64 characters can be entered. The string must consist of only the following characters: A-Z,a-z,0-9,-,.,,.,@,_, The string cannot start with a hyphen (-).
		enableALUA	Enable Asymmetric Logical Unit Access (ALUA)	true or false
		enableHMONonPreferred	Enable HMO non preferred	true or false
	iScsiSettings ^{1, 3}		iSCSI settings	-
		iScsiName	iSCSI name	Specify in iqn format or eui format. -iqn format: Specify 5-223 characters by using the following characters: a-z,0-9,.,,.,: - eui format: Specify 20 characters in hexadecimal.
		iScsiNickname	iSCSI nickname	A maximum of 32 characters can be entered. The string must consist of only the following characters: A-Z,a-z,0-9,-,.,,.,@,_, The string cannot start with a hyphen (-).
<ol style="list-style-type: none"> 1. Repeatable. When you repeat a repeatable item, you must include all lower layer tags in each repeated item.. 2. When "PortType" is "Fibre", wwnSettings can be specified. 3. When "PortType" is "iSCSI", iScsiSettings can be specified.. 				

Table 195 SecondaryHostSettingsForMultiHost

Data nesting information			Description	Range
value				
	hostName		Host name	A maximum of 64 characters can be entered.
	wwnSettings ^{1, 2}			-
		wwn	WWN	16 characters in hexadecimal.
		wwnNickname	WWN nickname	A maximum of 64 characters can be entered. The string must consist of only the following characters: A-Z,a-z,0-9,-,.,:,@,_ The string cannot start with a hyphen (-).
		enableALUA	Enable Asymmetric Logical Unit Access (ALUA)	true or false
		enableHMONonPreferred	Enable HMO non preferred	true or false
	iScsiSettings ^{1, 3}		iSCSI settings	-
		iScsiName	iSCSI name	Specify in iqn format or eui format. -iqn format: Specify 5-223 characters by using the following characters: a-z,0-9,-,.,: - eui format: Specify 20 characters in hexadecimal.
		iScsiNickname	iSCSI nickname	A maximum of 32 characters can be entered. The string must consist of only the following characters: A-Z,a-z,0-9,-,.,:,@,_ The string cannot start with a hyphen (-).

Data nesting information	Description	Range
<ol style="list-style-type: none"> 1. Repeatable. When you repeat a repeatable item, you must include all lower layer tags in each repeated item.. 2. When "PortType" is "Fibre", wwnSettings can be specified. 3. When "PortType" is "iSCSI", iScsiSettings can be specified.. 		

Table 196 ExistingCopyGroup

Data nesting information		Description	Range
value			
	copyGroupName	Copy Group Name	-
	muNumber	MU Number	-
	localDeviceGroupName	Local Device Group Name	-
	remoteDeviceGroupName	Remote Device Group Name	-

Table 197 PrimaryJNLG

Data nesting information		Description	Range
value			
	journalId	Journal ID	-
	journalStatus	Status	-
	byteFormatCapacity	Capacity	-

Table 198 SecondaryJNLG

Data nesting information		Description	Range
value			
	journalId	Journal ID	-
	journalStatus	Status	-
	byteFormatCapacity	Capacity	-

Script specifications

Table 199 PrimaryNamingScriptZone

Script specifications	Description
script	Function that is written in the syntax of ECMAScript 5. The following conditions of arguments and return must be satisfied.
arguments	<p>arguments[0]: The object with the following properties is passed as an argument:</p> <ul style="list-style-type: none"> ▪ hostname: Host name ▪ hostPortWorldWideName: WWN of HBA. Separator notation is based on BNA. ▪ storagePortWorldWideName: WWN of CHA. Separator notation is based on BNA. ▪ storageSystemFamily: Display model name of the physical storage system. ▪ storageSystemName: Name of physical storage system on Configuration Manager. ▪ storageSystemSerialNumber: Serial number of physical storage system. ▪ storagePortName: Display port name of the storage system. ▪ virtualStorageArrayFamily: Display model name of virtual storage (if non-virtual, "-") . ▪ virtualStorageSystemName: Name of virtual storage on Configuration Manager (if non-virtual, "-") . ▪ virtualSerialNumber: Serial number of virtual storage (if non-virtual, "-") . ▪ serviceProperties: List of the service properties passed to the plug-in.
return	<p>Script must return the string that satisfies the following conditions:</p> <ol style="list-style-type: none"> 1. Available characters: Only alphanumeric characters and “_” 2. The first character is alphabetic 3. Zone is up to 60 characters, Zone Alias is up to 64 characters 4. About Zone, the string starting from "LSAN_", "TI_", "QOSHn+_ ", "QOSMn+_ ", "QOSLn_" is not allowed (case ignored. "n" is number.)

Allocate Volumes with 2DC Remote Replication service (submit)

KeyName	Type	Description	Range	Default Value
ConfigurationManagerConnection	File	Specify the Configuration Manager Connection for P-Vols.	See the following File type property list	-
StorageSystem	File	Specify the Storage System for P-Vols.	See the following File type property list	-
ExistingOrCreateNewVolume	String	Specify whether to use existing volumes or create new ones.	"NewVolumes" or "Existing Volumes"	NewVolumes
ResourceGroupSelection	string	Specify whether to select resource group at volume allocation. If you select 'Meta resource', then the meta resource group will be selected.	"Meta resource" or "Manual"	Meta resource
ResourceGroup	File	Specify the Resource Group for P-Vols.	See the following File type property list	-
PoolSelection	string	Specify whether to select pool at volume allocation. If you select 'Automatic', then a pool will be selected automatically.	"Automatic" or "Manual"	Automatic
Pool	File	Specify the pool for P-Vols.	See the following File type property list	-

KeyName	Type	Description	Range	Default Value
CapacityFormat	String	Specify the volume capacity format as Byte or Block.	"Byte" or "Block"	Byte
VolumeSettings	File	Specify the parameters required to create new volumes for P-Vols.	See the following File type property list	-
VolumeFilter	file	Specify conditions for filtering the candidate volumes. Not all candidates are displayed when there are many candidate volumes. Specify the conditions to narrow down the volume list.	See the following File type property list	-
VolumeFilterJoinType	string	Specify the source volume filter join type.	"and" or "or"	and
RowsPage	integer	Specify the rows per page to display in the volumes.	100, 500, or 1000 (in dex)	1000
CurrentPage	integer	Specify the number of pages to display in the volumes.	1-integer maximum value	1
Volumes	file	Specify the volume to be used as the Primary Volume.	See the following File type property list	-
ResourceCriteria	File	Specify the resource criteria.	See the following File type property list	-
PortType	String	Specify the port type as Fibre or iSCSI.	"Fibre" or "iSCSI"	"Fibre"

KeyName	Type	Description	Range	Default Value
HostMode	file	Specify the parameters for creating a new host group.	See the following File type property list	{"hostMode": "WIN_EX", "hostModeOption": []}
NumberOfHosts	string	Select the number of hosts to allocate per volume.	"Single" or "Multiple"	Single
MultipleHostsPerStoragePort ¹	boolean	Select to share storage ports with multiple hosts.	true or false	false
MultipleHostsPerHostGroup ²	boolean	Select to share host groups with multiple hosts.	true or false	false
HostSettingsForSingleHost ³	file	Specify information about the hosts where the volumes will be allocated.	See the following File type property list	-
HostSettingsForMultiHost ¹	file	Specify information about the hosts where the volumes will be allocated.	See the following File type property list	-
PrimaryFabricSettingEnabled	boolean	Specifying true enables fabric information collection functionality.	true or false	false
PrimaryZoneConfigurationNameToUpdate	String	To add a zone to a Zone Configuration other than the active configuration, specify the name of the Zone Configuration in which to add the zone.	-	-

KeyName	Type	Description	Range	Default Value
PrimaryNamingScriptZone	File	Specify the naming convention script that determines the Zone name for the path.	See the following script specifications	-
PrimaryNamingScriptHostZoneAlias	File	Specify the naming convention script that determines the Zone Alias name for the host port.	See the following script specifications	-
PrimaryNamingScriptStorageZoneAlias	File	Specify the zone information.	See the following script specifications	-
SecondaryConfigurationManagerConnection	File	Specify the Configuration Manager Connection for S-Vols.	See the following File type property list	-
SecondaryStorageSystem	File	Specify the Storage System for S-Vols.	See the following File type property list	-
SecondaryResourceGroupSelection	string	Specify whether to select resource group at volume allocation. If you select 'Meta resource', then the meta resource group will be selected.	"Meta Resource" or "Manual"	Meta Resource
SecondaryResourceGroup	File	Specify the Resource Group for S-Vols.	See the following File type property list	-

KeyName	Type	Description	Range	Default Value
SecondaryPoolSelection	string	Specify whether to select pool at volume allocation. If you select 'Automatic', then a pool will be selected automatically.	"Automatic" or "Manual"	Automatic
SecondaryPool	File	Specify the pool for S-Vols.	See the following File type property list	-
SecondaryVolumeSettings	File	Specify the parameters required to create new volumes for S-Vols.	See the following File type property list	-
SecondaryVolumeForExistingPVol	file	Specify the parameters required to create new volumes.	See the following File type property list	-
SecondaryVolumeFilter	file	Specify conditions for filtering the candidate volumes. Not all candidates are displayed when there are many candidate volumes. Specify the conditions to narrow down the volume list.	See the following File type property list	-
SecondaryVolumeFilterJoinType	string	Specify the source volume filter join type.	"and" or "or"	and
SecondaryRowsPage	integer	Specify the rows per page to display in the volumes.	100, 500 or 1000 (in dex)	1000
SecondaryCurrentPage	integer	Specify the number of pages to display in the volumes.	1-integer maximum value	1

KeyName	Type	Description	Range	Default Value
SecondaryVolumes	file	Specify the volume to be used as the Secondary Volume.	See the following File type property list	-
SecondaryResourceCriteria	File	Specify the resource criteria.	See the following File type property list	-
SecondaryResourceCriteriaForExistingPVol	File	Specify the resource criteria.	See the following File type property list	-
SecondaryPortType	String	Specify the port type as Fibre or iSCSI.	"Fibre" or "iSCSI"	"Fibre"
SecondaryHostMode	file	Specify the parameters to create a new host group.	See the following File type property list	{"hostMode": "WIN_EX", "hostModeOption": []}
SecondaryNumberOfHosts	string	Select the number of hosts to allocate per volume.	"Single" or "Multiple"	single
SecondaryMultipleHostsPerStoragePort ¹	boolean	Select to share storage ports with multiple hosts.	true or false	false
SecondaryMultipleHostsPerHostGroup ²	boolean	Select to share host groups with multiple hosts.	true or false	false
SecondaryHostSettingForSingleHost ³	file	Specify information about the hosts where the volumes will be allocated.	See the following File type property list	-
SecondaryHostSettingForMultiHost ¹	file	Specify information about the hosts where the volumes will be allocated.	See the following File type property list	-

KeyName	Type	Description	Range	Default Value
SecondaryFabricSettingEnabled	boolean	Specifying true enables fabric information collection functionality.	true or false	false
SecondaryZoneConfigurationNameToUpdate	String	To add a zone to a Zone Configuration other than the active configuration, specify the name of the Zone Configuration in which to add the zone.	-	-
SecondaryNamingScriptZone	File	Specify the naming convention script that determines the Zone name for the path.	See the following script specifications	-
SecondaryNamingScriptHostZoneAlias	File	Specify the naming convention script that determines the Zone Alias name for the host port.	See the following script specifications	-
SecondaryNamingScriptStorageZoneAlias	File	Specify the zone information.	See the following script specifications	-
ReplicationType	String	Specify the pair type.	"Synchronous Remote Clone" or "Asynchronous Remote Clone"	"Synchronous Remote Clone"
ExistingOrCreateNewCopyGroup	String	Specify whether to use an existing copy group or create a new one.	"New Copy Group" or "Existing Copy Group"	"New Copy Group"
CopyGroupName	String	Specify the name of the new copy group to create.	The length should be less than 29.	-

KeyName	Type	Description	Range	Default Value
		When "ExistingOrCreateNewCopyGroup" is "New Copy Group", CopyGroupName can be specified.	The string should consist of the following character set. A-Z,a-z,0-9,-,.,:,@,_ A string beginning with '-' is not allowed.	
ExistingCopyGroup	File	Specify the existing copy group. When "ExistingOrCreateNewCopyGroup" is "Existing Copy Group", ExistingCopyGroup can be specified.	See the following File type property list	-
CopyPace	integer	Specify the copy speed. The larger value you specify the faster the copy speed will be. When "ReplicationType" is "Synchronous Remote Clone", CopyPace can be specified.	1 to 15 (in dex)	3
FenceLevelForSync	String	Specify the fence level. When "ReplicationType" is "Synchronous Remote Clone", FenceLevelForSync can be specified.	"NEVER" or "STATUS" or "DATA"	"DATA"

KeyName	Type	Description	Range	Default Value
FenceLevelForAsync	String	Specify the fence level. When "ReplicationType" is "Asynchronous Remote Clone", FenceLevelForAsync can be specified.	"ASYNC"	"ASYNC"
PrimaryJNLG	File	Specify the journal group of the primary volume. When "ReplicationType" is "Asynchronous Remote Clone" and "ExistingOrCreateNewCopyGroup" is "New Copy Group", PrimaryJNLG can be specified.	See the following File type property list	-
SecondaryJNLG	File	Specify the journal group of the secondary volume. When "ReplicationType" is "Asynchronous Remote Clone" and "ExistingOrCreateNewCopyGroup" is "New Copy Group", SecondaryJNLG can be specified.	See the following File type property list	-
UseTheNocopyOption	boolean	Specify whether to perform initial copy when creating a pair.	true or false	true

KeyName	Type	Description	Range	Default Value
AssignCTG	boolean	Specify whether to register the new pairs in a consistency group. When "ReplicationType" is "Synchronous Remote Clone" or "Global-active Device" and "ExistingOrCreateNewCopyGroup" is "New Copy Group", AssignCTG can be specified.	true or false	true
CTGIDSelection	String	Specify whether to select the consistency group ID automatically or manually. When "ReplicationType" is "Synchronous Remote Clone" or "Global-active Device" and "ExistingOrCreateNewCopyGroup" is "New Copy Group" and "AssignCTG" is true, or when "ReplicationType" is "Asynchronous Remote Clone" and "ExistingOrCreateNewCopyGroup" is "New Copy Group", CTGIDSelection can be specified.	"Auto Selection" or "Manual Selection"	"Auto Selection"
CTGID	String	Specify the consistency group ID by using a hexadecimal (base 16) number.	The range of selectable CTG ID is changed due to specified	

KeyName	Type	Description	Range	Default Value
		When "CTGIDSelection" is "Manual Selection", CTGID can be specified.	primary and secondary storage systems as follows: <ul style="list-style-type: none"> ▪ VSP G200 0 to F (in hex) ▪ VSP G400, G600, VSP F400, F600, VSP N400, N600 0 to 3F (in hex) ▪ VSP E1090, VSP E1090H, VSP E590, VSP E790, VSP E590H, VSP E790H, VSP G130, VSP G350, VSP G370, VSP G700, VSP F350, VSP F370, VSP F700, VSP G800, VSP F800, VSP N800 0 to 7F (in hex) 	

KeyName	Type	Description	Range	Default Value
			<ul style="list-style-type: none"> VSP E990, VSP G900, VSP F900, VSP G1000, VSP P G1500, VSP F1500 0 to FF (in hex) VSP 5100, 5500, 5100H, 5500H, VSP 5200, 5600, 5200H, 5600H 0 to 3FF (in hex) <p>When storage models are different between the primary and the secondary, the narrower range takes precedence.</p>	
MUNumberSelection	String	<p>Specify whether to select the MU (mirror unit) number automatically or manually.</p> <p>When "ReplicationType" is "Asynchronous Remote Clone" and "ExistingOrCreateNewCopyGroup" is "New Copy Group", MUNumberSelection can be specified.</p>	"Auto Selection" or "Manual Selection"	"Auto Selection"

KeyName	Type	Description	Range	Default Value
MUNumber	String	Specify the MU (mirror unit) number by using a number from 0 to 3. When "MUNumberSelection" is "Manual Selection", MUNumber can be specified.	0 to 3	0
PathGroupIDSelection	String	Specify whether to select the path group ID automatically or manually.	"Auto Selection" or "Manual Selection"	"Auto Selection"
PathGroupID	String	Specify the path group ID by using a hexadecimal (base 16) number in the range from 00 to FF. When "PathGroupIDSelection" is "Manual Selection", PathGroupID can be specified.	00 to FF (in hex)	00
ReductionForceCopy	boolean	Specify whether to forcibly create a pair for the volume for which the capacity saving function (deduplication and compression) is enabled.	true or false	false
DeltaResyncSuspend	boolean	Specify whether to use delta resync between the storage systems of the secondary sites.	true or false	false
1. When "NumberOfHosts" is "Multiple" 2. When "MultipleHostsPerStoragePort" is true				

KeyName	Type	Description	Range	Default Value
3. When "NumberOfHosts" is "Single"				

File type property list**Table 200 ConfigurationManagerConnection**

Data nesting information		Description	Range
value			
	productName	Product name of registering to Web Service Connection	"ConfigurationManager"
	name	Name	-
	ipAddress	IpAddress	-
	port	Port	-
	protocol	Protocol	-
	userID	UserID	-
	status	Status of the connection	-
	connectedTime	Connected time	-

Table 201 StorageSystem

Data nesting information		Description	Range
value			
	storageDeviceId	Storage Device ID	-
	model	Model	-
	serialNumber	Serial Number	-
	svplp	SVP IP Address	-

Table 202 ResourceGroup

Data nesting information		Description	Range
value			

Data nesting information		Description	Range
	resourceGroupId	Resource Group ID	-
	resourceGroupName	Resource Group Name	-
	virtualStorageId	Virtual Storage System ID	-

Table 203 Pool

Data nesting information		Description	Range
value			
	poolId	Pool ID	-
	poolName	Pool name	-
	poolType	Pool Type	-
	usedCapacityRate	Used capacity rate	-
	availableVolumeCapacity	Available Volume capacity	-
	totalPoolCapacity	Total Pool capacity	-
	numOfLdevs	Number of LDEVs	-

Table 204 VolumeSettings

Data nesting information		Description	Range
value ¹			
	volumeUsage	Volume Usage	A maximum of 64 characters can be entered. And the string should be consisted from only following character set. A-Z,a-z,0-9,~,!,@,#,\$,%,^,&,(,),_,+,-,{,},[,],',,`
	numberOfVolumes	Number of Volumes	1-500
	ldevIdStartsFrom	LDEV ID Starts from	0-FFFFFF
	volumeCapacityInMiB ²	Volume Capacity	-
	blockCapacity ³	Volume Capacity	-

Data nesting information		Description	Range
	volumeLabel	Volume Label	A maximum of 32 characters can be entered. And the string should be consisted from only following character set. A-Z,a-z,0-9,!,#,\$,%,&,'(,),+,-,;,=,@,[,],^,_,`,{,},~,/,\\
	lunStartsFrom	LUN Starts From	0-07FF
	virtualLdevIdStartsFrom	Virtual LDEV ID Starts From	0-FEFF
<ol style="list-style-type: none"> 1. Repeatable. Repeatable items must be repeated and must include all lower layer tags. 2. When "CapacityFormat" is "Byte", volumeCapacityInMiB can be specified. 3. When "CapacityFormat" is "Block", blockCapacity can be specified. 			

Table 205 VolumeFilter

Data nesting information		Description	Range
value ¹			
	field	Field	"LDEV ID (Dec)", "LDEV ID (Hex)", "Label", "Pool ID", "Port ID", "Host Group Name"
	operator	Operator	When you specify "LDEV ID (Dec)" or "LDEV ID (Hex)" or "Pool ID", the following operators can be specified: "=", "<", ">", "<=", ">=", "!=". When you specify "Label" or "Port ID" or "Host Group Name", the following operators can be specified: "=", "!=", "startsWith", "endsWith".
	value	Value	-
<ol style="list-style-type: none"> 1. Repeatable. When you repeat a repeatable item, you must include all lower layer tags in each repeated item. 			

Table 206 Volumes

Data nesting information		Description	Range
value ¹			
	ldevId	LDEV ID	-
	virtualLdevId	Virtual LDEV ID	-

Data nesting information		Description	Range
	label	Label	-
	resourceGroupId	Resource group ID	-
	poolId	Pool ID	-
	byteFormatCapacity	Capacity	-
	blockCapacity	Block capacity	-
	lun	LUN ID	-
	copyPairAttributes	Copy pair attributes	
1. Repeatable. When you repeat a repeatable item, you must include all lower layer tags in each repeated item.			

Table 207 ResourceCriteria

Data nesting information				Description	Range
value ¹					
	volumeUsage ²			Volume Usage	-
	storagePortCriteria			Storage Port Criteria	-
		expressions ¹		Condition	-
			name	Attribute	"Name"
			op	Operator Type	"Equals", "Not Equals", "Starts With", "Ends With"
			value	Value	-
		join		Join condition of the Expressions	"All", "Any"
1. Repeatable. Repeatable items must be repeated and must include all lower layer tags. 2. Select from volume usage specified in "Volume Settings".					

Table 208 HostMode

Data nesting information		Description	Range
value			
	hostMode ¹	Host Mode	"HP-UX", "SOLARIS", "AIX", "WIN", "LINUX/IRIX", "TRU64", "OVMS", "NETWARE", "VMWARE", "VMWARE_EX", "WIN_EX"
	hostModeOptions ²	Host Mode Options	-
<p>1. See "Values that can be specified in the hostmode parameter" in the <i>Hitachi Command Suite CLI Reference Guide</i>.</p> <p>2. See "Values that can be specified in the hostmodeoptions parameter" in the <i>Hitachi Command Suite CLI Reference Guide</i>.</p>			

Table 209 HostSettingsForSingleHost

Data nesting information			Description	Range
value				
	hostName		Host name	A maximum of 64 characters can be entered.
	wwnSettings ^{1, 2}			-
		wwn	WWN	16 characters in hexadecimal.
		wwnNickname	WWN nickname	A maximum of 64 characters can be entered. The string must consist of only the following characters: A-Z,a-z,0-9,-,.,:,@,_ The string cannot start with a hyphen (-).
		enableALUA	Enable Asymmetric Logical Unit Access (ALUA)	true or false
		enableHMONonPreferred	Enable HMO non preferred	true or false
	iScsiSettings ^{1, 3}		iSCSI settings	-

Data nesting information			Description	Range
		iScsiName	iSCSI name	Specify in iqn format or eui format. -iqn format: Specify 5-223 characters by using the following characters: a-z,0-9,.,-,: - eui format: Specify 20 characters in hexadecimal.
		iScsiNickname	iSCSI nickname	A maximum of 32 characters can be entered. The string must consist of only the following characters: A-Z,a-z,0-9,-,.,@,_ The string cannot start with a hyphen (-).
<ol style="list-style-type: none"> 1. Repeatable. When you repeat a repeatable item, you must include all lower layer tags in each repeated item.. 2. When "PortType" is "Fibre", wwnSettings can be specified. 3. When "PortType" is "iSCSI", iScsiSettings can be specified.. 				

Table 210 HostSettingsForMultiHost

Data nesting information			Description	Range
value				
	hostName		Host name	A maximum of 64 characters can be entered.
	wwnSettings ^{1, 2}			-
		wwn	WWN	16 characters in hexadecimal.
		wwnNickname	WWN nickname	A maximum of 64 characters can be entered. The string must consist of only the following characters: A-Z,a-z,0-9,-,.,@,_ The string cannot start with a hyphen (-).

Data nesting information			Description	Range
		enableALUA	Enable Asymmetric Logical Unit Access (ALUA)	true or false
		enableHMONonPreferred	Enable HMO non preferred	true or false
	iScsiSettings ^{1, 3}		iSCSI settings	-
		iScsiName	iSCSI name	Specify in iqn format or eui format. -iqn format: Specify 5-223 characters by using the following characters: a-z,0-9,.,-,: - eui format: Specify 20 characters in hexadecimal.
		iScsiNickname	iSCSI nickname	A maximum of 32 characters can be entered. The string must consist of only the following characters: A-Z,a-z,0-9,-,.,@,_ The string cannot start with a hyphen (-).
<ol style="list-style-type: none"> 1. Repeatable. When you repeat a repeatable item, you must include all lower layer tags in each repeated item.. 2. When "PortType" is "Fibre", wwnSettings can be specified. 3. When "PortType" is "iSCSI", iScsiSettings can be specified.. 				

Table 211 SecondaryConfigurationManagerConnection

Data nesting information		Description	Range
value			
	productName	Product name of registering to Web Service Connection	"ConfigurationManager"
	name	Name	-
	ipAddress	IpAddress	-
	port	Port	-

Data nesting information		Description	Range
	protocol	Protocol	-
	userID	UserID	-
	status	Status of the connection	-

Table 212 SecondaryStorageSystem

Data nesting information		Description	Range
value			
	storageDeviceId	Storage Device ID	-
	model	Model	-
	serialNumber	Serial Number	-
	svplp	SVP IP Address	-

Table 213 SecondaryResourceGroup

Data nesting information		Description	Range
value			
	resourceGroupId	Resource Group ID	-
	resourceGroupName	Resource Group Name	-
	virtualStorageId	Virtual Storage System ID	-

Table 214 SecondaryPool

Data nesting information		Description	Range
value			
	poolId	Pool ID	-
	poolName	Pool name	-
	poolType	Pool Type	-
	usedCapacityRate	Used capacity rate	-
	availableVolumeCapacity	Available Volume capacity	-

Data nesting information		Description	Range
	totalPoolCapacity	Total Pool capacity	-
	numOfLdevs	Number of LDEVs	-

Table 215 SecondaryVolumeSettings

Data nesting information		Description	Range
value ¹			
	volumeUsage ²	Volume Usage	A maximum of 64 characters can be entered. And the string should be consisted from only following character set. A-Z,a-z,0-9,~,!,@,#,\$,%,^,&,(,),_,+,-,=,{,},[,],',,`
	ldevIdStartsFrom	LDEV ID Starts from	0-FFFFFF
	volumeLabel	Volume Label	A maximum of 32 characters can be entered. And the string should be consisted from only following character set. A-Z,a-z,0-9,!,#,\$,%,&,'(,),+,-,:;=,@,[,],^,_,{,},~,/,\\
	lunStartsFrom	LUN Starts From	0-07FF
	virtualLdevIdStartsFrom	Virtual LDEV ID Starts From	0-FEFF
<p>1. Repeating. Repeating items must be repeated and must include all lower layer tags.</p> <p>2. Select from volume usages specified in Volume Settings".</p>			

Table 216 SecondaryVolumeSettingsForExistingPVol

Data nesting information		Description	Range
value ¹			
	PvolLdevId	Primary volume LDEV ID	
	ldevIdStartsFrom	LDEV ID starts from	0-FFFFFF

Data nesting information		Description	Range
	volumeLabel	Volume label	A maximum of 32 characters can be entered. The string must consist of the following characters A-Z,a-z,0-9,!,\$,%,&',(,),+,-,:;=@, [], ^, _ , { }, ~ , / , \
	lunStartsFrom	LUN starts from	0-07FF
1. Repeatable. When you repeat a repeatable item, you must include all lower layer tags in each repeated item.			

Table 217 SecondaryVolumeFilter

Data nesting information		Description	Range
value ¹			
	field	Field	"LDEV ID (Dec)", "LDEV ID (Hex)", "Label", "Pool ID", "Port ID", "Host Group Name"
	operator	Operator	When you specify "LDEV ID (Dec)" or "LDEV ID (Hex)" or "Pool ID", the following operators can be specified: "=", "<", ">", "<=", ">=", "!=". When you specify "Label" or "Port ID" or "Host Group Name", the following operators can be specified: "=", "!=", "startsWith", "endsWith".
	value	Value	-
1. Repeatable. When you repeat a repeatable item, you must include all lower layer tags in each repeated item.			

Table 218 SecondaryVolumes

Data nesting information		Description	Range
value ¹			
	ldevId	LDEV ID	-
	virtualLdevId	Virtual LDEV ID	-
	label	Label	-
	resourceGroupId	Resource group ID	-
	poolId	Pool ID	-

Data nesting information		Description	Range
	byteFormatCapacity	Capacity	-
	blockCapacity	Block capacity	-
	lun	LUN ID	-
	copyPairAttributes	Copy pair attributes	
1. Repeatable. When you repeat a repeatable item, you must include all lower layer tags in each repeated item.			

Table 219 SecondaryResourceCriteria

Data nesting information				Description	Range
value ¹					
	volumeUsage ²			Volume Usage	-
	storagePortCriteria			Storage Port Criteria	-
		expressions ¹		Condition	-
			name	Attribute	"Name"
			op	Operator Type	"Equals", "Not Equals", "Starts With", "Ends With"
			value	Value	-
		join		Join condition of the Expressions	"All", "Any"
1. Repeatable. Repeatable items must be repeated and must include all lower layer tags. 2. Select from volume usage specified in "Volume Settings".					

Table 220 SecondaryResourceCriteriaForExistingPVol

Data nesting information			Description	Range
value ¹				
	PvolLdevId		Primary volume LDEV ID	-
	storagePortCriteria		Storage port criteria	-

Data nesting information				Description	Range
		expressions ¹		Condition	-
			name	Attribute	"Name"
			op	Operator type	"Equals", "Not Equals", "Starts With", "Ends With"
			value	Value	-
		join		Join condition of the expressions	"All", "Any"
<ol style="list-style-type: none"> 1. Repeatable. When you repeat a repeatable item, you must include all lower layer tags in each repeated item. 					

Table 221 SecondaryHostMode

Data nesting information		Description	Range
value			
	hostMode ¹	Host Mode	"HP-UX", "SOLARIS", "AIX", "WIN", "LINUX/IRIX", "TRU64", "OVMS", "NETWARE", "VMWARE", "VMWARE_EX", "WIN_EX"
	hostModeOptions ²	Host Mode Options	-
<ol style="list-style-type: none"> 1. See "Values that can be specified in the hostmode parameter" in the <i>Hitachi Command Suite CLI Reference Guide</i>. 2. See "Values that can be specified in the hostmodeoptions parameter" in the <i>Hitachi Command Suite CLI Reference Guide</i>. 			

Table 222 SecondaryHostSettingsForSingleHost

Data nesting information			Description	Range
value				
	hostName		Host name	A maximum of 64 characters can be entered.
	wwnSettings ^{1, 2}			-
		wwn	WWN	16 characters in hexadecimal.

Data nesting information			Description	Range
		wwnNickname	WWN nickname	A maximum of 64 characters can be entered. The string must consist of only the following characters: A-Z,a-z,0-9,-,.,,.,@,_, The string cannot start with a hyphen (-).
		enableALUA	Enable Asymmetric Logical Unit Access (ALUA)	true or false
		enableHMONonPreferred	Enable HMO non preferred	true or false
	iScsiSettings ^{1, 3}		iSCSI settings	-
		iScsiName	iSCSI name	Specify in iqn format or eui format. -iqn format: Specify 5-223 characters by using the following characters: a-z,0-9,.,,.,: - eui format: Specify 20 characters in hexadecimal.
		iScsiNickname	iSCSI nickname	A maximum of 32 characters can be entered. The string must consist of only the following characters: A-Z,a-z,0-9,-,.,,.,@,_, The string cannot start with a hyphen (-).
<ol style="list-style-type: none"> 1. Repeatable. When you repeat a repeatable item, you must include all lower layer tags in each repeated item.. 2. When "PortType" is "Fibre", wwnSettings can be specified. 3. When "PortType" is "iSCSI", iScsiSettings can be specified.. 				

Table 223 SecondaryHostSettingsForMultiHost

Data nesting information			Description	Range
value				
	hostName		Host name	A maximum of 64 characters can be entered.
	wwnSettings ^{1, 2}			-
		wwn	WWN	16 characters in hexadecimal.
		wwnNickname	WWN nickname	A maximum of 64 characters can be entered. The string must consist of only the following characters: A-Z,a-z,0-9,-,.,:,@,_ The string cannot start with a hyphen (-).
		enableALUA	Enable Asymmetric Logical Unit Access (ALUA)	true or false
		enableHMONonPreferred	Enable HMO non preferred	true or false
	iScsiSettings ^{1, 3}		iSCSI settings	-
		iScsiName	iSCSI name	Specify in iqn format or eui format. -iqn format: Specify 5-223 characters by using the following characters: a-z,0-9,-,.,: - eui format: Specify 20 characters in hexadecimal.
		iScsiNickname	iSCSI nickname	A maximum of 32 characters can be entered. The string must consist of only the following characters: A-Z,a-z,0-9,-,.,:,@,_ The string cannot start with a hyphen (-).

Data nesting information	Description	Range
<ol style="list-style-type: none"> 1. Repeatable. When you repeat a repeatable item, you must include all lower layer tags in each repeated item.. 2. When "PortType" is "Fibre", wwnSettings can be specified. 3. When "PortType" is "iSCSI", iScsiSettings can be specified.. 		

Table 224 ExistingCopyGroup

Data nesting information	Description	Range
value		
copyGroupName	Copy Group Name	-
muNumber	MU Number	-
localDeviceGroupName	Local Device Group Name	-
remoteDeviceGroupName	Remote Device Group Name	-

Table 225 PrimaryJNLG

Data nesting information	Description	Range
value		
journalId	Journal ID	-
journalStatus	Status	-
byteFormatCapacity	Capacity	-

Table 226 SecondaryJNLG

Data nesting information	Description	Range
value		
journalId	Journal ID	-
journalStatus	Status	-
byteFormatCapacity	Capacity	-

Script specifications

Table 227 PrimaryNamingScriptZone

Script specifications	Description
script	Function that is written in the syntax of ECMAScript 5. The following conditions of arguments and return must be satisfied.
arguments	<p>arguments[0]: The object with the following properties is passed as an argument:</p> <ul style="list-style-type: none"> ▪ hostname: Host name ▪ hostPortWorldWideName: WWN of HBA. Separator notation is based on BNA. ▪ storagePortWorldWideName: WWN of CHA. Separator notation is based on BNA. ▪ storageSystemFamily: Display model name of the physical storage system. ▪ storageSystemName: Name of physical storage system on Configuration Manager. ▪ storageSystemSerialNumber: Serial number of physical storage system. ▪ storagePortName: Display port name of the storage system. ▪ virtualStorageArrayFamily: Display model name of virtual storage (if non-virtual, "-") . ▪ virtualStorageSystemName: Name of virtual storage on Configuration Manager (if non-virtual, "-") . ▪ virtualSerialNumber: Serial number of virtual storage (if non-virtual, "-") . ▪ serviceProperties: List of the service properties passed to the plug-in.
return	<p>Script must return the string that satisfies the following conditions:</p> <ol style="list-style-type: none"> 1. Available characters: Only alphanumeric characters and “_” 2. The first character is alphabetic 3. Zone is up to 60 characters, Zone Alias is up to 64 characters 4. About Zone, the string starting from "LSAN_", "TI_", "QOSHn+_ ", "QOSMn+_ ", "QOSLn_" is not allowed (case ignored. "n" is number.)

Allocate Volumes with 2DC Remote Replication service (task details)

KeyName	Type	Description	Range
/SmartProvisioningForPVol/ LUNPathConfigurationInformation	file	Stores the allocated LUN path information from the volume allocation results.	See the following File Type property list
/SmartProvisioningForSVol/ LUNPathConfigurationInformation	file	Stores the allocated LUN path information from the volume allocation results.	See the following File Type property list
CopyPairConfigurationInformation	file	Stores the copy pair information from the replication results.	See the following File Type property list
/ExecuteZoningConfigurationPvol/ ExecutePvolZoningConfiguration/ ConfigureWWNZoningPvol/ provisioning.taskResult.createdZoneConfigurations	file	Stores the new zone configuration.	See the following File Type property list
/ExecuteZoningConfigurationPvol/ ExecutePvolZoningConfiguration/ ConfigureWWNZoningPvol/ provisioning.taskResult.createdZones	file	Stores the new zone information.	See the following File Type property list
/ExecuteZoningConfigurationPvol/ ExecutePvolZoningConfiguration/ ConfigureWWNZoningPvol/ provisioning.taskResult.createdZoneAliases	file	Stores the new zone aliases.	See the following File Type property list
/ExecuteZoningConfigurationPvol/ ExecutePvolZoningConfiguration/ ConfigureWWNZoningPvol/ provisioning.taskResult.updatedZoneConfigurations	file	Stores the updated zone configuration.	See the following File Type property list

KeyName	Type	Description	Range
/ExecuteZoningConfigurationPvol/ ExecutePvolZoningConfiguration/ ConfigureWWNZoningPvol/ provisioning.taskResult.updatedZones	file	Stores the updated zone information.	See the following File Type property list
/ExecuteZoningConfigurationPvol/ ExecutePvolZoningConfiguration/ ConfigureWWNZoningPvol/ provisioning.taskResult.updatedZoneAliases	file	Stores the updated zone aliases.	See the following File Type property list
/ExecuteZoningConfigurationSvol/ ExecuteSvolZoningConfiguration/ ConfigureWwnZoningSvol/ provisioning.taskResult.createdZoneConfigurations	file	Stores the new zone configuration.	See the following File Type property list
/ExecuteZoningConfigurationSvol/ ExecuteSvolZoningConfiguration/ ConfigureWwnZoningSvol/ provisioning.taskResult.createdZones	file	Stores the new zone information.	See the following File Type property list
/ExecuteZoningConfigurationSvol/ ExecuteSvolZoningConfiguration/ ConfigureWwnZoningSvol/ provisioning.taskResult.createdZoneAliases	file	Stores the new zone aliases.	See the following File Type property list
/ExecuteZoningConfigurationSvol/ ExecuteSvolZoningConfiguration/ ConfigureWwnZoningSvol/ provisioning.taskResult.updatedZoneConfigurations	file	Stores the updated zone configuration.	See the following File Type property list
/ExecuteZoningConfigurationSvol/ ExecuteSvolZoningConfiguration/ ConfigureWwnZoningSvol/ provisioning.taskResult.updatedZones	file	Stores the updated zone information.	See the following File Type property list
/ExecuteZoningConfigurationSvol/ ExecuteSvolZoningConfiguration/ ConfigureWwnZoningSvol/ provisioning.taskResult.updatedZoneAliases	file	Stores the updated zone aliases.	See the following File Type property list

File type property list

Table 228 /SmartProvisioningForPVol/LUNPathConfigurationInformation

Data nesting information		Description	Range
value ¹			
	storageDeviceId	Storage Device ID	-
	volumeUsage	Volume Usage	-
	hostPort	Host Port	-
	storagePort	Storage Port	-
	lun	LUN	-
	portType	Port Type	-
	capacity	Capacity	-
	provisionedCapacity	Provisioned Capacity	-
	ldevId	LDEV ID	-
	hostGroupNameOrIscsiTarget	Host Group Name/ iSCSI Target	-
	hostGroupNumber	Host Group Number	-
	hostMode	Host Mode	-
	hostModeOptions	Host Mode Options	-
	model	Model	-
	serialNumber	Serial Number	-
	ldevLabel	LDEV Label	-
	virtualStorageMachineResourceGroupName	Resource Group in Virtual Storage System	-
	parityGroup	Parity Group	-
	attributes	Attributes	-
	resourceGroupName	Resource Group Name	-
	virtualLdevId	Virtual LDEV ID	-
	configurationManager	Configuration Manager	-

Data nesting information		Description	Range
	poolId	Pool ID	-
	poolName	Pool Name	-
	asymmetricAccessStatus	ALUA Settings	-
1. Repeatable. When you repeat a repeatable item, you must include all lower layer tags in each repeated item.			

Table 229 /SmartProvisioningForSVol/LUNPathConfigurationInformation

Data nesting information		Description	Range
value ¹			
	storageDeviceId	Storage Device ID	-
	volumeUsage	Volume Usage	-
	hostPort	Host Port	-
	storagePort	Storage Port	-
	lun	LUN	-
	portType	Port Type	-
	capacity	Capacity	-
	provisionedCapacity	Provisioned Capacity	-
	ldevId	LDEV ID	-
	hostGroupNameOrIscsiTarget	Host Group Name/ iSCSI Target	-
	hostGroupNumber	Host Group Number	-
	hostMode	Host Mode	-
	hostModeOptions	Host Mode Options	-
	model	Model	-
	serialNumber	Serial Number	-
	ldevLabel	LDEV Label	-
	virtualStorageMachineResourceGroupName	Resource Group in Virtual Storage System	-

Data nesting information		Description	Range
	parityGroup	Parity Group	-
	attributes	Attributes	-
	resourceGroupName	Resource Group Name	-
	virtualLdevId	Virtual LDEV ID	-
	configurationManager	Configuration Manager	-
	poolId	Pool ID	-
	poolName	Pool Name	-
	asymmetricAccessStatus	ALUA Settings	-
1. Repeatable. When you repeat a repeatable item, you must include all lower layer tags in each repeated item.			

Table 230 CopyPairConfigurationInformation

Data nesting information		Description	Range
value ¹			
	copyType	Copy Type	-
	copyGroupName	Copy Group name	-
	volumeUsage	Target host port which primary volume has allocated to.	-
	copyPairName	Target host port which secondary volume has allocated to.	-
	pvolLdevId	Volume Usage name	-
	pvolVirtualLdevId		-
	localStorageSystemModel		-
	localstorageSystemSerialNumber		-
	localResourceGroupName		-
	svolLdevId	Copy Pair Name	-
	svolVirtualLdevId	LDEV ID of P-Vol	-
	remoteStorageSystemModel	LDEV ID of S-Vol	-

Data nesting information		Description	Range
	remoteStorageSystemSerialNumber		-
	remoteResourceGroupName	Storage Array name	-
1. Repeatable. When you repeat a repeatable item, you must include all lower layer tags in each repeated item.			

**Table 231 /ExecuteZoningConfigurationPvol/ExecutePvolZoningConfiguration/
ConfigureWWNZoningPvol/provisioning.taskResult.createdZoneConfigurations /
ExecuteZoningConfigurationSvol/ExecuteSvolZoningConfiguration/
ConfigureWwnZoningSvol/provisioning.taskResult.createdZoneConfigurations**

Data nesting information		Description	Range
value ¹			
	name	Name	-
	zoneNames	Zone Names	-
	bnaname	BNA Name	-
	fabricName	Fabric Name	-
1. Repeatable. When you repeat a repeatable item, you must include all lower layer tags in each repeated item.			

**Table 232 /ExecuteZoningConfigurationPvol/ExecutePvolZoningConfiguration/
ConfigureWWNZoningPvol/provisioning.taskResult.createdZones /
ExecuteZoningConfigurationSvol/ExecuteSvolZoningConfiguration/
ConfigureWwnZoningSvol/provisioning.taskResult.createdZones**

Data nesting information		Description	Range
value ¹			
	name	Name	-
	displayName	Type	-
	aliasNames	Alias Names	-
	memberNames	Member Names	-
	bnaname	BNA Name	-
	fabricName	Fabric Name	-

Data nesting information	Description	Range
1. Repeatable. When you repeat a repeatable item, you must include all lower layer tags in each repeated item.		

**Table 233 /ExecuteZoningConfigurationPvol/ExecutePvolZoningConfiguration/
ConfigureWWNZoningPvol/provisioning.taskResult.createdZoneAliases /
ExecuteZoningConfigurationSvol/ExecuteSvolZoningConfiguration/
ConfigureWwnZoningSvol/provisioning.taskResult.createdZoneAliases**

Data nesting information	Description	Range
value ¹		
	name	Name
	memberNames	Member Names
	bnaname	BNA Name
	fabricName	Fabric Name
1. Repeatable. When you repeat a repeatable item, you must include all lower layer tags in each repeated item.		

**Table 234 /ExecuteZoningConfigurationPvol/ExecutePvolZoningConfiguration/
ConfigureWWNZoningPvol/provisioning.taskResult.updatedZoneConfigurations /
ExecuteZoningConfigurationSvol/ExecuteSvolZoningConfiguration/
ConfigureWwnZoningSvol/provisioning.taskResult.updatedZoneConfigurations**

Data nesting information	Description	Range
value ¹		
	name	Name
	zoneNames	Zone Names
	bnaname	BNA Name
	fabricName	Fabric Name
1. Repeatable. When you repeat a repeatable item, you must include all lower layer tags in each repeated item.		

**Table 235 /ExecuteZoningConfigurationPvol/ExecutePvolZoningConfiguration/
ConfigureWWNZoningPvol/provisioning.taskResult.updatedZones /**

**ExecuteZoningConfigurationSvol/ExecuteSvolZoningConfiguration/
ConfigureWwnZoningSvol/provisioning.taskResult.updatedZones**

Data nesting information		Description	Range
value ¹			
	name	Name	-
	type	Type	-
	aliasNames	Alias Names	-
	memberNames	Member Names	-
	bnaname	BNA Name	-
	fabricName	Fabric Name	-
1. Repeatable. When you repeat a repeatable item, you must include all lower layer tags in each repeated item.			

**Table 236 /ExecuteZoningConfigurationPvol/ExecutePvolZoningConfiguration/
ConfigureWWNZoningPvol/provisioning.taskResult.updatedZoneAliases /
ExecuteZoningConfigurationSvol/ExecuteSvolZoningConfiguration/
ConfigureWwnZoningSvol/provisioning.taskResult.updatedZoneAliases**

Data nesting information		Description	Range
value ¹			
	name	Name	-
	memberNames	Member Names	-
	bnaname	BNA Name	-
	fabricName	Fabric Name	-
1. Repeatable. When you repeat a repeatable item, you must include all lower layer tags in each repeated item.			

Allocate volumes with Clone/Snapshot service properties

Use the following properties to modify or create values for the Allocate volumes with clone/snapshot service.

Allocate volumes with clone/snapshot service (edit)

keyName	Type	Description	Range	Default value
ConfigurationManagerConnection	File	Specify the Configuration Manager Connection.	See the "File type property list" section following this table.	-
StorageSystem	File	Specify the Storage System.	See the "File type property list" section following this table.	-
ResourceGroup	File	Specify the Resource Group.	See the "File type property list" section following this table.	-
ExistingOrCreateNewVolume	String	Specify whether to use existing volumes or create new ones.	"New Volumes" or "Existing Volumes"	"New Volumes"
Pool	File	Specify the pool.	See the "File type property list" section following this table.	-
CapacityFormat	String	Specify the volume capacity format as Byte or Block	"Byte" or "Block"	"Byte"
VolumeSettings	File	Specify the parameters required to create new volumes.	See the "File type property list" section following this table.	-

keyName	Type	Description	Range	Default value
VolumeFilter	File	Specify conditions for filtering the candidate volumes. Not all candidates are displayed when there are many candidate volumes. Specify the conditions to narrow down the volume list.	See the "File type property list" section following this table.	-
VolumeFilterJoinType	String	Specify the Source Volume Filter join type.	"and" or "or"	"and"
Volumes	File		See the "File type property list" section following this table.	-
ResourceCriteria	File	Specify the resource criteria.	See the "File type property list" section following this table.	-
PortType	String	Specify the port type as Fibre or iSCSI.	"Fibre" or "iSCSI"	"Fibre"
HostGroupSettings	File	Specify the parameters that are needed to create a new Host Group/ iSCSI Target.	See the "File type property list" section following this table.	-
provisioning.fabricSetting.enabled	boolean	Specifying True enables fabric information collection functionality.	-	-

keyName	Type	Description	Range	Default value
provisioning.fabricSetting.connection.names	string	Specify the connection name defined in the General Connections on the Administration Tab. Separate multiple values by commas. If this value is omitted, the system uses all connections that are defined for the product name listed in the General Connections.	-	-
provisioning.fabricSetting.resourcegroups	string	Specify the switch management server resource group. Separate multiple values by commas.	-	-
provisioning.fabricSetting.fabrics	string	Specify the fabric name. Separate multiple values by commas. If this value is omitted, the system uses all the fabrics that the BNA monitors.	-	-

keyName	Type	Description	Range	Default value
provisioning.fabricSetting.usingExistingZone	boolean	Specifies whether to select a predefined zone or any connectable path. If you specify True, the system selects paths within the range of the existing Zone setting. If you specify False, the system selects connectable paths regardless of the existing Zone setting.	-	-
provisioning.fabricSetting.hops.restriction	boolean	Determines whether the service will fail if there is no path that matches the specified collection range.	-	-
provisioning.fabricSetting.hops.range	integer	When using the Host Restriction option, specify the collection range by the number of hops.	-	0 only
provisioning.zoneSetting.enabled	boolean	Specifying True enables modify zone settings functionality.	-	-

keyName	Type	Description	Range	Default value
provisioning.zoneSetting.useExistingZoneAliases	boolean	Specify True to use predefined Zone Aliases regardless of the naming conventions the user specifies. If you specify False, the system selects Zone Aliases that follow the naming conventions. In either case, if there are no existing Zone Aliases, the system creates new Zone Aliases that follow the naming conventions.	-	-
provisioning.zoneSetting.updateActiveZoneConfiguration	boolean	Specify "true" to add a Zone to the active Zone Configuration.	-	-
provisioning.zoneSetting.zoneConfigurationName	string	Specify the name of Zone Configuration to be added to add Zone to other than the active Zone Configuration.	-	-
provisioning.zoneSetting.namingScript.zone	File	Specify the script of the naming convention which determines the Zone name to the path.	See the "File type property list" section following this table.	-

keyName	Type	Description	Range	Default value
provisioning.zoneSetting.namingScript.hostZoneAlias	File	Specify the script of the naming convention which determines the Zone name to the host port.	See the "File type property list" section following this table.	-
provisioning.zoneSetting.namingScript.storageZoneAlias	File	Specify the script of the naming convention which determines the Zone name to the storage port.	See the "File type property list" section following this table.	-
CopyType	string	Specify the copy type as Clone or Snapshot.	"Clone" or "Snapshot"	"Clone"
NumberOfGenerations	integer	Specify the number of secondary volumes to be created for the primary volume. The number of secondary volumes becomes the number of generations. Also, a copy group is created for each generation.	1 - 3	1
PrefixOfCopyGroupName	string	Specify the prefix of the copy group name to be assigned when creating the copy group. The copy group name is created by adding the prefix to the serial number of the generation.	The length should be less than 10. And the string should be consisted from only following character set. A string starts from '-' is not allowed. A-Z,a-z,0-9,','','-',';',':', '@', '_',	"Backups"

keyName	Type	Description	Range	Default value
CTGOption	boolean	Specifies whether to set the CTG option at pair creation. If you specify 'true', a copy pair is created by using the CTG option.	true = copy pair is created by using CTG option false = copy pair is created by not using CTG option	false
CreateCopyPair ¹	boolean	Specifies whether to create S-Vols. If you specify 'false', a copy pair for Snapshot is created without S-Vols.	true = copy pair is created with S-Vols. false = copy pair is created without S-Vols.	true
SecondaryVolumeType	String	Specify the volume type as DP-VOL or V-VOL	"DP-VOL" or "V-VOL"	DP-VOL
SecondaryPool	File	Specify the pool for S-Vols.	See the "File type property list" section following this table.	-
SecondaryPoolForSnapPool	File	Specify the pool for S-Vols.	See the "File type property list" section following this table.	-
AverageDifferentialDataSize ²	integer	Specify the average differential data size per collection (%).	1 - 100	20
SecondaryVolumeSettings	File	Specify the parameters required to create new volumes for S-Vols.	See the "File type property list" section following this table.	-

keyName	Type	Description	Range	Default value
SecondaryVolumeSettingsForExistingPVol	File	Specify the parameters required to create new volumes for S-Vols.	See the "File type property list" section following this table.	-
SecondaryResourceCriteria	File	Specify the resource criteria for S-Vols..	See the "File type property list" section following this table.	-
SecondaryResourceCriteriaForExistingPVol	File	Specify the resource criteria for S-Vols.	See the "File type property list" section following this table.	-
SecondaryPortType	string	Specify the port type as Fibre or iSCSI for S-Vols.	"Fibre" or "iSCSI"	"Fibre"
SecondaryHostGroupSettings	File	Specify the parameters required to create a new Host Group/ iSCSI Target or specify to use an existing Host Group/iSCSI Target for S-Vols.	See the "File type property list" section following this table.	-
provisioning.fabricSetting.enabled	boolean	Specify True to enable fabric information collection.	-	-

keyName	Type	Description	Range	Default value
provisioning.fabricSetting.connection.names	string	Specify the connection name defined in the General Connections on the Administration Tab. Separate multiple values by commas. If this value is omitted, the system uses all connections that are defined for the product name listed in the General Connections.	-	-
provisioning.fabricSetting.resourcegroups	string	Specify the switch management server resource group. Separate multiple values by commas.	-	-
provisioning.fabricSetting.fabrics	string	Specify the fabric name. Separate multiple values by commas. If this value is omitted, the system uses all the fabrics that the BNA monitors.	-	-

keyName	Type	Description	Range	Default value
provisioning.fabricSetting.usingExistingZone	boolean	Specify whether to select a predefined zone or any connectable path. If you specify True, the system selects paths within the range of the existing Zone setting. If you specify False, the system selects connectable paths regardless of the existing Zone setting.	-	-
provisioning.fabricSetting.hops.restriction	boolean	Determines whether the service will fail if there is no path that matches the specified collection range.	-	-
provisioning.fabricSetting.hops.range	integer	When using the Host Restriction option, specify the collection range by the number of hops.	0 only	-
provisioning.zoneSetting.enabled	boolean	Specifying True enables modify zone settings functionality.	-	-

keyName	Type	Description	Range	Default value
provisioning.zoneSetting.useExistingZoneAliases	boolean	Specify True to use predefined Zone Aliases regardless of the naming conventions the user specifies. If you specify False, the system selects Zone Aliases that follow the naming conventions. In either case, if there are no existing Zone Aliases, the system creates new Zone Aliases that follow the naming conventions.	-	-
provisioning.zoneSetting.updateActiveZoneConfiguration	boolean	Specify "true" to add a Zone to the active Zone Configuration.	-	-
provisioning.zoneSetting.zoneConfigurationName	string	Specify the name of Zone Configuration to be added to add Zone to other than the active Zone Configuration.	-	-
provisioning.zoneSetting.namingScript.zone	File	Specify the script of the naming convention which determines the Zone name to the path.	See the "File type property list" section following this table.	

keyName	Type	Description	Range	Default value
provisioning.zoneSetting.namingScript.hostZoneAlias	File	Specify the script of the naming convention which determines the Zone name to the host port.	See the "File type property list" section following this table.	
provisioning.zoneSetting.namingScript.storageZoneAlias	File	Specify the script of the naming convention which determines the Zone name to the storage port.	See the "File type property list" section following this table.	
<ol style="list-style-type: none"> 1. When "CopyType" is "Snapshot", CreateCopyPair can be specified. 2. When "CopyType" is "Snapshot", AverageDifferentialDataSize can be specified. 				

File type property list

Table 237 ConfigurationManagerConnection

Data nesting information		Description	Range
values			
	productName	Product name of registering to Web Service Connection	"ConfigurationManager"
	name	Name	-
	ipAddress	IP address	-
	port	Port	-
	protocol	Protocol	-
	userID	User ID	-
	status	Status of connection	-
	connectedTime	Connected time	-

Table 238 StorageSystem

Data nesting information		Description	Range
values			

Data nesting information		Description	Range
	storageDeviceId	Storage Device ID	-
	model	Model	-
	serialNumber	Serial Number	-
	svplp	SVP IP Address	-

Table 239 ResourceGroup

Data nesting information		Description	Range
values			
	resourceGroupId	Resource Group ID	-
	resourceGroupName	Resource Group Name	-
	virtualStorageId	Virtual Storage System ID	-

Table 240 VolumeFilter

Data nesting information		Description	Range
values			
	field	Field	"LDEV ID (Dec)", "LDEV ID (Hex)", "Label", "Pool ID"

Data nesting information		Description	Range
	operator	Operator	When specifying "LDEV ID (Dec)" or "LDEV ID (Hex)" or "Pool ID", the following operators can be specified: "=", "<", ">", "<=", ">=", "!=". When specify "Label", the following operators can be specified: "=", "!=", "startsWith", "endsWith".
	value	Value	-

Table 241 Volumes

Data nesting information		Description	Range
values			
	ldevId	LDEV ID	-
	virtualLdevId	Virtual LDEV ID	-
	label	Label	-
	resourceGroupId	Resource Group ID	-
	poolId	Pool ID	-
	byteFormatCapacity	Capacity	-
	blockCapacity	Block capacity	-
	lun	LUN ID	-

Table 242 Pool

Data nesting information		Description	Range
values			
	poolId	Pool ID	-
	poolName	Pool name	-
	poolType	Pool Type	-
	usedCapacityRate	Used capacity rate	-
	availableVolumeCapacity	Available Volume capacity	-
	totalPoolCapacity	Total Pool capacity	-
	numOfLdevs	Number of LDEVs	-

Table 243 Volume Settings

Data nesting information		Description	Range
values ¹			
	volumeUsage	Volume usage	A maximum of 64 characters can be entered.
	numberOfVolumes	Number of volumes	1-500
	ldevIdStartsFrom	LDEV ID starts from	0-FFFFFF
	volumeCapacityInMiB ²	Volume capacity	1-
	blockCapacity ³	Volume capacity	96000-
	volumeLabel	Volume label	A maximum of 32 characters can be entered.
	volumeLabel	Volume label	A maximum of 64 characters can be entered.
	lunStartsFrom	LUN starts from	0-07FF
	virtualLdevIdStartsFrom	Virtual LDEV ID starts from	0-FEFF
<ol style="list-style-type: none"> 1. Repeatable. Repeatable items must be repeated and must include all lower layer tags. 2. When "CapacityFormat" is "Byte", volumeCapacityInMiB can be specified. 			

Data nesting information	Description	Range
3. When "CapacityFormat" is "Block", blockCapacity can be specified.		

Table 244 ResourceCriteria

Data nesting information				Description	Range
values ¹					
	storagePortCriteria			Storage Port Criteria	-
		expressions		Expressions	-
			name	Name	"Name".
			op	Operation	"Equals", "Not Equals", "Starts With", "Ends With".
			value	Value	-
		join		Join condition of the Expressions	"All", "Any".
1. Repeatable. Repeatable items must be repeated and must include all lower layer tags.					

Table 245 HostGroupSettings

Data nesting information		Description	Range	Remarks
values ¹				
	hostGroupName	Host Group name	A maximum of 64 characters can be entered.	When "PortType" is "Fibre", hostGroupName can be specified.
	iScsiTargetName	iSCSI target name	A maximum of 32 characters can be entered.	When "PortType" is "iSCSI", iScsiTargetName can be specified.
	wwnSettings ¹	WWN settings		When "PortType" is "Fibre", wwnSettings can be specified.

Data nesting information		Description	Range	Remarks
	wwn	WWN	A maximum of 16 characters is allowed in hexadecimal.	-
	wwnNickname	WWN nickname	A maximum of 64 characters can be entered.	-
	iScsiSettings ¹	iSCSI settings		When "PortType" is "iSCSI", iScsiSettings can be specified.
	iScsiName	iSCSI name	"Specify in iqn format or eui format. -iqn format: Specify 5-223 characters by using the following characters: a-z,0-9,.,-, :, - eui format: Specify 20 characters in hexadecimal."	-
	iScsiNickname	iSCSI nickname	A maximum of 32 characters can be entered.	-
	hostMode	Host Mode	"HP-UX", "SOLARIS", "AIX", "WIN", "LINUX/IRIX", "TRU64", "OVMS", "NETWARE", "VMWARE", "VMWARE_EX", "WIN_EX"	See <i>Values that can be specified in the hostmode parameter in the Hitachi Command Suite CLI Reference Guide.</i>
	hostModeOptions	Host Mode options	See "Values that can be specified in the hostmodeoptions parameter" in the <i>Hitachi Command Suite CLI Reference Guide.</i>	-
1. Repeatable. Repeatable items must be repeated and must include all lower layer tags.				

**Table 246 provisioning.zoneSetting.namingExpression.zone /
provisioning.zoneSetting.namingExpression.hostZoneAlias /
provisioning.zoneSetting.namingExpression.storageZoneAlias**

Specifications of the script	Description
script	Function that is written in the syntax of ECMAScript 5. The following conditions of arguments and return must be satisfied.
arguments	<p>arguments[0]: The object with the following properties is passed as an argument.</p> <ul style="list-style-type: none"> ▪ hostname: Host name ▪ hostPortWorldWideName: WWN of HBA. Separator notation is based on BNA. ▪ storagePortWorldWideName: WWN of CHA. Separator notation is based on BNA. ▪ storageSystemFamily: Display model name of the physical storage system ▪ storageSystemName: Name of physical storage system on Ops Center API Configuration Manager ▪ storageSystemName: Name of physical storage system on Ops Center API Configuration Manager ▪ storageSystemSerialNumber: Serial number of physical storage system ▪ storagePortName: Display port name of the storage system ▪ virtualStorageArrayFamily: Display model name of virtual storage (if non-virtual, "-") ▪ virtualStorageSystemName: Name of virtual storage on Ops Center API Configuration Manager (if non-virtual, "-") ▪ virtualSerialNumber: Serial number of virtual storage (if non-virtual, "-") ▪ serviceProperties: List of the service properties passed to the plug-in
return	<p>The script must return a string that satisfies the following conditions:</p> <ol style="list-style-type: none"> 1. Available characters: Only alphanumeric characters and "_" 2. The first character is alphabetic 3. Zone is up to 60 characters, Zone Alias is up to 64 characters 4. About Zone, the string starting from "LSAN_", "TI_", "QOSHn+_", "QOSMn+_", "QOSLn_" is not allowed (case ignored. "n" is number.)

Specifications of the script	Description
example	<pre> (function(args) { var name; if(! args.virtualSerialNumber args.virtualSerialNumber == "-"){ name = args.hostName + "_" + args.storageSystemName + "_" + args.storagePortName; }else{ name = args.hostName + "_" + args.virtualStorageSystemName + "_" + args.storagePortName; } if (!(name === null typeof(name) == "string" name instanceof String)) { throw new Error("Zone name must be a string: "+ name); } name = name.replace(/^[A-Za-z0-9_]/g, '_'); if(name.length > 60){ throw new Error("Zone name must be within 60 characters: "+ name); } if (/^[A-Z]/i.test(name) == false) { throw new Error("Zone name must start with a alphabet: "+ name); } if (/^LSAN_/i.test(name) /^TI_/i.test(name) / ^QOS[HML][0-9]+_/i.test(name)) { throw new Error("Zone name has the prefix LSAN_, TI_ or QOSxx_ cannot be for normal zone: "+name); } return name; }) </pre>

Table 247 SecondaryPool

Data nesting information	Description	Range	Remarks
values			
poolId	Pool ID	-	-
poolName	Pool name	-	-
poolType	Pool Type	-	-
usedCapacityRate	Used capacity rate	-	-

Data nesting information		Description	Range	Remarks
	availableVolumeCapacity	Available Volume capacity	-	-
	totalPoolCapacity	Total Pool capacity	-	-
	numOfLdevs	Number of LDEVs	-	-

Table 248 SecondaryPoolForSnapPool

Data nesting information		Description	Range	Remarks
values				
	poolId	Pool ID	-	-
	poolName	Pool name	-	-
	poolType	Pool Type	-	-
	usedCapacityRate	Used capacity rate	-	-
	availableVolumeCapacity	Available Volume capacity	-	-
	totalPoolCapacity	Total Pool capacity	-	-
	numOfLdevs	Number of LDEVs	-	-

Table 249 SecondaryVolumeSettings

Data nesting information		Description	Range	Remarks
values ¹				
	volumeUsage	Volume Usage	A maximum of 64 characters can be entered.	-
	ldevIdStartsFrom	LDEV ID Starts from	0-FFFFFF	-
	volumeLabel	Volume Label	A maximum of 64 characters can be entered.	-
	lunStartsFrom	LUN Starts From	0-07FF	-

Data nesting information		Description	Range	Remarks
	virtualLdevIdStartsFrom	Virtual LDEV ID Starts From	0-FE FF	-
1. Repeatable. Repeatable items must be repeated and must include all lower layer tags.				

Table 250 SecondaryVolumeSettingsForExistingPvol

Data nesting information		Description	Range	Remarks
values ¹				
	PvolLdevID	Primary volume LDEV ID	-	-
	ldevIdStartsFrom	LDEV ID Starts from	0-FFFF FF	-
	volumeLabel	Volume Label	A maximum of 64 characters can be entered.	-
	lunStartsFrom	LUN Starts From	0-07 FF	-
	virtualLdevIdStartsFrom	Virtual LDEV ID Starts From	0-FE FF	-
1. Repeatable. Repeatable items must be repeated and must include all lower layer tags.				

Table 251 SecondaryResourceCriteria

Data nesting information				Description	Range	Remarks
values ¹						
	storagePortCriteria			Storage Port Criteria	-	-
		condition		Condition	-	-
			name	Name	"Name"	-
			op	Operation	"Equals", "Not Equals", "Starts With", "Ends With"	-

Data nesting information				Description	Range	Remarks
			value	Value	-	-
		join		Join condition of the Expressions	"All", "Any"	-
1. Repeatable. Repeatable items must be repeated and must include all lower layer tags.						

Table 252 SecondaryResourceCriteriaForExistingPvol

Data nesting information				Description	Range	Remarks
values ¹						
	PvolLdevID			Primary Volume LDEV ID	-	-
	storagePort Criteria			Storage Port Criteria	-	-
		condition		Condition	-	-
			name	Name	"Name"	-
			op	Operation	"Equals", "Not Equals", "Starts With", "Ends With"	-
			value	Value	-	-
		join		Join condition of the Expressions	"All", "Any"	-
1. Repeatable. Repeatable items must be repeated and must include all lower layer tags.						

Table 253 SecondaryHostGroupSettings

Data nesting information			Description	Range
value ¹				
	hostGroupName ²		Host Group Name / iSCSI Target Alias	A maximum of 64 characters can be entered.
	iScsiTargetName ³		iSCSI Target Name	A maximum of 32 characters can be entered.

Data nesting information			Description	Range
	wwnSettings ^{1, 4}		WWN Settings	
		wwn	WWN	A maximum of 16 characters is allowed in hexadecimal.
		wwnNickname	WWN Nickname	A maximum of 64 characters can be entered.
	iScsiSettings ^{1, 5}		iSCSI Settings	
		iScsiName	iSCSI Name	Specify in iqn format or eui format. -iqn format: Specify 5-223 characters by using the following characters: a-z,0-9,.,-,: -eui format: Specify 20 characters in hexadecimal.
		iScsiNickname	iSCSI Nickname	A maximum of 32 characters can be entered.
	hostMode		Host Mode	See "Values that can be specified in the hostmode parameter" in the Hitachi Command Suite CLI Reference Guide.
	hostModeOptions		Host Mode Options	See "Values that can be specified in the hostmodeoptions parameter" in the Hitachi Command Suite CLI Reference Guide.

Data nesting information	Description	Range
Remarks <ol style="list-style-type: none"> 1. Repeatable. Repeatable items must be repeated and must include all lower layer tags. 2. When "PortType" is "Fibre", hostGroupName can be specified. 3. When "PortType" is "iSCSI", iScsiTargetName can be specified. 4. When "PortType" is "Fibre", wwnSettings can be specified. 5. When "PortType" is "iSCSI", iScsiSettings can be specified. 		

**Table 254 provisioning.zoneSetting.namingExpression.zone /
provisioning.zoneSetting.namingExpression.hostZoneAlias /
provisioning.zoneSetting.namingExpression.storageZoneAlias**

Specifications of the script	Description
script	Function that is written in the syntax of ECMAScript 5. The following conditions of arguments and return must be satisfied.
arguments	arguments[0]: The object with the following properties is passed as an argument. <ul style="list-style-type: none"> ▪ hostname: Host name ▪ hostPortWorldWideName: WWN of HBA. Separator notation is based on BNA. ▪ storagePortWorldWideName: WWN of CHA. Separator notation is based on BNA. ▪ storageSystemFamily: Display model name of the physical storage system ▪ storageSystemName: Name of physical storage system on Ops Center API Configuration Manager ▪ storageSystemName: Name of physical storage system on Ops Center API Configuration Manager ▪ storageSystemSerialNumber: Serial number of physical storage system ▪ storagePortName: Display port name of the storage system ▪ virtualStorageArrayFamily: Display model name of virtual storage (if non-virtual, "-") ▪ virtualStorageSystemName: Name of virtual storage on Ops Center API Configuration Manager (if non-virtual, "-")

Specifications of the script	Description
	<ul style="list-style-type: none"> virtualSerialNumber: Serial number of virtual storage (if non-virtual, "-") serviceProperties: List of the service properties passed to the plug-in
return	<p>The script must return a string that satisfies the following conditions:</p> <ol style="list-style-type: none"> 1. Available characters: Only alphanumeric characters and "_" 2. The first character is alphabetic 3. Zone is up to 60 characters, Zone Alias is up to 64 characters 4. About Zone, the string starting from "LSAN_", "TI_", "QOSHn+_", "QOSMn+_", "QOSLn_" is not allowed (case ignored. "n" is number.)
example	<pre>(function(args) { var name; if(! args.virtualSerialNumber args.virtualSerialNumber == "-"){ name = args.hostName + "_" + args.storageSystemName + "_" + args.storagePortName; }else{ name = args.hostName + "_" + args.virtualStorageSystemName + "_" + args.storagePortName; } if (!(name === null typeof(name) == "string" name instanceof String)) { throw new Error("Zone name must be a string: "+ name); } name = name.replace(/^[A-Za-z0-9_]/g, '_'); if(name.length > 60){ throw new Error("Zone name must be within 60 characters: "+ name); } if (/^[A-Z]/i.test(name) == false) { throw new Error("Zone name must start with a alphabet: "+ name); } if (/^LSAN_/i.test(name) /^TI_/i.test(name) / ^QOS[HML][0-9]+_/i.test(name)) { throw new Error("Zone name has the prefix LSAN_, TI_ or QOSxx_ cannot be for normal zone: "+name); }</pre>

Specifications of the script	Description
	<pre>return name; }}</pre>

Allocate volumes with clone/snapshot service (submit)

keyName	Type	Description	Range	Default value
ConfigurationManagerConnection	File	Specify the Configuration Manager Connection.	See the "File type property list" section following this table.	-
StorageSystem	File	Specify the Storage System.	See the "File type property list" section following this table.	-
ResourceGroup	File	Specify the Resource Group.	See the "File type property list" section following this table.	-
ExistingOrCreateNewVolume	String	Specify whether to use existing volumes or create new ones.	"New Volumes" or "Existing Volumes"	"New Volumes"
Pool	File	Specify the pool.	See the "File type property list" section following this table.	-
CapacityFormat	String	Specify the volume capacity format as Byte or Block	"Byte" or "Block"	"Byte"
VolumeSettings	File	Specify the parameters required to create new volumes.	See the "File type property list" section following this table.	-

keyName	Type	Description	Range	Default value
VolumeFilter	File	Specify conditions for filtering the candidate volumes. Not all candidates are displayed when there are many candidate volumes. Specify the conditions to narrow down the volume list.	See the "File type property list" section following this table.	-
VolumeFilterJoinType	String	Specify the Source Volume Filter join type.	"and" or "or"	"and"
Volumes	File		See the "File type property list" section following this table.	-
ResourceCriteria	File	Specify the resource criteria.	See the "File type property list" section following this table.	-
PortType	String	Specify the port type as Fibre or iSCSI.	"Fibre" or "iSCSI"	"Fibre"
HostGroupSettings	File	Specify the parameters that are needed to create a new Host Group/ iSCSI Target.	See the "File type property list" section following this table.	-
CopyType	string	Specify the copy type as Clone or Snapshot.	"Clone" or "Snapshot"	"Clone"

keyName	Type	Description	Range	Default value
PrefixOfCopyGroupName	string	Specify the prefix of the copy group name to be assigned when creating the copy group.The copy group name is created by adding the prefix to the serial number of the generation.	The length should be less than 10. And the string should be consisted from only following character set. A string starts from '-' is not allowed. A-Z,a-z,0-9,',','-',':',';', '@', '_'	"Backups"
CreateCopyPair ¹	boolean	Specifies whether to create S-Vols. If you specify 'false', a copy pair for Snapshot is created without S-Vols.	true = copy pair is created with S-Vols. false = copy pair is created without S-Vols.	true
SecondaryVolumeType	String	Specify the volume type as DP-VOL or V-VOL	"DP-VOL" or "V-VOL"	DP-VOL
SecondaryPool	File	Specify the pool for S-Vols.	See the "File type property list" section following this table.	-
SecondaryPoolForSnapPool	File	Specify the pool for S-Vols.	See the "File type property list" section following this table.	-
SecondaryVolumeSettings	File	Specify the parameters required to create new volumes for S-Vols.	See the "File type property list" section following this table.	-

keyName	Type	Description	Range	Default value
SecondaryVolumeSettingsForExistingPVol	File	Specify the parameters required to create new volumes for S-Vols.	See the "File type property list" section following this table.	-
SecondaryResourceCriteria	File	Specify the resource criteria for S-Vols..	See the "File type property list" section following this table.	-
SecondaryResourceCriteriaForExistingPVol	File	Specify the resource criteria for S-Vols.	See the "File type property list" section following this table.	-
SecondaryPortType	string	Specify the port type as Fibre or iSCSI for S-Vols.	"Fibre" or "iSCSI"	"Fibre"
SecondaryHostGroupSettings	File	Specify the parameters required to create a new Host Group/ iSCSI Target or specify to use an existing Host Group/iSCSI Target for S-Vols.	See the "File type property list" section following this table.	-
1. When "CopyType" is "Snapshot", CreateCopyPair can be specified.				

File type property list

Table 255 ConfigurationManagerConnection

Data nesting information		Description	Range
values			
	productName	Product name of registering to Web Service Connection	"ConfigurationManager"
	name	Name	-
	ipAddress	IP address	-

Data nesting information		Description	Range
	port	Port	-
	protocol	Protocol	-
	userID	User ID	-
	status	Status of connection	-
	connectedTime	Connected time	-

Table 256 StorageSystem

Data nesting information		Description	Range
values			
	storageDeviceId	Storage Device ID	-
	model	Model	-
	serialNumber	Serial Number	-
	svplp	SVP IP Address	-

Table 257 ResourceGroup

Data nesting information		Description	Range
values			
	resourceGroupId	Resource Group ID	-
	resourceGroupName	Resource Group Name	-
	virtualStorageId	Virtual Storage System ID	-

Table 258 VolumeFilter

Data nesting information		Description	Range
values			
	field	Field	"LDEV ID (Dec)", "LDEV ID (Hex)", "Label", "Pool ID"

Data nesting information		Description	Range
	operator	Operator	When specifying "LDEV ID (Dec)" or "LDEV ID (Hex)" or "Pool ID", the following operators can be specified: "=", "<", ">", "<=", ">=", "!=". When specify "Label", the following operators can be specified: "=", "!=", "startsWith", "endsWith".
	value	Value	-

Table 259 Volumes

Data nesting information		Description	Range
values			
	ldevId	LDEV ID	-
	virtualLdevId	Virtual LDEV ID	-
	label	Label	-
	resourceGroupId	Resource Group ID	-
	poolId	Pool ID	-
	byteFormatCapacity	Capacity	-
	blockCapacity	Block capacity	-
	lun	LUN ID	-

Table 260 Pool

Data nesting information		Description	Range
values			
	poolId	Pool ID	-
	poolName	Pool name	-
	poolType	Pool Type	-
	usedCapacityRate	Used capacity rate	-
	availableVolumeCapacity	Available Volume capacity	-
	totalPoolCapacity	Total Pool capacity	-
	numOfLdevs	Number of LDEVs	-

Table 261 Volume Settings

Data nesting information		Description	Range
values ¹			
	volumeUsage	Volume usage	A maximum of 64 characters can be entered.
	numberOfVolumes	Number of volumes	1-500
	ldevIdStartsFrom	LDEV ID starts from	0-FFFFFF
	volumeCapacityInMiB ²	Volume capacity	1-
	blockCapacity ³	Volume capacity	96000-
	volumeLabel	Volume label	A maximum of 32 characters can be entered.
	volumeLabel	Volume label	A maximum of 64 characters can be entered.
	lunStartsFrom	LUN starts from	0-07FF
	virtualLdevIdStartsFrom	Virtual LDEV ID starts from	0-FEFF
<p>1. Repeatable. Repeatable items must be repeated and must include all lower layer tags.</p> <p>2. When "CapacityFormat" is "Byte", volumeCapacityInMiB can be specified.</p>			

Data nesting information	Description	Range
3. When "CapacityFormat" is "Block", blockCapacity can be specified.		

Table 262 ResourceCriteria

Data nesting information				Description	Range
values ¹					
	storagePortCriteria			Storage Port Criteria	-
		expressions		Expressions	-
			name	Name	"Name".
			op	Operation	"Equals", "Not Equals", "Starts With", "Ends With".
			value	Value	-
		join		Join condition of the Expressions	"All", "Any".
1. Repeatable. Repeatable items must be repeated and must include all lower layer tags.					

Table 263 HostGroupSettings

Data nesting information		Description	Range	Remarks
values ¹				
	hostGroupName	Host Group name	A maximum of 64 characters can be entered.	When "PortType" is "Fibre", hostGroupName can be specified.
	iScsiTargetName	iSCSI target name	A maximum of 32 characters can be entered.	When "PortType" is "iSCSI", iScsiTargetName can be specified.
	wwnSettings ¹	WWN settings		When "PortType" is "Fibre", wwnSettings can be specified.

Data nesting information		Description	Range	Remarks
	wwn	WWN	A maximum of 16 characters is allowed in hexadecimal.	-
	wwnNickname	WWN nickname	A maximum of 64 characters can be entered.	-
	iScsiSettings ¹	iSCSI settings		When "PortType" is "iSCSI", iScsiSettings can be specified.
	iScsiName	iSCSI name	"Specify in iqn format or eui format. -iqn format: Specify 5-223 characters by using the following characters: a-z,0-9,.,-, :, - eui format: Specify 20 characters in hexadecimal."	-
	iScsiNickName	iSCSI nickname	A maximum of 32 characters can be entered.	-
	hostMode	Host Mode	"HP-UX", "SOLARIS", "AIX", "WIN", "LINUX/IRIX", "TRU64", "OVMS", "NETWARE", "VMWARE", "VMWARE_EX", "WIN_EX"	See <i>Values that can be specified in the hostmode parameter in the Hitachi Command Suite CLI Reference Guide.</i>
	hostModeOptions	Host Mode options	See <i>Values that can be specified in the hostmodeoptions parameter in the Hitachi Command Suite CLI Reference Guide.</i>	-
1. Repeatable. Repeatable items must be repeated and must include all lower layer tags.				

Table 264 SecondaryPool

Data nesting information	Description	Range	Remarks
values			

Data nesting information		Description	Range	Remarks
	poolId	Pool ID	-	-
	poolName	Pool name	-	-
	poolType	Pool Type	-	-
	usedCapacityRate	Used capacity rate	-	-
	availableVolumeCapacity	Available Volume capacity	-	-
	totalPoolCapacity	Total Pool capacity	-	-
	numOfLdevs	Number of LDEVs	-	-

Table 265 SecondaryPoolForSnapPool

Data nesting information		Description	Range	Remarks
values				
	poolId	Pool ID	-	-
	poolName	Pool name	-	-
	poolType	Pool Type	-	-
	usedCapacityRate	Used capacity rate	-	-
	availableVolumeCapacity	Available Volume capacity	-	-
	totalPoolCapacity	Total Pool capacity	-	-
	numOfLdevs	Number of LDEVs	-	-

Table 266 SecondaryVolumeSettings

Data nesting information		Description	Range	Remarks
values ¹				
	volumeUsage	Volume Usage	A maximum of 64 characters can be entered.	-
	ldevIdStartsFrom	LDEV ID Starts from	0-FFFFFF	-

Data nesting information		Description	Range	Remarks
	volumeLabel	Volume Label	A maximum of 64 characters can be entered.	-
	lunStartsFrom	LUN Starts From	0-07FF	-
	virtualLdevIdStartsFrom	Virtual LDEV ID Starts From	0-FEFF	-
1. Repeatable. Repeatable items must be repeated and must include all lower layer tags.				

Table 267 SecondaryVolumeSettingsForExistingPvol

Data nesting information		Description	Range	Remarks
values ¹				
	PvolLdevID	Primary volume LDEV ID	-	-
	ldevIdStartsFrom	LDEV ID Starts from	0-FFFFFF	-
	volumeLabel	Volume Label	A maximum of 64 characters can be entered.	-
	lunStartsFrom	LUN Starts From	0-07FF	-
	virtualLdevIdStartsFrom	Virtual LDEV ID Starts From	0-FEFF	-
1. Repeatable. Repeatable items must be repeated and must include all lower layer tags.				

Table 268 SecondaryResourceCriteria

Data nesting information				Description	Range	Remarks
values ¹						
	storagePortCriteria			Storage Port Criteria	-	-
		condition		Condition	-	-

Data nesting information				Description	Range	Remarks
			name	Name	"Name"	-
			op	Operation	"Equals", "Not Equals", "Starts With", "Ends With"	-
			value	Value	-	-
		join		Join condition of the Expressions	"All", "Any"	-
1. Repeatable. Repeatable items must be repeated and must include all lower layer tags.						

Table 269 SecondaryResourceCriteriaForExistingPvol

Data nesting information				Description	Range	Remarks
values ¹						
	PvolLdevID			Primary Volume LDEV ID	-	-
	storagePort Criteria			Storage Port Criteria	-	-
		condition		Condition	-	-
			name	Name	"Name"	-
			op	Operation	"Equals", "Not Equals", "Starts With", "Ends With"	-
			value	Value	-	-
		join		Join condition of the Expressions	"All", "Any"	-
1. Repeatable. Repeatable items must be repeated and must include all lower layer tags.						

Table 270 SecondaryHostGroupSettings

Data nesting information			Description	Range
value ¹				

Data nesting information			Description	Range
	hostGroupName ²		Host Group Name / iSCSI Target Alias	A maximum of 64 characters can be entered.
	iScsiTargetName ³		iSCSI Target Name	A maximum of 32 characters can be entered.
	wwnSettings ^{1, 4}		WWN Settings	
		wwn	WWN	A maximum of 16 characters is allowed in hexadecimal.
		wwnNickname	WWN Nickname	A maximum of 64 characters can be entered.
	iScsiSettings ^{1, 5}		iSCSI Settings	
		iScsiName	iSCSI Name	Specify in iqn format or eui format. -iqn format: Specify 5-223 characters by using the following characters: a-z,0-9,.,-,: -eui format: Specify 20 characters in hexadecimal.
		iScsiNickname	iSCSI Nickname	A maximum of 32 characters can be entered.
	hostMode		Host Mode	See <i>Values that can be specified in the hostmode parameter</i> in the Hitachi Command Suite CLI Reference Guide.

Data nesting information			Description	Range
	hostModeOptions		Host Mode Options	See <i>Values that can be specified in the hostmodeoptions parameter</i> in the Hitachi Command Suite CLI Reference Guide.
Remarks <ol style="list-style-type: none"> 1. Repeatable. Repeatable items must be repeated and must include all lower layer tags. 2. When "PortType" is "Fibre", hostGroupName can be specified. 3. When "PortType" is "iSCSI", iScsiTargetName can be specified. 4. When "PortType" is "Fibre", wwnSettings can be specified. 5. When "PortType" is "iSCSI", iScsiSettings can be specified. 				

Allocate volumes with clone/snapshot service (task details)

keyName	Type	Description	Range
LUNPathConfigurationInformation	File	Stores the allocated LUN path information from the volume allocation results.	See the "File type property list" section following this table.
SecondaryVolumeLUNPathConfigurationInformation	File	Stores the allocated LUN path information from the volume allocation results.	See the "File type property list" section following this table.
CopyPairConfigurationInformation	File	Stores the allocated LUN path information from the volume allocation results.	See the "File type property list" section following this table.
provisioning.taskResult.createdZoneConfigurations	File	List of new Zone Configurations	See the "File type property list" section following this table.

keyName	Type	Description	Range
provisioning.taskResult.createdZones	File	List of new Zones	See the "File type property list" section following this table.
provisioning.taskResult.createdZoneAliases	File	List of new Zone Aliases	See the "File type property list" section following this table.
provisioning.taskResult.updatedZoneConfigurations	File	List of Zone Configurations where the settings were updated	See the "File type property list" section following this table.
provisioning.taskResult.updatedZones	File	List of Zones where the settings were updated	See the "File type property list" section following this table.
provisioning.taskResult.updatedZoneAliases	File	List of Zone Aliases where the settings were updated	See the "File type property list" section following this table.
provisioning.taskResult.createdZoneConfigurations	File	List of new Zone Configurations	See the "File type property list" section following this table.
provisioning.taskResult.createdZones	File	List of new Zones	See the "File type property list" section following this table.
provisioning.taskResult.createdZoneAliases	File	List of new Zone Aliases	See the "File type property list" section following this table.
provisioning.taskResult.updatedZoneConfigurations	File	List of Zone Configurations where the settings were updated	See the "File type property list" section following this table.
provisioning.taskResult.updatedZones	File	List of Zones where the settings were updated	See the "File type property list" section following this table.

keyName	Type	Description	Range
provisioning.taskResult.updatedZoneAliases	File	List of Zone Aliases where the settings were updated	See the "File type property list" section following this table.

File type property list

Table 271 LUNPathConfigurationInformation

Data nesting information		Description	Range
value ¹			
	storageDeviceId	Storage device ID	-
	hostPort	WWN/iSCSI name	-
	storagePort	Storage port	-
	lun	LUN	-
	portType	Port type	-
	capacity	Capacity	-
	ldevId	LDEV ID	-
	hostGroupNameOrIscsiTarget	Host Group name/iSCSI target name	-
	hostGroupNumber	Host Group number	-
	hostMode	Host Mode	-
	hostModeOptions	Host Mode options	-
	model	Model	-
	serialNumber	Serial number	-
	ldevLabel	LDEV label	-
	virtualStorageMachineResourceGroupName	Resource Group in Virtual Storage System	-
	virtualModel	Model in Virtual Storage System	-
	virtualSerialNumber	Serial number in Virtual Storage System	-
	resourceGroupName	Virtual Storage Machine Resource Group name	-

Data nesting information		Description	Range
	virtualLdevId	Virtual LDEV ID	-
	configurationManager	Configuration Manager	-
	poolId	Pool ID	-
	asymmetricAccessStatus	ALUA settings	-
1. Repeatable items must be repeated and must include all lower layer tags.			

Table 272 SecondaryVolumeLUNPathConfigurationInformation

Data nesting information		Description	Range
value ¹			
	storageDeviceId	Storage device ID	-
	hostPort	WWN/iSCSI name	-
	storagePort	Storage port	-
	lun	LUN	-
	portType	Port type	-
	capacity	Capacity	-
	ldevId	LDEV ID	-
	hostGroupNameOrIscsiTarget	Host Group name/iSCSI target name	-
	hostGroupNumber	Host Group number	-
	hostMode	Host Mode	-
	hostModeOptions	Host Mode options	-
	model	Model	-
	serialNumber	Serial number	-
	ldevLabel	LDEV label	-
	virtualStorageMachineResourceGroupName	Resource Group in Virtual Storage System	-
	virtualModel	Model in Virtual Storage System	-
	virtualSerialNumber	Serial number in Virtual Storage System	-

Data nesting information		Description	Range
	resourceGroupName	Virtual Storage Machine Resource Group name	-
	virtualLdevId	Virtual LDEV ID	-
	configurationManager	Configuration Manager	-
	poolId	Pool ID	-
	asymmetricAccessStatus	ALUA settings	-
1. Repeatable items must be repeated and must include all lower layer tags.			

Table 273 CopyPairConfigurationInformation

Data nesting information		Description	Range
value ¹			
	copyType	Storage device ID	-
	groupName	WWN/iSCSI name	-
	hostPorts	Storage port	-
	backupHostPorts	LUN	-
	hostGroup	Port type	-
	backupHostGroup	Capacity	-
	volumeUsage	LDEV ID	-
	pairName	Host Group name/iSCSI target name	-
	pvolLdevId	Host Group number	-
	svolLdevId	Host Mode	-
	storageSystemModel	Host Mode options	-
	storageSystemSerialNumber	Model	-
	pvolVirtualLdevId	Serial number	-
	svolVirtualLdevId	LDEV label	-
	virtualStorageSystem	Resource Group in Virtual Storage System	-
1. Repeatable items must be repeated and must include all lower layer tags.			

Table 274 CopyPairConfigurationInformation

Data nesting information		Description	Range
value ¹			
	copyType	Copy Type	-
	groupName	Copy Group Name	-
	hostPorts	Target host port which primary volume has allocated to.	-
	backupHostPorts	Target host port which secondary volume has allocated to.	-
	hostGroup	Primary Host Group	-
	backupHostGroup	Secondary Host Group	-
	volumeUsage	Volume Usage	-
	pairName	Copy Pair Name	-
	pvolLdevId	Primary LDEV ID (in hexadecimal)	-
	svolLdevId	Secondary LDEV ID (in hexadecimal)	-
	storageSystemModel	Storage System Model	-
	storageSystemSerialNumber	Storage System Serial No.	-
	pvolVirtualLdevId	Primary Virtual LDEV ID	-
	svolVirtualLdevId	Secondary Virtual LDEV ID	-
	virtualStorageSystem	Virtual Storage System Name	-
1. Repeatable items must be repeated and must include all lower layer tags.			

Table 275 provisioning.taskResult.zoneConfiguration

Data nesting information		Description	Range
value ¹		List of new Zone Configurations	
	name	Name of new Zone Configuration	-
	bnaname	Name of BNA that manages the settings	-
	fabricName	Name of Fabric where the settings exist	-

Data nesting information		Description	Range
	zoneNames ¹	Zone to be added to the created Zone Configuration	-
1. Repeatable items must be repeated and must include all lower layer tags.			

Table 276 provisioning.taskResult.zoneConfiguration

Data nesting information		Description	Range
value ¹		List of new Zone Configurations	
	name	Name of new Zone Configuration	-
	bnaname	Name of BNA that manages the settings	-
	fabricName	Name of Fabric where the settings exist	-
	zoneNames ¹	Zone to be added to the created Zone Configuration	-
1. Repeatable items must be repeated and must include all lower layer tags.			

Table 277 provisioning.taskResult.createdZones

Data nesting information		Description	Range
value ¹		List of new Zone	
	name	Name of new Zone	-
	bnaname	Name of BNA that manages the settings	-
	fabricName	Name of Fabric where the settings exist	-
	aliasNames ¹	Zone alias to be added to the created Zone	-
	memberNames ¹	WWN of the port added to the created Zone	-
1. Repeatable items must be repeated and must include all lower layer tags.			

Table 278 provisioning.taskResult.createdZoneAliases

Data nesting information		Description	Range
value ¹		List of new Zone aliases	
	name	Name of new Zone alias	-
	bnaname	Name of BNA that manages the settings	-
	fabricName	Name of Fabric where the settings exist	-
	memberNames ¹	WWN of the port added to the created Zone	-
1. Repeatable items must be repeated and must include all lower layer tags.			

Table 279 provisioning.taskResult.updatedZoneConfigurations

Data nesting information		Description	Range
value ¹		List of new Zone Configuration where the settings were updated	
	name	Name of new Zone Configuration where the settings were updated	-
	bnaname	Name of BNA that manages the settings	-
	fabricName	Name of Fabric where the settings exist	-
	zoneNames ¹	Name of added Zone	-
1. Repeatable items must be repeated and must include all lower layer tags.			

Table 280 provisioning.taskResult.updatedZones

Data nesting information		Description	Range
value ¹		List of new Zones where the settings were updated	
	name	Name of new Zone where the settings were updated	-
	bnaname	Name of BNA that manages the settings	-

Data nesting information		Description	Range
	fabricName	Name of Fabric where the settings exist	-
	aliasNames ¹	Zone alias to be added to the created Zone	-
	memberNames ¹	WWN of the added port	-
1. Repeatable items must be repeated and must include all lower layer tags.			

Table 281 provisioning.taskResult.updatedZoneAliases

Data nesting information		Description	Range
value ¹		List of new Zone aliases where the settings were updated	
	name	Name of new Zone alias where the settings were updated	-
	bnName	Name of BNA that manages the settings	-
	fabricName	Name of Fabric where the settings exist	-
	memberNames ¹	WWN of the added port	-
1. Repeatable items must be repeated and must include all lower layer tags.			

Allocate volumes with Configuration Manager service properties

Use the following properties to modify or create values for the Allocate volumes with Configuration Manager service.

Allocate volumes with Configuration Manager service (edit)

keyName	Type	Description	Range	Default value
ConfigurationManagerConnection	File	Specify the Configuration Manager Connection.	See the "File type property list" section following this table.	-
StorageSystem	File	Specify the Storage System.	See the "File type property list" section following this table.	-
ResourceGroup	File	Specify the Resource Group.	See the "File type property list" section following this table.	-
Pool	File	Specify the pool.	See the "File type property list" section following this table.	-
CapacityFormat	String	Specify the volume capacity format as Byte or Block	"Byte" or "Block"	"Byte"
VolumeSettings	File	Specify the parameters required to create new volumes.	See the "File type property list" section following this table.	-
ResourceCriteria	File	Specify the resource criteria.	See the "File type property list" section following this table.	-
PortType	String	Specify the port type as Fibre or iSCSI.	"Fibre" or "iSCSI"	"Fibre"
HostGroupSettings	File	Specify the parameters that are needed to create a new Host Group/ iSCSI Target.	See the "File type property list" section following this table.	-

File type property list

Table 282 ConfigurationManagerConnection

Data nesting information		Description	Range
values			
	productName	Product name of registering to Web Service Connection	"ConfigurationManager"
	name	Name	-
	ipAddress	IP address	-
	port	Port	-
	protocol	Protocol	-
	userID	User ID	-
	status	Status of connection	-
	connectedTime	Connected time	-

Table 283 StorageSystem

Data nesting information		Description	Range
values			
	storageDeviceId	Storage Device ID	-
	model	Model	-
	serialNumber	Serial Number	-
	svplp	SVP IP Address	-

Table 284 ResourceGroup

Data nesting information		Description	Range
values			
	resourceGroupId	Resource Group ID	-
	resourceGroupName	Resource Group Name	-
	virtualStorageId	Virtual Storage System ID	-

Table 285 Pool

Data nesting information		Description	Range
values			
	poolId	Pool ID	-
	poolName	Pool name	-
	poolType	Pool Type	-
	usedCapacityRate	Used capacity rate	-
	availableVolumeCapacity	Available Volume capacity	-
	totalPoolCapacity	Total Pool capacity	-
	numOfLdevs	Number of LDEVs	-

Table 286 Volume Settings

Data nesting information		Description	Range
values ¹			
	volumeUsage	Volume usage	A maximum of 64 characters can be entered.
	numberOfVolumes	Number of volumes	1-500
	ldevIdStartsFrom	LDEV ID starts from	0-FFFFFF
	volumeCapacityInMiB ²	Volume capacity	1-
	blockCapacity ³	Volume capacity	96000-
	volumeLabel	Volume label	A maximum of 64 characters can be entered.
	lunStartsFrom	LUN starts from	0-07FF
	virtualLdevIdStartsFrom	Virtual LDEV ID starts from	0-FEFF
<ol style="list-style-type: none"> 1. Repeatable. Repeatable items must be repeated and must include all lower layer tags. 2. When "CapacityFormat" is "Byte", volumeCapacityInMiB can be specified. 3. When "CapacityFormat" is "Block", blockCapacity can be specified. 			

Table 287 ResourceCriteria

Data nesting information				Description	Range
values ¹					
	storagePortCriteria			Storage Port Criteria	-
		expressions		Expressions	-
			name	Name	"Name"
			op	Operation	"Equals", "Not Equals", "Starts With", "Ends With"
			value	Value	-
		join		Join condition of the Expressions	"All", "Any"
1. Repeatable. Repeatable items must be repeated and must include all lower layer tags.					

Table 288 HostGroupSettings

Data nesting information		Description	Range	Remarks
values ¹				
	hostGroupName	Host Group name	A maximum of 64 characters can be entered.	When "PortType" is "Fibre", hostGroupName can be specified.
	iScsiTargetName	iSCSI target name	A maximum of 32 characters can be entered.	When "PortType" is "iSCSI", iScsiTargetName can be specified.
	wwnSettings ¹	WWN settings		When "PortType" is "Fibre", wwnSettings can be specified.
	wwn	WWN	A maximum of 16 characters is allowed in hexadecimal.	-
	wwnNickname	WWN nickname	A maximum of 64 characters can be entered.	-

Data nesting information		Description	Range	Remarks
	iScsiSettings ¹	iSCSI settings		When "PortType" is "iSCSI", iScsiSettings can be specified.
	iScsiName	iSCSI name	Specify in iqn format or eui format. -iqn format: Specify 5-223 characters by using the following characters: a-z,0-9,.,-, : - eui format: Specify 20 characters in hexadecimal.	-
	iScsiNickName	iSCSI nickname	A maximum of 32 characters can be entered.	-
	hostMode	Host Mode	"HP-UX", "SOLARIS", "AIX", "WIN", "LINUX/IRIX", "TRU64", "OVMS", "NETWARE", "VMWARE", "VMWARE_EX", "WIN_EX"	See <i>Values that can be specified in the hostmode parameter in the Hitachi Command Suite CLI Reference Guide.</i>
	hostModeOptions	Host Mode options	See <i>Values that can be specified in the hostmodeoptions parameter in the Hitachi Command Suite CLI Reference Guide.</i>	-
1. Repeatable. Repeatable items must be repeated and must include all lower layer tags.				

Allocate volumes with Configuration Manager service (submit)

keyName	Type	Description	Range	Default value
ConfigurationManagerConnection	File	Specify the Configuration Manager Connection.	See the "File type property list" section following this table.	-

keyName	Type	Description	Range	Default value
StorageSystem	File	Specify the Storage System.	See the "File type property list" section following this table.	-
ResourceGroup	File	Specify the Resource Group.	See the "File type property list" section following this table.	-
Pool	File	Specify the pool.	See the "File type property list" section following this table.	-
CapacityFormat	String	Specify the volume capacity format as Byte or Block	"Byte" or "Block"	"Byte"
VolumeSettings	File	Specify the parameters required to create new volumes.	See the "File type property list" section following this table.	-
ResourceCriteria	File	Specify the resource criteria.	See the "File type property list" section following this table.	-
PortType	String	Specify the port type as Fibre or iSCSI.	"Fibre" or "iSCSI"	"Fibre"
HostGroupSettings	File	Specify the parameters that are needed to create a new Host Group/ iSCIS Target.	See the "File type property list" section following this table.	-

File type property list

Table 289 ConfigurationManagerConnection

Data nesting information		Description	Range
values			
	productName	Product name of registering to Web Service Connection	"ConfigurationManager"
	name	Name	-
	ipAddress	IP address	-
	port	Port	-
	protocol	Protocol	-
	userID	User ID	-
	status	Status of connection	-
	connectedTime	Connected time	-

Table 290 StorageSystem

Data nesting information		Description	Range
values			
	storageDeviceId	Storage Device ID	-
	model	Model	-
	serialNumber	Serial Number	-
	svplp	SVP IP Address	-

Table 291 ResourceGroup

Data nesting information		Description	Range
values			
	resourceGroupId	Resource Group ID	-
	resourceGroupName	Resource Group Name	-
	virtualStorageId	Virtual Storage System ID	-

Table 292 Pool

Data nesting information		Description	Range
values			
	poolId	Pool ID	-
	poolName	Pool name	-
	poolType	Pool Type	-
	usedCapacityRate	Used capacity rate	-
	availableVolumeCapacity	Available Volume capacity	-
	totalPoolCapacity	Total Pool capacity	-
	numOfLdevs	Number of LDEVs	-

Table 293 Volume Settings

Data nesting information		Description	Range
values ¹			
	volumeUsage	Volume usage	A maximum of 64 characters can be entered.
	numberOfVolumes	Number of volumes	1-500
	ldevIdStartsFrom	LDEV ID starts from	0-FFFFFF
	volumeCapacityInMiB ²	Volume capacity	1-
	blockCapacity ³	Volume capacity	96000-
	volumeLabel	Volume label	A maximum of 64 characters can be entered.
	lunStartsFrom	LUN starts from	0-07FF
	virtualLdevIdStartsFrom	Virtual LDEV ID starts from	0-FEFF
<ol style="list-style-type: none"> 1. Repeatable. Repeatable items must be repeated and must include all lower layer tags. 2. When "CapacityFormat" is "Byte", volumeCapacityInMiB can be specified. 3. When "CapacityFormat" is "Block", blockCapacity can be specified. 			

Table 294 ResourceCriteria

Data nesting information				Description	Range
values ¹					
	storagePortCriteria			Storage Port Criteria	-
		expressions		Expressions	-
			name	Name	"Name"
			op	Operation	"Equals", "Not Equals", "Starts With", "Ends With"
			value	Value	-
		join		Join condition of the Expressions	"All", "Any"
1. Repeatable. Repeatable items must be repeated and must include all lower layer tags.					

Table 295 HostGroupSettings

Data nesting information		Description	Range	Remarks
values ¹				
	hostGroupName	Host Group name	A maximum of 64 characters can be entered.	When "PortType" is "Fibre", hostGroupName can be specified.
	iScsiTargetName	iSCSI target name	A maximum of 32 characters can be entered.	When "PortType" is "iSCSI", iScsiTargetName can be specified.
	wwnSettings ¹	WWN settings		When "PortType" is "Fibre", wwnSettings can be specified.
	wwn	WWN	A maximum of 16 characters is allowed in hexadecimal.	-
	wwnNickname	WWN nickname	A maximum of 64 characters can be entered.	-

Data nesting information		Description	Range	Remarks
	iScsiSettings ¹	iSCSI settings		When "PortType" is "iSCSI", iScsiSettings can be specified.
	iScsiName	iSCSI name	Specify in iqn format or eui format. -iqn format: Specify 5-223 characters by using the following characters: a-z,0-9,.,-, : - eui format: Specify 20 characters in hexadecimal.	-
	iScsiNickName	iSCSI nickname	A maximum of 32 characters can be entered.	-
	hostMode	Host Mode	"HP-UX", "SOLARIS", "AIX", "WIN", "LINUX/IRIX", "TRU64", "OVMS", "NETWARE", "VMWARE", "VMWARE_EX", "WIN_EX"	See <i>Values that can be specified in the hostmode parameter in the Hitachi Command Suite CLI Reference Guide.</i>
	hostModeOptions	Host Mode options	See <i>Values that can be specified in the hostmodeoptions parameter in the Hitachi Command Suite CLI Reference Guide.</i>	-
1. Repeatable. Repeatable items must be repeated and must include all lower layer tags.				

Allocate volumes with Configuration Manager service (task details)

keyName	Type	Description	Range
LUNPathConfigurationInformation	File	Stores the allocated LUN path information from the volume allocation results.	See the "File type property list" section following this table.

File type property list

Table 296 LUNPathConfigurationInformation

Data nesting information		Description	Range
value ¹			
	storageDeviceId	Storage device ID	-
	volumeUsage	Volume Usage	-
	hostPort	WWN/iSCSI name	-
	storagePort	Storage port	-
	lun	LUN	-
	portType	Port type	-
	capacity	Capacity	-
	provisionedCapacity	Provisioned capacity	-
	ldevId	LDEV ID	-
	hostGroupNameOrIscsiTarget	Host Group name/iSCSI target name	-
	hostGroupNumber	Host Group number	-
	hostMode	Host Mode	-
	hostModeOptions	Host Mode options	-
	model	Model	-
	serialNumber	Serial number	-
	ldevLabel	LDEV label	-
	virtualStorageMachineResourceGroupName	Resource Group in Virtual Storage System	-
	virtualModel	Model in Virtual Storage System	-
	virtualSerialNumber	Serial number in Virtual Storage System	-
	resourceGroupName	Virtual Storage Machine Resource Group name	-
	virtualLdevId	Virtual LDEV ID	-
	configurationManager	Configuration Manager	-
	poolId	Pool ID	-

Data nesting information		Description	Range
	poolName	Pool name	-
	asymmetricAccessStatus	ALUA settings	-
1. Repeatable Repeatable items must be repeated and must include all lower layer tags.			

Allocate Volumes with Remote Replication (Global-Active Device) service properties

Use the following properties to modify or create values for the Allocate volumes with remote replication (global-active device) service.

Allocate Volumes with Remote Replication (global-active device) (edit)

KeyName	Type	Description	Range	Default Value
ConfigurationManagerConnection	file	Specify the Ops Center API Configuration Manager connection for P-Vols.	See the following File type property list	-
StorageSystem	file	Specify the storage system for P-Vols.	See the following File type property list	-
ExistingOrCreateNewVolume	string	Specify whether to use existing volumes or create new ones.	"New Volumes" or "Existing Volumes"	New Volumes
ResourceGroupSelection	string	Specify whether to select resource group at volume allocation. If you select 'Meta resource', then the meta resource group will be selected.	"Meta resource" or "Manual"	Manual

KeyName	Type	Description	Range	Default Value
ResourceGroup	file	Specify the Resource Group for P-Vols.	See the following File type property list	-
PoolSelection	string	Specify whether to select pool at volume allocation. If you select 'Automatic', then a pool will be selected automatically.	"Automatic" or "Manual"	Automatic
Pool	file	Specify the pool for P-Vols.	See the following File type property list	-
CapacityFormat	string	Specify the volume capacity format as Byte or Block.	"Byte" or "Block"	Byte
VolumeSettings	file	Specify the parameters required to create new volumes for P-Vols.	See the following File type property list	-
VolumeFilter	file	Specify conditions for filtering the candidate volumes. Not all candidates are displayed when there are many candidate volumes. Specify the conditions to narrow down the volume list.	See the following File type property list	-
VolumeFilterJoinType	string	Specify the source volume filter join type.	"and" or "or"	and
RowsPage	integer	Specify display row per page in the volumes	100 or 500 or 1000 (in dex)	1000

KeyName	Type	Description	Range	Default Value
CurrentPage	integer	Specify number of pages to display in the volumes	1 - Integer maximum value	1
Volumes	file	Specify the volume to be used as the primary volume.	See the following File type property list	-
ResourceCriteria	file	Specify the resource criteria.	See the following File type property list	-
PortType	string	Specify the port type as Fibre or iSCSI.	"Fibre" or "iSCSI"	"Fibre"
HostMode	file	Specify the parameters for creating a new host group.	See the following File type property list	{"hostMode": "WIN_EX", "hostModeOption": []}
NumberOfHosts	string	Select the number of hosts to allocate volume.	"Single" or "Multiple"	"Single"
MultipleHostsPerStoragePort ¹	boolean	Select to share storage ports with multiple hosts.	true or false	false
MultipleHostsPerHostGroup ²	boolean	Select to share host groups with multiple hosts.	true or false	false
HostSettingsForSingleHost ³	file	Specify information about the hosts where the volumes will be allocated.	See the following File type property list	-
HostSettingsForMultiHost ¹	file	Specify information about the hosts where the volumes will be allocated.	See the following File type property list	-

KeyName	Type	Description	Range	Default Value
PrimaryFabricSettingEnabled	boolean	Select this option to enable fabric information collection.	-	false
PrimaryConnectionNames	string	Specify the connection name defined in the Web Service Connections on the Administration tab. Separate multiple values by commas. If this value is omitted, the system uses all connections that are defined for the product name listed in the Web Service Connections.	-	-
PrimaryFabricResourcegroups	string	Specify the switch management server resource group. Separate multiple values by commas.	-	All
PrimaryTargetFabrics	string	Specify the fabric name. Separate multiple values by commas. If this value is omitted, the system uses all the fabrics that the BNA monitors.	-	-

KeyName	Type	Description	Range	Default Value
PrimaryUsingExistingZone	boolean	Specifies whether to select a predefined zone or any connectable path. If you specify True, the system selects paths within the range of the existing Zone setting. If you specify False, the system selects connectable paths regardless of the existing Zone setting.	-	true
PrimaryFabricHopsRestriction	boolean	Determines whether the service will fail if there is no path that matches the specified collection range.	-	false
PrimaryFabricHopsRange	integer	When using the Number of Hops Restriction option, specify the collection range by the number of hops.	0-0	0
PrimaryZoneSettingEnabled	boolean	Select this option to enable the modification of zone settings.	true or false	false

KeyName	Type	Description	Range	Default Value
PrimaryUseExistingZoneAliases	boolean	Specify True to use predefined Zone Aliases regardless of the naming conventions the user specifies. If you specify False, the system selects Zone Aliases that follow the naming conventions. In either case, if there are no existing Zone Aliases, the system creates new Zone Aliases that follow the naming conventions.	true or false	false
PrimaryUpdateActiveZoneConfiguration	boolean	Select this option to add a Zone to the active Zone Configuration.	-	true
PrimaryZoneConfigurationNameToUpdate	string	To add a zone to a Zone Configuration other than the active configuration, specify the name of the Zone Configuration in which to add the zone.	-	-
PrimaryNamingScriptZone	file	Specify the naming convention script that determines the Zone name for the path.	-	-
PrimaryNamingScriptHostZoneAlias	file	Specify the naming convention script that determines the Zone Alias name for the host port.	-	-

KeyName	Type	Description	Range	Default Value
PrimaryNamingScriptStorageZoneAlias	file	Specify the zone information.	-	-
SecondaryConfigurationManagerConnection	file	Specify the Ops Center API Configuration Manager connection for S-Vols.	See the following File type property list	-
SecondaryStorageSystem	file	Specify the Storage System for S-Vols.	See the following File type property list	-
SecondaryResourceGroupSelection	string	Specify whether to select resource group at volume allocation. If you select 'Meta resource', then the meta resource group will be selected.	"Meta resource" or "Manual"	"Manual"
SecondaryResourceGroup	file	Specify the Resource Group for S-Vols.	See the following File type property list	-
SecondaryPoolSelection	string	Specify whether to select pool at volume allocation. If you select 'Automatic', then a pool will be selected automatically.	"Automatic" or "Manual"	"Automatic"
SecondaryPool	file	Specify the pool for S-Vols.	See the following File type property list	-
SecondaryVolumeSettings	file	Specify the parameters required to create new volumes for S-Vols.	See the following File type property list	-

KeyName	Type	Description	Range	Default Value
SecondaryVolumeSettingsForExistingPVol	file	Specify the parameters required to create new volumes.	See the following File type property list	-
SecondaryVolumeFilter	file	Specify conditions for filtering the candidate volumes. Not all candidates are displayed when there are many candidate volumes. Specify the conditions to narrow down the volume list.	See the following File type property list	-
SecondaryVolumeFilterJoinType	string	Specify the source volume filter join type.	"and" or "or"	"and"
SecondaryRowsPage	integer	Specify display row per page in the volumes	100 or 500 or 1000 (in dex)	1000
SecondaryCurrentPage	integer	Specify number of pages to display in the volumes	1 - Integer maximum value	1
SecondaryVolumes	file	Specify the volume to be used as the Secondary Volume.	See the following File type property list	-
SecondaryResourceCriteria	file	Specify the resource criteria.	See the following File type property list	-
SecondaryResourceCriteriaForExistingPVol	file	Specify the resource criteria.	See the following File type property list	-
SecondaryPortType	string	Specify the port type as Fibre or iSCSI.	"Fibre" or "iSCSI"	"Fibre"

KeyName	Type	Description	Range	Default Value
SecondaryHostMode	file	Specify the parameters for creating a new host group.	See the following File type property list	{"hostMode": "WIN_EX", "hostModeOption": []}
SecondaryNumberOfHosts	string	Select the number of hosts to allocate volume.	"Single" or "Multiple"	"Single"
SecondaryMultipleHostsPerStoragePort ¹	boolean	Select to share storage ports with multiple hosts.	true or false	false
SecondaryMultipleHostsPerHostGroup ²	boolean	Select to share host groups with multiple hosts.	true or false	false
SecondaryHostSettingsForSingleHost ³	file	Specify information about the hosts where the volumes will be allocated.	See the following File type property list	-
SecondaryHostSettingsForMultiHost ¹	file	Specify information about the hosts where the volumes will be allocated.	See the following File type property list	-
SecondaryFabricSettingEnabled	boolean	Select this option to enable fabric information collection.	-	false

KeyName	Type	Description	Range	Default Value
SecondaryConnectionNames	string	Specify the connection name defined in the Web Service Connections on the Administration Tab. Separate multiple values by commas. If this value is omitted, the system uses all connections that are defined for the product name listed in the Web Service Connections.	-	-
SecondaryFabricResourcegroups	string	Specify the switch management server resource group. Separate multiple values by commas.	-	All
SecondaryTargetFabrics	string	Specify the fabric name. Separate multiple values by commas. If this value is omitted, the system uses all the fabrics that the BNA monitors.	-	-
SecondaryUsingExistingZone	boolean	Specifies whether to select a predefined zone or any connectable path. If you specify True, the system selects paths within the range of the existing Zone setting. If you specify False, the system selects connectable paths regardless of the existing Zone setting.	-	true

KeyName	Type	Description	Range	Default Value
SecondaryFabricHopsRestriction	boolean	Determines whether the service will fail if there is no path that matches the specified collection range.	-	false
SecondaryFabricHopsRange	integer	When using the Number of Hops Restriction option, specify the collection range by the number of hops.	0-0	0
SecondaryZoneSettingEnabled	boolean	Select this option to enable the modification of zone settings.	-	false
SecondaryUseExistingZoneAliases	boolean	Specify True to use predefined Zone Aliases regardless of the naming conventions the user specifies. If you specify False, the system selects Zone Aliases that follow the naming conventions. In either case, if there are no existing Zone Aliases, the system creates new Zone Aliases that follow the naming conventions.	-	false
SecondaryUpdateActiveZoneConfiguration	boolean	Select this option to add a Zone to the active Zone Configuration.	-	true

KeyName	Type	Description	Range	Default Value
SecondaryZoneConfigurationNameToUpdate	string	To add a zone to a Zone Configuration other than the active configuration, specify the name of the Zone Configuration in which to add the zone.	-	-
SecondaryNamingScriptZone	file	Specify the naming convention script that determines the Zone name for the path.	-	-
SecondaryNamingScriptHostZoneAlias	file	Specify the naming convention script that determines the Zone Alias name for the host port.	-	-
SecondaryNamingScriptStorageZoneAlias	file	Specify the zone information.		-
ExistingOrCreateNewCopyGroup	string	Specify whether to use an existing copy group or create a new one.	"New Copy Group" or "Existing Copy Group"	New Copy Group
CopyGroupName ⁴	string	Specify the name of the new copy group to create.	The length should be less than 29. The string should consist of the following character set: A-Z,a-z,0-9,-,.,:,@,_ A string beginning with '-' is not allowed.	-
ExistingCopyGroup ⁵	file	Specify the existing copy group.	See the following File type property list	-

KeyName	Type	Description	Range	Default Value
CopyPace ⁶	integer	Specify the copy speed. The larger value you specify the faster the copy speed will be.	1 to 15 (in dex)	3
UseTheNocopyOption	boolean	Specify whether to perform initial copy when creating a pair.	true or false	true
AssignCTG ⁷	boolean	Specify whether to register the new pairs in a consistency group.	true or false	true
CTGIDSelection ⁸	string	Specify whether to select the consistency group ID automatically or manually.	"Auto Selection" or "Manual Selection"	Auto Selection
CTGID ⁹	string	Specify the consistency group ID by using a hexadecimal (base 16) number.	The range of selectable CTG ID is changed due to specified primary and secondary storage systems as follows: <ul style="list-style-type: none"> ▪ VSP G200 0 to F (in hex) ▪ VSP G400, G600, VSP F400, F600, VSP N400, N600 0 to 3F (in hex) 	-

KeyName	Type	Description	Range	Default Value
			<ul style="list-style-type: none"> ▪ VSP E1090, VSP E1090H, VSP E590, VSP E790, VSP E590H, VSP E790H, VSP G130, VSP G350, VSP G370, VSP G700, VSP F350, VSP F370, VSP F700, VSP G800, VSP F800, VSP N800 0 to 7F (in hex) ▪ VSP E990, VSP G900, VSP F900, VSP G1000, VSP G1500, VSP F1500 0 to FF (in hex) ▪ VSP 5100, 5500, 5100H, 5500H, VSP 5200, 5600, 5200H, 5600H 0 to 3FF (in hex) 	

KeyName	Type	Description	Range	Default Value
			When storage models are different between the primary and the secondary, the narrower range takes precedence.	
MUNumberSelection ¹⁰	string	Specify whether to select the MU (mirror unit) number automatically or manually.	"Auto Selection" or "Manual Selection"	Auto Selection
MUNumber ¹¹	string	Specify the MU (mirror unit) number by using a number from 0 to 3.	0 to 3	0
PathGroupIDSelection	string	Specify whether to select the path group ID automatically or manually. If you specify "Auto Selection", 0 is automatically chosen.	"Auto Selection" or "Manual Selection"	Auto Selection
PathGroupID ¹²	string	Specify the path group ID by using a hexadecimal (base 16) number in the range from 00 to FF.	00 to FF (in hex)	00
ReductionForceCopy	boolean	Specify whether to forcibly create a pair for the volume for which the capacity saving function (deduplication and compression) is enabled.	true or false	false

KeyName	Type	Description	Range	Default Value
QuorumDiskId	file	Specify the Quorum disk id.	See the following File type property list	-
<ol style="list-style-type: none"> When "NumberOfHosts" is "Multiple" When "MultipleHostsPerStoragePort" is true When "NumberOfHosts" is "Single" When "ExistingOrCreateNewCopyGroup" is "New Copy Group", CopyGroupName can be specified. When "ExistingOrCreateNewCopyGroup" is "Existing Copy Group", ExistingCopyGroup can be specified. When "ReplicationType" is "Synchronous Remote Clone", CopyPace can be specified. When "ReplicationType" is "Synchronous Remote Clone" or "Global-Active Device" and "ExistingOrCreateNewCopyGroup" is "New Copy Group", AssignCTG can be specified. When "ReplicationType" is "Synchronous Remote Clone" or "Global-Active Device" and "ExistingOrCreateNewCopyGroup" is "New Copy Group" and "AssignCTG" is true, or when "ReplicationType" is "Asynchronous Remote Clone" and "ExistingOrCreateNewCopyGroup" is "New Copy Group", CTGIDSelection can be specified. When "CTGIDSelection" is "Manual Selection", CTGID can be specified. When "ReplicationType" is "Asynchronous Remote Clone" and "ExistingOrCreateNewCopyGroup" is "New Copy Group", MUNumberSelection can be specified. When "MUNumberSelection" is "Manual Selection", MUNumber can be specified. When "PathGroupIDSelection" is "Manual Selection", PathGroupID can be specified. 				

File type property list

Table 297 ConfigurationManagerConnection

Data nesting information		Description	Range
value			
	Product name to register to the Web Service Connection.	Category	ConfigurationManager
	name	Name	-
	ipAddress	IP Address/Host Name	-

Data nesting information		Description	Range
	port	Port	-
	protocol	Protocol	-
	userID	User ID	-
	status	Status	-
	connectedTime	Connected Time	-

Table 298 StorageSystem

Data nesting information		Description	Range
value			
	storageDeviceId	Storage Device ID	-
	model	Model	-
	serialNumber	Serial Number	-
	svplp	SVP IP Address	-

Table 299 ResourceGroup

Data nesting information		Description	Range
value			
	resourceGroupId	Resource group ID	-
	resourceGroupName	Resource group name	-
	virtualStorageID	Virtual storage system ID	-

Table 300 Pool

Data nesting information		Description	Range
value			
	poolId	Pool ID	-
	poolName	Pool name	-
	poolType	Pool type	-

Data nesting information		Description	Range
	usedCapacityRate	Used capacity rate	-
	availableVolumeCapacity	Available volume capacity	-
	totalPoolCapacity	Total pool capacity	-
	numOfLdevs	Number of LDEVs	-

Table 301 VolumeSettings

Data nesting information		Description	Range
value ¹			
	volumeUsage	Volume Usage	A maximum of 64 characters can be entered. The string must consist of only the following characters: A-Z,a-z,0-9,~,!,@,#,\$,%,^,&,(,),_,+,-,=,{,},[,],',,`
	numberOfVolumes	Number of Volumes	1-500
	ldevIdStartsFrom	LDEV ID Starts from	0-FFFFFF
	volumeCapacityInMiB	Volume Capacity	-
	blockCapacity	Volume Capacity	-
	volumeLabel	Volume Label	A maximum of 32 characters can be entered. The string must consist of only the following characters: A-Z,a-z,0-9,!,#,\$,%,&',(,),+,-,,:=,@,[,],^,_`,`{,},~,/,\\
	lunStartsFrom	LUN Starts From	0-07FF
	virtualLdevIdStartsFrom	Virtual LDEV ID Starts From	0-FEFF
1. Repeatable. When you repeat a repeatable item, you must include all lower layer tags in each repeated item.			

Table 302 VolumeFilter

Data nesting information		Description	Range
value ¹			
	field	Field	"LDEV ID (Dec)", "LDEV ID (Hex)", "Label", "Pool ID", "Port ID", "Host Group Name"
	operator	Operator	When you specify "LDEV ID (Dec)" or "LDEV ID (Hex)" or "Pool ID", the following operators can be specified: "=", "<", ">", "<=", ">=", "!=". When you specify "Label" or "Port ID" or "Host Group Name", the following operators can be specified: "=", "!=", "startsWith", "endsWith".
	value	Value	-
1. Repeatable. When you repeat a repeatable item, you must include all lower layer tags in each repeated item.			

Table 303 Volumes

Data nesting information		Description	Range
value ¹			
	ldevId	LDEV ID	-
	virtualLdevId	Virtual LDEV ID	-
	label	Label	-
	resourceGroupId	Resource group ID	-
	poolId	Pool ID	-
	byteFormatCapacity	Capacity	-
	blockCapacity	Block capacity	-
	lun	LUN ID	-
	copyPairAttributes	Copy pair attributes	
1. Repeatable. When you repeat a repeatable item, you must include all lower layer tags in each repeated item.			

Table 304 ResourceCriteria

Data nesting information				Description	Range
value ¹					
	volumeUsage			Volume usage	-
	storagePortCriteria			Storage port criteria	-
		expressions ²		Condition	-
			name	Attribute	"Name"
			op	Operator type	"Equals", "Not Equals", "Starts With", "Ends With"
			value	Value	-
		join		Join condition of the expressions	"All", "Any"
<ol style="list-style-type: none"> 1. Repeatable. When you repeat a repeatable item, you must include all lower layer tags in each repeated item. 2. Select from the volume usage specified in "Volume Settings". 					

Table 305 HostMode

Data nesting information		Description	Range
value			
	hostMode ¹	Host Mode	"HP-UX", "SOLARIS", "AIX", "WIN", "LINUX/IRIX", "TRU64", "OVMS", "NETWARE", "VMWARE", "VMWARE_EX", "WIN_EX"
	hostModeOptions ²	Host Mode Options	-
<ol style="list-style-type: none"> 1. See "Values that can be specified in the hostmode parameter" in the <i>Hitachi Command Suite CLI Reference Guide</i>. 2. See "Values that can be specified in the hostmodeoptions parameter" in the <i>Hitachi Command Suite CLI Reference Guide</i>. 			

Table 306 HostSettingsForSingleHost

Data nesting information			Description	Range
value				

Data nesting information			Description	Range
	hostName		Host name	A maximum of 64 characters can be entered.
	wwnSettings ^{1, 2}			-
		wwn	WWN	16 characters in hexadecimal.
		wwnNickname	WWN nickname	A maximum of 64 characters can be entered. The string must consist of only the following characters: A-Z,a-z,0-9,-,.,:,@,_ The string cannot start with a hyphen (-).
		enableALUA	Enable Asymmetric Logical Unit Access (ALUA)	true or false
		enableHMONonPreferred	Enable HMO non preferred	true or false
	iScsiSettings ^{1, 3}		iSCSI settings	-
		iScsiName	iSCSI name	Specify in iqn format or eui format. -iqn format: Specify 5-223 characters by using the following characters: a-z,0-9,-,.,: - eui format: Specify 20 characters in hexadecimal.
		iScsiNickname	iSCSI nickname	A maximum of 32 characters can be entered. The string must consist of only the following characters: A-Z,a-z,0-9,-,.,:,@,_ The string cannot start with a hyphen (-).
<p>1. Repeatable. When you repeat a repeatable item, you must include all lower layer tags in each repeated item..</p> <p>2. When "PortType" is "Fibre", wwnSettings can be specified.</p>				

Data nesting information	Description	Range
3. When "PortType" is "iSCSI", iScsiSettings can be specified..		

Table 307 HostSettingsForMultiHost

Data nesting information			Description	Range
value				
	hostName		Host name	A maximum of 64 characters can be entered.
	wwnSettings ^{1, 2}			-
		wwn	WWN	16 characters in hexadecimal.
		wwnNickname	WWN nickname	A maximum of 64 characters can be entered. The string must consist of only the following characters: A-Z,a-z,0-9,-,.,:,@,_ The string cannot start with a hyphen (-).
		enableALUA	Enable Asymmetric Logical Unit Access (ALUA)	true or false
		enableHMONonPreferred	Enable HMO non preferred	true or false
	iScsiSettings ^{1, 3}		iSCSI settings	-
		iScsiName	iSCSI name	Specify in iqn format or eui format. -iqn format: Specify 5-223 characters by using the following characters: a-z,0-9,.,-,: - eui format: Specify 20 characters in hexadecimal.

Data nesting information			Description	Range
		iScsiNickname	iSCSI nickname	A maximum of 32 characters can be entered. The string must consist of only the following characters: A-Z,a-z,0-9,-,.,@,_, The string cannot start with a hyphen (-).
<ol style="list-style-type: none"> 1. Repeatable. When you repeat a repeatable item, you must include all lower layer tags in each repeated item.. 2. When "PortType" is "Fibre", wwnSettings can be specified. 3. When "PortType" is "iSCSI", iScsiSettings can be specified.. 				

Table 308 SecondaryConfigurationManagerConnection

Data nesting information		Description	Range
value			
	Product name to register to the Web Service Connection.	Category	ConfigurationManager
	name	Name	-
	ipAddress	IP Address/Host Name	-
	port	Port	-
	protocol	Protocol	-
	userID	User ID	-
	status	Status	-
	connectedTime	Connected Time	-

Table 309 SecondaryStorageSystem

Data nesting information		Description	Range
value			
	storageDeviceId	Storage Device ID	-
	model	Model	-

Data nesting information		Description	Range
	serialNumber	Serial Number	-
	svplp	SVP IP Address	-

Table 310 SecondaryResourceGroup

Data nesting information		Description	Range
value			
	resourceGroupId	Resource group ID	-
	resourceGroupName	Resource group name	-
	virtualStorageID	Virtual storage system ID	-

Table 311 SecondaryPool

Data nesting information		Description	Range
value			
	poolId	Pool ID	-
	poolName	Pool name	-
	poolType	Pool type	-
	usedCapacityRate	Used capacity rate	-
	availableVolumeCapacity	Available volume capacity	-
	totalPoolCapacity	Total pool capacity	-
	numOfLdevs	Number of LDEVs	-

Table 312 SecondaryVolumeSettings

Data nesting information		Description	Range
value ¹			
	volumeUsage ²	Volume Usage	-
	ldevIdStartsFrom	LDEV ID Starts from	0-FFFFFF
	volumeCapacityInMiB	Volume Capacity	-

Data nesting information		Description	Range
	blockCapacity	Volume Capacity	-
	volumeLabel	Volume Label	A maximum of 32 characters can be entered. The string must consist of only the following characters: A-Z,a-z,0-9,!,\$,%,&',(,),+,-,;=,@,[,],^,_,`,{,},~,/,\\
	lunStartsFrom	LUN Starts From	0-07FF
<ol style="list-style-type: none"> 1. Repeatable. When you repeat a repeatable item, you must include all lower layer tags in each repeated item. 2. Select from the volume usage specified in Volume Settings. 			

Table 313 SecondaryVolumeSettingsForExistingPVol

Data nesting information		Description	Range
value ¹			
	PvolLdevId	Primary volume LDEV ID	
	ldevIdStartsFrom	LDEV ID starts from	0-FFFFFF
	volumeLabel	Volume label	A maximum of 32 characters can be entered. The string must consist of the following characters A-Z,a-z,0-9,!,\$,%,&',(,),+,-,;=,@,[,],^,_,`,{,},~,/,\\
	lunStartsFrom	LUN starts from	0-07FF
<ol style="list-style-type: none"> 1. Repeatable. When you repeat a repeatable item, you must include all lower layer tags in each repeated item. 			

Table 314 SecondaryVolumeFilter

Data nesting information		Description	Range
value ¹			
	field	Field	"LDEV ID (Dec)", "LDEV ID (Hex)", "Label", "Pool ID", "Port ID", "Host Group Name"

Data nesting information		Description	Range
	operator	Operator	When you specify "LDEV ID (Dec)" or "LDEV ID (Hex)" or "Pool ID", the following operators can be specified: "=", "<", ">", "<=", ">=", "!=". When you specify "Label" or "Port ID" or "Host Group Name", the following operators can be specified: "=", "!=", "startsWith", "endsWith".
	value	Value	-
1. Repeatable. When you repeat a repeatable item, you must include all lower layer tags in each repeated item.			

Table 315 SecondaryVolumes

Data nesting information		Description	Range
value ¹			
	ldevId	LDEV ID	-
	virtualLdevId	Virtual LDEV ID	-
	label	Label	-
	resourceGroupId	Resource group ID	-
	poolId	Pool ID	-
	byteFormatCapacity	Capacity	-
	blockCapacity	Block capacity	-
	lun	LUN ID	-
	copyPairAttributes	Copy pair attributes	
1. Repeatable. When you repeat a repeatable item, you must include all lower layer tags in each repeated item.			

Table 316 SecondaryResourceCriteria

Data nesting information			Description	Range
value ¹				
	volumeUsage		Volume usage	-
	storagePortCriteria		Storage port criteria	-

Data nesting information				Description	Range
		expressions ¹		Condition	-
			name	Attribute	"Name"
			op	Operator type	"Equals", "Not Equals", "Starts With", "Ends With"
			value	Value	-
		join		Join condition of the expressions	"All", "Any"
1. Repeatable. When you repeat a repeatable item, you must include all lower layer tags in each repeated item.					

Table 317 SecondaryResourceCriteriaForExistingPVol

Data nesting information				Description	Range
value ¹					
	PvolLdevId			Primary volume LDEV ID	-
	storagePortCriteria			Storage port criteria	-
		expressions ¹		Condition	-
			name	Attribute	"Name"
			op	Operator type	"Equals", "Not Equals", "Starts With", "Ends With"
			value	Value	-
		join		Join condition of the expressions	"All", "Any"
1. Repeatable. When you repeat a repeatable item, you must include all lower layer tags in each repeated item.					

Table 318 SecondaryHostMode

Data nesting information		Description	Range
value			

Data nesting information		Description	Range
	hostMode ¹	Host Mode	"HP-UX", "SOLARIS", "AIX", "WIN", "LINUX/IRIX", "TRU64", "OVMS", "NETWARE", "VMWARE", "VMWARE_EX", "WIN_EX"
	hostModeOptions ²	Host Mode Options	-
<p>1. See <i>Values that can be specified in the hostmode parameter</i> in the <i>Hitachi Command Suite CLI Reference Guide</i>.</p> <p>2. See <i>Values that can be specified in the hostmodeoptions parameter</i> in the <i>Hitachi Command Suite CLI Reference Guide</i>.</p>			

Table 319 SecondaryHostSettingsForSingleHost

Data nesting information			Description	Range
value				
	hostName		Host name	A maximum of 64 characters can be entered.
	wwnSettings ^{1, 2}			-
		wwn	WWN	16 characters in hexadecimal.
		wwnNickname	WWN nickname	A maximum of 64 characters can be entered. The string must consist of only the following characters: A-Z,a-z,0-9,-,.,:,@,_ The string cannot start with a hyphen (-).
		enableALUA	Enable Asymmetric Logical Unit Access (ALUA)	true or false
		enableHMONonPreferred	Enable HMO non preferred	true or false
	iScsiSettings ^{1, 3}		iSCSI settings	-

Data nesting information			Description	Range
		iScsiName	iSCSI name	Specify in iqn format or eui format. -iqn format: Specify 5-223 characters by using the following characters: a-z,0-9,.,-,: - eui format: Specify 20 characters in hexadecimal.
		iScsiNickname	iSCSI nickname	A maximum of 32 characters can be entered. The string must consist of only the following characters: A-Z,a-z,0-9,-,.,@,_ The string cannot start with a hyphen (-).
<ol style="list-style-type: none"> 1. Repeatable. When you repeat a repeatable item, you must include all lower layer tags in each repeated item.. 2. When "PortType" is "Fibre", wwnSettings can be specified. 3. When "PortType" is "iSCSI", iScsiSettings can be specified.. 				

Table 320 SecondaryHostSettingsForMultiHost

Data nesting information			Description	Range
value				
	hostName		Host name	A maximum of 64 characters can be entered.
	wwnSettings ^{1, 2}			-
		wwn	WWN	16 characters in hexadecimal.
		wwnNickname	WWN nickname	A maximum of 64 characters can be entered. The string must consist of only the following characters: A-Z,a-z,0-9,-,.,@,_ The string cannot start with a hyphen (-).

Data nesting information			Description	Range
		enableALUA	Enable Asymmetric Logical Unit Access (ALUA)	true or false
		enableHMONonPreferred	Enable HMO non preferred	true or false
	iScsiSettings ^{1, 3}		iSCSI settings	-
		iScsiName	iSCSI name	Specify in iqn format or eui format. -iqn format: Specify 5-223 characters by using the following characters: a-z,0-9,.,-,: - eui format: Specify 20 characters in hexadecimal.
		iScsiNickname	iSCSI nickname	A maximum of 32 characters can be entered. The string must consist of only the following characters: A-Z,a-z,0-9,-,.,@,_ The string cannot start with a hyphen (-).
<p>1. Repeatable. When you repeat a repeatable item, you must include all lower layer tags in each repeated item..</p> <p>2. When "PortType" is "Fibre", wwnSettings can be specified.</p> <p>3. When "PortType" is "iSCSI", iScsiSettings can be specified..</p>				

Table 321 ExistingCopyGroup

Data nesting information		Description	Range
value			
	copyGroupName	Copy group name	-
	muNumber	MU number	-
	localDeviceGroupName	Local device group name	-
	remoteDeviceGroupName	Remote device group name	-

Table 322 QuorumDiskId

Data nesting information		Description	Range
value			
	quorumDiskId	Quorum disk ID	-
	serialNumber	Serial number	-
	storageType	Storage type	-
	primaryStatus	Primary status	-
	secondaryStatus	Secondary status	-

Script specifications**Table 323 NamingScriptZone/NamingScriptHostZoneAlias/
NamingScriptStorageZoneAlias**

Specifications of the script	Description
script	Function that is written in the syntax of ECMAScript 5. The following conditions of arguments and return must be satisfied.
arguments	<p>arguments[0]: The object with the following properties is passed as an argument:</p> <ul style="list-style-type: none"> hostname: Host name hostPortWorldWideName: WWN of HBA. Separator notation is based on BNA. storagePortWorldWideName: WWN of CHA. Separator notation is based on BNA. storageSystemFamily: Display model name of the physical storage system storageSystemName: Name of the physical storage system on Configuration Manager storageSystemSerialNumber: Serial number of physical storage system storagePortName: Display port name of the storage system virtualStorageArrayFamily: Display model name of virtual storage (if non-virtual, "-") virtualStorageSystemName: Name of virtual storage on Configuration Manager (if non-virtual, "-")

Specifications of the script	Description
	<ul style="list-style-type: none"> virtualSerialNumber: Serial number of virtual storage (if non-virtual, "-") serviceProperties: List of the service properties passed to the plug-in
return	<p>Script must return a string that satisfies the following conditions:</p> <ol style="list-style-type: none"> 1. Available characters: Only alphanumeric characters and "_" 2. The first character is alphabetic 3. Zone is up to 60 characters, Zone Alias is up to 64 characters 4. About Zone, the string starting from "LSAN_", "TI_", "QOSHn+_ ", "QOSMn+_ ", "QOSLn_" is not allowed (case ignored. "n" is number.)

Allocate Volumes with Remote Replication (global-active device) (submit)

KeyName	Type	Description	Range	Default Value
ConfigurationManagerConnection	file	Specify the Ops Center API Configuration Manager connection for P-Vols.	See the following File type property list	-
StorageSystem	file	Specify the storage system for P-Vols.	See the following File type property list	-
ExistingOrCreateNewVolume	string	Specify whether to use existing volumes or create new ones.	"New Volumes" or "Existing Volumes"	New Volumes
ResourceGroupSelection	string	Specify whether to select resource group at volume allocation. If you select 'Meta resource', then the meta resource group will be selected.	"Meta resource" or "Manual"	Manual

KeyName	Type	Description	Range	Default Value
ResourceGroup	file	Specify the Resource Group for P-Vols.	See the following File type property list	-
PoolSelection	string	Specify whether to select pool at volume allocation. If you select 'Automatic', then a pool will be selected automatically.	"Automatic" or "Manual"	Automatic
Pool	file	Specify the pool for P-Vols.	See the following File type property list	-
CapacityFormat	string	Specify the volume capacity format as Byte or Block.	"Byte" or "Block"	Byte
VolumeSettings	file	Specify the parameters required to create new volumes for P-Vols.	See the following File type property list	-
VolumeFilter	file	Specify conditions for filtering the candidate volumes. Not all candidates are displayed when there are many candidate volumes. Specify the conditions to narrow down the volume list.	See the following File type property list	-
VolumeFilterJoinType	string	Specify the source volume filter join type.	"and" or "or"	and
RowsPage	integer	Specify display row per page in the volumes	100 or 500 or 1000 (in dex)	1000

KeyName	Type	Description	Range	Default Value
CurrentPage	integer	Specify number of pages to display in the volumes	1 - Integer maximum value	1
Volumes	file	Specify the volume to be used as the primary volume.	See the following File type property list	-
ResourceCriteria	file	Specify the resource criteria.	See the following File type property list	-
PortType	string	Specify the port type as Fibre or iSCSI.	"Fibre" or "iSCSI"	"Fibre"
HostMode	file	Specify the parameters for creating a new host group.	See the following File type property list	{"hostMode": "WIN_EX", "hostModeOption": []}
NumberOfHosts	string	Select the number of hosts to allocate volume.	"Single" or "Multiple"	"Single"
MultipleHostsPerStoragePort ¹	boolean	Select to share storage ports with multiple hosts.	true or false	false
MultipleHostsPerHostGroup ²	boolean	Select to share host groups with multiple hosts.	true or false	false
HostSettingsForSingleHost ³	file	Specify information about the hosts where the volumes will be allocated.	See the following File type property list	-
HostSettingsForMultiHost ¹	file	Specify information about the hosts where the volumes will be allocated.	See the following File type property list	-

KeyName	Type	Description	Range	Default Value
PrimaryFabricSettingEnabled	boolean	Select this option to enable fabric information collection.	-	false
PrimaryConnectionNames	string	Specify the connection name defined in the Web Service Connections on the Administration tab. Separate multiple values by commas. If this value is omitted, the system uses all connections that are defined for the product name listed in the Web Service Connections.	-	-
PrimaryFabricResourcegroups	string	Specify the switch management server resource group. Separate multiple values by commas.	-	All
PrimaryTargetFabrics	string	Specify the fabric name. Separate multiple values by commas. If this value is omitted, the system uses all the fabrics that the BNA monitors.	-	-

KeyName	Type	Description	Range	Default Value
PrimaryUsingExistingZone	boolean	Specifies whether to select a predefined zone or any connectable path. If you specify True, the system selects paths within the range of the existing Zone setting. If you specify False, the system selects connectable paths regardless of the existing Zone setting.	-	true
PrimaryFabricHopsRestriction	boolean	Determines whether the service will fail if there is no path that matches the specified collection range.	-	false
PrimaryFabricHopsRange	integer	When using the Number of Hops Restriction option, specify the collection range by the number of hops.	0-0	0
PrimaryZoneSettingEnabled	boolean	Select this option to enable the modification of zone settings.	true or false	false

KeyName	Type	Description	Range	Default Value
PrimaryUseExistingZoneAliases	boolean	Specify True to use predefined Zone Aliases regardless of the naming conventions the user specifies. If you specify False, the system selects Zone Aliases that follow the naming conventions. In either case, if there are no existing Zone Aliases, the system creates new Zone Aliases that follow the naming conventions.	true or false	false
PrimaryUpdateActiveZoneConfiguration	boolean	Select this option to add a Zone to the active Zone Configuration.	-	true
PrimaryZoneConfigurationNameToUpdate	string	To add a zone to a Zone Configuration other than the active configuration, specify the name of the Zone Configuration in which to add the zone.	-	-
PrimaryNamingScriptZone	file	Specify the naming convention script that determines the Zone name for the path.	-	-
PrimaryNamingScriptHostZoneAlias	file	Specify the naming convention script that determines the Zone Alias name for the host port.	-	-

KeyName	Type	Description	Range	Default Value
PrimaryNamingScriptStorageZoneAlias	file	Specify the zone information.	-	-
SecondaryConfigurationManagerConnection	file	Specify the Ops Center API Configuration Manager connection for S-Vols.	See the following File type property list	-
SecondaryStorageSystem	file	Specify the Storage System for S-Vols.	See the following File type property list	-
SecondaryResourceGroupSelection	string	Specify whether to select resource group at volume allocation. If you select 'Meta resource', then the meta resource group will be selected.	"Meta resource" or "Manual"	"Manual"
SecondaryResourceGroup	file	Specify the Resource Group for S-Vols.	See the following File type property list	-
SecondaryPoolSelection	string	Specify whether to select pool at volume allocation. If you select 'Automatic', then a pool will be selected automatically.	"Automatic" or "Manual"	"Automatic"
SecondaryPool	file	Specify the pool for S-Vols.	See the following File type property list	-
SecondaryVolumeSettings	file	Specify the parameters required to create new volumes for S-Vols.	See the following File type property list	-

KeyName	Type	Description	Range	Default Value
SecondaryVolumeSettingsForExistingPVol	file	Specify the parameters required to create new volumes.	See the following File type property list	-
SecondaryVolumeFilter	file	Specify conditions for filtering the candidate volumes. Not all candidates are displayed when there are many candidate volumes. Specify the conditions to narrow down the volume list.	See the following File type property list	-
SecondaryVolumeFilterJoinType	string	Specify the source volume filter join type.	"and" or "or"	"and"
SecondaryRowsPage	integer	Specify display row per page in the volumes	100 or 500 or 1000 (in dex)	1000
SecondaryCurrentPage	integer	Specify number of pages to display in the volumes	1 - Integer maximum value	1
SecondaryVolumes	file	Specify the volume to be used as the Secondary Volume.	See the following File type property list	-
SecondaryResourceCriteria	file	Specify the resource criteria.	See the following File type property list	-
SecondaryResourceCriteriaForExistingPVol	file	Specify the resource criteria.	See the following File type property list	-
SecondaryPortType	string	Specify the port type as Fibre or iSCSI.	"Fibre" or "iSCSI"	"Fibre"

KeyName	Type	Description	Range	Default Value
SecondaryHostMode	file	Specify the parameters for creating a new host group.	See the following File type property list	{"hostMode": "WIN_EX", "hostModeOption": []}
SecondaryNumberOfHosts	string	Select the number of hosts to allocate volume.	"Single" or "Multiple"	"Single"
SecondaryMultipleHostsPerStoragePort ¹	boolean	Select to share storage ports with multiple hosts.	true or false	false
SecondaryMultipleHostsPerHostGroup ²	boolean	Select to share host groups with multiple hosts.	true or false	false
SecondaryHostSettingsForSingleHost ³	file	Specify information about the hosts where the volumes will be allocated.	See the following File type property list	-
SecondaryHostSettingsForMultiHost ¹	file	Specify information about the hosts where the volumes will be allocated.	See the following File type property list	-
SecondaryFabricSettingEnabled	boolean	Select this option to enable fabric information collection.	-	false

KeyName	Type	Description	Range	Default Value
SecondaryConnectionNames	string	Specify the connection name defined in the Web Service Connections on the Administration Tab. Separate multiple values by commas. If this value is omitted, the system uses all connections that are defined for the product name listed in the Web Service Connections.	-	-
SecondaryFabricResourcegroups	string	Specify the switch management server resource group. Separate multiple values by commas.	-	All
SecondaryTargetFabrics	string	Specify the fabric name. Separate multiple values by commas. If this value is omitted, the system uses all the fabrics that the BNA monitors.	-	-
SecondaryUsingExistingZone	boolean	Specifies whether to select a predefined zone or any connectable path. If you specify True, the system selects paths within the range of the existing Zone setting. If you specify False, the system selects connectable paths regardless of the existing Zone setting.	-	true

KeyName	Type	Description	Range	Default Value
SecondaryFabricHopsRestriction	boolean	Determines whether the service will fail if there is no path that matches the specified collection range.	-	false
SecondaryFabricHopsRange	integer	When using the Number of Hops Restriction option, specify the collection range by the number of hops.	0-0	0
SecondaryZoneSettingEnabled	boolean	Select this option to enable the modification of zone settings.	-	false
SecondaryUseExistingZoneAliases	boolean	Specify True to use predefined Zone Aliases regardless of the naming conventions the user specifies. If you specify False, the system selects Zone Aliases that follow the naming conventions. In either case, if there are no existing Zone Aliases, the system creates new Zone Aliases that follow the naming conventions.	-	false
SecondaryUpdateActiveZoneConfiguration	boolean	Select this option to add a Zone to the active Zone Configuration.	-	true

KeyName	Type	Description	Range	Default Value
SecondaryZoneConfigurationNameToUpdate	string	To add a zone to a Zone Configuration other than the active configuration, specify the name of the Zone Configuration in which to add the zone.	-	-
SecondaryNamingScriptZone	file	Specify the naming convention script that determines the Zone name for the path.	-	-
SecondaryNamingScriptHostZoneAlias	file	Specify the naming convention script that determines the Zone Alias name for the host port.	-	-
SecondaryNamingScriptStorageZoneAlias	file	Specify the zone information.		-
ExistingOrCreateNewCopyGroup	string	Specify whether to use an existing copy group or create a new one.	"New Copy Group" or "Existing Copy Group"	New Copy Group
CopyGroupName ⁴	string	Specify the name of the new copy group to create.	The length should be less than 29. The string should consist of the following character set: A-Z,a-z,0-9,-,.,:,@,_ A string beginning with '-' is not allowed.	-
ExistingCopyGroup ⁵	file	Specify the existing copy group.	See the following File type property list	-

KeyName	Type	Description	Range	Default Value
CopyPace ⁶	integer	Specify the copy speed. The larger value you specify the faster the copy speed will be.	1 to 15 (in dex)	3
UseTheNocopyOption	boolean	Specify whether to perform initial copy when creating a pair.	true or false	true
AssignCTG ⁷	boolean	Specify whether to register the new pairs in a consistency group.	true or false	true
CTGIDSelection ⁸	string	Specify whether to select the consistency group ID automatically or manually.	"Auto Selection" or "Manual Selection"	Auto Selection
CTGID ⁹	string	Specify the consistency group ID by using a hexadecimal (base 16) number.	<p>The range of selectable CTG ID is changed due to specified primary and secondary storage systems as follows:</p> <ul style="list-style-type: none"> ▪ VSP G200 0 to F (in hex) ▪ VSP G400, G600, VSP F400, F600, VSP N400, N600 0 to 3F (in hex) 	-

KeyName	Type	Description	Range	Default Value
			<ul style="list-style-type: none"> ▪ VSP E1090, VSP E1090H, VSP E590, VSP E790, VSP E590H, VSP E790H, VSP G130, VSP G350, VSP G370, VSP G700, VSP F350, VSP F370, VSP F700, VSP G800, VSP F800, VSP N800 0 to 7F (in hex) ▪ VSP E990, VSP G900, VSP F900, VSP G1000, VSP G1500, VSP F1500 0 to FF (in hex) ▪ VSP 5100, 5500, 5100H, 5500H, VSP 5200, 5600, 5200H, 5600H 0 to 3FF (in hex) 	

KeyName	Type	Description	Range	Default Value
			When storage models are different between the primary and the secondary, the narrower range takes precedence.	
MUNumberSelection ¹⁰	string	Specify whether to select the MU (mirror unit) number automatically or manually.	"Auto Selection" or "Manual Selection"	Auto Selection
MUNumber ¹¹	string	Specify the MU (mirror unit) number by using a number from 0 to 3.	0 to 3	0
PathGroupIDSelection	string	Specify whether to select the path group ID automatically or manually. If you specify "Auto Selection", 0 is automatically chosen.	"Auto Selection" or "Manual Selection"	Auto Selection
PathGroupID ¹²	string	Specify the path group ID by using a hexadecimal (base 16) number in the range from 00 to FF.	00 to FF (in hex)	00
ReductionForceCopy	boolean	Specify whether to forcibly create a pair for the volume for which the capacity saving function (deduplication and compression) is enabled.	true or false	false

KeyName	Type	Description	Range	Default Value
QuorumDiskId	file	Specify the Quorum disk id.	See the following File type property list	-
<ol style="list-style-type: none"> 1. When "NumberOfHosts" is "Multiple" 2. When "MultipleHostsPerStoragePort" is true 3. When "NumberOfHosts" is "Single" 4. When "ExistingOrCreateNewCopyGroup" is "New Copy Group", CopyGroupName can be specified. 5. When "ExistingOrCreateNewCopyGroup" is "Existing Copy Group", ExistingCopyGroup can be specified. 6. When "ReplicationType" is "Synchronous Remote Clone", CopyPace can be specified. 7. When "ReplicationType" is "Synchronous Remote Clone" or "Global-Active Device" and "ExistingOrCreateNewCopyGroup" is "New Copy Group", AssignCTG can be specified. 8. When "ReplicationType" is "Synchronous Remote Clone" or "Global-Active Device" and "ExistingOrCreateNewCopyGroup" is "New Copy Group" and "AssignCTG" is true, or when "ReplicationType" is "Asynchronous Remote Clone" and "ExistingOrCreateNewCopyGroup" is "New Copy Group", CTGIDSelection can be specified. 9. When "CTGIDSelection" is "Manual Selection", CTGID can be specified. 10. When "ReplicationType" is "Asynchronous Remote Clone" and "ExistingOrCreateNewCopyGroup" is "New Copy Group", MUNumberSelection can be specified. 11. When "MUNumberSelection" is "Manual Selection", MUNumber can be specified. 12. When "PathGroupIDSelection" is "Manual Selection", PathGroupID can be specified. 				

File type property list

Table 324 ConfigurationManagerConnection

Data nesting information		Description	Range
value			
	Product name to register to the Web Service Connection.	Category	ConfigurationManager
	name	Name	-
	ipAddress	IP Address/Host Name	-

Data nesting information		Description	Range
	port	Port	-
	protocol	Protocol	-
	userID	User ID	-
	status	Status	-
	connectedTime	Connected Time	-

Table 325 StorageSystem

Data nesting information		Description	Range
value			
	storageDeviceId	Storage Device ID	-
	model	Model	-
	serialNumber	Serial Number	-
	svplp	SVP IP Address	-

Table 326 ResourceGroup

Data nesting information		Description	Range
value			
	resourceGroupId	Resource group ID	-
	resourceGroupName	Resource group name	-
	virtualStorageID	Virtual storage system ID	-

Table 327 Pool

Data nesting information		Description	Range
value			
	poolId	Pool ID	-
	poolName	Pool name	-
	poolType	Pool type	-

Data nesting information		Description	Range
	usedCapacityRate	Used capacity rate	-
	availableVolumeCapacity	Available volume capacity	-
	totalPoolCapacity	Total pool capacity	-
	numOfLdevs	Number of LDEVs	-

Table 328 VolumeSettings

Data nesting information		Description	Range
value ¹			
	volumeUsage	Volume Usage	A maximum of 64 characters can be entered. The string must consist of only the following characters: A-Z,a-z,0-9,~,!,@,,\$,%,&,(),_+, -, =, { }, [], ' , , `
	numberOfVolumes	Number of Volumes	1-500
	ldevIdStartsFrom	LDEV ID Starts from	0-FFFFFF
	volumeCapacityInMiB	Volume Capacity	-
	blockCapacity	Volume Capacity	-
	volumeLabel	Volume Label	A maximum of 32 characters can be entered. The string must consist of only the following characters: A-Z,a-z,0-9,!,#,\$,%,&,'(),+,-,:;=,@,[,],^,_`,`{,},~,/, \
	lunStartsFrom	LUN Starts From	0-07FF
	virtualLdevIdStartsFrom	Virtual LDEV ID Starts From	0-FEFF
1. Repeatable. When you repeat a repeatable item, you must include all lower layer tags in each repeated item.			

Table 329 VolumeFilter

Data nesting information		Description	Range
value ¹			
	field	Field	"LDEV ID (Dec)", "LDEV ID (Hex)", "Label", "Pool ID", "Port ID", "Host Group Name"
	operator	Operator	When you specify "LDEV ID (Dec)" or "LDEV ID (Hex)" or "Pool ID", the following operators can be specified: "=", "<", ">", "<=", ">=", "!=". When you specify "Label" or "Port ID" or "Host Group Name", the following operators can be specified: "=", "!=", "startsWith", "endsWith".
	value	Value	-
1. Repeatable. When you repeat a repeatable item, you must include all lower layer tags in each repeated item.			

Table 330 Volumes

Data nesting information		Description	Range
value ¹			
	ldevId	LDEV ID	-
	virtualLdevId	Virtual LDEV ID	-
	label	Label	-
	resourceGroupId	Resource group ID	-
	poolId	Pool ID	-
	byteFormatCapacity	Capacity	-
	blockCapacity	Block capacity	-
	lun	LUN ID	-
	copyPairAttributes	Copy pair attributes	
1. Repeatable. When you repeat a repeatable item, you must include all lower layer tags in each repeated item.			

Table 331 ResourceCriteria

Data nesting information				Description	Range
value ¹					
	volumeUsage			Volume usage	-
	storagePortCriteria			Storage port criteria	-
		expressions ²		Condition	-
			name	Attribute	"Name"
			op	Operator type	"Equals", "Not Equals", "Starts With", "Ends With"
			value	Value	-
		join		Join condition of the expressions	"All", "Any"
<ol style="list-style-type: none"> 1. Repeatable. When you repeat a repeatable item, you must include all lower layer tags in each repeated item. 2. Select from the volume usage specified in "Volume Settings". 					

Table 332 HostMode

Data nesting information		Description	Range
value			
	hostMode ¹	Host Mode	"HP-UX", "SOLARIS", "AIX", "WIN", "LINUX/IRIX", "TRU64", "OVMS", "NETWARE", "VMWARE", "VMWARE_EX", "WIN_EX"
	hostModeOptions ²	Host Mode Options	-
<ol style="list-style-type: none"> 1. See <i>Values that can be specified in the hostmode parameter</i> in the <i>Hitachi Command Suite CLI Reference Guide</i>. 2. See <i>Values that can be specified in the hostmodeoptions parameter</i> in the <i>Hitachi Command Suite CLI Reference Guide</i>. 			

Table 333 HostSettingsForSingleHost

Data nesting information			Description	Range
value				

Data nesting information			Description	Range
	hostName		Host name	A maximum of 64 characters can be entered.
	wwnSettings ^{1, 2}			-
		wwn	WWN	16 characters in hexadecimal.
		wwnNickname	WWN nickname	A maximum of 64 characters can be entered. The string must consist of only the following characters: A-Z,a-z,0-9,-,.,:,@,_ The string cannot start with a hyphen (-).
		enableALUA	Enable Asymmetric Logical Unit Access (ALUA)	true or false
		enableHMONonPreferred	Enable HMO non preferred	true or false
	iScsiSettings ^{1, 3}		iSCSI settings	-
		iScsiName	iSCSI name	Specify in iqn format or eui format. -iqn format: Specify 5-223 characters by using the following characters: a-z,0-9,-,.,: - eui format: Specify 20 characters in hexadecimal.
		iScsiNickname	iSCSI nickname	A maximum of 32 characters can be entered. The string must consist of only the following characters: A-Z,a-z,0-9,-,.,:,@,_ The string cannot start with a hyphen (-).
<p>1. Repeatable. When you repeat a repeatable item, you must include all lower layer tags in each repeated item..</p> <p>2. When "PortType" is "Fibre", wwnSettings can be specified.</p>				

Data nesting information	Description	Range
3. When "PortType" is "iSCSI", iScsiSettings can be specified..		

Table 334 HostSettingsForMultiHost

Data nesting information			Description	Range
value				
	hostName		Host name	A maximum of 64 characters can be entered.
	wwnSettings ^{1, 2}			-
		wwn	WWN	16 characters in hexadecimal.
		wwnNickname	WWN nickname	A maximum of 64 characters can be entered. The string must consist of only the following characters: A-Z,a-z,0-9,-,.,:,@,_ The string cannot start with a hyphen (-).
		enableALUA	Enable Asymmetric Logical Unit Access (ALUA)	true or false
		enableHMONonPreferred	Enable HMO non preferred	true or false
	iScsiSettings ^{1, 3}		iSCSI settings	-
		iScsiName	iSCSI name	Specify in iqn format or eui format. -iqn format: Specify 5-223 characters by using the following characters: a-z,0-9,.,-,: - eui format: Specify 20 characters in hexadecimal.

Data nesting information			Description	Range
		iScsiNickname	iSCSI nickname	A maximum of 32 characters can be entered. The string must consist of only the following characters: A-Z,a-z,0-9,-,.,@,_, The string cannot start with a hyphen (-).
<ol style="list-style-type: none"> 1. Repeatable. When you repeat a repeatable item, you must include all lower layer tags in each repeated item.. 2. When "PortType" is "Fibre", wwnSettings can be specified. 3. When "PortType" is "iSCSI", iScsiSettings can be specified.. 				

Table 335 SecondaryConfigurationManagerConnection

Data nesting information		Description	Range
value			
	Product name to register to the Web Service Connection.	Category	ConfigurationManager
	name	Name	-
	ipAddress	IP Address/Host Name	-
	port	Port	-
	protocol	Protocol	-
	userID	User ID	-
	status	Status	-
	connectedTime	Connected Time	-

Table 336 SecondaryStorageSystem

Data nesting information		Description	Range
value			
	storageDeviceId	Storage Device ID	-
	model	Model	-

Data nesting information		Description	Range
	serialNumber	Serial Number	-
	svplp	SVP IP Address	-

Table 337 SecondaryResourceGroup

Data nesting information		Description	Range
value			
	resourceGroupId	Resource group ID	-
	resourceGroupName	Resource group name	-
	virtualStorageID	Virtual storage system ID	-

Table 338 SecondaryPool

Data nesting information		Description	Range
value			
	poolId	Pool ID	-
	poolName	Pool name	-
	poolType	Pool type	-
	usedCapacityRate	Used capacity rate	-
	availableVolumeCapacity	Available volume capacity	-
	totalPoolCapacity	Total pool capacity	-
	numOfLdevs	Number of LDEVs	-

Table 339 SecondaryVolumeSettings

Data nesting information		Description	Range
value ¹			
	volumeUsage ²	Volume Usage	-
	ldevIdStartsFrom	LDEV ID Starts from	0-FFFFFF
	volumeCapacityInMiB	Volume Capacity	-

Data nesting information		Description	Range
	blockCapacity	Volume Capacity	-
	volumeLabel	Volume Label	A maximum of 32 characters can be entered. The string must consist of only the following characters: A-Z,a-z,0-9,!,\$,%,&',(,),+,-,;=,@,[,],^,_,` ,{,},~,/,\\
	lunStartsFrom	LUN Starts From	0-07FF
<ol style="list-style-type: none"> 1. Repeatable. When you repeat a repeatable item, you must include all lower layer tags in each repeated item. 2. Select from the volume usage specified in Volume Settings. 			

Table 340 SecondaryVolumeSettingsForExistingPVol

Data nesting information		Description	Range
value ¹			
	PvolLdevId	Primary volume LDEV ID	
	ldevIdStartsFrom	LDEV ID starts from	0-FFFFFF
	volumeLabel	Volume label	A maximum of 32 characters can be entered. The string must consist of the following characters A-Z,a-z,0-9,!,\$,%,&',(,),+,-,;=,@,[,],^,_,` ,{,},~,/,\\
	lunStartsFrom	LUN starts from	0-07FF
<ol style="list-style-type: none"> 1. Repeatable. When you repeat a repeatable item, you must include all lower layer tags in each repeated item. 			

Table 341 SecondaryVolumeFilter

Data nesting information		Description	Range
value ¹			
	field	Field	"LDEV ID (Dec)", "LDEV ID (Hex)", "Label", "Pool ID", "Port ID", "Host Group Name"

Data nesting information		Description	Range
	operator	Operator	When you specify "LDEV ID (Dec)" or "LDEV ID (Hex)" or "Pool ID", the following operators can be specified: "=", "<", ">", "<=", ">=", "!=". When you specify "Label" or "Port ID" or "Host Group Name", the following operators can be specified: "=", "!=", "startsWith", "endsWith".
	value	Value	-
1. Repeatable. When you repeat a repeatable item, you must include all lower layer tags in each repeated item.			

Table 342 SecondaryVolumes

Data nesting information		Description	Range
value ¹			
	ldevId	LDEV ID	-
	virtualLdevId	Virtual LDEV ID	-
	label	Label	-
	resourceGroupId	Resource group ID	-
	poolId	Pool ID	-
	byteFormatCapacity	Capacity	-
	blockCapacity	Block capacity	-
	lun	LUN ID	-
	copyPairAttributes	Copy pair attributes	
1. Repeatable. When you repeat a repeatable item, you must include all lower layer tags in each repeated item.			

Table 343 SecondaryResourceCriteria

Data nesting information			Description	Range
value ¹				
	volumeUsage		Volume usage	-
	storagePortCriteria		Storage port criteria	-

Data nesting information				Description	Range
		expressions ¹		Condition	-
			name	Attribute	"Name"
			op	Operator type	"Equals", "Not Equals", "Starts With", "Ends With"
			value	Value	-
		join		Join condition of the expressions	"All", "Any"
1. Repeatable. When you repeat a repeatable item, you must include all lower layer tags in each repeated item.					

Table 344 SecondaryResourceCriteriaForExistingPVol

Data nesting information				Description	Range
value ¹					
	PvolLdevId			Primary volume LDEV ID	-
	storagePortCriteria			Storage port criteria	-
		expressions ¹		Condition	-
			name	Attribute	"Name"
			op	Operator type	"Equals", "Not Equals", "Starts With", "Ends With"
			value	Value	-
		join		Join condition of the expressions	"All", "Any"
1. Repeatable. When you repeat a repeatable item, you must include all lower layer tags in each repeated item.					

Table 345 SecondaryHostMode

Data nesting information		Description	Range
value			

Data nesting information		Description	Range
	hostMode ¹	Host Mode	"HP-UX", "SOLARIS", "AIX", "WIN", "LINUX/IRIX", "TRU64", "OVMS", "NETWARE", "VMWARE", "VMWARE_EX", "WIN_EX"
	hostModeOptions ²	Host Mode Options	-
<p>1. See <i>Values that can be specified in the hostmode parameter</i> in the <i>Hitachi Command Suite CLI Reference Guide</i>.</p> <p>2. See <i>Values that can be specified in the hostmodeoptions parameter</i> in the <i>Hitachi Command Suite CLI Reference Guide</i>.</p>			

Table 346 SecondaryHostSettingsForSingleHost

Data nesting information			Description	Range
value				
	hostName		Host name	A maximum of 64 characters can be entered.
	wwnSettings ^{1, 2}			-
		wwn	WWN	16 characters in hexadecimal.
		wwnNickname	WWN nickname	A maximum of 64 characters can be entered. The string must consist of only the following characters: A-Z,a-z,0-9,-,.,:,@,_ The string cannot start with a hyphen (-).
		enableALUA	Enable Asymmetric Logical Unit Access (ALUA)	true or false
		enableHMONonPreferred	Enable HMO non preferred	true or false
	iScsiSettings ^{1, 3}		iSCSI settings	-

Data nesting information			Description	Range
		iScsiName	iSCSI name	Specify in iqn format or eui format. -iqn format: Specify 5-223 characters by using the following characters: a-z,0-9,.,-,: - eui format: Specify 20 characters in hexadecimal.
		iScsiNickname	iSCSI nickname	A maximum of 32 characters can be entered. The string must consist of only the following characters: A-Z,a-z,0-9,-,.,@,_ The string cannot start with a hyphen (-).
<ol style="list-style-type: none"> 1. Repeatable. When you repeat a repeatable item, you must include all lower layer tags in each repeated item.. 2. When "PortType" is "Fibre", wwnSettings can be specified. 3. When "PortType" is "iSCSI", iScsiSettings can be specified.. 				

Table 347 SecondaryHostSettingsForMultiHost

Data nesting information			Description	Range
value				
	hostName		Host name	A maximum of 64 characters can be entered.
	wwnSettings ^{1, 2}			-
		wwn	WWN	16 characters in hexadecimal.
		wwnNickname	WWN nickname	A maximum of 64 characters can be entered. The string must consist of only the following characters: A-Z,a-z,0-9,-,.,@,_ The string cannot start with a hyphen (-).

Data nesting information			Description	Range
		enableALUA	Enable Asymmetric Logical Unit Access (ALUA)	true or false
		enableHMONonPreferred	Enable HMO non preferred	true or false
	iScsiSettings ^{1, 3}		iSCSI settings	-
		iScsiName	iSCSI name	Specify in iqn format or eui format. -iqn format: Specify 5-223 characters by using the following characters: a-z,0-9,.,-,: - eui format: Specify 20 characters in hexadecimal.
		iScsiNickname	iSCSI nickname	A maximum of 32 characters can be entered. The string must consist of only the following characters: A-Z,a-z,0-9,-,.,@,_ The string cannot start with a hyphen (-).
<p>1. Repeatable. When you repeat a repeatable item, you must include all lower layer tags in each repeated item..</p> <p>2. When "PortType" is "Fibre", wwnSettings can be specified.</p> <p>3. When "PortType" is "iSCSI", iScsiSettings can be specified..</p>				

Table 348 ExistingCopyGroup

Data nesting information		Description	Range
value			
	copyGroupName	Copy group name	-
	muNumber	MU number	-
	localDeviceGroupName	Local device group name	-
	remoteDeviceGroupName	Remote device group name	-

Table 349 QuorumDiskId

Data nesting information		Description	Range
value			
	quorumDiskId	Quorum disk ID	-
	serialNumber	Serial number	-
	storageType	Storage type	-
	primaryStatus	Primary status	-
	secondaryStatus	Secondary status	-

Script specifications**Table 350 NamingScriptZone/NamingScriptHostZoneAlias/
NamingScriptStorageZoneAlias**

Specifications of the script	Description
script	Function that is written in the syntax of ECMAScript 5. The following conditions of arguments and return must be satisfied.
arguments	<p>arguments[0]: The object with the following properties is passed as an argument:</p> <ul style="list-style-type: none"> hostname: Host name hostPortWorldWideName: WWN of HBA. Separator notation is based on BNA. storagePortWorldWideName: WWN of CHA. Separator notation is based on BNA. storageSystemFamily: Display model name of the physical storage system storageSystemName: Name of the physical storage system on Configuration Manager storageSystemSerialNumber: Serial number of physical storage system storagePortName: Display port name of the storage system virtualStorageArrayFamily: Display model name of virtual storage (if non-virtual, "-") virtualStorageSystemName: Name of virtual storage on Configuration Manager (if non-virtual, "-")

Specifications of the script	Description
	<ul style="list-style-type: none"> virtualSerialNumber: Serial number of virtual storage (if non-virtual, "-") serviceProperties: List of the service properties passed to the plug-in
return	<p>Script must return a string that satisfies the following conditions:</p> <ol style="list-style-type: none"> 1. Available characters: Only alphanumeric characters and "_" 2. The first character is alphabetic 3. Zone is up to 60 characters, Zone Alias is up to 64 characters 4. About Zone, the string starting from "LSAN_", "TI_", "QOSHn+_ ", "QOSMn+_ ", "QOSLn_" is not allowed (case ignored. "n" is number.)

Allocate Volumes with Remote Replication (global-active device) (task details)

KeyName	Type	Description	Range
/SmartProvisioningForPVol/ LUNPathConfigurationInformation	file	Stores the allocated LUN path information from the volume allocation results.	See the following File type property list
/SmartProvisioningForSVol/ LUNPathConfigurationInformation	file	Stores the allocated LUN path information from the volume allocation results.	See the following File type property list
CopyPairConfigurationInformation	file	Stores the copy pair information from the replication results.	See the following File type property list

KeyName	Type	Description	Range
/ExecuteZoningConfigurationPvol/ ExecutePvolZoningConfiguration/ ConfigureWWNZoningPvol/ provisioning.taskResult.createdZoneConfigurations	file	Stores the new zone configuration.	See the following File type property list
/ExecuteZoningConfigurationPvol/ ExecutePvolZoningConfiguration/ ConfigureWWNZoningPvol/ provisioning.taskResult.createdZones	file	Stores the new zone information.	See the following File type property list
/ExecuteZoningConfigurationPvol/ ExecutePvolZoningConfiguration/ ConfigureWWNZoningPvol/ provisioning.taskResult.createdZoneAliases	file	Stores the new zone aliases.	See the following File type property list
/ExecuteZoningConfigurationPvol/ ExecutePvolZoningConfiguration/ ConfigureWWNZoningPvol/ provisioning.taskResult.updatedZoneConfigurations	file	Stores the updated zone configuration.	See the following File type property list
/ExecuteZoningConfigurationPvol/ ExecutePvolZoningConfiguration/ ConfigureWWNZoningPvol/ provisioning.taskResult.updatedZones	file	Stores the updated zone information.	See the following File type property list
/ExecuteZoningConfigurationPvol/ ExecutePvolZoningConfiguration/ ConfigureWWNZoningPvol/ provisioning.taskResult.updatedZoneAliases	file	Stores the updated zone aliases.	See the following File type property list
/ExecuteZoningConfigurationSvol/ ExecuteSvolZoningConfiguration/ ConfigureWwnZoningSvol/ provisioning.taskResult.createdZoneConfigurations	file	Stores the new zone configuration.	See the following File type property list
/ExecuteZoningConfigurationSvol/ ExecuteSvolZoningConfiguration/ ConfigureWwnZoningSvol/ provisioning.taskResult.createdZones	file	Stores the new zone information.	See the following File type property list
/ExecuteZoningConfigurationSvol/ ExecuteSvolZoningConfiguration/ ConfigureWwnZoningSvol/ provisioning.taskResult.createdZoneAliases	file	Stores the new zone aliases.	See the following File type property list

KeyName	Type	Description	Range
/ExecuteZoningConfigurationSvol/ ExecuteSvolZoningConfiguration/ ConfigureWwnZoningSvol/ provisioning.taskResult.updatedZoneConfigurations	file	Stores the updated zone configuration.	See the following File type property list
/ExecuteZoningConfigurationSvol/ ExecuteSvolZoningConfiguration/ ConfigureWwnZoningSvol/ provisioning.taskResult.updatedZones	file	Stores the updated zone information.	See the following File type property list
/ExecuteZoningConfigurationSvol/ ExecuteSvolZoningConfiguration/ ConfigureWwnZoningSvol/ provisioning.taskResult.updatedZoneAliases	file	Stores the updated zone aliases.	See the following File type property list

File type property list**Table 351 /SmartProvisioningForPVol/LUNPathConfigurationInformation**

Data nesting information		Description	Range
value ¹			
	storageDeviceId	Storage Device ID	-
	volumeUsage	Volume Usage	-
	hostPort	Host Port	-
	storagePort	Storage Port	-
	lun	LUN	-
	portType	Port Type	-
	capacity	Capacity	-
	provisionedCapacity	Provisioned Capacity	-
	ldevId	LDEV ID	-
	hostGroupNameOrIscsiTarget	Host Group Name/ iSCSI Target	-
	hostGroupNumber	Host Group Number	-
	hostMode	Host Mode	-
	hostModeOptions	Host Mode Options	-

Data nesting information		Description	Range
	model	Model	-
	serialNumber	Serial Number	-
	ldevLabel	LDEV Label	-
	virtualStorageMachineResourceGroupName	Resource Group in Virtual Storage System	-
	parityGroup	Parity Group	-
	attributes	Attributes	-
	resourceGroupName	Resource Group Name	-
	virtualLdevId	Virtual LDEV ID	-
	configurationManager	Configuration Manager	-
	poolId	Pool ID	-
	poolName	Pool Name	-
	asymmetricAccessStatus	ALUA Settings	-
1. Repeatable. When you repeat a repeatable item, you must include all lower layer tags in each repeated item.			

Table 352 /SmartProvisioningForSVol/LUNPathConfigurationInformation

Data nesting information		Description	Range
value ¹			
	storageDeviceId	Storage Device ID	-
	volumeUsage	Volume Usage	-
	hostPort	Host Port	-
	storagePort	Storage Port	-
	lun	LUN	-
	portType	Port Type	-
	capacity	Capacity	-
	provisionedCapacity	Provisioned Capacity	-

Data nesting information		Description	Range
	ldevId	LDEV ID	-
	hostGroupNameOrIscsiTarget	Host Group Name/ iSCSI Target	-
	hostGroupNumber	Host Group Number	-
	hostMode	Host Mode	-
	hostModeOptions	Host Mode Options	-
	model	Model	-
	serialNumber	Serial Number	-
	ldevLabel	LDEV Label	-
	virtualStorageMachineResourceGroupName	Resource Group in Virtual Storage System	-
	parityGroup	Parity Group	-
	attributes	Attributes	-
	resourceGroupName	Resource Group Name	-
	virtualLdevId	Virtual LDEV ID	-
	configurationManager	Configuration Manager	-
	poolId	Pool ID	-
	poolName	Pool Name	-
	asymmetricAccessStatus	ALUA Settings	-
1. Repeatable. When you repeat a repeatable item, you must include all lower layer tags in each repeated item.			

Table 353 CopyPairConfigurationManager

Data nesting information		Description	Range
value ¹			
	copyType	Copy Type	-
	copyGroupName	Copy Group name	-

Data nesting information		Description	Range
	volumeUsage	Target host port which primary volume has allocated to.	-
	copyPairName	Target host port which secondary volume has allocated to.	-
	pvolLdevId	Volume Usage name	-
	pvolVirtualLdevId		-
	localStorageSystemModel		-
	localstorageSystemSerialNumber		-
	localResourceGroupName		-
	svolLdevId	Copy Pair Name	-
	svolVirtualLdevId	LDEV ID of P-Vol	-
	remoteStorageSystemModel	LDEV ID of S-Vol	-
	remoteStorageSystemSerialNumber		-
	remoteResourceGroupName	Storage Array name	-
1. Repeatable. When you repeat a repeatable item, you must include all lower layer tags in each repeated item.			

Table 354 /ExecuteZoningConfigurationPvol/ExecutePvolZoningConfiguration/ConfigureWWNZoningPvol/provisioning.taskResult.createdZoneConfigurations / ExecuteZoningConfigurationSvol/ExecuteSvolZoningConfiguration/ConfigureWwnZoningSvol/provisioning.taskResult.createdZoneConfigurations

Data nesting information		Description	Range
value ¹			
	name	Name	-
	zoneNames	Zone Names	-
	bnaname	BNA Name	-
	fabricName	Fabric Name	-
1. Repeatable. When you repeat a repeatable item, you must include all lower layer tags in each repeated item.			

Table 355 /ExecuteZoningConfigurationPvol/ExecutePvolZoningConfiguration/ConfigureWWNZoningPvol/provisioning.taskResult.createdZones /

**ExecuteZoningConfigurationSvol/ExecuteSvolZoningConfiguration/
ConfigureWwnZoningSvol/provisioning.taskResult.createdZones**

Data nesting information		Description	Range
value ¹			
	name	Name	-
	displayName	Type	-
	aliasNames	Alias Names	-
	memberNames	Member Names	-
	bnaname	BNA Name	-
	fabricName	Fabric Name	-
1. Repeatable. When you repeat a repeatable item, you must include all lower layer tags in each repeated item.			

**Table 356 /ExecuteZoningConfigurationPvol/ExecutePvolZoningConfiguration/
ConfigureWWNZoningPvol/provisioning.taskResult.createdZoneAliases /
ExecuteZoningConfigurationSvol/ExecuteSvolZoningConfiguration/
ConfigureWwnZoningSvol/provisioning.taskResult.createdZoneAliases**

Data nesting information		Description	Range
value ¹			
	name	Name	-
	memberNames	Member Names	-
	bnaname	BNA Name	-
	fabricName	Fabric Name	-
1. Repeatable. When you repeat a repeatable item, you must include all lower layer tags in each repeated item.			

**Table 357 /ExecuteZoningConfigurationPvol/ExecutePvolZoningConfiguration/
ConfigureWWNZoningPvol/provisioning.taskResult.updatedZoneConfigurations /
ExecuteZoningConfigurationSvol/ExecuteSvolZoningConfiguration/
ConfigureWwnZoningSvol/provisioning.taskResult.updatedZoneConfigurations**

Data nesting information		Description	Range
value ¹			
	name	Name	-

Data nesting information		Description	Range
	zoneNames	Zone Names	-
	bnaname	BNA Name	-
	fabricName	Fabric Name	-
1. Repeatable. When you repeat a repeatable item, you must include all lower layer tags in each repeated item.			

**Table 358 /ExecuteZoningConfigurationPvol/ExecutePvolZoningConfiguration/
ConfigureWWNZoningPvol/provisioning.taskResult.updatedZones /
ExecuteZoningConfigurationSvol/ExecuteSvolZoningConfiguration/
ConfigureWwnZoningSvol/provisioning.taskResult.updatedZones**

Data nesting information		Description	Range
value ¹			
	name	Name	-
	type	Type	-
	aliasNames	Alias Names	-
	memberNames	Member Names	-
	bnaname	BNA Name	-
	fabricName	Fabric Name	-
1. Repeatable. When you repeat a repeatable item, you must include all lower layer tags in each repeated item.			

**Table 359 /ExecuteZoningConfigurationPvol/ExecutePvolZoningConfiguration/
ConfigureWWNZoningPvol/provisioning.taskResult.updatedZoneAliases /
ExecuteZoningConfigurationSvol/ExecuteSvolZoningConfiguration/
ConfigureWwnZoningSvol/provisioning.taskResult.updatedZoneAliases**

Data nesting information		Description	Range
value ¹			
	name	Name	-
	memberNames	Member Names	-
	bnaname	BNA Name	-
	fabricName	Fabric Name	-

Data nesting information	Description	Range
1. Repeatable. When you repeat a repeatable item, you must include all lower layer tags in each repeated item.		

Allocate volumes with Smart Provisioning service properties

Use the following properties to modify or create values for the Allocate volumes with Smart Provisioning service.

Allocate Volumes with Smart Provisioning (edit)

KeyName	Type	Description	Range	Default Value
ConfigurationManager Connection	file	Specify the Configuration Manager Connection.	See the following File type property list	-
StorageSelection	string	Specify whether to select storage system at volume allocation. If you specify 'Automatic', then a storage system will be selected automatically.	Automatic, Manual	Automatic
StorageSystem	file	Specify the Storage System.	See the following File type property list	-
ResourceGroupSelection	string	Specify whether to select resource group at volume allocation. If you specify 'Meta resource', then the meta resource group will be selected.	Meta resource, Manual	Meta resource
ResourceGroup	file	Specify the Resource Group.	See the following File type property list	-

KeyName	Type	Description	Range	Default Value
PoolSelection	string	Specify whether to select pool at volume allocation. If you specify 'Automatic', then a pool will be selected automatically.	Automatic, Manual	Automatic
Pool	file	Specify the pool.	See the following File type property list	-
CapacityFormat	string	Select the volume capacity format.	Byte, Block	Byte
VolumeSettings	file	Specify the parameters for creating new volumes.	See the following File type property list	-
ResourceCriteria	file	Specify the resource criteria.	See the following File type property list	-
PerformanceSettingEnabled	string	Select the pool or port based on its capacity, or its capacity and performance history. The performance history consists of BusyRate in the case of pools, and Port Transfer rate in the case of ports.	Capacity, Capacity and Performance history	Capacity
PerformanceProperty	file	Specify the performance property.	See the following File type property list	-
InputType	string	Specify the host input type as Input Host information to add a new host or specify Select Host to use an existing host.	Input Host Information, Select Host	Input Host Information

KeyName	Type	Description	Range	Default Value
PortType	string	Specify the port type as Fibre or iSCSI.	Fibre, iSCSI	Fibre
StorageManagement Connection	file	Specify the host input type as Input Host information to add a new host or specify Select Host to use an existing host.	See the following File type property list	-
HostsFilter	file	Use the filters to display only the source hosts that match the specified criteria.	See the following File type property list	-
JoinHostFiltersBy	string	Use the "and" or the "or" operator to join multiple filters.	and, or	and
HostRowsPerPage	integer	Use the filter to display only the specified number of source hosts.	50-1000	50
HostCurrentPage	integer	Use the filter to display only the specified page number of the rows per page number of source hosts.	-	1
Hosts	file	Select the hosts which allocate volumes.		1
HostMode	file	Specify the parameters for creating a new host group.	See the following File type property list	-
NumberOfHosts	string		Single, Multiple	Single
MultipleHostsPerStoragePort	boolean		True, False	true
MultipleHostsPerHostGroup	boolean		True, False	true

KeyName	Type	Description	Range	Default Value
HostSettingsForSingleHost	file	Specify information about the hosts where the volumes will be allocated.	See the following File type property list	-
HostSettingsForMultiHost	file	Specify information about the hosts where the volumes will be allocated.	See the following File type property list	-
FabricSettingEnabled	boolean	Specifying True enables fabric information collection functionality.	True, False	false
FabricConnectionType	string	Specify the fabric type, either FOS_PrimarySwitch or DCNM to filter the Category in Connections.	FOS_PrimarySwitch, DCNM	-
FabricConnections	file	Specify the connection defined in the Web Service Connections on the Administration Tab. If this value is omitted, the system uses all connections that are defined for the product name listed in the Web Service Connections.	See the following File type property list	-
TargetFabrics	string	Specify the fabric name. Separate multiple values by commas. If omitted, all fabrics defined as FOS_PrimarySwitch or DCNM in Connections will be used.	-	

KeyName	Type	Description	Range	Default Value
UsingExistingZone	boolean	Specifies whether to select a predefined zone or any connectable path. If you specify True, the system selects paths within the range of the existing active Zone setting. If you specify False, the system selects connectable paths regardless of the existing Zone setting.	-	true
FabricHopsRestriction	boolean	Determines whether the service will fail if there is no path that matches the specified collection range.	-	false
FabricHopsRange	integer	When using the Host Restriction option, specify the collection range by the number of hops.	-	0
ZoneSettingEnabled	boolean	Specify True to enable the modify zone settings functionality.	-	false

KeyName	Type	Description	Range	Default Value
UseExistingZoneAliases	boolean	Specify True to use predefined Zone Aliases regardless of the naming conventions the user specifies. If you specify False, the system selects Zone Aliases that follow the naming conventions. In either case, if there are no existing Zone Aliases, the system creates new Zone Aliases that follow the naming conventions.	-	false
UpdateActiveZoneConfiguration	boolean	Specify True to add a Zone to the active Zone Configuration.	-	true
ZoneConfigurationNameToUpdate	string	To add a zone to a Zone Configuration other than the active configuration, specify the name of the Zone Configuration in which to add the zone.	-	-
NamingScriptZone	file	Specify the naming convention script that determines the Zone name for the path.	-	-
NamingScriptHostZoneAlias	file	Specify the naming convention script that determines the Zone Alias name for the host port.	-	-
NamingScriptStorageZoneAlias	file	Specify the zone information.	-	-

File type property list

Table 360 ConfigurationManagerConnection

Data nesting information		Description	Range
value			
	productName	Category	-
	name	Name	-
	ipAddress	IP Address/Host Name	-
	port	Port	-
	protocol	Protocol	-
	userID	User ID	-
	status	Status	-
	connectedTime	Connected Time	-

Table 361 StorageSystem

Data nesting information		Description	Range
value			
	storageDeviceId	Storage Device ID	-
	model	Model	-
	serialNumber	Serial Number	-
	svplp	SVP IP Address	-

Table 362 ResourceGroup

Data nesting information		Description	Range
value			
	resourceGroupId	Resource Group ID	-
	resourceGroupName	Resource Group Name	-
	virtualStorageId	Virtual Storage System ID	-
	virtualStorageMachine	Virtual Storage System	-

Table 363 Pool

Data nesting information		Description	Range
value			
	poolId	Pool ID	-
	poolName	Pool name	-
	poolType	Pool type	-
	usedCapacityRate	Used capacity rate (%)	-
	availableVolumeCapacity	Available capacity	-
	totalPoolCapacity	Total capacity	-
	numOfLdevs	Number of volumes	-

Table 364 VolumeSettings

Data nesting information		Description	Range
value ¹			
	volumeUsage	Volume Usage	1-64 characters. ^[A-Za-z0-9 ~!@#\\\$%\\'&()_\\+ = { }\\ \\] \\.]*\$
	numberOfVolumes	Number of Volumes	1-200
	volumeCapacityInMiB	Volume Capacity	47-268435456
	blockCapacity	Volume Capacity	96000-549755813888
	volumeLabel	Volume Label	max 64 characters. ^[A-Za-z0-9\\.:@_][A-Za-z0-9\\-\\.\\.:@_]*\$
	diskType	Disk type	-
	ldevSetting	LDEV Setting	-
	ldevIdStartsFrom	LDEV ID Starts From	0-16777215
	virtualLdevIdStartsFrom	Virtual LDEV ID Starts From	0-65279
	lunSetting	LUN Setting	-
	lunStartsFrom	LUN Starts From	0-2047

Data nesting information	Description	Range
1. Repeatable. Repeatable items must be repeated and must include all lower layer tags.		

Table 365 ResourceCriteria

Data nesting information	Description	Range
value		
volumeUsage	Volume Usage	-
storagePortCriteria	Storage Port	-
expressions	Expressions	-
items	Expression	-
name	Attribute	["Name"]
op	Operator	["Equals", "Not Equals", "Starts With", "Ends With"]
value	Value	-

Table 366 PoolSelection

Data nesting information	Description	Range
value		
MonitoringConnection	Monitoring Connection	-
productName	Category	-
name	Name	-
ipAddress	IP Address/Host Name	-
port	Port	-
protocol	Protocol	-
userID	User ID	-
status	Status	-
connectedTime	Connected Time	-
BusyRateUpper	Pool BusyRate lower than (%)	1-100

Data nesting information		Description	Range
	TransferRateUpper	Port TransferRate lower than (MBps)	1-2147483647
	SamplingSpan	Performance evaluation window (Days)	1-14

Table 367 StorageManagementConnection

Data nesting information		Description	Range
value			
	productName	Category	-
	name	Name	-
	ipAddress	IP Address/Host Name	-
	port	Port	-
	protocol	Protocol	-
	userID	User ID	-
	status	Status	-
	connectedTime	Connected Time	-

Table 368 HostsFilter

Data nesting information		Description	Range
value ¹			
	key	Key which is used by source volume filter	"Name", "Description", "IP Address", "Protocol", "WWN", "iSCSI Name", "OS Type", "Server Group Name", "Attached Volume Count"
	operator	Operator	"="", "!="", ""start with"", ""ends with""
	value	Value	-
1. Repeatable. Repeatable items must be repeated and must include all lower layer tags.			

Table 369 Hosts

Data nesting information		Description	Range
value			
	serverId	ID	-
	serverName	Name	-
	description	Description	-
	ipAddress	IP Address	-
	protocol	Protocol	-
	wwpns	WWN	-
	iscsiNames	iSCSI Name	-
	osType	OS Type	-
	serverGroupName	Server Group Name	-
	chapUser	CHAP User	-
	attachedVolumeCount	Attached Volume Count	-

Table 370 HostMode

Data nesting information		Description	Range
value ¹			
	hostMode	Host mode	["HP-UX","SOLARIS","AIX","LINUX/IRIX","TRU64","OVMS","NETWARE","VMWARE_EX","WIN_EX"]
	hostModeOption ¹	Host mode options	[2, 6, 7, 12, 13, 14, 15, 22, 23, 25, 33, 39, 40, 41, 42, 43, 48, 49, 50, 51, 52, 54, 57, 60, 61, 63, 65, 67, 68, 69, 71, 72, 73, 78, 80, 81, 82, 83, 88, 96, 97, 100, 102, 105]
1. Repeatable. Repeatable items must be repeated and must include all lower layer tags.			

Table 371 HostSettingsForSingleHost / HostSettingsForMultiHost

Data nesting information		Description	Range
value ¹			
	hostName	Host Name	1-64 characters. ^[A-Za-z0-9\.\:@_][A-Za-z0-9\.\:@_]*\$
	wwnSettings	WWN Settings	-
	items ¹	WWN Setting	-
	wwn	WWN	16 characters. ^[0-9A-Fa-f]*\$
	wwnNickname	WWN Nickname	max 64 characters. ^[A-Za-z0-9\.\:@_][A-Za-z0-9\.\:@_]*\$
	iScsiSettings	iSCSI Settings	-
	items	iSCSI Setting	-
	iScsiName	iSCSI Name	-
	iScsiNickname	iSCSI Nickname	max 32 characters. ^[A-Za-z0-9\.\:@_][A-Za-z0-9\.\:@_]*\$
1. Repeatable. Repeatable items must be repeated and must include all lower layer tags.			

Table 372 FabricConnections

Data nesting information		Description	Range
value			
	productName	Category	-
	name	Name	-
	ipAddress	IP Address/Host Name	-
	port	Port	-
	protocol	Protocol	-
	userID	User ID	-
	status	Status	-
	connectedTime	Connected Time	-

Table 373 ScriptForHostGroupNaming

Specifications of the script	Description
script	Function that is written in the syntax of ECMAScript 5. The following conditions of arguments and return must be satisfied.
arguments	arguments[0]: The object with the following properties is passed as an argument. <ul style="list-style-type: none"> ▪ mold: The ID of the host (Managed Object ID in vCenter) ▪ name: The name of the host. ▪ clusterName: The name of the cluster to which the host belongs. ▪ clusterMold: The ID of the cluster to which the host belongs. (Managed Object ID in vCenter) ▪ ipAddresses: The IP addresses for management of the host. ▪ wwns: The WWNs of the host (: separated hex value)
return	Script must return the string that satisfies the following conditions. <ol style="list-style-type: none"> 1. Available characters: Only alphanumeric characters and “_” 2. The first character is alphabetic 3. Host Group Name is up to 64 characters
example	<pre>function(host) { /** * Following attributes are available. * * - host.moId: string * The ID of the host (Managed Object ID in vCenter) * * - host.name: string * The name of the host. * * - host.clusterName: string * The name of the cluster to which the host belongs. * * - host.clusterMoId: string * The ID of the cluster to which the host belongs. * (Managed Object ID in vCenter) * * - host.ipAddresses: string * The IP addresses for management of the host. * * - host.wwns: [string]</pre>

Specifications of the script	Description
	<pre> * The WWNs of the host (: separated hex value) * */ var hostGroupName = host.name; if (!hostGroupName) { hostGroupName = "HostGroupForDataStore"; } return hostGroupName; } </pre>

Table 374 ScriptForZoneNaming / ScriptForHostZoneAliasNaming / ScriptForStorageZoneAliasing

Specifications of the script	Description
script	<p>Function that is written in the syntax of ECMAScript 5.</p> <p>The following conditions of arguments and return must be satisfied.</p>
arguments	<p>arguments[0]: The object with the following properties is passed as an argument.</p> <ul style="list-style-type: none"> ▪ hostname: Host name ▪ hostPortWorldWideName: WWN of HBA. Separator notation is based on BNA. ▪ storagePortWorldWideName: WWN of CHA. Separator notation is based on BNA. ▪ storageSystemFamily: Display model name of the physical storage system ▪ storageSystemName: Name of physical storage system on Configuration Manager ▪ storageSystemSerialNumber: Serial number of physical storage system ▪ storagePortName: Display port name of the storage system ▪ virtualStorageArrayFamily: Display model name of virtual storage (if non-virtual, "-") ▪ virtualStorageSystemName: Name of virtual storage on Configuration Manager (if non-virtual, "-")

Specifications of the script	Description
	<ul style="list-style-type: none"> virtualSerialNumber: Serial number of virtual storage (if non-virtual, "-") serviceProperties: List of the service properties passed to the plug-in
return	<p>Script must return the string that satisfies the following conditions.</p> <ol style="list-style-type: none"> 1. Available characters: Only alphanumeric characters and "_" 2. The first character is alphabetic 3. Zone is up to 60 characters 4. Zone alias is up to 64 characters 5. About Zone, the string starting from "LSAN_", "TI_", "QOSHn +_", "QOSMn +_", "QOSLn_" is not allowed (case ignored. "n" is number.)
example	<pre>(function(args) { var name; if(! args.virtualSerialNumber args.virtualSerialNumber == "-"){ name = args.hostName + "_" + args.storageSystemName + "_" + args.storagePortName; }else{ name = args.hostName + "_" + args.virtualStorageSystemName + "_" + args.storagePortName; } if (!(name === null typeof(name) == "string" name instanceof String)) { throw new Error("Zone name must be a string: "+ name); } name = name.replace(/[^A-Za-z0-9_]/g, '_'); if(name.length > 60){ throw new Error("Zone name must be within 60 characters: "+ name); } if (/^[A-Z]/i.test(name) == false) { throw new Error("Zone name must start with a alphabet: "+ name); } if (/^LSAN_/i.test(name) /^TI_/i.test(name) / ^QOS[HML][0-9]+_/i.test(name)) { throw new Error("Zone name has the prefix LSAN_, TI_ or QOSxx_ cannot be for normal zone: "+name); } }</pre>

Specifications of the script	Description
	<pre>return name; }}</pre>

Allocate Volumes with Smart Provisioning (submit)

KeyName	Type	Description	Range	Default Value
ConfigurationManager Connection	file	Specify the Configuration Manager Connection.	See the following File type property list	-
StorageSelection	string	Specify whether to select storage system at volume allocation. If you specify 'Automatic', then a storage system will be selected automatically.	Automatic, Manual	Automatic
StorageSystem	file	Specify the Storage System.	See the following File type property list	-
ResourceGroupSelection	string	Specify whether to select resource group at volume allocation. If you specify 'Meta resource', then the meta resource group will be selected.	Meta resource, Manual	Meta resource
ResourceGroup	file	Specify the Resource Group.	See the following File type property list	-
PoolSelection	string	Specify whether to select pool at volume allocation. If you specify 'Automatic', then a pool will be selected automatically.	Automatic, Manual	Automatic

KeyName	Type	Description	Range	Default Value
Pool	file	Specify the pool.	See the following File type property list	-
CapacityFormat	string	Select the volume capacity format.	Byte, Block	Byte
VolumeSettings	file	Specify the parameters for creating new volumes.	See the following File type property list	-
ResourceCriteria	file	Specify the resource criteria.	See the following File type property list	-
PerformanceSettingEnabled	string	Select the pool or port based on its capacity, or its capacity and performance history. The performance history consists of BusyRate in the case of pools, and Port Transfer rate in the case of ports.	Capacity, Capacity and Performance history	Capacity
PerformanceProperty	file	Specify the performance property.	See the following File type property list	-
InputType	string	Specify the host input type as Input Host information to add a new host or specify Select Host to use an existing host.	Input Host Information, Select Host	Input Host Information
PortType	string	Specify the port type as Fibre or iSCSI.	Fibre, iSCSI	Fibre
StorageManagement Connection	file	Specify the host input type as Input Host information to add a new host or specify Select Host to use an existing host.	See the following File type property list	-

KeyName	Type	Description	Range	Default Value
HostsFilter	file	Use the filters to display only the source hosts that match the specified criteria.	See the following File type property list	-
JoinHostFiltersBy	string	Use the "and" or the "or" operator to join multiple filters.	and, or	and
HostRowsPerPage	integer	Use the filter to display only the specified number of source hosts.	50-1000	50
HostCurrentPage	integer	Use the filter to display only the specified page number of the rows per page number of source hosts.	-	1
Hosts	file	Select the hosts which allocate volumes.		1
HostMode	file	Specify the parameters for creating a new host group.	See the following File type property list	-
NumberOfHosts	string		Single, Multiple	Single
MultipleHostsPerStoragePort	boolean		True, False	true
MultipleHostsPerHostGroup	boolean		True, False	true
HostSettingsForSingleHost	file	Specify information about the hosts where the volumes will be allocated.	See the following File type property list	-
HostSettingsForMultiHost	file	Specify information about the hosts where the volumes will be allocated.	See the following File type property list	-

KeyName	Type	Description	Range	Default Value
FabricSettingEnabled	boolean	Specifying True enables fabric information collection functionality.	True, False	false
FabricConnectionType	string	Specify the fabric type, either FOS_PrimarySwitch or DCNM to filter the Category in Connections.	FOS_PrimarySwitch, DCNM	-
FabricConnections	file	Specify the connection defined in the Web Service Connections on the Administration Tab. If this value is omitted, the system uses all connections that are defined for the product name listed in the Web Service Connections.	See the following File type property list	-
TargetFabrics	string	Specify the fabric name. Separate multiple values by commas. If omitted, all fabrics defined as FOS_PrimarySwitch or DCNM in Connections will be used.	-	

KeyName	Type	Description	Range	Default Value
UsingExistingZone	boolean	Specifies whether to select a predefined zone or any connectable path. If you specify True, the system selects paths within the range of the existing active Zone setting. If you specify False, the system selects connectable paths regardless of the existing Zone setting.	-	true
FabricHopsRestriction	boolean	Determines whether the service will fail if there is no path that matches the specified collection range.	-	false
FabricHopsRange	integer	When using the Host Restriction option, specify the collection range by the number of hops.	-	0
ZoneSettingEnabled	boolean	Specify True to enable the modify zone settings functionality.	-	false

KeyName	Type	Description	Range	Default Value
UseExistingZoneAliases	boolean	Specify True to use predefined Zone Aliases regardless of the naming conventions the user specifies. If you specify False, the system selects Zone Aliases that follow the naming conventions. In either case, if there are no existing Zone Aliases, the system creates new Zone Aliases that follow the naming conventions.	-	false
UpdateActiveZoneConfiguration	boolean	Specify True to add a Zone to the active Zone Configuration.	-	true
ZoneConfigurationNameToUpdate	string	To add a zone to a Zone Configuration other than the active configuration, specify the name of the Zone Configuration in which to add the zone.	-	-
NamingScriptZone	file	Specify the naming convention script that determines the Zone name for the path.	-	-
NamingScriptHostZoneAlias	file	Specify the naming convention script that determines the Zone Alias name for the host port.	-	-
NamingScriptStorageZoneAlias	file	Specify the zone information.	-	-

File type property list

Table 375 ConfigurationManagerConnection

Data nesting information		Description	Range
value			
	productName	Category	-
	name	Name	-
	ipAddress	IP Address/Host Name	-
	port	Port	-
	protocol	Protocol	-
	userID	User ID	-
	status	Status	-
	connectedTime	Connected Time	-

Table 376 StorageSystem

Data nesting information		Description	Range
value			
	storageDeviceId	Storage Device ID	-
	model	Model	-
	serialNumber	Serial Number	-
	svplp	SVP IP Address	-

Table 377 ResourceGroup

Data nesting information		Description	Range
value			
	resourceGroupId	Resource Group ID	-
	resourceGroupName	Resource Group Name	-
	virtualStorageId	Virtual Storage System ID	-
	virtualStorageMachine	Virtual Storage System	-

Hitachi Ops Center Automator REST API User and Reference Guide
785

Hitachi Ops Center Automator REST API User and Reference Guide
785

Hitachi Ops Center Automator REST API User and Reference Guide
785

Hitachi Ops Center Automator REST API User and Reference Guide
785

Data nesting information	Description	Range
1. Repeatable. Repeatable items must be repeated and must include all lower layer tags.		

Table 380 ResourceCriteria

Data nesting information	Description	Range
value		
volumeUsage	Volume Usage	-
storagePortCriteria	Storage Port	-
expressions	Expressions	-
items	Expression	-
name	Attribute	["Name"]
op	Operator	["Equals", "Not Equals", "Starts With", "Ends With"]
value	Value	-

Table 381 PoolSelection

Data nesting information	Description	Range
value		
MonitoringConnection	Monitoring Connection	-
productName	Category	-
name	Name	-
ipAddress	IP Address/Host Name	-
port	Port	-
protocol	Protocol	-
userID	User ID	-
status	Status	-
connectedTime	Connected Time	-
BusyRateUpper	Pool BusyRate lower than (%)	1-100

Data nesting information		Description	Range
	TransferRateUpper	Port TransferRate lower than (MBps)	1-2147483647
	SamplingSpan	Performance evaluation window (Days)	1-14

Table 382 StorageManagementConnection

Data nesting information		Description	Range
value			
	productName	Category	-
	name	Name	-
	ipAddress	IP Address/Host Name	-
	port	Port	-
	protocol	Protocol	-
	userID	User ID	-
	status	Status	-
	connectedTime	Connected Time	-

Table 383 HostsFilter

Data nesting information		Description	Range
value ¹			
	key	Key which is used by source volume filter	"Name", "Description", "IP Address", "Protocol", "WWN", "iSCSI Name", "OS Type", "Server Group Name", "Attached Volume Count"
	operator	Operator	"="", "!="", ""start with"", ""ends with""
	value	Value	-
1. Repeatable. Repeatable items must be repeated and must include all lower layer tags.			

Table 384 Hosts

Data nesting information		Description	Range
value			
	serverId	ID	-
	serverName	Name	-
	description	Description	-
	ipAddress	IP Address	-
	protocol	Protocol	-
	wwpns	WWN	-
	iscsiNames	iSCSI Name	-
	osType	OS Type	-
	serverGroupName	Server Group Name	-
	chapUser	CHAP User	-
	attachedVolumeCount	Attached Volume Count	-

Table 385 HostMode

Data nesting information		Description	Range
value ¹			
	hostMode	Host mode	["HP-UX","SOLARIS","AIX","LINUX/IRIX","TRU64","OVMS","NETWARE","VMWARE_EX","WIN_EX"]
	hostModeOption ¹	Host mode options	[2, 6, 7, 12, 13, 14, 15, 22, 23, 25, 33, 39, 40, 41, 42, 43, 48, 49, 50, 51, 52, 54, 57, 60, 61, 63, 65, 67, 68, 69, 71, 72, 73, 78, 80, 81, 82, 83, 88, 96, 97, 100, 102, 105]
1. Repeatable. Repeatable items must be repeated and must include all lower layer tags.			

Table 386 HostSettingsForSingleHost / HostSettingsForMultiHost

Data nesting information		Description	Range
value ¹			
	hostName	Host Name	1-64 characters. ^[A-Za-z0-9\.\:@_][A-Za-z0-9\.\:@_]*\$
	wwnSettings	WWN Settings	-
	items ¹	WWN Setting	-
	wwn	WWN	16 characters. ^[0-9A-Fa-f]*\$
	wwnNickname	WWN Nickname	max 64 characters. ^[A-Za-z0-9\.\:@_][A-Za-z0-9\.\:@_]*\$
	iScsiSettings	iSCSI Settings	-
	items	iSCSI Setting	-
	iScsiName	iSCSI Name	-
	iScsiNickname	iSCSI Nickname	max 32 characters. ^[A-Za-z0-9\.\:@_][A-Za-z0-9\.\:@_]*\$
1. Repeatable. Repeatable items must be repeated and must include all lower layer tags.			

Table 387 FabricConnections

Data nesting information		Description	Range
value			
	productName	Category	-
	name	Name	-
	ipAddress	IP Address/Host Name	-
	port	Port	-
	protocol	Protocol	-
	userID	User ID	-
	status	Status	-
	connectedTime	Connected Time	-

Table 388 ScriptForHostGroupNaming

Specifications of the script	Description
script	Function that is written in the syntax of ECMAScript 5. The following conditions of arguments and return must be satisfied.
arguments	arguments[0]: The object with the following properties is passed as an argument. <ul style="list-style-type: none"> ▪ mold: The ID of the host (Managed Object ID in vCenter) ▪ name: The name of the host. ▪ clusterName: The name of the cluster to which the host belongs. ▪ clusterMold: The ID of the cluster to which the host belongs. (Managed Object ID in vCenter) ▪ ipAddresses: The IP addresses for management of the host. ▪ wwns: The WWNs of the host (: separated hex value)
return	Script must return the string that satisfies the following conditions. <ol style="list-style-type: none"> 1. Available characters: Only alphanumeric characters and “_” 2. The first character is alphabetic 3. Host Group Name is up to 64 characters
example	<pre>function(host) { /** * Following attributes are available. * * - host.moId: string * The ID of the host (Managed Object ID in vCenter) * * - host.name: string * The name of the host. * * - host.clusterName: string * The name of the cluster to which the host belongs. * * - host.clusterMoId: string * The ID of the cluster to which the host belongs. * (Managed Object ID in vCenter) * * - host.ipAddresses: string * The IP addresses for management of the host. * * - host.wwns: [string]</pre>

Specifications of the script	Description
	<pre> * The WWNs of the host (: separated hex value) * */ var hostGroupName = host.name; if (!hostGroupName) { hostGroupName = "HostGroupForDataStore"; } return hostGroupName; } </pre>

Table 389 ScriptForZoneNaming / ScriptForHostZoneAliasNaming / ScriptForStorageZoneAliasing

Specifications of the script	Description
script	<p>Function that is written in the syntax of ECMAScript 5.</p> <p>The following conditions of arguments and return must be satisfied.</p>
arguments	<p>arguments[0]: The object with the following properties is passed as an argument.</p> <ul style="list-style-type: none"> ▪ hostname: Host name ▪ hostPortWorldWideName: WWN of HBA. Separator notation is based on BNA. ▪ storagePortWorldWideName: WWN of CHA. Separator notation is based on BNA. ▪ storageSystemFamily: Display model name of the physical storage system ▪ storageSystemName: Name of physical storage system on Configuration Manager ▪ storageSystemSerialNumber: Serial number of physical storage system ▪ storagePortName: Display port name of the storage system ▪ virtualStorageArrayFamily: Display model name of virtual storage (if non-virtual, "-") ▪ virtualStorageSystemName: Name of virtual storage on Configuration Manager (if non-virtual, "-")

Specifications of the script	Description
	<ul style="list-style-type: none"> virtualSerialNumber: Serial number of virtual storage (if non-virtual, "-") serviceProperties: List of the service properties passed to the plug-in
return	<p>Script must return the string that satisfies the following conditions.</p> <ol style="list-style-type: none"> 1. Available characters: Only alphanumeric characters and "_" 2. The first character is alphabetic 3. Zone is up to 60 characters 4. Zone alias is up to 64 characters 5. About Zone, the string starting from "LSAN_", "TI_", "QOSHn +_", "QOSMn +_", "QOSLn_" is not allowed (case ignored. "n" is number.)
example	<pre>(function(args) { var name; if(! args.virtualSerialNumber args.virtualSerialNumber == "-"){ name = args.hostName + "_" + args.storageSystemName + "_" + args.storagePortName; }else{ name = args.hostName + "_" + args.virtualStorageSystemName + "_" + args.storagePortName; } if (!(name === null typeof(name) == "string" name instanceof String)) { throw new Error("Zone name must be a string: "+ name); } name = name.replace(/[^A-Za-z0-9_]/g, '_'); if(name.length > 60){ throw new Error("Zone name must be within 60 characters: "+ name); } if (/^[A-Z]/i.test(name) == false) { throw new Error("Zone name must start with a alphabet: "+ name); } if (/^LSAN_/i.test(name) /^TI_/i.test(name) / ^QOS[HML][0-9]+_/i.test(name)) { throw new Error("Zone name has the prefix LSAN_, TI_ or QOSxx_ cannot be for normal zone: "+name); } })</pre>

Specifications of the script	Description
	<pre>return name; }}</pre>

Allocate Volumes with Smart Provisioning (task details)

KeyName	Type	Description	Range
LUNPathConfigurationInformation	file	Stores the allocated LUN path information from the volume allocation results.	See the following File type property list
provisioning.taskResult.createdZoneConfigurations	file	Stores the new zone configuration.	See the following File type property list
provisioning.taskResult.createdZones	file	Stores the new zone configuration.	See the following File type property list
provisioning.taskResult.createdZoneAliases	file	Stores the new zone configuration.	See the following File type property list
provisioning.taskResult.updatedZoneConfigurations	file	Stores the updated zone configuration.	See the following File type property list
provisioning.taskResult.updatedZones	file	Stores the updated zone information.	See the following File type property list
provisioning.taskResult.updatedZoneAliases	file	Stores the updated zone aliases.	See the following File type property list

File type property list

Table 390 LUNPathConfigurationInformation

Data nesting information		Description	Range
value ¹			
	hostName	Host Name	-

Data nesting information		Description	Range
	hostPortName	Host Port WWN	-
	portWorldWideName	Storage Port WWN	-
	storageDeviceId	Storage Device ID	-
	portName	Storage Port Name	-
	lun	LUN	-
	portType	Port Type	-
	capacity	Capacity	-
	ldevId	LDEV ID	-
	hostGroupNameOrIscsiTarget	Host Group Name	-
	hostGroupNumber	Host Group Number	-
	hostMode	Host Mode	-
	hostModeOptions	Host Mode Options	-
	storageSystemModel	Storage System Model	-
	storageSystemSerialNumber	Storage System Serial No.	-
	ldevLabel	LDEV Label	-
	virtualStorageMachineResource GroupName	Resource Group Name	-
	virtualLdevId	Virtual LDEV ID	-
	poolId	Pool ID	-
	asymmetricAccessStatus	Asymmetric Access State	-
1. Repeatable. Repeatable items must be repeated and must include all lower layer tags.			

Table 391 provisioning.taskResult.createdZoneConfigurations

Data nesting information		Description	Range
value ¹			
	name	Name	-
	zoneNames	Zone names	-

Data nesting information		Description	Range
	bnaname	Switch Management Server/ FOS_PrimarySwitch	-
	fabricName	Fabric name	-
1. Repeatable. Repeatable items must be repeated and must include all lower layer tags.			

Table 392 provisioning.taskResult.createdZones

Data nesting information		Description	Range
value ¹			
	name	Name	-
	displayName	Type	-
	aliasNames	Alias names	-
	memberNames	Member names	-
	bnaname	Switch Management Server/ FOS_PrimarySwitch	-
	fabricName	Fabric name	-
1. Repeatable. Repeatable items must be repeated and must include all lower layer tags.			

Table 393 provisioning.taskResult.createdZoneAliases

Data nesting information		Description	Range
value ¹			
	name	Name	-
	memberNames	Member names	-
	bnaname	Switch Management Server/ FOS_PrimarySwitch	-
	fabricName	Fabric name	-
1. Repeatable. Repeatable items must be repeated and must include all lower layer tags.			

Table 394 provisioning.taskResult.updatedZoneConfigurations

Data nesting information		Description	Range
value ¹			
	name	Name	-
	zoneNames	Zone names	-
	bnaname	Switch Management Server/ FOS_PrimarySwitch	-
	fabricName	Fabric name	-
1. Repeatable. Repeatable items must be repeated and must include all lower layer tags.			

Table 395 provisioning.taskResult.updatedZones

Data nesting information		Description	Range
value ¹			
	name	Name	-
	displayName	Type	-
	aliasNames	Alias names	-
	memberNames	Member names	-
	bnaname	Switch Management Server/ FOS_PrimarySwitch	-
	fabricName	Fabric name	-
1. Repeatable. Repeatable items must be repeated and must include all lower layer tags.			

Table 396 provisioning.taskResult.updatedZoneAliases

Data nesting information		Description	Range
value ¹			
	name	Name	-
	memberNames	Member names	-
	bnaname	Switch Management Server/ FOS_PrimarySwitch	-
	fabricName	Fabric name	-

Data nesting information	Description	Range
1. Repeatable. Repeatable items must be repeated and must include all lower layer tags.		

Clean up Online Migration Pair service properties

Use the following properties to modify or create values for the Clean up Online Migration Pair service.

Clean up Online Migration Pair service properties (edit)

keyName	Type	Description	Range	Default value
taskRowsPerPage	integer	Specify the number of tasks displayed on the window at one time.	100, 200, 500, 1000	1000
taskCurrentPage	integer	Specify the number of tasks per page displayed in the window.	1 or more	1
targetTaskInfo	file	Select the clean up target task.	See the following File type property list	
storage_lock_total_wait_time	integer	Specify the lock waiting time upper limit when acquiring the storage lock while changing the configuration.	305 - 630720000	604800
responseTimeOut	integer	Specifies the maximum wait time for the response in minutes.	1 - 20160	20160

File type property list

Table 397 TaskInfo

Data nesting information		Description	Range
values			
	instanceID	-	-
	name	-	-
	toDo	-	-
	status	-	-
	startTime	-	-
	completionTime	-	-
	serviceName	-	-
	serviceState	-	-
	submitter	-	-
	notes	-	-

Clean up Online Migration Pair service properties (submit)

keyName	Type	Description	Range	Default value
taskRowsPerPage	integer	Specify the number of tasks displayed on the window at one time.	100, 200, 500, 1000	1000
taskCurrentPage	integer	Specify the number of tasks per page displayed in the window.	1 or more	1
targetTaskInfo	file	Select the clean up target task.	See the following File type property list	

File type property list

Table 398 TaskInfo

Data nesting information		Description	Range
values			
	instanceID	-	-
	name	-	-
	toDo	-	-
	status	-	-
	startTime	-	-
	completionTime	-	-
	serviceName	-	-
	serviceState	-	-
	submitter	-	-
	notes	-	-

Clean up Online Migration Pair service properties (task details)

keyName	Type	Description	Range	Default value
TargetCopyGroupInformation	File	Stores deleted target copy group information.	See the following File type property list	-
TargetCopyPairInformation	File	Stores deleted target copy pairs information.	See the following File type property list	-
TargetDisklessQuorumInformation	File	Stores deleted target diskless quorum information.	See the following File type property list	-
TargetLunInformation	File	Stores deleted target LUNs information.	See the following File type property list	-

keyName	Type	Description	Range	Default value
TargetWWNsIsCSIsInformation	File	Stores deleted target WWNs/iSCSIs information.	See the following File type property list	-
TargetHostGroupsInformation	File	Stores deleted target host groups information.	See the following File type property list	-
TargetVolumesInformation	File	Stores deleted target volumes information.	See the following File type property list	-
SplitFailedCopyPairInformation	File	Stores split failed copy pairs information.	See the following File type property list	-
DeletionFailedCopyGroupInformation	File	Stores deletion failed copy group information.	See the following File type property list	-
DeletionFailedCopyPairInformation	File	Stores deletion failed copy pairs information.	See the following File type property list	-
DeletionFailedDisklessQuorumInformation	File	Stores deletion failed diskless quorum information.	See the following File type property list	-
DeletionFailedLunInformation	File	Stores deletion failed LUNs information.	See the following File type property list	-
DeletionFailedWWNsIsCSISInformation	File	Stores deletion failed WWNs/iSCSI names information.	See the following File type property list	-
RemovalFailedHostGroupsResourceGroupInformation	File	Stores removal information of failed host groups/iSCSI targets from resource group.	See the following File type property list	-

keyName	Type	Description	Range	Default value
DeletionFailedHostGroupsInformation	File	Stores deletion failed host groups/iSCSI targets information.	See the following File type property list	-
UnassignFailedVirtualLDEVsInformation	File	Stores virtual LDEV IDs information for which unassignment failed.	See the following File type property list	-
RemovalFailedLDEVsResourceGroupInformation	File	Stores removal information of failed volumes from resource group.	See the following File type property list	-
SetFailedVirtualLDEVIDsInformation	File	Stores virtual LDEV IDs information for which re-assignment failed.	See the following File type property list	-
DeletionFailedVolumesInformation	File	Stores deletion failed volumes information.	See the following File type property list	-

File type property list

Table 399 TargetCopyGroupInformation

Data nesting information		Description	Range
values			
	copyGroupName	-	-
	objectId	-	-
	remoteStorageDeviceId	-	-
	localDeviceGroupName	-	-

Data nesting information		Description	Range
	remoteDeviceGroupName	-	-

Table 400 TargetCopyPairInformation

Data nesting information		Description	Range
values			
	copyPairName	-	-
	objectId	-	-
	remoteStorageDeviceId	-	-
	copyGroupName	-	-
	localDeviceGroupName	-	-
	remoteDeviceGroupName	-	-
	primaryLdevId	-	-
	secondaryLdevId	-	-
	quorumDiskId	-	-
	storageId	-	-

Table 401 TargetDisklessQuorumInformation

Data nesting information		Description	Range
values			
	quorumDiskId	-	-
	sourceStorageSerial	-	-
	targetStorageSerial	-	-

Table 402 TargetLunInformation

Data nesting information		Description	Range
values			
	objectId	-	-
	portId	-	-
	hostGroupNumber	-	-
	lun	-	-
	ldevId	-	-
	storageId	-	-

Table 403 TargetWWNsiSCSIInformation

Data nesting information		Description	Range
values			
	portId	-	-
	hostGroupNumber	-	-
	hostWwnOrIscsiName	-	-
	storageDeviceId	-	-

Table 404 TargetHostGroupsInformation

Data nesting information		Description	Range
values			
	portId	-	-
	hostGroupNumber	-	-
	hostGroupName	-	-
	storageDeviceId	-	-

Table 405 TargetVolumesInformation

Data nesting information		Description	Range
values			
	ldevId	-	-
	storageDeviceId	-	-

Table 406 SplitFailedCopyPairInformation

Data nesting information		Description	Range
values			
	copyPairName	-	-
	objectId	-	-
	remoteStorageDeviceId	-	-
	copyGroupName	-	-
	localDeviceGroupName	-	-
	remoteDeviceGroupName	-	-
	primaryLdevId	-	-
	secondaryLdevId	-	-
	quorumDiskId	-	-
	storageId	-	-
	message	-	-

Table 407 DeletionFailedCopyGroupInformation

Data nesting information		Description	Range
values			
	copyGroupName	-	-
	objectId	-	-
	remoteStorageDeviceId	-	-

Data nesting information		Description	Range
	localDeviceGroup	-	-
	remoteDeviceGroup	-	-
	storageId	-	-
	message	-	-

Table 408 DeletionFailedCopyPairInformation

Data nesting information		Description	Range
values			
	copyPairName	-	-
	objectId	-	-
	remoteStorageDeviceId	-	-
	copyGroupName	-	-
	localDeviceGroup	-	-
	remoteDeviceGroup	-	-
	primaryLdevId	-	-
	secondaryLdevId	-	-
	quorumDiskId	-	-
	storageId	-	-
	message	-	-

Table 409 DeletionFailedDisklessQuorumInformation

Data nesting information		Description	Range
values			
	quorumDiskId	-	-

Data nesting information		Description	Range
	sourceStorageSerial	-	-
	targetStorageSerial	-	-
	message	-	-

Table 410 DeletionFailedLunInformation

Data nesting information		Description	Range
values			
	objectId	-	-
	portId	-	-
	hostGroupNumber	-	-
	lun	-	-
	ldevId	-	-
	storageId	-	-
	message	-	-

Table 411 DeletionFailedWWNsISCSIsInformation

Data nesting information		Description	Range
values			
	portId	-	-
	hostGroupNumber	-	-
	hostWwnOrIscsiName	-	-
	storageDeviceId	-	-
	message	-	-

Table 412 RemovalFailedHostGroupsResourceGroupInformation

Data nesting information		Description	Range
values			
	resourceGroupId	-	-
	portId	-	-
	hostGroupNumber	-	-
	storageDeviceId	-	-
	message	-	-

Table 413 DeletionFailedHostGroupsInformation

Data nesting information		Description	Range
values			
	portId	-	-
	hostGroupNumber	-	-
	hostGroupName	-	-
	storageDeviceId	-	-
	message	-	-

Table 414 UnassignFailedVirtualLDEVIDsInformation

Data nesting information		Description	Range
values			
	ldevId	-	-
	virtualLdevId	-	-
	storageDeviceId	-	-
	message	-	-

Table 415 RemovalFailedLDEVsResourceGroupInformation

Data nesting information		Description	Range
values			
	resourceGroupId	-	-
	ldevId	-	-
	storageDeviceId	-	-
	message	-	-

Table 416 SetFailedVirtualLDEVsInformation

Data nesting information		Description	Range
values			
	ldevId	-	-
	virtualLdevId	-	-
	storageDeviceId	-	-
	message	-	-

Table 417 DeletionFailedVolumesInformation

Data nesting information		Description	Range
values			
	ldevId	-	-
	storageDeviceId	-	-
	message	-	-

Configure CIFS/NFS for Hitachi

Use the following properties to modify or create values for the Configure CIFS/NFS for Hitachi service.

Configure CIFS/NFS for Hitachi (edit)

keyName	Type	Description	Range	Default value
agentless.connection.type	string	Select the connection type.	"Internal" or "External"	"Internal"
agentless.connection ¹	string	Specify the IP address or host name of the Server/Cluster. The Admin user must add the Server/Cluster host user credentials to the Agentless Remote Connection settings in the Administration tab.	-	-
external.smu.agentless.connection ²	string	Specify the IP address or host name of the SMU Server. The Admin user must add the SMU Server user credentials to the Agentless Remote Connection settings in the Administration tab.	-	-
external.smu.cluster.choices ²	array of composite	Specify the Server/Cluster configuration.	-	-

keyName	Type	Description	Range	Default value
external.smu.cluster.selection ²	string	Select the Server/Cluster name which is specified at clusterName in external.smu.cluster.choices.	-	-
maxConnectionRetryCount	integer	Specify the number of tries or SMU connections. It takes about one minute per retry.	1-60	5
file.system.share.protocol	string	Select the sharing protocol.	"CIFS" or "NFS" or "CIFS & NFS"	CIFS&NFS
create.evs	boolean	Specify whether to create an Enterprise Virtual Server (EVS).	true or false	true
create.file.system	boolean	Specify whether to create a file system.	true or false	true
create.use.or.not.vivol	string	Specify whether to create new virtual volumes, use existing virtual volumes, or do not use any virtual volumes.	"Create Virtual Volume", "Use Existing Virtual Volume" or "Do Not Use Virtual Volume"	Create Virtual Volume
create.share	boolean	Specify whether to create a CIFS share, an NFS export, or both.	true or false	true
vs.security.context	string	Specify whether an EVS uses the global cluster-wide settings or uses individual security settings.	"Global" or "Individual"	Global

keyName	Type	Description	Range	Default value
evs.ip.version	string	Specify the IP Version.	"IPv4" or "IPv6"	IPv4
evs.ipaddress	string	Specify the IPv4 address of the Enterprise Virtual Server (EVS).	Restricted Characters: ^([1-9]?[0-9] 1[0-9]{2} 2[0-4][0-9] 25[0-5])\.{3}([1-9]?[0-9] 1[0-9]{2} 2[0-4][0-9] 25[0-5])\$	-
evs.subnetmask	string	Specify the Subnetmask of the Enterprise Virtual Server (EVS).	Restricted Characters: ^((128 192 224 24[08] 25[245])\.)((0 128 192 224 24[08] 25[245])\.){2}(0 128 192 224 24[08] 25[24])\$	-
evs.ipaddress.for.ipv6	string	Specify the IPv6 address and prefix length of the Enterprise Virtual Server (EVS).	Restricted Characters: ^[0-9a-fA-F:\.V]*\$ Character Length: 1-43	-
evs.port	string	Specify the Port of the Enterprise Virtual Server (EVS).	-	-
evs.label	string	Specify the Enterprise Virtual Server (EVS) label.	Restricted Characters: ^[0-9a-zA-Z\-_]*[a-zA-Z\-_]+[0-9a-zA-Z\-_]*\$ Character Length: 1-15	-
evs.smb.max.version	integer	Specify the maximum version of the SMB.	1 or 2 or 2.1 or 3	2

keyName	Type	Description	Range	Default value
configure.dns.settings	boolean	Specify whether to configure DNS Server Settings.	true or false	false
dns.server.ipaddress	string	Specify the IP address (IPv4 or IPv6) of the DNS Server.	Maximum Length: 39	-
evs.security.mode.cifs.nfs ³	string	Specify the default file system security mode for creating CIFS and NFS.	"Unix (supports Windows)" or "Mixed (Windows and Unix)"	Unix (supports Windows)
evs.security.mode.cifs ³	string	Specify the default file system security mode for creating CIFS only.	"Unix (supports Windows)" or "Mixed (Windows and Unix)"	Unix (supports Windows)
evs.security.mode.nfs ³	string	Specify the default file system security mode creating NFS only.	"Unix (supports Windows)" or "Mixed (Windows and Unix)"	Unix (supports Windows)
configure.active.directory.settings	boolean	Specify whether to configure Active Directory settings.	true or false	false
dc.ipaddress	string	Specify the IP address (IPv4 or IPv6) of the Domain Controller (DC).	-	-
dc.admin.user	string	Specify the Administrator User of the Domain Controller (DC).	-	-

keyName	Type	Description	Range	Default value
dc.admin.password	password	Specify the Administrator Password of the Domain Controller (DC).	-	-
cifs.server.account.name	string	Specify the account name of the CIFS server in Active Directory.	Restricted Characters: ^[0-9a-zA-Z\-\]*[a-zA-Z\-\]*\$ Character Length: 1-15	-
new.location	string	The Active Directory folder in which to create the computer account. By default, the computer account is created in the Computers folder.	-	-
user.groups ³	string	Specify which user groups to add to the CIFS Server Administrators Group.	-	-
add.spn	boolean	Specify whether to modify the Service Principal Names (SPNs) directory property for the Active Directory service account.	true or false	false
spn	string	Specify the Service Principal Names (SPNs).	Character Length: 1-64	-

keyName	Type	Description	Range	Default value
configure.ldap.settings ³	boolean	Specify whether to configure LDAP settings.	true or false	false
ldap.servers ³	composite	Specify the LDAP Server settings.	-	-
ldap.user ³	string	Specify the User for the LDAP Server.	-	-
ldap.password ³	password	Specify the Password for the LDAP Server.	-	-
ldap.domain.name ³	string	Specify the Domain Name of the LDAP Server.	Restricted Characters: ^(?!\S?\.)(\S)*\$	-
ldap.schema ³	string	Select the LDAP schema.	"RFC-2307" or "MS Services for Unix" or "MS Identity Management for Unix" or "MS Active Directory"	RFC-2307
dap.dns.priority ³	string	Select whether the priority is LDAP or DNS.	DNS or LDAP	DNS
file.system.name	string	Specify the file system label.	Character Length: 1-255	-
file.system.pool.name	string	Specify the storage pool.	Character Length: 1-255	-
file.system.evs	string	Specify the existing Enterprise Virtual Server (EVS) label.	-	-
file.system.capacity ⁴	integer	Specify the amount of storage to allocate to the file system in GiB or TiB.	-	-

keyName	Type	Description	Range	Default value
file.system.blocksize.inkib	integer	Select the Block Size of the file system.	32 or 4	32
file.system.allocate.on.demand	string	Select the Allocation Type for the file system.	"Allocate On Demand" or "Allocate Now"	Allocate On Demand
file.system.deduplication	boolean	Specify whether to enable file deduplication.	true or false	false
file.system.security.mode.cifs.nfs	string	Specify the file system security mode to be set when the CIFS and NFS protocol is selected.	"Default (Inherit the parent security)", "Unix (supports Windows)" or "Mixed (Windows and Unix)"	Default (Inherit the parent security)
file.system.security.mode.cifs	string	Specify the file system security mode to be set when the CIFS protocol is selected.	"Default (Inherit the parent security)", "Unix (supports Windows)" or "Mixed (Windows and Unix)"	Default (Inherit the parent security)
file.system.security.mode.nfs	string	Specify the file system security mode to be set when the NFS protocol is selected.	"Default (Inherit the parent security)", "Unix (supports Windows)" or "Mixed (Windows and Unix)"	Default (Inherit the parent security)

keyName	Type	Description	Range	Default value
file.system.email.contact	string	Specify the email addresses for sending email notification when the file system exceeds a size threshold. Ensure that you configure the SMTP settings on the related SMU in advance.	Restricted Characters: ^([^\s"':;<>\\[\]\/\(\),]*)\$ Maximum Length: 512	
file.system.user.quota.defaults	composite	The quota default values define a template that the system uses to automatically generate a quota in response to a file being saved on the file system. If a file is saved, and the respective defaults are set, a user quota is created for each user.		

keyName	Type	Description	Range	Default value
file.system.group.quota.defaults	composite	<p>The quota default values define a template which the system uses to automatically generate a quota in response to a file being saved on the file system. If a file is saved, and the respective defaults are set, each group quota is created for the user's domain respectively. Group quota defaults are created with the Automatically Create Quotas for Domain Users option. Therefore, default quotas for the group Domain Users are also created automatically. By default, every NT user belongs to the group Domain Users, which includes every NT user in the quota unless each user's primary group has been set explicitly. For additional information, see "Setting user/group defaults" in the <i>File Services</i></p>		

keyName	Type	Description	Range	Default value
		<i>Administration Guide.</i>		
vivol.and.quota.common.properties ⁵	composite	Specify common properties for virtual volumes and quotas.	-	-
vivol.and.quota.each.properties ⁵	array of composite	Specify properties of each virtual volume and quota.	Array Range: 1-5	-
file.system.cifs.share.name ⁶	string	Specify the CIFS share name.	Restricted Characters: ^[\\"*\\:;< > ?\\]*\$ Character Length: 1-80	-
file.system.cifs.share.evs	string	Specify the existing Enterprise Virtual Server (EVS) label.	Restricted Characters: ^[0-9a-zA-Z\\-]*[a-zA-Z]+[0-9a-zA-Z\\-]*\$ Character Length: 1-15	
file.system.cifs.share.file.system	string	Specify the existing file system name.	-	-
file.system.cifs.share.qtree.directory.path ⁶	string	Specify the folder to which the CIFS share points.	Restricted Characters: ^[\\"*\\:;< > ?\\]*\$ Character Length: 1-254	\\

keyName	Type	Description	Range	Default value
file.system.cifs.share.access.configuration ⁶	composite	Specify the IP addresses (IPv4 or IPv6) of clients that can access the share (up to 950 characters are allowed in this field). See the IP Address Configuration content in the "CIFS Share Detail" section of the Hitachi NAS online help.	Maximum Length: 950	-

keyName	Type	Description	Range	Default value
file.system.cifs.share.permission ⁷	composite	Specify the user/group accounts and permissions for adding share access authentication entries to shares. Specify permissions as follows: ax = allow x, dx = deny x, where x is: r(Read), c(Change), cr(Change and Read) or f(Full Control). To specify two or more accounts, separate them by using line breaks for each. For example, this entry allows you to grant Change & Read rights to members of the 'EXAMPLE \Finance' group: EXAMPLE \Finance(acr)	Maximum Length: 990	-
file.system.cifs.share.properties	array of composite	Specify CIFS share properties.	Array Range: 1-5	-
file.system.nfs.export.name ⁶	string	Specify the name of the NFS export.	Character Length: 1-79	-

keyName	Type	Description	Range	Default value
file.system.cifs.share.evs	string	Specify the existing Enterprise Virtual Server (EVS) label.	Restricted Characters: ^[0-9a-zA-Z\-\]*[a-zA-Z]+[0-9a-zA-Z\-\]*\$ Character Length: 1-15	
file.system.nfs.export.file.system	string	Specify the existing file system name.	-	-
file.system.nfs.export.qtree.directory.path ⁶	string	Specify the subpath of the shared folder.	Restricted Character: ^/.*\$ Character Length: 1-255	/
file.system.nfs.export.access.configuration ⁶	composite	Specify the IP addresses of clients that can access the share (up to 950 characters are allowed in this field). See the IP Address Configuration content in the "NFS Export Detail" section of the Hitachi NAS online help.	Maximum Length: 950	-
file.system.nfs.export.properties	array of composite	Specify NFS export properties.	Array Range: 1-5	-
<ol style="list-style-type: none"> 1. Required when "agentless.connection.type" is "Internal" 2. Required when "agentless.connection.type" is "External" 3. If "evs.security.context" is "Individual", activate this property. 4. Capacity(GiB) 5. If "create.use.or.not.vivol" is true, activate "vivol.and.quota.common.properties" group properties. 6. If "create.use.or.not.vivol" is "Do Not User Virtual Volume", show this property. 				

keyName	Type	Description	Range	Default value
7. Presentation is "textarea" Note: When 91 or more accounts are registered, meaning that there are 90 or more line feed codes, it causes an error.				

File type property list

Table 418 ldap.settings

Data nesting information		Type	Description	Range	Default Value
values					
	ldap.servers	composite	-	-	-
	ipaddress	string	Specify the IP address (IPv4) or host name of the LDAP Server.	-	-
	port	integer	Specify the port for the LDAP Server.	0 - 65535	389

Table 419 cifs.share.settings

Data nesting information		Type	Description	Range
values				
	file.system.cifs.share.access.configuration	composite	-	Maximum Length: 950

Table 420 nfs.export.settings

Data nesting information		Type	Description	Range
values				

Data nesting information		Type	Description	Range
	file.system.nfs.export.access.configuration	composite	-	Maximum Length: 950

Table 421 external.smu.cluster.choices

Data nesting information		Type	Description	Range
values				
	external.smu.cluster.choices	composite	-	-
	clusterName	string	Specify the Server/Cluster name.	-
	clusterNodeIpAddresses	array of string	Specify the IPv4 addresses of all nodes in the cluster so that when the number of maximum connections of NAS Module tasks are simultaneously running and the limit is exceeded, and this parameter is not set, the service can simultaneously run only the maximum number of tasks and the rest of the tasks will fail with a connection error.	-

Table 422 vivol.and.quota.common.properties

Data nesting information		Type	Description	Range	Default Value
values			-	-	-
	vivol.and.quota.common.properties ¹	composite	-	-	-

Data nesting information		Type	Description	Range	Default Value
	existingEvsName	string	Specify the existing Enterprise Virtual Server (EVS) label.	Restricted Characters: ^[0-9a-zA-Z\~]*[a-zA-Z]+[0-9a-zA-Z\~]*\$ Character Length: 1-15	
	existingFileSystemName ²	string	Specify the existing file system label.		-
	commonVirtualVolumesSettings		Specify common properties for virtual volumes.	-	-
	securityModeCifsAndNfs	string	Specify the virtual volume security mode to set when selecting the CIFS and NFS protocols.	"Default (Inherit the parent security)", "Unix (supports Windows)" or "Mixed (Windows and Unix)"	Default (Inherit the parent security)
	securityModeCifs	string	Specify the security mode of the virtual volumes to set when selecting the CIFS protocol only.	"Default (Inherit the parent security)", "Unix (supports Windows)" or "Mixed (Windows and Unix)"	Default (Inherit the parent security)
	securityModeNfs	string	Specify the security mode of the virtual volumes to set when selecting the NFS protocol only.	"Default (Inherit the parent security)", "Unix (supports Windows)" or "Mixed (Windows and Unix)"	Default (Inherit the parent security)

Data nesting information		Type	Description	Range	Default Value
	emailContact	string	Specify the email contact to receive information about volume usage. Ensure that you configure the SMTP settings on the related SMU in advance.	Restricted Characters: ^([^\s";<>\\[\] \(\),]*)\$ Character Length: 0-512	-
	quotaSettingsVivol	object	Specify the Quota Setting for virtual volumes.	-	-
	isAddingQuotaVivol ³	boolean	Specify whether to add quotas for virtual volumes.	true or false	TRUE
	hardLimitVivol	boolean	Specify whether to enable a hard limit for virtual volumes. When enabled, the amount of space and number of files specified in the usage limit and file count cannot be exceeded.	true or false	TRUE
	usageLimitVivol	integer	Specify the usage limit for virtual volumes in MiB, GiB, or TiB.	1-2199023254528 MiB	-
	usageWarnVivol ⁴	integer	Specify the usage warning threshold for virtual volumes. (%)	5-99	75

Data nesting information		Type	Description	Range	Default Value
	usageSevereVirtual ⁵	integer	Specify the usage severe threshold for virtual volumes. (%)	5-99	85
	fileCountLimitVirtual	string	Specify the file count limit for virtual volumes.	Restricted Characters: [0-9]	-
	fileCountWarnVirtual ⁶	integer	Specify the file count warning threshold for virtual volumes. (%)	5-99	75
	fileCountSevereVirtual ⁷	integer	Specify the file count severe threshold for virtual volumes. (%)	5-99	85
	quotaSettingUsersAndGroups ⁸	object	Specify the Quota Setting for users and groups.	-	-
	isAddingQuotaUsersAndGroups ⁹	boolean	Specify whether to add quotas for users and groups.	true or false	TRUE
	hardLimitUsersAndGroups	boolean	Specify whether to enable a hard limit for users and groups. When enabled, the amount of space and number of files specified in the usage limit and count limit cannot be exceeded.	true or false	TRUE

Data nesting information		Type	Description	Range	Default Value
	usageLimitUsersAndGroups	integer	Specify the usage limit for users and groups in MiB, GiB, or TiB.	1-2199023254528 MiB	-
	usageWarnUsersAndGroups ¹⁰	integer	Specify the usage warning threshold for users and groups. (%)	5-99	75
	usageSevereUsersAndGroups ¹¹	integer	Specify the usage severe threshold for users and groups. (%)	5-99	85
	fileCountLimitUsersAndGroups	string	Specify the file count limit for users and groups.	Restricted Characters: [0-9]	-
	fileCountWarnUsersAndGroups	integer	Specify the file count warning threshold for users and groups. (%)	5-99	75
	fileCountSevereUsersAndGroups	integer	Specify the file count severe threshold for users and groups. (%)	5-99	85
<ol style="list-style-type: none"> 1. If "create.use.or.not.vivol" is true activate "vivol.and.quota.common.properties" group properties. 2. If "create.file.system" is true and "create.use.or.not.vivol" is "Create Virtual Volume" or "Use Existing Virtual Volume", show this property. 3. If this value is false, deactivate other "quotaSettingVivol" group properties. 4. When "usageSevereVivol" has a value, if "usageWarnVivol" is larger than that value, it is an error. 5. When "usageWarnVivol" has a value, if "usageSevereVivol" is larger than that value, it is an error. 6. When "fileCountSevereVivol" has a value, if "usageWarnVivol" is larger than that value, it is an error. 					

Data nesting information	Type	Description	Range	Default Value
<p>7. When "fileCountWarnVivol" has a value, if "fileCountSevereVivol" is larger than that value, it is an error.</p> <p>8. If "create.use.or.not.vivol" is true, activate "vivol.and.quota.common.properties" group properties.</p> <p>9. If this value is false, deactivate other "quotaSettingUsersAndGroups" group properties.</p> <p>10. When "usageSevereUsersAndGroups" has a value, if "usageWarnUsersAndGroups" is larger than that value, it is an error.</p> <p>11. When "usageWarnUsersAndGroups" has a value, if "usageSevereUsersAndGroups" is larger than that value, it is an error.</p>				

Table 423 vivol.and.quota.each.properties

Data nesting information		Type	Description	Range
values				
	vivol.and.quota.common.properties	composite	-	-
	vivolName ¹	string	Specify the virtual volume name.	Character Length: 1-79
	vivolRootDirectoryPath ²	string	Specify the file system folder path to use as the root of the virtual volume.	Character Length: 2-255
	userAccountsQuota ³	object	Specify one or more user accounts for which to restrict the available space or the number of files for the virtual volumes. To specify two or more accounts, separate them by using line breaks for each.	Character Length: 1-450
	groupAccountsQuota ⁴	object	Specify one or more group accounts for which to restrict the available space or the number of files for the virtual volumes. To specify two or more accounts, separate them by using line breaks for each.	Character Length: 1-450
<p>1. If the same vivol name is specified in another Virtual Volume object (vivol.and.quota.common.properties), it is an error.</p>				

Data nesting information	Type	Description	Range
<p>2. If there is no "/" in the first character of the path, it is an error. If the same path is specified in another Virtual Volume object (vivol.and.quota.common.properties), it is an error.</p> <p>3. When 10 or more users are registered, that is, when there are nine or more line feed codes, it is an error.</p> <p>4. When 10 or more groups are registered, that is, when there are nine or more line feed codes, it is an error.</p>			

Table 424 file.system.cifs.share.properties

Data nesting information	Type	Description	Range
values ¹			
file.system.cifs.share.properties ²	object	-	-
vivolName ³	string	Select a virtual volume.	
existingVivolName ⁴	string	Specify an existing virtual volume.	Character Length: 1-80
accessConfiguration ⁵	object	Specify the IP addresses of clients that can access the share (up to 950 characters are allowed in this field). See the IP Address Configuration content in the "NFS Export Detail" section of the Hitachi NAS online help.	Maximum Length: 950

Data nesting information		Type	Description	Range
	userAndGroupAccountforPermission ⁶	object	Specify the user/group accounts and permissions for adding share access authentication entries to shares. Specify permissions as follows: ax = allow x, dx = deny x, where x is: r(Read), c(Change), cr(Change & Read) or f(Full Control). To specify two or more accounts, separate them by using line breaks for each. For example, this entry allows you to grant Change and Read rights to members of the 'EXAMPLE \Finance' group: EXAMPLE\Finance(acr)	Maximum Length: 990
<ol style="list-style-type: none"> 1. Repeatable. Repeatable items must be repeated and must include all lower layer tags. 2. If "create.use.or.not.vivol" is "Create Virtual Volume" or "Use Existing Virtual Volume", show this property. If "create.share" is true, "create.use.or.not.vivol" is "Create Virtual Volume" or "Use Existing Virtual Volume", and "file.system.share.protocol" is "CIFS" or "CIFS & NFS", activate this property. 3. If the same vivol name is specified in another CIFS share object (file.system.cifs.share.properties), it is an error. 4. If the same existing vivol name is specified in another CIFS export object (file.system.cifs.share.properties), it is an error. 5. Presentation is "textarea" 6. Presentation is "textarea" <p>Note: When 91 or more accounts are registered, meaning that there are 90 or more line feed codes, it causes an error.</p>				

Table 425 file.system.nfs.export.properties

Data nesting information		Type	Description	Range
values ¹				
	file.system.nfs.export.properties ²	object	-	-
	vivolName ³	string	Select a virtual volume.	

Data nesting information		Type	Description	Range
	existingVivolName ⁴	string	Specify an existing virtual volume.	Character Length: 1-79
	accessConfiguration ⁵	object	Specify the IP addresses of clients that can access the share (up to 950 characters are allowed in this field). See the IP Address Configuration content in the "NFS Export Detail" section of the Hitachi NAS online help.	Maximum Length: 950
<ol style="list-style-type: none"> 1. Repeatable. Repeatable items must be repeated and must include all lower layer tags. 2. If "create.use.or.not.vivol" is "Create Virtual Volume" or "Use Existing Virtual Volume", show this property. If "create.share" is true, "create.use.or.not.vivol" is "Create Virtual Volume" or "Use Existing Virtual Volume", and "file.system.share.protocol" is "NFS" or "CIFS & NFS", activate this property. 3. If the same vivol name is specified in another NFS export object (file.system.cifs.share.properties), it is an error. 4. If the same existing vivol name is specified in another NFS export object (file.system.cifs.share.properties), it is an error. 5. Presentation is "textarea" 				

Table 426 file.system.user.quota.defaults

Data nesting information		Type	Description	Range	Default Value
values ¹					
	isAddDefaultQuota ²	boolean	Specify whether to add user quota defaults for the file system.	true or false	false
	hardLimit	boolean	Specify whether to enable a hard limit for the user quota defaults. When enabled, the amount of space and number of files specified in the usage and file count limits cannot be exceeded.	true or false	true
	usageLimit	integer	Specify the user quota default usage limit in MiB, GiB, or TiB.	1-2199023254 528 MiB	-

Data nesting information		Type	Description	Range	Default Value
	usageWarn ³	integer	Specify the user quota default usage warning threshold. (%)	5-99	75
	usageSevere ³	integer	Specify the user quota default usage severe threshold. (%)	5-99	85
	fileCountLimit	integer	Specify the user default file count limit.	Restricted Characters: [0-9]	-
	fileCountWarn ⁴	integer	Specify the user quota default file count warning threshold. (%)	5-99	75
	fileCountSevere ⁴	integer	Specify the user quota default file count severe threshold. (%)	5-99	85
<ol style="list-style-type: none"> 1. Repeatable. Repeatable items must be repeated and must include all lower layer tags. 2. If this value is false, deactivate other properties of "file.system.user.quota.defaults" 3. When "usageWarn" has a value, if "usageSevere" is larger than that value, it is an error. 4. When "fileCountWarn" has a value, if "fileCountSevere" is larger than that value, it is an error. 					

Table 427 file.system.group.quota.defaults

Data nesting information		Type	Description	Range	Default Value
values ¹					
	isAddDefaultQuota ²	boolean	Specify whether to add group quota defaults for the file system.	true or false	false

Data nesting information		Type	Description	Range	Default Value
	hardLimit	boolean	Specify whether to enable a hard limit for the group quota defaults. When enabled, the amount of space and number of files specified in the usage and file count limits cannot be exceeded.	true or false	true
	usageLimit	integer	Specify the group quota default usage limit in MiB, GiB, or TiB.	1-2199023254528 MiB	-
	usageWarn ³	integer	Specify the group quota default usage warning threshold. (%)	5-99	75
	usageSevere ³	integer	Specify the group quota default usage severe threshold. (%)	5-99	85
	fileCountLimit	integer	Specify the group default file count limit.	Restricted Characters: [0-9]	-
	fileCountWarn ⁴	integer	Specify the group quota default file count warning threshold. (%)	5-99	75
	fileCountSevere ⁴	integer	Specify the group quota default file count severe threshold. (%)	5-99	85
<ol style="list-style-type: none"> 1. Repeatable. Repeatable items must be repeated and must include all lower layer tags. 2. If this value is false, deactivate other properties of "file.system.user.quota.defaults" 3. When "usageWarn" has a value, if "usageSevere" is larger than that value, it is an error. 4. When "fileCountWarn" has a value, if "fileCountSevere" is larger than that value, it is an error. 					

Configure CIFS/NFS for Hitachi (submit)

keyName	Type	Description	Range	Remark	Default value
agentless.connection.type	string	Select the connection type.	"Internal" or "External"	-	"Internal"
agentless.connection	string	Specify the IP address or host name of the Server/Cluster. The Admin user must add the Server/Cluster host user credentials to the Agentless Remote Connection settings in the Administration tab.	-	Required when "agentless.connection.type" is "Internal"	-
external.smu.agentless.connection	string	Specify the IP address or host name of the SMU Server. The Admin user must add the SMU Server user credentials to the Agentless Remote Connection settings in the Administration tab.	-	Required when "agentless.connection.type" is "External"	-

keyName	Type	Description	Range	Remark	Default value
external.smu.cluster.choices	array of composite	Specify the Server/Cluster configuration.	-	Required when "agentless.connection.type" is "External"	-
external.smu.cluster.selection	string	Select the Server/Cluster name which is specified at clusterName in external.smu.cluster.choices.	-	Required when "agentless.connection.type" is "External"	-
maxConnectionRetryCount	integer	Specify the number of tries for SMU connections. It takes about one minute per retry.	1-60	-	5
file.system.share.protocol	string	Select the sharing protocol.	"CIFS" or "NFS" or "CIFS & NFS"	-	CIFS & NFS
create.evs	boolean	Specify whether to create an Enterprise Virtual Server (EVS).	true or false	-	true
create.file.system	boolean	Specify whether to create a file system.	true or false	-	true

keyName	Type	Description	Range	Remark	Default value
create.use.or.not.vivol	string	Specify whether to create new virtual volumes, use existing virtual volumes, or do not use any virtual volumes.	"Create Virtual Volume", "Use Existing Virtual Volume" or "Do Not Use Virtual Volume"	-	Create Virtual Volume
create.share	boolean	Specify whether to create a CIFS share, an NFS export, or both.	true or false	-	true
evs.security.context	string	Specify whether an EVS uses the global cluster-wide settings or uses individual security settings.	"Global" or "Individual"	-	Global
evs.ip.version	string	Specify the IP Version.	"IPv4" or "IPv6"	-	IPv4
evs.ipaddress	string	Specify the IPv4 address of the Enterprise Virtual Server (EVS).	Restricted Characters: ^(([1-9]?[0-9] 1[0-9]{2} 2[0-4][0-9] 25[0-5])\.){3}([1-9]?[0-9] 1[0-9]{2} 2[0-4][0-9] 25[0-5])\$	-	-

keyName	Type	Description	Range	Remark	Default value
evs.subnetmask	string	Specify the Subnetmask of the Enterprise Virtual Server (EVS).	Restricted Characters: ^((128 192 224 24[08] 25[245])\.)(0 128 192 224 24[08] 25[245])\.{2}(0 128 192 224 24[08] 25[24])\$	-	-
evs.ipaddress.for.ipv6	string	Specify the IPv6 address and prefix length of the Enterprise Virtual Server (EVS).	Restricted Characters: ^[0-9a-fA-F\:V]*\$ Character Length: 1-43	-	-
evs.port	string	Specify the Port of the Enterprise Virtual Server (EVS).	-	-	-
evs.label	string	Specify the Enterprise Virtual Server (EVS) label.	Restricted Characters: ^[0-9a-zA-Z\-_]*[a-zA-Z]+[0-9a-zA-Z\-_]*\$ Character Length: 1-15	-	-
evs.smb.max.version	integer	Specify the maximum version of the SMB.	1 or 2 or 2.1 or 3	-	2
configure.dns.settings	boolean	Specify whether to configure DNS Server Settings.	true or false	-	false

keyName	Type	Description	Range	Remark	Default value
dns.server.ipaddress	string	Specify the IP address (IPv4 or IPv6) of the DNS Server.	Maximum Length: 39	-	-
configure.active.directory.settings	boolean	Specify whether to configure Active Directory settings.	true or false	-	false
dc.ipaddress	string	Specify the IP address (IPv4 or IPv6) of the Domain Controller (DC).	-	-	-
dc.admin.user	string	Specify the Administrator User of the Domain Controller (DC).	-	-	-
dc.admin.password	password	Specify the Administrator Password of the Domain Controller (DC).	-	-	-
cifs.server.account.name	string	Specify the account name of the CIFS server in Active Directory.	Restricted Characters: ^[0-9a-zA-Z\\-]*[a-zA-Z]+[0-9a-zA-Z\\-]*\$ Character Length: 1-15	-	-

keyName	Type	Description	Range	Remark	Default value
new.location	string	The Active Directory folder in which to create the computer account. By default, the computer account is created in the Computers folder.	-	-	-
user.groups	string	Specify which user groups to add to the CIFS Server Administrators Group.	-	If "evs.security.context" is "Individual", activate this property.	-
add.spn	boolean	Specify whether to modify the Service Principal Names (SPNs) folder property for the Active Directory service account.	true or false	-	false
spn	string	Specify the Service Principal Names (SPNs).	Character Length: 1-64	-	-

keyName	Type	Description	Range	Remark	Default value
configure.ldap.settings	boolean	Specify whether to configure LDAP settings.	true or false	If "evs.security.context" is "Individual", activate this property.	false
ldap.servers	composite	Specify the LDAP Server settings.	-	If "evs.security.context" is "Individual", activate this property.	-
ldap.user	string	Specify the User for the LDAP Server.	-	If "evs.security.context" is "Individual", activate this property.	-
ldap.password	password	Specify the Password for the LDAP Server.	-	If "evs.security.context" is "Individual", activate this property.	-

keyName	Type	Description	Range	Remark	Default value
ldap.domain.name	string	Specify the Domain Name of the LDAP Server.	Restricted Characters: $^(\?!\\S?\\.)([\\S])*$$	If "evs.security.context" is "Individual", activate this property.	-
ldap.schema	string	Select the LDAP schema.	"RFC-2307" or "MS Services for Unix" or "MS Identity Management for Unix" or "MS Active Directory"	If "evs.security.context" is "Individual", activate this property.	RFC-2307
ldap.dns.priority	string	Select whether the priority is LDAP or DNS.	DNS or LDAP	If "evs.security.context" is "Individual", activate this property.	DNS
file.system.name	string	Specify the file system label.	Character Length: 1-255	-	-
file.system.pool.name	string	Specify the storage pool.	Character Length: 1-255	-	-
file.system.evs	string	Specify the existing Enterprise Virtual Server (EVS) label.	-	-	-

keyName	Type	Description	Range	Remark	Default value
file.system.capacity	integer	Specify the amount of storage to allocate to the file system in GiB or TiB.	-	Capacity (GiB)	-
file.system.blocksize.in.kib	integer	Select the Block Size of the file system.	32 or 4	-	32
file.system.allocate.on.demand	string	Select the Allocation Type for the file system.	"Allocate On Demand" or "Allocate Now"	-	Allocate On Demand
file.system.deduplication	boolean	Specify whether to enable file deduplication.	true or false	-	false
file.system.email.contact	string	Specify the email addresses for sending email notification when the file system exceeds a size threshold. Ensure that you configure the SMTP settings on the related SMU in advance.	Restricted Characters: ^([^\s";:<>\\[\] \(\),]*)\$ Maximum Length: 512		

keyName	Type	Description	Range	Remark	Default value
file.system.user.quota.defaults	composite	The quota default values define a template that the system uses to automatically generate a quota in response to a file being saved on the file system. If a file is saved, and the respective defaults are set, a user quota is created for each user.			

keyName	Type	Description	Range	Remark	Default value
file.system.group.quota.defaults	composite	The quota default values define a template which the system uses to automatically generate a quota in response to a file being saved on the file system. If a file is saved, and the respective defaults are set, each group quota is created for the user's domain respectively. Group quota defaults are created with the Automatically Create Quotas for Domain Users option. Therefore, default quotas for the group Domain Users are also created automatically. By default, every NT user belongs to the group Domain Users, which includes every NT user in the quota unless each user's			

keyName	Type	Description	Range	Remark	Default value
		primary group has been set explicitly. For additional information, see "Setting user/group defaults" in the <i>File Services Administration Guide</i> .			
vivol.and.quota.common.properties	composite	Specify common properties for virtual volumes and quotas.	-	If "create.use.or.not.vivol" is true, activate "vivol.and.quota.common.properties" group properties.	-
vivol.and.quota.each.properties	array of composite	Specify properties of each virtual volume and quota.	Array Range: 1-5	If "create.use.or.not.vivol" is true, activate "vivol.and.quota.common.properties" group properties.	-

keyName	Type	Description	Range	Remark	Default value
file.system.cifs.share.name	string	Specify the CIFS share name.	Restricted Characters: ^[\\"*\\: < > ? \\]* \$ Character Length: 1-80	If "create.use.or.not.vivol" is "Do Not User Virtual Volume", show this property.	-
file.system.cifs.share.evs	string	Specify the existing Enterprise Virtual Server (EVS) label.	Restricted Characters: ^[0-9a-zA-Z\\-]*[a-zA-Z]+[0-9a-zA-Z\\-]* \$ Character Length: 1-15		
file.system.cifs.share.file.system	string	Specify the existing file system name.	-	-	-
file.system.cifs.share.queue.directory.path	string	folder	Restricted Characters: ^\\[\\\"*\\: < > ? \\]*\$ Character Length: 1-254	If "create.use.or.not.vivol" is "Do Not User Virtual Volume", show this property.	\\

keyName	Type	Description	Range	Remark	Default value
file.system.cifs.share.access.configuration	composite	Specify the IP addresses (IPv4 or IPv6) of clients that can access the share (up to 950 characters are allowed in this field). See the IP Address Configuration content in the "CIFS Share Detail" section of the Hitachi NAS online help.	Maximum Length: 950	If "create.use.or.not.vivol" is "Do Not User Virtual Volume", show this property.	-

keyName	Type	Description	Range	Remark	Default value
file.system.cifs.share.permission	composite	Specify the user/group accounts and permissions for adding share access authentication entries to shares. Specify permissions as follows: ax = allow x, dx = deny x, where x is: r(Read), c(Change), cr(Change and Read) or f(Full Control). To specify two or more accounts, separate them by using line breaks for each. For example, this entry allows you to grant Change & Read rights to members of the 'EXAMPLE \Finance' group: EXAMPLE \Finance(acr)	Maximum Length: 990	Present ation is "textarea" Note: When 91 or more accounts are registered, meaning that there are 90 or more line feed codes, it causes an error.	-
file.system.cifs.share.properties	array of composite	Specify CIFS share properties.	Array Range: 1-5	-	-

keyName	Type	Description	Range	Remark	Default value
file.system.nfs.export.name	string	Specify the name of the NFS export.	Character Length: 1-79	If "create.use.or.not.vivol" is "Do Not User Virtual Volume", show this property.	-
file.system.cifs.share.evs	string	Specify the existing Enterprise Virtual Server (EVS) label.	Restricted Characters: ^[0-9a-zA-Z\\-]*[a-zA-Z]+[0-9a-zA-Z\\-]*\$ Character Length: 1-15		
file.system.nfs.export.file.system	string	Specify the existing file system name.	-	-	-
file.system.nfs.export.queue.directory.path	string	Specify the subpath of the shared folder.	Restricted Character: ^/.*\$ Character Length: 1-255	If "create.use.or.not.vivol" is "Do Not User Virtual Volume", show this property.	/

keyName	Type	Description	Range	Remark	Default value
file.system.nfs.export.access.configuration	composite	Specify the IP addresses of clients that can access the share (up to 950 characters are allowed in this field). See the IP Address Configuration content in the "NFS Export Detail" section of the Hitachi NAS online help.	Maximum Length: 950	If "create.use.or.not.vivol" is "Do Not User Virtual Volume", show this property.	-
file.system.nfs.export.properties	array of composite	Specify NFS export properties.	Array Range: 1-5	-	-

File type property list

Table 428 ldap.settings

Data nesting information		Type	Description	Range	Default Value
values					
	ldap.servers	composite	-	-	-
	ipaddress	string	Specify the IP address (IPv4) or host name of the LDAP Server.	-	-
	port	integer	Specify the port for the LDAP Server.	0 - 65535	389

Table 429 cifs.share.settings

Data nesting information		Type	Description	Range
values				
	file.system.cifs.share.access.configuration	composite	-	Maximum Length: 950

Table 430 nfs.export.settings

Data nesting information		Type	Description	Range
values				
	file.system.nfs.export.access.configuration	composite	-	Maximum Length: 950

Table 431 external.smu.cluster.choices

Data nesting information		Type	Description	Range
values				
	external.smu.cluster.choices	composite	-	-
	clusterName	string	Specify the Server/Cluster name.	-
	clusterNodeIpAddresses	array of string	Specify the IPv4 addresses of all nodes in the cluster for when the number of maximum connections of NAS Module tasks are simultaneously running and the limit is exceeded, and this parameter is not set, the service can simultaneously run only the maximum number of tasks and the rest of the tasks will fail with a connection error.	-

Table 432 vivol.and.quota.common.properties

Data nesting information		Type	Description	Range	Default Value
values			-	-	-
	vivol.and.quota.common.properties ¹	comPOSITE	-	-	-
	existingEvsName	string	Specify the existing Enterprise Virtual Server (EVS) label.	Restricted Characters: ^[0-9a-zA-Z\-_]*[a-zA-Z]+[0-9a-zA-Z\-_]*\$ Character Length: 1-15	
	existingFilesystemName ²	string	Specify the existing file system label.		-
	commonVirtualVolumesSettings		Specify common properties for virtual volumes.	-	-
	securityModeCifsAndNfs	string	Specify the virtual volume security mode to set when selecting the CIFS and NFS protocols.	"Default (Inherit the parent security)", "Unix (supports Windows)" or "Mixed (Windows and Unix)"	Default (Inherit the parent security)
	securityModeCifs	string	Specify the security mode of the virtual volumes to set when selecting the CIFS protocol only.	"Default (Inherit the parent security)", "Unix (supports Windows)" or "Mixed (Windows and Unix)"	Default (Inherit the parent security)
	securityModeNfs	string	Specify the security mode of the virtual volumes to set when selecting the NFS protocol only.	"Default (Inherit the parent security)", "Unix (supports Windows)" or "Mixed (Windows and Unix)"	Default (Inherit the parent security)

Data nesting information		Type	Description	Range	Default Value
	emailContact	string	Specify the email contact to receive information about volume usage. Ensure that you configure the SMTP settings on the related SMU in advance.	Restricted Characters: ^([^\s";<>\\[\]\(\),]*)\$ Character Length: 0-512	-
	quotaSettingsVivol	object	Specify the Quota Setting for virtual volumes.	-	-
	isAddingQuotaVivol ³	boolean	Specify whether to add quotas for virtual volumes.	true or false	TRUE
	hardLimitVivol	boolean	Specify whether to enable a hard limit for virtual volumes. When enabled, the amount of space and number of files specified in the usage limit and file count cannot be exceeded.	true or false	TRUE
	usageLimitVivol	integer	Specify the usage limit for virtual volumes in MiB, GiB, or TiB.	1-2199023254528 MiB	-
	usageWarnVivol ⁴	integer	Specify the usage warning threshold for virtual volumes. (%)	5-99	75

Data nesting information		Type	Description	Range	Default Value
	usageSevereVirtual ⁵	integer	Specify the usage severe threshold for virtual volumes. (%)	5-99	85
	fileCountLimitVirtual	string	Specify the file count limit for virtual volumes.	Restricted Characters: [0-9]	-
	fileCountWarnVirtual ⁶	integer	Specify the file count warning threshold for virtual volumes. (%)	5-99	75
	fileCountSevereVirtual ⁷	integer	Specify the file count severe threshold for virtual volumes. (%)	5-99	85
	quotaSettingUsersAndGroups ⁸	object	Specify the Quota Setting for users and groups.	-	-
	isAddingQuotaUsersAndGroups ⁹	boolean	Specify whether to add quotas for users and groups.	true or false	TRUE
	hardLimitUsersAndGroups	boolean	Specify whether to enable a hard limit for users and groups. When enabled, the amount of space and number of files specified in the usage limit and count limit cannot be exceeded.	true or false	TRUE

Data nesting information		Type	Description	Range	Default Value
	usageLimitUsersAndGroups	integer	Specify the usage limit for users and groups in MiB, GiB, or TiB.	1-2199023254528 MiB	-
	usageWarnUsersAndGroups ¹⁰	integer	Specify the usage warning threshold for users and groups. (%)	5-99	75
	usageSevereUsersAndGroups ¹¹	integer	Specify the usage severe threshold for users and groups. (%)	5-99	85
	fileCountLimitUsersAndGroups	string	Specify the file count limit for users and groups.	Restricted Characters: [0-9]	-
	fileCountWarnUsersAndGroups	integer	Specify the file count warning threshold for users and groups. (%)	5-99	75
	fileCountSevereUsersAndGroups	integer	Specify the file count severe threshold for users and groups. (%)	5-99	85
<ol style="list-style-type: none"> 1. If "create.use.or.not.vivol" is true activate "vivol.and.quota.common.properties" group properties. 2. If "create.file.system" is true and "create.use.or.not.vivol" is "Create Virtual Volume" or "Use Existing Virtual Volume", show this property. 3. If this value is false, deactivate other "quotaSettingVivol" group properties. 4. When "usageSevereVivol" has a value, if "usageWarnVivol" is larger than that value, it is an error. 5. When "usageWarnVivol" has a value, if "usageSevereVivol" is larger than that value, it is an error. 6. When "fileCountSevereVivol" has a value, if "usageWarnVivol" is larger than that value, it is an error. 					

Data nesting information	Type	Description	Range	Default Value
<p>7. When "fileCountWarnVivol" has a value, if "fileCountSevereVivol" is larger than that value, it is an error.</p> <p>8. If "create.use.or.not.vivol" is true, activate "vivol.and.quota.common.properties" group properties.</p> <p>9. If this value is false, deactivate other "quotaSettingUsersAndGroups" group properties.</p> <p>10. When "usageSevereUsersAndGroups" has a value, if "usageWarnUsersAndGroups" is larger than that value, it is an error.</p> <p>11. When "usageWarnUsersAndGroups" has a value, if "usageSevereUsersAndGroups" is larger than that value, it is an error.</p>				

Table 433 vivol.and.quota.each.properties

Data nesting information	Type	Description	Range	Remarks	Default Value	Repeatable
values						-
vivol.and.quota.common.properties	composite	-	-	-	-	-
vivolName	string	Specify the virtual volume name.	Character Length: 1-79	If the same vivol name is specified in another Virtual Volume object (vivol.and.quota.common.properties), it is an error.	-	-

Data nesting information		Type	Description	Range	Remarks	Default Value	Repeatable
	vivolRootDirectoryPath	string	Specify the file system folder path to use as the root of the virtual volume.	Character Length: 2-255	If there is no "/" in the first character of the path, it is an error. If the same path is specified in another Virtual Volume object (vivol.and.quota.common.properties), it is an error.	/	-
	userAccountsQuota	object	Specify one or more user accounts for which to restrict the available space or the number of files for the virtual volumes. To specify two or more accounts, separate them by using line breaks for each.	Character Length: 1-450	When 10 or more users are registered, that is, when there are nine or more line feed codes, it is an error.	-	-

Data nesting information		Type	Description	Range	Remarks	Default Value	Repeatable
	groupAccountsQuota	object	Specify one or more group accounts for which to restrict the available space or the number of files for the virtual volumes. To specify two or more accounts, separate them by using line breaks for each.	Character Length: 1-450	When 10 or more groups are registered, that is, when there are nine or more line feed codes, it is an error.	-	-

Table 434 vivol.and.quota.each.properties

Data nesting information		Type	Description	Range
values				
	vivol.and.quota.common.properties	composite	-	-
	vivolName ¹	string	Specify the virtual volume name.	Character Length: 1-79
	vivolRootDirectoryPath ²	string	Specify the file system folder path to use as the root of the virtual volume.	Character Length: 2-255
	userAccountsQuota ³	object	Specify one or more user accounts for which to restrict the available space or the number of files for the virtual volumes. To specify two or more accounts, separate them by using line breaks for each.	Character Length: 1-450

Data nesting information		Type	Description	Range
	groupAccounts Quota ⁴	object	Specify one or more group accounts for which to restrict the available space or the number of files for the virtual volumes. To specify two or more accounts, separate them by using line breaks for each.	Character Length: 1-450
<ol style="list-style-type: none"> 1. If the same vivol name is specified in another Virtual Volume object (vivol.and.quota.common.properties), it is an error. 2. If there is no "/" in the first character of the path, it is an error. If the same path is specified in another Virtual Volume object (vivol.and.quota.common.properties), it is an error. 3. When 10 or more users are registered, that is, when there are nine or more line feed codes, it is an error. 4. When 10 or more groups are registered, that is, when there are nine or more line feed codes, it is an error. 				

Table 435 file.system.cifs.share.properties

Data nesting information		Type	Description	Range
values ¹				
	file.system.cifs.share.properties ²	object	-	-
	vivolName ³	string	Select a virtual volume.	
	existingVivolName ⁴	string	Specify an existing virtual volume.	Character Length: 1-80
	accessConfiguration ⁵	object	Specify the IP addresses of clients that can access the share (up to 950 characters are allowed in this field). See the IP Address Configuration content in the "NFS Export Detail" section of the Hitachi NAS online help.	Maximum Length: 950

Data nesting information		Type	Description	Range
	userAndGroupAccountforPermission ⁶	object	Specify the user/group accounts and permissions for adding share access authentication entries to shares. Specify permissions as follows: ax = allow x, dx = deny x, where x is: r(Read), c(Change), cr(Change and Read) or f(Full Control). To specify two or more accounts, separate them by using line breaks for each. For example, this entry allows you to grant Change & Read rights to members of the 'EXAMPLE \Finance' group: EXAMPLE\Finance(acr)	Maximum Length: 990
<ol style="list-style-type: none"> 1. Repeatable. Repeatable items must be repeated and must include all lower layer tags. 2. If "create.use.or.not.vivol" is "Create Virtual Volume" or "Use Existing Virtual Volume", show this property. If "create.share" is true, "create.use.or.not.vivol" is "Create Virtual Volume" or "Use Existing Virtual Volume", and "file.system.share.protocol" is "CIFS" or "CIFS & NFS", activate this property. 3. If the same vivol name is specified in another CIFS share object (file.system.cifs.share.properties), it is an error. 4. If the same existing vivol name is specified in another CIFS export object (file.system.cifs.share.properties), it is an error. 5. Presentation is "textarea" 6. Presentation is "textarea" <p>Note: When 91 or more accounts are registered, meaning that there are 90 or more line feed codes, it causes an error.</p>				

Table 436 file.system.nfs.export.properties

Data nesting information		Type	Description	Range
values ¹				
	file.system.nfs.export.properties ²	object	-	-
	vivolName ³	string	Select a virtual volume.	

Data nesting information		Type	Description	Range
	existingVivolName ⁴	string	Specify an existing virtual volume.	Character Length: 1-79
	accessConfiguration ⁵	object	Specify the IP addresses of clients that can access the share (up to 950 characters are allowed in this field). See the IP Address Configuration content in the "NFS Export Detail" section of the Hitachi NAS online help.	Maximum Length: 950
<ol style="list-style-type: none"> 1. Repeatable. Repeatable items must be repeated and must include all lower layer tags. 2. If "create.use.or.not.vivol" is "Create Virtual Volume" or "Use Existing Virtual Volume", show this property. If "create.share" is true, "create.use.or.not.vivol" is "Create Virtual Volume" or "Use Existing Virtual Volume", and "file.system.share.protocol" is "NFS" or "CIFS & NFS", activate this property. 3. If the same vivol name is specified in another NFS export object (file.system.cifs.share.properties), it is an error. 4. If the same existing vivol name is specified in another NFS export object (file.system.cifs.share.properties), it is an error. 5. Presentation is "textarea" 				

Table 437 file.system.user.quota.defaults

Data nesting information		Type	Description	Range	Default Value
values ¹					
	isAddDefaultQuota ²	boolean	Specify whether to add user quota defaults for the file system.	true or false	false
	hardLimit	boolean	Specify whether to enable a hard limit for the user quota defaults. When enabled, the amount of space and number of files specified in the usage and file count limits cannot be exceeded.	true or false	true
	usageLimit	integer	Specify the user quota default usage limit in MiB, GiB, or TiB.	1-2199023254 528 MiB	-

Data nesting information		Type	Description	Range	Default Value
	usageWarn ³	integer	Specify the user quota default usage warning threshold. (%)	5-99	75
	usageSevere ³	integer	Specify the user quota default usage severe threshold. (%)	5-99	85
	fileCountLimit	integer	Specify the user default file count limit.	Restricted Characters: [0-9]	-
	fileCountWarn ⁴	integer	Specify the user quota default file count warning threshold. (%)	5-99	75
	fileCountSevere ⁴	integer	Specify the user quota default file count severe threshold. (%)	5-99	85
<ol style="list-style-type: none"> 1. Repeatable. Repeatable items must be repeated and must include all lower layer tags. 2. If this value is false, deactivate other properties of "file.system.user.quota.defaults" 3. When "usageWarn" has a value, if "usageSevere" is larger than that value, it is an error. 4. When "fileCountWarn" has a value, if "fileCountSevere" is larger than that value, it is an error. 					

Table 438 file.system.group.quota.defaults

Data nesting information		Type	Description	Range	Default Value
values ¹					
	isAddDefaultQuota ²	boolean	Specify whether to add group quota defaults for the file system.	true or false	false

Data nesting information		Type	Description	Range	Default Value
	hardLimit	boolean	Specify whether to enable a hard limit for the group quota defaults. When enabled, the amount of space and number of files specified in the usage and file count limits cannot be exceeded.	true or false	true
	usageLimit	integer	Specify the group quota default usage limit in MiB, GiB, or TiB.	1-2199023254528 MiB	-
	usageWarn ³	integer	Specify the group quota default usage warning threshold. (%)	5-99	75
	usageSevere ³	integer	Specify the group quota default usage severe threshold. (%)	5-99	85
	fileCountLimit	integer	Specify the group default file count limit.	Restricted Characters: [0-9]	-
	fileCountWarn ⁴	integer	Specify the group quota default file count warning threshold. (%)	5-99	75
	fileCountSevere ⁴	integer	Specify the group quota default file count severe threshold. (%)	5-99	85
<ol style="list-style-type: none"> 1. Repeatable. Repeatable items must be repeated and must include all lower layer tags. 2. If this value is false, deactivate other properties of "file.system.user.quota.defaults" 3. When "usageWarn" has a value, if "usageSevere" is larger than that value, it is an error. 4. When "fileCountWarn" has a value, if "fileCountSevere" is larger than that value, it is an error. 					

Configure CIFS/NFS for Hitachi (task details)

Use the following information to show the task details for the Configure CIFS/NFS for Hitachi service.

KeyName	Type	Description	Range
result.server.name	string	-	-
result.server.address	string	-	-
result.evs.id	string	-	-
result.evs.type	string	-	-
result.evs.name	string	-	-
result.evs.enabled	string	-	-
result.evs.status	string	-	-
result.evs.ipAddress	string	-	-
result.evs.subnetmask	string	-	-
result.evs.port	string	-	-
result.evs.nodeId	string	-	-
result.activeDirectory.cifs.server.account.name	string	-	-
result.activeDirectory.folder	string	-	-
result.activeDirectory.Spns	composite	-	-
result.ldap.domain.name	string	-	-
result.file.system.deviceId	string	-	-
result.file.system.name	string	-	-
result.file.system.storagePool	string	-	-
result.file.system.size	string	-	-
result.file.system.used	string	-	-
result.file.system.deduped	string	-	-
result.file.system.fsType	string	-	-
result.file.system.user.quota.defaults.created	string	-	-

KeyName	Type	Description	Range
result.file.system.group.quota.defaults.created	string	-	-
result.create.vivol	array of composite	-	-
result.quota.addition	array of composite	-	-
result.cifs.share.name	string	-	-
result.cifs.share.path	string	-	-
result.cifs.share.users	string	-	-
result.cifs.share.creation.vivol	array of composite	-	-
result.nfs.export.name	string	-	-
result.nfs.export.path	string	-	-
result.nfs.export.creation.vivol	string	-	-

File type property list

Table 439 result.activeDirectory.Spns

Data nesting information		Type	Description	Range
value ¹				
	result.activeDirectory.Spns	composite	-	-
	spn	string	-	-
	message	string	-	-
1. Repeatable. Repeatable items must be repeated and must include all lower layer tags.				

Table 440 result.create.vivol

Data nesting information		Type	Description	Range
value ¹				
	result.create.vivol	array of composite	-	-

Data nesting information		Type	Description	Range
	createdVivolName	string	-	-
	path	string	-	-
	email	string	-	-
1. Repeatable. Repeatable items must be repeated and must include all lower layer tags.				

Table 441 result.quota.addition

Data nesting information		Type	Description	Range
value ¹				
	result.quota.addition	array of composite	-	-
	vivolName	string	-	-
	account	string	-	-
1. Repeatable. Repeatable items must be repeated and must include all lower layer tags.				

Table 442 result.cifs.share.creation.vivol

Data nesting information		Type	Description	Range
value ¹				
	result.cifs.share.creation.vivol ²	array of composite	-	-
	cifsShareName	string	-	-
	cifsSharePath	string	-	-
	vivolName	string	-	-
1. Repeatable. Repeatable items must be repeated and must include all lower layer tags.				
2. If "result.use.vivol.or.not" is true, show this property group.				

Table 443 result.nfs.export.creation.vivoll

Data nesting information		Type	Description	Range
value ¹				

Data nesting information		Type	Description	Range
	result.nfs.export.creation.vivol ²	array of composite	-	-
	nfsExportName	string	-	-
	nfsExportPath	string	-	-
	vivolName	string	-	-
<ol style="list-style-type: none"> 1. Repeatable. Repeatable items must be repeated and must include all lower layer tags. 2. If "result.use.vivol.or.not" is true, show this property group. 				

Create high availability pair for migration service properties

Use the following properties to modify or create values for the create high availability pair for migration service.

Create high availability pair for migration (edit)

key Name	Explanation	Input/Output	Type	Range	Default value
SourceConfigurationManagerConnection	Migration Source Configuration Manager Connection	Input	File	See the "File type property list" section following this table.	
SourceStorageSystem	Migration Source Storage System	Input	File	See the "File type property list" section following this table.	
SourceVolumeFilter	Migration Source Volume Filter	Input	File	See the "File type property list" section following this table.	
JoinFiltersBy	Join Filter By	Input	string	"and" or "or"	

key Name	Explanation	Input/Output	Type	Range	Default value
SourceVolumes	Migration Source Volumes	Input	File	See the "File type property list" section following this table.	
TargetConfigurationManagerConnection	Migration Target Configuration Manager Connection	Input	File	See the "File type property list" section following this table.	
TargetStorageSystem	Migration Target Storage System	Input	File	See the "File type property list" section following this table.	
Pool	Pool	Input	File	See the "File type property list" section following this table.	
LUN Starts from	Starting number of LUN	Input	integer	0-07FF	
ExistingOrCreateNewHostGroup	Existing or Create new Host Group	Input	string	Existing Host Group/iSCSI Target "Existing Host Group/iSCSI Target" or "New Host Group/iSCSI Target"	Existing Host Group/iSCSI Target
ExistingHostGroupsOrISCSITargets	Existing Host Groups or iSCSI Targets	Input	File	See the "File type property list" section following this table.	
PortType	Port Type	Input	string	"Fibre" or "iSCSI"	Fibre

key Name	Explanation	Input/Output	Type	Range	Default value
HostGroupSettings	Host Group Settings which created new	Input	File	See the "File type property list" section following this table.	
ExistingOrCreateNewCopyGroup	Existing or Create new Copy Group	Input	string	"Existing Copy Group" or "New Copy Group"	Existing Copy Group
CopyGroupName	Copy Group Name	Input	string	Enter a maximum of 29 characters.	
ExistingCopyGroup	Existing Copy Group	Input	File	See the "File type property list" section following this table.	
CopyPairName	Copy Pair Name	Input	string	Enter a maximum of 26 characters.	Specify the new copy pair name to create using the following format: {Copy Pair Name}_{sequential number (for-digits)}. When you create one copy pair, sequential numbers are not added. When you create multiple copy pairs, the sequential numbers are added.

key Name	Explanation	Input/Output	Type	Range	Default value
QuorumDiskId	Quorum Disk ID	Input	integer	0-1F	Must [^] [01][0-9A-Fa-f]\$.
PathGroupID	Path Group ID	Input	integer	0-FF	Must [^] [0-9A-Fa-f][0-9A-Fa-f]\$.
ConsistencyGroup	Consistency Group	Input	boolean	"true" or "false"	False
ConsistencyGroupID	Consistency Group ID	Input	integer	0-255	-
MuNumber	MU Number	Input	integer	-	-
CopyPace	Copy Pace	Input	integer	1-15	3
PerformInitialCopy	Whether perform Initial Copy	Input	boolean	"true" or "false"	True

File type property list

Table 444 SourceConfigurationManagerConnection

Data nesting information		Explanation	Range
value			
	productName	Product name to register to the Web Service Connection	"ConfigurationManager"
	name	Name	-
	ipAddress	IpAddress	-
	Port	Port	-
	protocol	Protocol	-
	userID	UserID	-
	status	Status of the connection	-
	connectedTime	Connected time	-

Table 445 SourceStorageSystem

Data nesting information		Explanation	Range
value			
	storageDeviceId	Storage Device ID	-
	model	Model	-
	serialNumber	Serial Number	-
	svplp	SVP IP Address	-

Table 446 TargetConfigurationManagerConnection

Data nesting information		Explanation	Range
value			
	productName	Product name to register to the Web Service Connection	"ConfigurationManager"
	name	Name	-
	ipAddress	IpAddress	-
	Port	Port	-
	protocol	Protocol	-
	userID	UserID	-
	status	Status of the connection	-
	connectedTime	Connected time	-

Table 447 TargetStorageSystem

Data nesting information		Explanation	Range
value			
	storageDeviceId	Storage Device ID	-
	model	Model	-
	serialNumber	Serial Number	-
	svplp	SVP IP Address	-

Table 448 Pool

Data nesting information		Explanation	Range
value			
	poolId	Pool ID	-
	poolName	Pool name	-
	poolType	Pool Type	-
	usedCapacityRate	Used capacity rate	-
	availableVolumeCapacity	Available Volume capacity	-
	totalPoolCapacity	Total Pool capacity	-
	numOfLdevs	Number of LDEVs	-

Table 449 ExistingHostGroupsOriSCSITargets

Data nesting information		Explanation	Range
value ¹			
	portId	Port ID	-
	storageDeviceId	Storage Device ID	-
	hostGroupId	Host Group ID	-
	hostGroupName	Host Group name	-
	iscsiName	iSCSI name	-
	hostMode	Host Mode	-
1. Repeatable. Repeatable items must be repeated and must include all lower layer tags.			

Table 450 ExistingCopyGroup

Data nesting information		Explanation	Range
value			
	copyGroupName	Copy Group name	-
	muNumber	Mu number	-
	localDeviceGroupName	Local Device Group name	-

Data nesting information		Explanation	Range
	remoteDeviceGroupName	Remote Device Group name	-

Table 451 SourceVolumesFilter

Data nesting information		Explanation	Range
value ¹			
	key	Key used by the source volume filter	"LDEV ID," "Label," or "Pool ID."
	operator	operator	<p>When specifying "LDEV ID", use the following operators: "=", "<", ">", "<=", ">=", "!=".</p> <p>When specifying "Label", use the following operators: "=", "!=", "starts with", "ends with".</p> <p>When specifying "Pool ID", use the following operators: "=", "<", ">", "<=", ">=", "!=".</p>
	value	value	-
1. Repeatable. Repeatable items must be repeated and must include all lower layer tags.			

Table 452 SourceVolumes

Data nesting information		Explanation	Range
value ¹			
	storageDeviceId	Storage Device ID	-
	ldevId	LDEV ID	-
	label	Volume name	-
	byteFormatCapacity	Byte format capacity	-
	poolId	Pool ID	-

Data nesting information	Explanation	Range
1. Repeatable. Repeatable items must be repeated and must include all lower layer tags.		

Table 453 HostGroupSettings

Data nesting information		Explanation	Range
values ¹			
	port	Port	-
	wwnSettings ^{1, 2}	WWN Settings	
	wwn	WWN	Enter a maximum of 16 characters in hexadecimal format.
	wwnNickname	WWN Nickname	Enter a maximum of 64 characters.
	hostGroupName ³	Host Group name	Enter a maximum of 64 characters.
	iScsiSettings ^{1, 4}	iScsiSettings	-
	iScsiName	iSCSI name	Specify in iqn or eui format. -iqn format: Specify 5-223 characters by using the following characters: a-z,0-9,.,-,: -eui format: Specify 20 characters in hexadecimal.
	iScsiNickname	iSCSI Nickname	Enter a maximum of 32 characters.
	iScsiTargetName ⁵	iSCSI Target Name	Enter a maximum of 32 characters
	hostMode	Host Mode	See "Values that can be specified in the hostmode parameter" in the Hitachi Command Suite CLI Reference Guide.

Data nesting information		Explanation	Range
	hostModeOptions	Host Mode Options	See "Values that can be specified in the hostmodeoptions parameter" in the Hitachi Command Suite CLI Reference Guide.
<ol style="list-style-type: none"> 1. Repeatable. Repeatable items must be repeated and must include all lower layer tags. 2. When "PortType" is "Fibre", you can specify WWN Settings. 3. When "PortType" is "Fibre", you can specify hostGroupName. 4. When "PortType" is "iSCSI", you can specify iSCSI Settings. 5. When "PortType" is "iSCSI", you can specify iSCSI Target Name. 			

Create high availability pair for migration (submit)

key Name	Explanation	Input/Output	Type	Range	Default value
SourceConfigurationManagerConnection	Migration Source Configuration Manager Connection	Input	File	See the "File type property list" section following this table.	
SourceStorageSystem	Migration Source Storage System	Input	File	See the "File type property list" section following this table.	
SourceVolumeFilter	Migration Source Volume Filter	Input	File	See the "File type property list" section following this table.	
JoinFiltersBy	Join Filter By	Input	string	"and" or "or"	
SourceVolumes	Migration Source Volumes	Input	File	See the "File type property list" section following this table.	

key Name	Explanation	Input/Output	Type	Range	Default value
TargetConfigurationManagerConnection	Migration Target Configuration Manager Connection	Input	File	See the "File type property list" section following this table.	
TargetStorageSystem	Migration Target Storage System	Input	File	See the "File type property list" section following this table.	
Pool	Pool	Input	File	See the "File type property list" section following this table.	
LUN Starts from	Starting number of LUN	Input	integer	0-07FF	
ExistingOrCreateNewHostGroup	Existing or Create new Host Group	Input	string	Existing Host Group/iSCSI Target "Existing Host Group/iSCSI Target" or "New Host Group/iSCSI Target"	Existing Host Group/iSCSI Target
ExistingHostGroupsOrISCSITargets	Existing Host Groups or iSCSI Targets	Input	File	See the "File type property list" section following this table.	
PortType	Port Type	Input	string	"Fibre" or "iSCSI"	Fibre
HostGroupSettings	Host Group Settings which created new	Input	File	See the "File type property list" section following this table.	

key Name	Explanation	Input/Output	Type	Range	Default value
ExistingOrCreateNewCopyGroup	Existing or Create new Copy Group	Input	string	"Existing Copy Group" or "New Copy Group"	Existing Copy Group
CopyGroupName	Copy Group Name	Input	string	Enter a maximum of 29 characters.	
ExistingCopyGroup	Existing Copy Group	Input	File	See the "File type property list" section following this table.	
CopyPairName	Copy Pair Name	Input	string	Enter a maximum of 26 characters.	Specify the new copy pair name to create using the following format: {Copy Pair Name}_{sequential number (for-digits)}. When you create one copy pair, sequential numbers are not added. When you create multiple copy pairs, the sequential numbers are added.
QuorumDiskId	Quorum Disk ID	Input	integer	0-1F	Must ^[01][0-9A-Fa-f]\$.
PathGroupID	Path Group ID	Input	integer	0-FF	Must ^[0-9A-Fa-f][0-9A-Fa-f]\$.

key Name	Explanation	Input/Output	Type	Range	Default value
ConsistencyGroup	Consistency Group	Input	boolean	"true" or "false"	False
ConsistencyGroupId	Consistency Group ID	Input	integer	0-255	-
MuNumber	MU Number	Input	integer	-	-
CopyPace	Copy Pace	Input	integer	1-15	3
PerformInitialCopy	Whether perform Initial Copy	Input	boolean	"true" or "false"	True

File type property list**Table 454 SourceConfigurationManagerConnection**

Data nesting information		Explanation	Range
value			
	productName	Product name to register to the Web Service Connection	"ConfigurationManager"
	name	Name	-
	ipAddress	IpAddress	-
	Port	Port	-
	protocol	Protocol	-
	userID	UserID	-
	status	Status of the connection	-
	connectedTime	Connected time	-

Table 455 SourceStorageSystem

Data nesting information		Explanation	Range
value			
	storageDeviceId	Storage Device ID	-

Data nesting information		Explanation	Range
	model	Model	-
	serialNumber	Serial Number	-
	svplp	SVP IP Address	-

Table 456 TargetConfigurationManagerConnection

Data nesting information		Explanation	Range
value			
	productName	Product name to register to the Web Service Connection	"ConfigurationManager"
	name	Name	-
	ipAddress	IpAddress	-
	Port	Port	-
	protocol	Protocol	-
	userID	UserID	-
	status	Status of the connection	-
	connectedTime	Connected time	-

Table 457 TargetStorageSystem

Data nesting information		Explanation	Range
value			
	storageDeviceId	Storage Device ID	-
	model	Model	-
	serialNumber	Serial Number	-
	svplp	SVP IP Address	-

Table 458 Pool

Data nesting information		Explanation	Range
value			
	poolId	Pool ID	-
	poolName	Pool name	-
	poolType	Pool Type	-
	usedCapacityRate	Used capacity rate	-
	availableVolumeCapacity	Available Volume capacity	-
	totalPoolCapacity	Total Pool capacity	-
	numOfLdevs	Number of LDEVs	-

Table 459 ExistingHostGroupsOriSCSITargets

Data nesting information		Explanation	Range
value ¹			
	portId	Port ID	-
	storageDeviceId	Storage Device ID	-
	hostGroupId	Host Group ID	-
	hostGroupName	Host Group name	-
	iscsiName	iSCSI name	-
	hostMode	Host Mode	-
1. Repeatable. Repeatable items must be repeated and must include all lower layer tags.			

Table 460 ExistingCopyGroup

Data nesting information		Explanation	Range
value			
	copyGroupName	Copy Group name	-
	muNumber	Mu number	-
	localDeviceGroupName	Local Device Group name	-

Data nesting information		Explanation	Range
	remoteDeviceGroupName	Remote Device Group name	-

Table 461 SourceVolumesFilter

Data nesting information		Explanation	Range
value ¹			
	key	Key used by the source volume filter	"LDEV ID," "Label," or "Pool ID."
	operator	operator	<p>When specifying "LDEV ID", use the following operators: "=", "<", ">", "<=", ">=", "!=".</p> <p>When specifying "Label", use the following operators: "=", "!=", "starts with", "ends with".</p> <p>When specifying "Pool ID", use the following operators: "=", "<", ">", "<=", ">=", "!=".</p>
	value	value	-
1. Repeatable. Repeatable items must be repeated and must include all lower layer tags.			

Table 462 SourceVolumes

Data nesting information		Explanation	Range
value ¹			
	storageDeviceId	Storage Device ID	-
	ldevId	LDEV ID	-
	label	Volume name	-
	byteFormatCapacity	Byte format capacity	-
	poolId	Pool ID	-

Data nesting information	Explanation	Range
1. Repeatable. Repeatable items must be repeated and must include all lower layer tags.		

Table 463 HostGroupSettings

Data nesting information		Explanation	Range
values ¹			
	port	Port	-
	wwnSettings ^{1, 2}	WWN Settings	
	wwn	WWN	Enter a maximum of 16 characters in hexadecimal format.
	wwnNickname	WWN Nickname	Enter a maximum of 64 characters.
	hostGroupName ³	Host Group name	Enter a maximum of 64 characters.
	iScsiSettings ^{1, 4}	iScsiSettings	-
	iScsiName	iSCSI name	Specify in iqn or eui format. -iqn format: Specify 5-223 characters by using the following characters: a-z,0-9,.,-,: -eui format: Specify 20 characters in hexadecimal.
	iScsiNickname	iSCSI Nickname	Enter a maximum of 32 characters.
	iScsiTargetName ⁵	iSCSI Target Name	Enter a maximum of 32 characters
	hostMode	Host Mode	See "Values that can be specified in the hostmode parameter" in the Hitachi Command Suite CLI Reference Guide.

Data nesting information		Explanation	Range
	hostModeOptions	Host Mode Options	See "Values that can be specified in the hostmodeoptions parameter" in the Hitachi Command Suite CLI Reference Guide.
<ol style="list-style-type: none"> 1. Repeatable. Repeatable items must be repeated and must include all lower layer tags. 2. When "PortType" is "Fibre", you can specify WWN Settings. 3. When "PortType" is "Fibre", you can specify hostGroupName. 4. When "PortType" is "iSCSI", you can specify iSCSI Settings. 5. When "PortType" is "iSCSI", you can specify iSCSI Target Name. 			

Create high availability pair for migration (task details)

Key Name	Explanation	Input/Output	Type	Range
PrimarySite_PrimaryVolumesLUNPathConfigurationInformation	Primary volumes LUN path configuration information for the primary site.	Output	File	See the "File type property list" section following this table.
SecondarySite_SecondaryVolumesLUNPathConfigurationInformation	Secondary volumes LUN path configuration information for the secondary site.	Output	File	See the "File type property list" section following this table.
CopyGroupConfigurationInformation	Copy group configuration information.	Output	File	See the "File type property list" section following this table.

File type property list

Table 464 PrimarySite_PrimaryVolumesLUNPathConfigurationInformation

Data nesting information		Explanation	Range
values ¹			
	hostWWN	WWN/iSCSI name	-
	storagePort	Storage port	-
	lun	LUN	-
	portType	Port type	-
	capacity	Capacity	-
	ldevId	LDEV ID	-
	hostGroupNameOrIscsiTarget	Host Group name/iSCSI target name	-
	model	Model	-
	serialNumber	Serial number	-
	ldevLabel	LDEV label	-
	virtualStorageMachineResourceGroup	Virtual Storage Machine resource group name	-
	virtualModel	Virtual model	-
	virtualSerialNumber	Virtual serial number	-
	configurationManager	Configuration Manager	-
	poolId	Pool ID	-
	asymmetricAccessStatus	Asymmetric access status	-
1. Repeatable. Repeatable items must be repeated and must include all lower layer tags.			

Table 465 SecondarySite_SecondaryVolumesLUNPathConfigurationInformation

Data nesting information		Explanation	Range
values ¹			
	hostWWN	WWN/iSCSI name	-
	storagePort	Storage port	-
	lun	LUN	-

Data nesting information		Explanation	Range
	portType	Port type	-
	capacity	Capacity	-
	ldevId	LDEV ID	-
	hostGroupNameOrIscsiTarget	Host Group name/iSCSI target name	-
	model	Model	-
	serialNumber	Serial number	-
	ldevLabel	LDEV label	-
	virtualStorageMachineResourceGroupName	Virtual Storage Machine resource group name	-
	virtualModel	Virtual model	-
	virtualSerialNumber	Virtual serial number	-
	configurationManager	Configuration Manager	-
	poolId	Pool ID	-
	asymmetricAccessStatus	Asymmetric access status	-
1. Repeatable. Repeatable items must be repeated and must include all lower layer tags.			

Table 466 CopyGroupConfigurationInformation

Data nesting information		Explanation	Range
values			
	copyGroupName	Copy group name	-
	ctgId	Consistency group ID	-
	muNumber	MU number	-
	quorumDiskId	Quorum disk ID	-
	siteInformation ¹	Site information	-
	primaryOrSecondary	Primary/Secondary	-
	model	Model	-
	serialNumber	Serial number	-

Data nesting information			Explanation	Range
		virtualStorageMachineResourceGroupName	Virtual Storage Machine resource group name	-
		virtualModel	Virtual model	-
		virtualSerialNumber	Virtual serial number	-
		pathGroupId	Path group ID	-
		configurationManager	Configuration Manager	-
	deletedCopyPairs ¹			-
		primaryModel	Primary model	-
		primarySerialNumber	Primary serial number	-
		secondaryModel	Secondary model	-
		secondarySerialNumber	Secondary serial number	-
		virtualStorageMachineResourceGroupName	Virtual Storage Machine resource group name	-
		virtualModel	Virtual model	-
		virtualSerialNumber	Virtual serial number	-
		primaryConfigurationManager	Primary Configuration Manager	-
		secondaryConfigurationManager	Secondary Configuration Manager	-
		copyPairName	Copy pair name	-
		copyPace	Copy pace	-
		fenceLevel	Fence level	-
		ldevId	LDEV ID	-
1. Repeatable. Repeatable items must be repeated and must include all lower layer tags.				

Create Online Migration Pair service properties

Use the following properties to modify or create values for the Create Online Migration Pair service.

Create Online Migration Pair (edit)

KeyName	Type	Description	Range	Default Value
SourceSelection	string	Specify the source resource as Volumes or Hosts.	"Select Hosts", "Select Volumes"	Select Hosts
SourceSAConnection	file	Specify the Source Ops Center Administrator Connection for selecting migration source hosts.	See the following File type property list	-
SourceHostsFilter	file	Use the filters to display only the source hosts that match the specified criteria.	See the following File type property list	-
JoinHostFiltersBy	string	Use the "and" and the "or" operators to join multiple filters.	"and", "or"	and
HostRowsPerPage	integer	Use the filter to display only the specified number of source hosts.	50, 100, 200, 500, 1000	50
HostCurrentPage	integer	Use the filter to display only the specified page number of the rows per page number of source hosts.		1
SourceHosts	file	Specify the source hosts.	See the following File type property list	-
SourceConfigurationManagerConnection	file	Specify the Source Configuration Manager Connection for migration.	See the following File type property list	-
SourceStorageSystem	file	Specify the Source Storage System for migration.	See the following File type property list	-

KeyName	Type	Description	Range	Default Value
SourceVolumesFilter	file	Use the filters to display only the source volumes that match the specified criteria.	See the following File type property list	-
JoinFiltersBy	string	Use the "and" and the "or" operators to join multiple filters.	"and", "or"	and
VolumeRowsPerPage	integer	Use the filter to display only the specified number of source volumes.	50, 100, 200, 500, 1000	1000
VolumeCurrentPage	integer	Use the filter to display only the specified page number of the rows per page number of source volumes.		1
SourceVolumes	file	Specify the source volumes.	See the following File type property list	-
TargetConfigurationManagerConnection	file	Specify the Target Configuration Manager Connection for migration.	See the following File type property list	-
TargetStorageSystem	file	Specify the Target Storage System for migration.	See the following File type property list	-
TargetResourceGroup	file	Specify the Target Resource Group.	See the following File type property list	-
TargetPool	file	Specify the Target Pool.	See the following File type property list	-

KeyName	Type	Description	Range	Default Value
PortMappings	file	Specify mappings for the source and target storage ports. Based on the mappings, the system configures the I/O path between the host and the target storage port.	See the following File type property list	-
CapacitySavingSettingsForTargetVolumes	string	<p>Specify how to apply Capacity Saving settings to target volumes.</p> <p>If "Same as source volumes" is specified, the settings will be applied in the same way as the Capacity Saving settings for source volumes.</p> <p>If "Specify Capacity Saving settings" is specified, the settings selected in the following properties will be applied.</p> <p>If you select the storage system with "Compression Acceleration" available in the "Target Storage System", then Compression Acceleration is enabled when the capacity saving function is enabled.</p>	"Same as source volumes", "Specify Capacity Saving settings"	Same as source volumes

KeyName	Type	Description	Range	Default Value
		If you select a storage system where "Compression Acceleration" is unavailable, then Compression Acceleration is disabled.		
CapacitySavingFunction	string	Select Capacity Saving Function	"None", "Compression", "Deduplication and Compression"	None
CapacitySavingMode	string	Select Capacity Saving Mode	"Inline mode", "Post-process mode"	Post-process mode

KeyName	Type	Description	Range	Default Value
SetCapacitySaving	string	<p>Specify when to apply capacity saving settings to target volumes.</p> <p>If "Before migration" is specified, the settings are applied before copying from the source volumes to the target volumes. Capacity saving begins at the start of migration, but the time required for migration increases.</p> <p>If "After migration" is specified, the settings are applied after copying from the source volumes to the target volumes is complete. The migration time will not increase, but capacity saving will begin after the migration is complete.</p>	"Before migration", "After migration"	Before migration
CopyPace	integer	Specify the Copy Pace (Slow:3, Medium:8, or Fast:15).	1,2,3,4,5,6,7,8,9,10,11,12,13,14,15	8
PathGroupIdSelection	string	Specify whether to manually select the path group ID.	"Auto Selection", "Manual Selection"	Auto Selection

KeyName	Type	Description	Range	Default Value
PathGroupId	string	Specify the path group ID.	00, 01, 02, 03, 04, 05, 06, 07, 08, 09, 0A, 0B, 0C, 0D, 0E, 0F, 10, 11, 12, 13, 14, 15, 16, 17, 18, 19, 1A, 1B, 1C, 1D, 1E, 1F, 20, 21, 22, 23, 24, 25, 26, 27, 28, 29, 2A, 2B, 2C, 2D, 2E, 2F, 30, 31, 32, 33, 34, 35, 36, 37, 38, 39, 3A, 3B, 3C, 3D, 3E, 3F, 40, 41, 42, 43, 44, 45, 46, 47, 48, 49, 4A, 4B, 4C, 4D, 4E, 4F, 50, 51, 52, 53, 54, 55, 56, 57, 58, 59, 5A, 5B, 5C, 5D, 5E, 5F, 60, 61, 62, 63, 64, 65, 66, 67, 68, 69, 6A, 6B, 6C, 6D, 6E, 6F, 70, 71, 72, 73, 74, 75, 76, 77, 78, 79, 7A, 7B, 7C, 7D, 7E, 7F, 80, 81, 82, 83, 84, 85, 86, 87, 88, 89, 8A, 8B, 8C, 8D, 8E, 8F, 90, 91, 92, 93, 94, 95, 96, 97, 98, 99, 9A, 9B, 9C, 9D, 9E, 9F, A0, A1, A2, A3, A4, A5, A6, A7, A8, A9, AA, AB, AC, AD, AE, AF, B0, B1, B2, B3, B4, B5, B6, B7,	00

KeyName	Type	Description	Range	Default Value
			B8, B9, BA, BB, BC, BD, BE, BF, C0, C1, C2, C3, C4, C5, C6, C7, C8, C9, CA, CB, CC, CD, CE, CF, D0, D1, D2, D3, D4, D5, D6, D7, D8, D9, DA, DB, DC, DD, DE, DF, E0, E1, E2, E3, E4, E5, E6, E7, E8, E9, EA, EB, EC, ED, EE, EF, F0, F1, F2, F3, F4, F5, F6, F7, F8, F9, FA, FB, FC, FD, FE, FF	
UseDisklessQuorum	boolean	Specify whether to use diskless quorum.	true or false	true
QuorumDisk	file	Specify the quorum disk.	See the following File type property list	-
RunZeroPageReclaim	boolean	Specify whether to run zero page reclaim when the online migration is completed.	true or false	true
mailsettings.enable	boolean	Specifies whether to send an email notification when the migration target volume path allocation is complete. This enables you to confirm the path allocation listed in the email, then bring it online.	true or false	false

KeyName	Type	Description	Range	Default Value
mailsettings.to	string	Specifies the primary (TO) email notification addresses.	-	-
mailsettings.cc	string	Specifies additional CC email notification addresses.	-	-
mailsettings.bcc	string	Specifies additional BCC email notification addresses.	-	-
mailsettings.subject	string	Specifies the email subject.	-	Migration task information. (Waiting for Action.)

KeyName	Type	Description	Range	Default Value
mailsettings.body	file	Specifies the text of the email body.	-	Confirm the LUN paths of the target volumes in the Task Details dialog box. %taskDetails% For the target hosts, make sure that all of the LUN paths of the TARGET storage systems are online, and then click Migrate.
deleteHostGroupOption	boolean	Select the checkbox to delete the Host Group.	true or false	false
deleteVolumeOption	boolean	Select the checkbox to delete the Volume.	true or false	false
storage_lock_total_wait_time	integer	Specifies the lock waiting time upper limit when acquiring the storage lock while change the configuration.	305 - 630720000	604800

KeyName	Type	Description	Range	Default Value
addMigrationProgressToNotes	boolean	Specifies whether to automatically add the migration progress to the Notes of the Create Online Migration Pair task. If you enable this feature, create the Migrate Data for Online Migration Pair and Clean up Online Migration Pair services in the same service group as the Create Online Migration Pair service.	true or false	false
provisioning.fabricSetting.enabled	boolean	Specifying True enables fabric information collection functionality.	true or false	false
provisioning.FabricConnectionType	string	Specify the fabric type, either FOS_PrimarySwitch or DCNM to filter the Category in Connections.	FOS_PrimarySwitch, DCNM	-
provisioning.fabricSetting.connections	file	Specify the connection defined in the Web Service Connections on the Administration Tab. If this value is omitted, the system uses all connections that are defined for the product name listed in the Web Service Connections.	See the following File type property list	-

KeyName	Type	Description	Range	Default Value
provisioning.fabricSetting.fabrics	string	Specify the fabric name. Separate multiple values by commas. If omitted, all fabrics defined as FOS_PrimarySwitch or DCNM in Connections will be used.	-	-
provisioning.fabricSetting.usingExistingZone	boolean	Specifies whether to select a predefined zone or any connectable path. If you specify True, the system selects paths within the range of the existing active Zone setting. If you specify False, the system selects connectable paths regardless of the existing Zone setting.	true or false	false
provisioning.fabricSetting.hops.restriction	boolean	Determines whether the service will fail if there is no path that matches the specified collection range.	true or false	false
provisioning.fabricSetting.hops.range	integer	When using the Host Restriction option, specify the collection range by the number of hops.	-	0
provisioning.zoneSetting.enabled	boolean	Specify True to enable the modify zone settings functionality.	true or false	false

KeyName	Type	Description	Range	Default Value
provisioning.zoneSetting.useExistingZoneAliases	boolean	Specify True to use predefined Zone Aliases regardless of the naming conventions the user specifies. If you specify False, the system selects Zone Aliases that follow the naming conventions. In either case, if there are no existing Zone Aliases, the system creates new Zone Aliases that follow the naming conventions.	true or false	false
provisioning.zoneSetting.updateActiveZoneConfiguration	boolean	Specify True to add a Zone to the active Zone Configuration.	true or false	true
provisioning.zoneSetting.zoneConfigurationName	string	To add a zone to a Zone Configuration other than the active configuration, specify the name of the Zone Configuration in which to add the zone.	-	-
provisioning.zoneSetting.namingScript.zone	file	Specify the naming convention script that determines the Zone name for the path.	-	See the following provisioning.zoneSetting.namingScript.zone example

KeyName	Type	Description	Range	Default Value
provisioning.zoneSetting.namingScript.hostZoneAlias	file	Specify the naming convention script that determines the Zone Alias name for the host port.	-	See the following provisioning.zoneSetting.namingScript.hostZoneAlias example
provisioning.zoneSetting.namingScript.storageZoneAlias	file	Specify the zone information.	-	See the following provisioning.zoneSetting.namingScript.storageZoneAlias example
provisioning.zoneSetting.intervalForEachFabricSettings	integer	-	-	0

File type property list

Table 467 SourceSAConnection

Data nesting information		Description	Range
value			
	productName	Category	-
	name	Name	-
	ipAddress	IP address/host name	-
	port	Port	-
	protocol	Protocol	-
	userID	User ID	-
	status	Status	-
	connectedTime	Connected time	-

Table 468 SourceHostsFilter

Data nesting information		Description	Range
value*			
	key	Key	-
	operator	Operator	-
	value	Value	-
*: Repeatable. Repeatable items must be repeated and must include all lower layer tags.			

Table 469 SourceHosts

Data nesting information		Description	Range
value			
	serverId	ID	-
	serverName	Name	-
	description	Description	-
	ipAddress	IP address	-
	protocol	Protocol	-
	wwpns	WWN	-
	iscsiNames	iSCSI name	-
	osType	OS type	-
	serverGroupName	Server group name	-
	chapUser	CHAP User	-
	attachedStorageSystem	Attached storage system	-
	attachedVirtualStorageMachine	Attached virtual storage machine	-
	attachedVolumeCount	Attached volume count	-
	storagePortIds	Port ID	-

**Table 470 SourceConfigurationManagerConnection,
TargetConfigurationManagerConnection**

Data nesting information		Description	Range
value			
	productName	Category	-
	name	Name	-
	ipAddress	IP address/host name	-
	port	Port	-
	protocol	Protocol	-
	userID	User ID	-
	status	Status	-
	connectedTime	Connected time	-

Table 471 SourceStorageSystem

Data nesting information		Description	Range
value			
	storageDeviceId	Storage device ID	-
	model	Model	-
	serialNumber	Serial number	-
	svplp	SVP IP address	-

Table 472 SourceVolumesFilter

Data nesting information			Description	Range
value				
	resourceGroupFilter		Source volume filter (resource group)	-
	value_RG		Resource group name	-
	volumeFilters		Source volume filter	-
		key	Key	-
		operator	Operator	-

Data nesting information			Description	Range
		value	Value	-

Table 473 SourceVolumes

Data nesting information			Description	Range
value				
	storageDeviceId		Storage Device ID	-
	ldevId		LDEV ID	-
	label		Label	-
	byteFormatCapacity		Capacity	-
	blockCapacity		Block capacity	-
	poolId		Pool ID	-
	portIds		Port ID	-
	hostGroupNames		Host group name	-
	iSCSINames		iSCSI name	-
	dataReductionMode		Data reduction mode	-
	resourceGroupId		Resource group ID	-
	virtualStorageMachine		Virtual storage machine	-

Table 474 TargetStorageSystem

Data nesting information			Description	Range
value				
	storageDeviceId		Storage device ID	-
	model		Model	-
	serialNumber		Serial number	-
	svplp		SVP IP address	-
	compressionAcceleration			"available", "unavailable"

Table 475 TargetResourceGroup

Data nesting information		Description	Range
value			
	resourceGroupName	Resource group name	-
	resourceGroupId	Resource group ID	-
	virtualStorageMachine	Virtual storage machine	-
	virtualStorageId	Virtual storage system ID	-
	virtualModel	Virtual model	-
	virtualSerialNumber	Virtual serial number	-
	sourceVirtualStorageMachine	Source virtual storage machine	-

Table 476 TargetPool

Data nesting information		Description	Range
value			
	poolId	Pool ID	-
	poolName	Pool name	-
	poolType	Pool type	-
	usedCapacityRate	Used capacity rate (%)	-
	availableVolumeCapacity	Available capacity	-
	totalPoolCapacity	Total capacity	-
	numOfLdevs	Number of volumes	-

Table 477 PortMappings

Data nesting information		Description	Range
value*			
	sourcePort	Source storage port	-
	targetPort	Target storage ports	-
*: Repeatable. Repeatable items must be repeated and must include all lower layer tags.			

Table 478 QuorumDisk

Data nesting information		Description	Range
value			
	quorumDiskId	Quorum Disk ID	-
	serialNumber	Serial number	-
	storageType	Storage type	-
	primaryStatus	Primary status	-
	secondaryStatus	Secondary status	-

Table 479 provisioning.fabricSetting.connections

Data nesting information		Description	Range
value			
	productName	Category	-
	name	Name	-
	ipAddress	IP Address/Host Name	-
	port	Port	-
	protocol	Protocol	-
	userID	User ID	-
	status	Status	-
	connectedTime	Connected Time	-

provisioning.zoneSetting.namingScript examples**provisioning.zoneSetting.namingScript.zone example**

```
(function(args) {
  var name = args.hostName;
  if (name === null || !(typeof(name) == "string" || name instanceof String)) {
    throw new Error("Host name must be a string or null: " + name);
  }
  name = name.replace(/[^A-Za-z0-9_]/g, '_');
  var wwn = args.hostPortWorldWideName;
  if (wwn === null || !(typeof(wwn) == "string" || wwn instanceof String)) {
    throw new Error("Host port WWN must be a string: " + wwn);
  }
})
```



```

}
name = name + '_' + wwn.replace(/:/g, '').slice(-4);
if (name.length > 64) {
  throw new Error("Zone alias name must be within 64 characters: " + name);
}
if (/^[A-Z]/i.test(name) == false) {
  throw new Error("Zone alias name must start with a alphabet: " + name);
}
var SERVERALIAS = name;
var serial = args.storageSystemSerialNumber;
if (serial === null || !(typeof (serial) == "string" || serial instanceof String)) {
  throw new Error("Storage System Serial Number must be a string: " + serial);
}
name = args.storageSystemName; if (name) {
  if (!(typeof(name) == "string" || name instanceof String)) {
    throw new Error("Storage System name must be a string or undefined: " + name);
  }
}
name = name + '_' + serial.replace(/:/g, '').slice(-4);
else{ name = 'SN'+serial; }
name = name.replace(/^[A-Za-z0-9_]/g, '_');
var PortName = args.storagePortName
if (PortName === null || !(typeof(PortName) == "string" || PortName instanceof String)) {
  throw new Error("Port Name must be a string: " + PortName);
}
PortName = PortName.replace(/^[A-Za-z0-9_]/g, '_');
name = name + '_' + PortName; if (name.length > 64) {
  throw new Error("Zone alias name must be within 64 characters: " + name);
}
if (/^[A-Z]/i.test(name) == false) {
  throw new Error("Zone alias name must start with a alphabet: " + name);
}
var ARRAYALIAS = name; var name1 = SERVERALIAS + '_' + ARRAYALIAS;
if (name1.length > 64) {
  throw new Error("Zone alias name must be within 64 characters: " + name1);
}
if (/^[A-Z]/i.test(name1) == false) {
  throw new Error("Zone alias name must start with a alphabet: " + name1);
}
return name1;
})

```

provisioning.zoneSetting.namingScript.hostZoneAlias example

```

(function(args) {
  var name = args.hostName;
  if (name === null || !(typeof(name) == "string" || name instanceof

```

```
String)) {
  throw new Error("Host name must be a string: "+ name);
}
name = name.replace(/^[A-Za-z0-9_]/g, '_');
var wwn = args.hostPortWorldWideName;
if (wwn === null || !(typeof (wwn) == "string" || wwn instanceof String))
{
  throw new Error("Host port WWN must be a string: " + wwn);
}
name = name + '_' + wwn.replace(/:/g, '').slice(-4); if (name.length >
64) {
  throw new Error("Zone alias name must be within 64 characters: " + name);
}
if (/^[A-Z]/i.test(name) == false) {
  throw new Error("Zone alias name must start with a alphabet: " + name);
}
return name;
})
```

provisioning.zoneSetting.namingScript.storageZoneAlias example

```
(function(args) {
  var name = args.storageSystemName; if (name) {
    if (!(typeof(name) == "string" || name instanceof String)) {
      throw new Error("Storage system name must be a string or null: "+ name);
    }
    name = name.replace(/^[A-Za-z0-9_]/g, '_');
  }
  var serial = args.storageSystemSerialNumber;
  if (serial === null || !(typeof (serial) == "string" || serial instanceof
String)) {
    throw new Error("Storage System Serial Number must be a string: " +
serial);
  }
  var PortName = args.storagePortName
  if (PortName === null || !(typeof(PortName) == "string" || PortName
instanceof String)) {
    throw new Error("Port Name must be a string: "+ PortName);
  }
  PortName = PortName.replace(/^[A-Za-z0-9_]/g, '_');
  if(name){ name = name + '_' + serial.replace(/:/g, '').slice(-4) + '_' +
PortName;
}
  else {
    name = 'SN' + serial.replace(/:/g, '') + '_' + PortName;
  }
  if (name.length > 64) {
    throw new Error("Zone alias name must be within 64 characters: " + name);
  }
  if (/^[A-Z]/i.test(name) == false) {
```

```
throw new Error("Zone alias name must start with a alphabet: " + name);
} return name;
})
```

Create Online Migration Pair (submit)

KeyName	Type	Description	Range	Default Value
SourceSelection	string	Specify the source resource as volumes or hosts.	Select Hosts, Select Volumes	Select Hosts
SourceSAConnection	file	Specify the source storage management connection for selecting migration source hosts.	See the following File type property list	-
SourceHostsFilter	file	Use the filters to display only the source hosts that match the specified criteria.	See the following File type property list	-
JoinHostFiltersBy	string	Use the "and" and the "or" operators to join multiple filters.	"and", "or"	and
HostRowsPerPage	integer	Use the filter to display only the specified number of source hosts.	50, 100, 200, 500, 1000	50
HostCurrentPage	integer	Use the filter to display only the specified page number of the rows per page number of source hosts.	-	1
SourceHosts	file	Specify the source hosts.	See the following File type property list	-

KeyName	Type	Description	Range	Default Value
SourceConfigurationManagerConnection	file	Specify the source Configuration Manager Connection for migration.	See the following File type property list	-
SourceStorageSystem	file	Specify the source storage system for migration.	See the following File type property list	-
SourceVolumesFilter	file	Use the filters to display only the source volumes that match the specified criteria.	See the following File type property list	-
JoinFiltersBy	string	Use the "and" and the "or" operators to join multiple filters.	"and", "or"	and
VolumeRowsPerPage	integer	Use the filter to display only the specified number of source volumes.	50, 100, 200, 500, 1000	200
VolumeCurrentPage	integer	Use the filter to display only the specified page number of the rows per page number of source volumes.	-	1
SourceVolumes	file	Specify the source volumes.	See the following File type property list	-
TargetConfigurationManagerConnection	file	Specify the target Configuration Manager connection for migration.	See the following File type property list	-
TargetStorageSystem	file	Specify the target storage system for migration.	See the following File type property list	-

KeyName	Type	Description	Range	Default Value
TargetResourceGroup	file	Specify the target resource group.	See the following File type property list	-
TargetPool	file	Specify the target pool.	See the following File type property list	-
PortMappings	file	Specify mappings for the source and target storage ports. Based on the mappings, the system configures the I/O path between the host and the target storage ports.	See the following File type property list	-
CapacitySavingSettingsForTargetVolumes	string	<p>Specify how to apply Capacity Saving settings to target volumes.</p> <p>If "Same as source volumes" is specified, the settings will be applied in the same way as the Capacity Saving settings for source volumes.</p> <p>If "Specify Capacity Saving settings" is specified, the settings selected in the following properties will be applied.</p>	Same as source volumes, Specify capacity saving settings	Same as source volumes

KeyName	Type	Description	Range	Default Value
		<p>If you select the storage system with "Compression Acceleration" available in the "Target Storage System", then Compression Acceleration is enabled when the capacity saving function is enabled.</p> <p>If you select a storage system where "Compression Acceleration" is unavailable, then Compression Acceleration is disabled.</p>		
CapacitySavingFunction	string	<p>Specify the Capacity Saving Function for target volumes</p> <p>Refer to your storage system product documentation for the optimal setting.</p>	None, Compression, Deduplication and Compression	None
CapacitySavingMode	string	<p>Specify the Capacity Saving Mode for target volumes.</p> <p>Refer to your storage system product documentation for the optimal setting.</p>	Inline mode, Post-process mode	Post-process mode

KeyName	Type	Description	Range	Default Value
SetCapacitySaving	string	<p>Specify when to apply capacity saving settings to target volumes.</p> <p>If "Before migration" is specified, the settings are applied before copying from the source volumes to the target volumes. Capacity saving begins at the start of migration, but the time required for migration increases.</p> <p>If "After migration" is specified, the settings are applied after copying from the source volumes to the target volumes is complete. The migration time will not increase, but capacity saving will begin after the migration is complete.</p>	"Before migration", "After migration"	Before migration
CopyPace	integer	Specify the copy speed. The larger the value you specify, the faster the copy speed will be.	3, 8, 15	8
PathGroupIdSelection	string	Specify whether to select the path group ID manually.	Auto Selection, Manual Selection	Auto Selection

KeyName	Type	Description	Range	Default Value
PathGroupId	string	Specify the path group ID.	00, 01, 02, 03, 04, 05, 06, 07, 08, 09, 0A, 0B, 0C, 0D, 0E, 0F, 10, 11, 12, 13, 14, 15, 16, 17, 18, 19, 1A, 1B, 1C, 1D, 1E, 1F, 20, 21, 22, 23, 24, 25, 26, 27, 28, 29, 2A, 2B, 2C, 2D, 2E, 2F, 30, 31, 32, 33, 34, 35, 36, 37, 38, 39, 3A, 3B, 3C, 3D, 3E, 3F, 40, 41, 42, 43, 44, 45, 46, 47, 48, 49, 4A, 4B, 4C, 4D, 4E, 4F, 50, 51, 52, 53, 54, 55, 56, 57, 58, 59, 5A, 5B, 5C, 5D, 5E, 5F, 60, 61, 62, 63, 64, 65, 66, 67, 68, 69, 6A, 6B, 6C, 6D, 6E, 6F, 70, 71, 72, 73, 74, 75, 76, 77, 78, 79, 7A, 7B, 7C, 7D, 7E, 7F, 80, 81, 82, 83, 84, 85, 86, 87, 88, 89, 8A, 8B, 8C, 8D, 8E, 8F, 90, 91, 92, 93, 94, 95, 96, 97, 98, 99, 9A, 9B, 9C, 9D, 9E, 9F, A0, A1, A2, A3, A4, A5, A6, A7, A8, A9, AA, AB, AC, AD, AE, AF, B0, B1, B2, B3, B4, B5, B6, B7, B8, B9, BA, BB, BC, BD, BE, BF, C0, C1, C2, C3, C4, C5, C6, C7, C8, C9, CA, CB,	00

KeyName	Type	Description	Range	Default Value
			CC, CD, CE, CF, D0, D1, D2, D3, D4, D5, D6, D7, D8, D9, DA, DB, DC, DD, DE, DF, E0, E1, E2, E3, E4, E5, E6, E7, E8, E9, EA, EB, EC, ED, EE, EF, F0, F1, F2, F3, F4, F5, F6, F7, F8, F9, FA, FB, FC, FD, FE, FF	
UseDisklessQuorum	boolean	Specify whether to use automatic diskless volume creation.	true or false	true
QuorumDisk	file	Specify the Quorum disk.	See the following File type property list	-
RunZeroPageReclaim	boolean	Specify whether to run zero page reclaim when the online migration is completed.	true or false	true
mailsettings.enable	boolean	Specify whether to send an email notification when the migration target volume path allocation is complete. This enables you to confirm the path allocation listed in the email, then bring it online.	true or false	false
mailsettings.to	string	Specifies the primary (To) email notification addresses.	-	-

KeyName	Type	Description	Range	Default Value
mailsettings.cc	string	Specify additional Cc email notification addresses.	-	-
mailsettings.bcc	string	Specify additional Bcc email notification addresses.	-	-
mailsettings.subject	string	Specify the email subject.	-	Migration task information . (Waiting for Action.)
mailsettings.body	file	Specify the text of the email body.	-	Confirm the LUN paths of the target volumes in the Task Details dialog box. %taskDetails% For the target hosts, make sure that all of the LUN paths of the TARGET storage systems are online, and then click Migrate.
deleteHostGroupOption	boolean	Select the check box to delete the host group.	true or false	false

KeyName	Type	Description	Range	Default Value
deleteVolumeOption	boolean	Select the check box to delete the volume.	true or false	false
storage_lock_total_wait_time	integer	Specifies the lock waiting time upper limit when acquiring the storage lock while change the configuration.	305 - 630720000	604800
addMigrationProgressTo Notes	boolean	Specifies whether to automatically add the migration progress to the Notes of the Create Online Migration Pair task. If you enable this feature, create the Migrate Data for Online Migration Pair and Clean up Online Migration Pair services in the same service group as the Create Online Migration Pair service.	true or false	false
provisioning.fabricSetting.enabled	boolean	Specifying True enables fabric information collection functionality.	true or false	false
provisioning.FabricConnectionType	string	Specify the fabric type, either FOS_PrimarySwitch or DCNM to filter the Category in Connections.	FOS_PrimarySwitch, DCNM	-

KeyName	Type	Description	Range	Default Value
provisioning.fabricSetting.connections	file	Specify the connection defined in the Web Service Connections on the Administration Tab. If this value is omitted, the system uses all connections that are defined for the product name listed in the Web Service Connections.	See the following File type property list	-
provisioning.fabricSetting.fabrics	string	Specify the fabric name. Separate multiple values by commas. If omitted, all fabrics defined as FOS_PrimarySwitch or DCNM in Connections will be used.	-	-
provisioning.fabricSetting.usingExistingZone	boolean	Specify whether to select a predefined zone or any connectable path. If you specify True, the system selects paths within the range of the existing active zone setting. If you specify False, the system selects connectable paths regardless of the existing Zone setting.	true or false	false

KeyName	Type	Description	Range	Default Value
provisioning.fabricSetting.hops.restriction	boolean	Determines whether the service will fail if there is no path that matches the specified collection range.	true or false	false
provisioning.fabricSetting.hops.range	integer	When using the host restriction option, specify the collection range by the number of hops.	-	0
provisioning.zoneSetting.enabled	boolean	Specify True to enable the modify zone settings functionality.	true or false	false
provisioning.zoneSetting.useExistingZoneAliases	boolean	Specify True to use predefined zone aliases regardless of the naming conventions the user specifies. If you specify False, the system selects zone aliases that follow the naming conventions. In either case, if there are no existing zone aliases, the system creates new zone aliases that follow the naming conventions.	true or false	false
provisioning.zoneSetting.updateActiveZoneConfiguration	boolean	Specify True to add a zone to the active zone configuration.	true or false	true

KeyName	Type	Description	Range	Default Value
provisioning.zoneSetting.zoneConfigurationName	string	To add a zone to a zone configuration other than the active configuration, specify the name of the zone configuration in which to add the zone.	-	-
provisioning.zoneSetting.namingScript.zone	file	Specify the naming convention script that determines the zone name for the path.	-	See the following provisioning.zoneSetting.namingScript.zone example
provisioning.zoneSetting.namingScript.hostZoneAlias	file	Specify the naming convention script that determines the zone alias name for the host port.	-	See the following provisioning.zoneSetting.namingScript.hostZoneAlias example
provisioning.zoneSetting.namingScript.storageZoneAlias	file	Specify the zone information.	-	See the following provisioning.zoneSetting.namingScript.storageZoneAlias example
provisioning.zoneSetting.intervalForEachFabricSettings	integer	-	-	0

File type property list

Table 480 SourceSAConnection

Data nesting information		Description	Range
value			
	productName	Category	-
	name	Name	-
	ipAddress	IP address/host name	-
	port	Port	-
	protocol	Protocol	-
	userID	User ID	-
	status	Status	-
	connectedTime	Connected time	-

Table 481 SourceHostsFilter

Data nesting information		Description	Range
value*			
	key	Key	-
	operator	Operator	-
	value	Value	-
*: Repeatable. Repeatable items must be repeated and must include all lower layer tags.			

Table 482 SourceHosts

Data nesting information		Description	Range
value			
	serverId	ID	-
	serverName	Name	-
	description	Description	-
	ipAddress	IP address	-
	protocol	Protocol	-

Data nesting information		Description	Range
	wwpns	WWN	-
	iscsiNames	iSCSI name	-
	osType	OS type	-
	serverGroupName	Server group name	-
	chapUser	CHAP user	-
	attachedStorageSystem	Attached storage system	-
	attachedVirtualStorageMachine	Attached virtual storage machine	-
	attachedVolumeCount	Attached volume count	-
	storagePortIds	Port ID	-

**Table 483 SourceConfigurationManagerConnection,
TargetConfigurationManagerConnection**

Data nesting information		Description	Range
value			
	productName	Category	-
	name	Name	-
	ipAddress	IP address/host name	-
	port	Port	-
	protocol	Protocol	-
	userID	User ID	-
	status	Status	-
	connectedTime	Connected time	-

Table 484 SourceStorageSystem

Data nesting information		Description	Range
value			
	storageDeviceId	Storage device ID	-
	model	Model	-

Data nesting information		Description	Range
	serialNumber	Serial number	-
	svplp	SVP IP address	-

Table 485 SourceVolumesFilter

Data nesting information			Description	Range
value				
	resourceGroupFilter		Source volume filter (resource group)	-
	value_RG		Resource group name	-
	volumeFilters		Source volume filter	-
		key	Key	-
		operator	Operator	-
		value	Value	-

Table 486 SourceVolumes

Data nesting information		Description	Range
value			
	storageDeviceId	Storage device ID	-
	ldevId	LDEV ID	-
	label	Label	-
	byteFormatCapacity	Capacity	-
	blockCapacity	Block capacity	-
	poolId	Pool ID	-
	portIds	Port ID	-
	hostGroupNames	Host group name	-
	iSCSINames	iSCSI Name	-
	dataReductionMode	Data reduction mode	-
	resourceGroupId	Resource group ID	-
	virtualStorageMachine	Virtual storage machine	-

Table 487 TargetStorageSystem

Data nesting information		Description	Range
value			
	storageDeviceId	Storage device ID	-
	model	Model	-
	serialNumber	Serial number	-
	svplp	SVP IP address	-
	compressionAcceleration		"available", "unavailable"

Table 488 TargetResourceGroup

Data nesting information		Description	Range
value			
	resourceGroupName	Resource group name	-
	resourceGroupId	Resource group ID	-
	virtualStorageMachine	Virtual storage machine	-
	virtualStorageId	Virtual storage system ID	-
	virtualModel	Virtual model	-
	virtualSerialNumber	Virtual serial number	-
	sourceVirtualStorageMachine	Source virtual storage machine	-

Table 489 TargetPool

Data nesting information		Description	Range
value			
	poolId	Pool ID	-
	poolName	Pool name	-
	poolType	Pool type	-
	usedCapacityRate	Used capacity rate (%)	-
	availableVolumeCapacity	Available capacity	-
	totalPoolCapacity	Total capacity	-

Data nesting information		Description	Range
	numOfLdevs	Number of volumes	-

Table 490 PortMappings

Data nesting information		Description	Range
value*			
	sourcePort	Source storage port	-
	targetPort	Target storage ports	-
*: Repeatable. Repeatable items must be repeated and must include all lower layer tags.			

Table 491 QuorumDisk

Data nesting information		Description	Range
value			
	QuorumDiskId	Quorum disk ID	-
	serialNumber	Serial number	-
	storageType	Storage type	-
	primaryStatus	Primary status	-
	secondaryStatus	Secondary status	-

Table 492 provisioning.fabricSetting.connections

Data nesting information		Description	Range
value			
	productName	Category	-
	name	Name	-
	ipAddress	IP Address/Host Name	-
	port	Port	-
	protocol	Protocol	-
	userID	User ID	-

Data nesting information		Description	Range
	status	Status	-
	connectedTime	Connected Time	-

provisioning.zoneSetting.namingScript examples

provisioning.zoneSetting.namingScript.zone example

```
(function(args) {
  var name = args.hostName;
  if (name === null || !(typeof(name) == "string" || name instanceof String)) {
    throw new Error("Host name must be a string or null: " + name);
  }
  name = name.replace(/^[A-Za-z0-9_]/g, '_');
  var wwn = args.hostPortWorldWideName;
  if (wwn === null || !(typeof (wwn) == "string" || wwn instanceof String)) {
    throw new Error("Host port WWN must be a string: " + wwn);
  }
  name = name + '_' + wwn.replace(/:/g, '').slice(-4);
  if (name.length > 64) {
    throw new Error("Zone alias name must be within 64 characters: " + name);
  }
  if (/^[A-Z]/i.test(name) == false) {
    throw new Error("Zone alias name must start with a alphabet: " + name);
  }
  var SERVERALIAS = name;
  var serial = args.storageSystemSerialNumber;
  if (serial === null || !(typeof (serial) == "string" || serial instanceof String)) {
    throw new Error("Storage System Serial Number must be a string: " + serial);
  }
  name = args.storageSystemName; if (name) {
    if (!(typeof(name) == "string" || name instanceof String)) {
      throw new Error("Storage System name must be a string or undefined: " + name);
    }
  }
  name = name + '_' + serial.replace(/:/g, '').slice(-4);
  else{ name = 'SN'+serial; }
  name = name.replace(/^[A-Za-z0-9_]/g, '_');
  var PortName = args.storagePortName
  if (PortName === null || !(typeof(PortName) == "string" || PortName instanceof String)) {
    throw new Error("Port Name must be a string: " + PortName);
  }
  PortName = PortName.replace(/^[A-Za-z0-9_]/g, '_');
```

```

name = name + '_' + PortName; if (name.length > 64) {
  throw new Error("Zone alias name must be within 64 characters: " + name);
}
if (/^[A-Z]/i.test(name) == false) {
  throw new Error("Zone alias name must start with a alphabet: " + name);
}
var ARRAYALIAS = name; var name1 = SERVERALIAS + '_' + ARRAYALIAS;
if (name1.length > 64) {
  throw new Error("Zone alias name must be within 64 characters: " +
name1);
}
if (/^[A-Z]/i.test(name1) == false) {
  throw new Error("Zone alias name must start with a alphabet: " + name1);
}
return name1;
})

```

provisioning.zoneSetting.namingScript.hostZoneAlias example

```

(function(args) {
  var name = args.hostName;
  if (name === null || !(typeof(name) == "string" || name instanceof
String)) {
    throw new Error("Host name must be a string: "+ name);
  }
  name = name.replace(/^[A-Za-z0-9_]/g, '_');
  var wwn = args.hostPortWorldWideName;
  if (wwn === null || !(typeof(wwn) == "string" || wwn instanceof String))
{
    throw new Error("Host port WWN must be a string: " + wwn);
  }
  name = name + '_' + wwn.replace(/:/g, '').slice(-4); if (name.length >
64) {
    throw new Error("Zone alias name must be within 64 characters: " + name);
  }
  if (/^[A-Z]/i.test(name) == false) {
    throw new Error("Zone alias name must start with a alphabet: " + name);
  }
  return name;
})

```

provisioning.zoneSetting.namingScript.storageZoneAlias example

```

(function(args) {
  var name = args.storageSystemName; if (name) {
    if (!(typeof(name) == "string" || name instanceof String)) {
      throw new Error("Storage system name must be a string or null: "+ name);
    }
    name = name.replace(/^[A-Za-z0-9_]/g, '_');
  }
}

```

```

var serial = args.storageSystemSerialNumber;
if (serial === null || !(typeof (serial) == "string" || serial instanceof
String)) {
  throw new Error("Storage System Serial Number must be a string: " +
serial);
}
var PortName = args.storagePortName
if (PortName === null || !(typeof(PortName) == "string" || PortName
instanceof String)) {
  throw new Error("Port Name must be a string: "+ PortName);
}
PortName = PortName.replace(/^[A-Za-z0-9_]/g, '_');
if(name){ name = name + '_' + serial.replace(/:/g, '').slice(-4) + '_' +
PortName;
}
else {
  name = 'SN' + serial.replace(/:/g, '') + '_' + PortName;
}
if (name.length > 64) {
  throw new Error("Zone alias name must be within 64 characters: " + name);
}
if (/^[A-Z]/i.test(name) == false) {
  throw new Error("Zone alias name must start with a alphabet: " + name);
} return name;
})

```

Create Online Migration Pair (task details)

KeyName	type	Description	Range
message	File	Describes the required user actions after the Create Online Migration Pair task is completed.	-
PrimarySite_Primary VolumesLUNPathConfigurationInformation	File	Stores LUN path information for the Source Site from the specified volumes.	See the following File type property list
SecondarySite_SecondaryVolumesLUNPathConfigurationInformation	File	Stores allocated LUN path information for the target site based on the volume allocation results.	See the following File type property list
CopyGroupConfigurationInformation	File	Stores copy group information.	See the following File type property list

KeyName	type	Description	Range
provisioning.taskResult.createdZoneConfigurations	File	Stores the new zone configuration.	See the following File type property list
provisioning.taskResult.createdZones	File	Stores the new zone information.	See the following File type property list
provisioning.taskResult.createdZoneAliases	File	Stores the new zone aliases.	See the following File type property list
provisioning.taskResult.updatedZoneConfigurations	File	Stores the updated zone configuration.	See the following File type property list
provisioning.taskResult.updatedZones	File	Stores the updated zone information.	See the following File type property list
provisioning.taskResult.updatedZoneAliases	File	Stores the updated zone aliases.	See the following File type property list

File type property list

Table 493 PrimarySite_PrimaryVolumesLUNPathConfigurationInformation, SecondarySite_SecondaryVolumesLUNPathConfigurationInformation

Data nesting information		Description	Range
value			
	hostPort	Host port	-
	storagePort	Storage port	-
	lun	LUN	-
	portType	Port type	-
	capacity	Capacity	-
	ldevId	Volume	-
	hostGroupNameOrIscsiTarget	Host group name/iSCSI target alias	-
	iscsiTargetName	iSCSI target name	-
	model	Model	-
	serialNumber	Serial number	-

Data nesting information		Description	Range
	ldevLabel	LDEV Label	-
	resourceGroupName	Resource group	-
	virtualLdevId	Virtual LDEV ID	-
	virtualModel	Virtual model	-
	virtualSerialNumber	Virtual serial number	-
	configurationManager	Configuration Manager	-
	poolId	Pool	-
	tcpPort	TCP port	-
	ipv4Address	IPv4 address	-
	ipv6LinkLocalAddress	IPv6 link local address	-
	ipv6GlobalAddress	IPv6 global address	-

Table 494 CopyGroupConfigurationInformation

Data nesting information		Description	Range
value			
	muNumber	MU number	-
	quorumDiskId	Quorum disk ID	-
	siteInformation*	Site information	-
	primaryOrSecondary	Primary/secondary	-
	model	Model	-
	serialNumber	Serial number	-
	virtualSerialNumber	Virtual serial number	-
	configurationManager	Configuration Manager	-
	createdCopyPairs*		-
	primaryLdevId	Primary volume	-
	primaryModel	Primary model	-
	primarySerialNumber	Primary serial number	-
	secondaryLdevId	Secondary volume	-

Data nesting information		Description	Range
	secondaryModel	Secondary model	-
	secondarySerialNumber	Secondary serial number	-
	virtualSerialNumber	Virtual serial number	-
	fenceLevel	Fence level	-
	primaryConfigurationManager	Primary Configuration Manager	-
	secondaryConfigurationManager	Secondary Configuration Manager	-
* Repeatable. Repeatable items must be repeated and must include all lower layer tags.			

Table 495 provisioning.taskResult.createdZoneConfigurations

Data nesting information		Description	Range
values*		List of new zone configurations	-
	name	Name of new zone configuration name	-
	bnaname	Name of Switch Management Server/ FOS_PrimarySwitch	-
	fabricName	Name of fabric where the settings exist	-
	zoneNames!	Zone to be added to the created zone configuration	-
* Repeatable. Repeatable items must be repeated and must include all lower layer tags.			

Table 496 provisioning.taskResult.createdZones

Data nesting information		Description	Range
values*		List of new zones	-
	name	Name of new zone	-
	bnaname	Name of Switch Management Server/ FOS_PrimarySwitch	-
	fabricName	Name of fabric where the settings exist	-
	aliasNames!	Zone alias to be added to the created zone	-
	memberNames!	WWN of the port added to the created zone	-
* Repeatable. Repeatable items must be repeated and must include all lower layer tags.			

Table 497 provisioning.taskResult.createdZoneAliases

Data nesting information		Description	Range
values*		List of new zone aliases	-
	name	Name of new zone alias	-
	bnaname	Name of Switch Management Server/ FOS_PrimarySwitch	-
	fabricName	Name of fabric where the settings exist	-
	memberNames!	WWN of the port added to the created zone alias	-
* Repeatable. Repeatable items must be repeated and must include all lower layer tags.			

Table 498 provisioning.taskResult.updatedZoneConfigurations

Data nesting information		Description	Range
values*		List of zone configurations where the settings were updated	-
	name	Name of zone configuration where the settings were updated	-
	bnaname	Name of Switch Management Server/ FOS_PrimarySwitch	-
	fabricName	Name of fabric where the settings exist	-
	zoneNames*	Name of added zone	-
* Repeatable. Repeatable items must be repeated and must include all lower layer tags.			

Table 499 provisioning.taskResult.updatedZones

Data nesting information		Description	Range
values*		List of zones where the settings were updated	-
	name	Name of zone where the settings were updated.	-
	bnaname	Name of Switch Management Server/ FOS_PrimarySwitch	-
	fabricName	Name of fabric where the settings exist	-
	aliasNames*	Name of added zone alias	-
	memberNames*	WWN of added port	-

Data nesting information	Description	Range
* Repeatable. Repeatable items must be repeated and must include all lower layer tags.		

Table 500 provisioning.taskResult.updatedZoneAliases

Data nesting information	Description	Range
values*	List of zone aliases where the settings were updated	-
name	Name of zone alias where the settings were updated	-
bnaname	Name of Switch Management Server/ FOS_PrimarySwitch	-
fabricName	Name of fabric where the settings exist	-
memberNames	WWN of added port	-
* Repeatable. Repeatable items must be repeated and must include all lower layer tags.		

Create Online Migration Pairs for Multiple Hosts service properties

Use the following properties to modify or create values for the Create Online Migration Pairs for Multiple Hosts service.

Create Online Migration Pairs for Multiple Hosts (edit)

KeyName	Type	Description	Range	Default Value
SourceSAConnection	file	Specify the Source Ops Center Administrator Connection for selecting migration source hosts.	See the following File type property list	-
SourceHostsFilter	file	Use the filters to display only the source hosts that match the specified criteria.	See the following File type property list	-

KeyName	Type	Description	Range	Default Value
JoinHostFiltersBy	string	Use the "and" and the "or" operators to join multiple filters.	"and", "or"	and
HostRowsPerPage	integer	Use the filter to display only the specified number of source hosts.	50, 100, 200, 500, 1000	50
HostCurrentPage	integer	Use the filter to display only the specified page number of the rows per page number of source hosts.	-	1
SourceHosts	file	Specify the source hosts.	See the following File type property list	-
SourceConfigurationManagerConnection	file	Specify the Source Configuration Manager Connection for migration.	See the following File type property list	-
TargetConfigurationManagerConnection	file	Specify the Target Configuration Manager Connection for migration.	See the following File type property list	-
TargetStorageSystem	file	Specify the Target Storage System for migration.	See the following File type property list	-
TargetResourceGroup	file	Specify the Target Resource Group.	See the following File type property list	-
TargetPool	file	Specify the Target Pool.	See the following File type property list	-

KeyName	Type	Description	Range	Default Value
PortMappings	file	Specify mappings for the source and target storage ports. Based on the mappings, the system configures the I/O path between the host and the target storage port.	See the following File type property list	-
CapacitySavingSettingsForTargetVolumes	string	<p>Specify how to apply Capacity Saving settings to target volumes.</p> <p>If "Same as source volumes" is specified, the settings will be applied in the same way as the Capacity Saving settings for source volumes.</p> <p>If "Specify Capacity Saving settings" is specified, the settings selected in the following properties will be applied.</p> <p>If you select the storage system with "Compression Acceleration" available in the "Target Storage System", then Compression Acceleration is enabled when the capacity saving function is enabled.</p>	"Same as source volumes", "Specify Capacity Saving settings"	Same as source volumes

KeyName	Type	Description	Range	Default Value
		If you select a storage system where "Compression Acceleration" is unavailable, then Compression Acceleration is disabled.		
CapacitySavingFunction	string	Select Capacity Saving Function	"None", "Compression", "Deduplication and Compression"	None
CapacitySavingMode	string	Select Capacity Saving Mode	"Inline mode", "Post-process mode"	Post-process mode

KeyName	Type	Description	Range	Default Value
SetCapacitySaving	string	<p>Specify when to apply capacity saving settings to target volumes.</p> <p>If "Before migration" is specified, the settings are applied before copying from the source volumes to the target volumes. Capacity saving begins at the start of migration, but the time required for migration increases.</p> <p>If "After migration" is specified, the settings are applied after copying from the source volumes to the target volumes is complete. The migration time will not increase, but capacity saving will begin after the migration is complete.</p>	"Before migration", "After migration"	Before migration
CopyPace	integer	Specify the Copy Pace (Slow:3, Medium:8, or Fast:15).	1,2,3,4,5,6,7,8,9,10,11,12,13,14,15	8
PathGroupIdSelection	string	Specify whether to manually select the path group ID.	"Auto Selection", "Manual Selection"	Auto Selection

KeyName	Type	Description	Range	Default Value
PathGroupId	string	Specify the path group ID.	00, 01, 02, 03, 04, 05, 06, 07, 08, 09, 0A, 0B, 0C, 0D, 0E, 0F, 10, 11, 12, 13, 14, 15, 16, 17, 18, 19, 1A, 1B, 1C, 1D, 1E, 1F, 20, 21, 22, 23, 24, 25, 26, 27, 28, 29, 2A, 2B, 2C, 2D, 2E, 2F, 30, 31, 32, 33, 34, 35, 36, 37, 38, 39, 3A, 3B, 3C, 3D, 3E, 3F, 40, 41, 42, 43, 44, 45, 46, 47, 48, 49, 4A, 4B, 4C, 4D, 4E, 4F, 50, 51, 52, 53, 54, 55, 56, 57, 58, 59, 5A, 5B, 5C, 5D, 5E, 5F, 60, 61, 62, 63, 64, 65, 66, 67, 68, 69, 6A, 6B, 6C, 6D, 6E, 6F, 70, 71, 72, 73, 74, 75, 76, 77, 78, 79, 7A, 7B, 7C, 7D, 7E, 7F, 80, 81, 82, 83, 84, 85, 86, 87, 88, 89, 8A, 8B, 8C, 8D, 8E, 8F, 90, 91, 92, 93, 94, 95, 96, 97, 98, 99, 9A, 9B, 9C, 9D, 9E, 9F, A0, A1, A2, A3, A4, A5, A6, A7, A8, A9, AA, AB, AC, AD, AE, AF, B0, B1, B2, B3, B4, B5, B6, B7,	00

KeyName	Type	Description	Range	Default Value
			B8, B9, BA, BB, BC, BD, BE, BF, C0, C1, C2, C3, C4, C5, C6, C7, C8, C9, CA, CB, CC, CD, CE, CF, D0, D1, D2, D3, D4, D5, D6, D7, D8, D9, DA, DB, DC, DD, DE, DF, E0, E1, E2, E3, E4, E5, E6, E7, E8, E9, EA, EB, EC, ED, EE, EF, F0, F1, F2, F3, F4, F5, F6, F7, F8, F9, FA, FB, FC, FD, FE, FF	
UseDisklessQuorum	boolean	Specify whether to use diskless quorum.	true or false	true
QuorumDisk	file	Specify the quorum disk.	See the following File type property list	-
RunZeroPageReclaim	boolean	Specify whether to run zero page reclaim when the online migration is completed.	true or false	true
mailsettings.enable	boolean	Specifies whether to send an email notification when the migration target volume path allocation is complete. This enables you to confirm the path allocation listed in the email, then bring it online.	true or false	false

KeyName	Type	Description	Range	Default Value
mailsettings.to	string	Specifies the primary (TO) email notification addresses.	-	-
mailsettings.cc	string	Specifies additional CC email notification addresses.	-	-
mailsettings.bcc	string	Specifies additional BCC email notification addresses.	-	-
mailsettings.subject	string	Specifies the email subject.	-	Migration task information. (Waiting for Action.)

KeyName	Type	Description	Range	Default Value
mailsettings.body	file	Specifies the text of the email body.	-	Confirm the LUN paths of the target volumes in the Task Details dialog box. %taskDetails% For the target hosts, make sure that all of the LUN paths of the TARGET storage systems are online, and then click Migrate.
deleteHostGroupOption	boolean	Select the checkbox to delete the Host Group.	true or false	false
deleteVolumeOption	boolean	Select the checkbox to delete the Volume.	true or false	false
storage_lock_total_wait_time	integer	Specifies the lock waiting time upper limit when acquiring the storage lock while change the configuration.	305 - 630720000	604800

KeyName	Type	Description	Range	Default Value
addMigrationProgressToNotes	boolean	Specifies whether to automatically add the migration progress to the Notes of the Create Online Migration Pair task. If you enable this feature, create the Migrate Data for Online Migration Pair and Clean up Online Migration Pair services in the same service group as the Create Online Migration Pairs for Multiple Hosts service.	true or false	false
provisioning.fabricSetting.enabled	boolean	Specifying True enables fabric information collection functionality.	true or false	false
provisioning.FabricConnectionType	string	Specify the fabric type, either FOS_PrimarySwitch or DCNM to filter the Category in Connections.	FOS_PrimarySwitch, DCNM	-
provisioning.fabricSetting.connections	file	Specify the connection defined in the Web Service Connections on the Administration Tab. If this value is omitted, the system uses all connections that are defined for the product name listed in the Web Service Connections.	See the following File type property list	-

KeyName	Type	Description	Range	Default Value
provisioning.fabricSetting.fabrics	string	Specify the fabric name. Separate multiple values by commas. If omitted, all fabrics defined as FOS_PrimarySwitch or DCNM in Connections will be used.	-	-
provisioning.fabricSetting.usingExistingZone	boolean	Specifies whether to select a predefined zone or any connectable path. If you specify True, the system selects paths within the range of the existing active Zone setting. If you specify False, the system selects connectable paths regardless of the existing Zone setting.	true or false	false
provisioning.fabricSetting.hops.restriction	boolean	Determines whether the service will fail if there is no path that matches the specified collection range.	true or false	false
provisioning.fabricSetting.hops.range	integer	When using the Host Restriction option, specify the collection range by the number of hops.	-	0
provisioning.zoneSetting.enabled	boolean	Specify True to enable the modify zone settings functionality.	true or false	false

KeyName	Type	Description	Range	Default Value
provisioning.zoneSetting.useExistingZoneAliases	boolean	Specify True to use predefined Zone Aliases regardless of the naming conventions the user specifies. If you specify False, the system selects Zone Aliases that follow the naming conventions. In either case, if there are no existing Zone Aliases, the system creates new Zone Aliases that follow the naming conventions.	true or false	false
provisioning.zoneSetting.updateActiveZoneConfiguration	boolean	Specify True to add a Zone to the active Zone Configuration.	true or false	true
provisioning.zoneSetting.zoneConfigurationName	string	To add a zone to a Zone Configuration other than the active configuration, specify the name of the Zone Configuration in which to add the zone.	-	-
provisioning.zoneSetting.namingScript.zone	file	Specify the naming convention script that determines the Zone name for the path.	-	See the following provisioning.zoneSetting.namingScript.zone example

KeyName	Type	Description	Range	Default Value
provisioning.zoneSetting.namingScript.hostZoneAlias	file	Specify the naming convention script that determines the Zone Alias name for the host port.	-	See the following provisioning.zoneSetting.namingScript.hostZoneAlias example
provisioning.zoneSetting.namingScript.storageZoneAlias	file	Specify the zone information.	-	See the following provisioning.zoneSetting.namingScript.storageZoneAlias example
AutoGenerateTaskName	boolean	Specify whether to set the task name automatically for auto-registered tasks.	-	-
TaskName	string	Specify the task name for auto-registered tasks.	128 characters or less	-
MarkTasksAsToDo	boolean	Specify whether to mark the auto-registered tasks as To Do.	-	-

File type property list

Table 501 SourceSACConnection

Data nesting information		Description	Range
value			
	productName	-	-
	name	-	-

Data nesting information		Description	Range
	ipAddress	-	-
	port	-	-
	protocol	-	-
	userID	-	-
	status	-	-
	connectedTime	-	-

Table 502 SourceHostsFilter

Data nesting information		Description	Range
value*			
	key	-	-
	operator	-	-
	value	-	-
*: Repeatable. Repeatable items must be repeated and must include all lower layer tags.			

Table 503 SourceHosts

Data nesting information		Description	Range
value			
	serverId	-	-
	serverName	-	-
	description	-	-
	ipAddress	-	-
	protocol	-	-
	wwpns	-	-
	iscsiNames	-	-
	osType	-	-
	serverGroupName	-	-
	chapUser	-	-

Data nesting information		Description	Range
	attachedStorageSystem	-	-
	attachedVirtualStorageMachine	-	-
	attachedVolumeCount	Attached volume count	-
	storagePortIds	Port ID	-

**Table 504 SourceConfigurationManagerConnection,
TargetConfigurationManagerConnection**

Data nesting information		Description	Range
value			
	productName	-	-
	name	-	-
	ipAddress	-	-
	port	-	-
	protocol	-	-
	userID	-	-
	status	-	-
	connectedTime	-	-

Table 505 TargetStorageSystem

Data nesting information		Description	Range
value			
	storageDeviceId	Storage device ID	-
	model	Model	-
	serialNumber	Serial number	-
	svplp	SVP IP address	-
	compressionAcceleration		"available", "unavailable"

Table 506 TargetResourceGroup

Data nesting information		Description	Range
value			
	resourceGroupName	-	-
	resourceGroupId	-	-
	virtualStorageMachine	-	-
	virtualStorageId	-	-
	virtualModel	-	-
	virtualSerialNumber	-	-
	sourceVirtualStorageMachine	-	-

Table 507 TargetPool

Data nesting information		Description	Range
value			
	poolId	-	-
	poolName	-	-
	poolType	-	-
	usedCapacityRate	-	-
	availableVolumeCapacity	-	-
	totalPoolCapacity	-	-
	numOfLdevs	-	-

Table 508 PortMappings

Data nesting information		Description	Range
value			
	sourcePort	-	-
	targetPort	-	-

Table 509 QuorumDisk

Data nesting information		Description	Range
value			
	quorumDiskId	-	-
	serialNumber	-	-
	storageType	-	-
	primaryStatus	-	-
	secondaryStatus	-	-

Table 510 provisioning.fabricSetting.connections

Data nesting information		Description	Range
value			
	productName	Category	-
	name	Name	-
	ipAddress	IP Address/Host Name	-
	port	Port	-
	protocol	Protocol	-
	userID	User ID	-
	status	Status	-
	connectedTime	Connected Time	-

provisioning.zoneSetting.namingScript examples**provisioning.zoneSetting.namingScript.zone example**

```
(function(args) {
  var name = args.hostName;
  if (name === null || !(typeof(name) == "string" || name instanceof
String)) {
    throw new Error("Host name must be a string or null: " + name);
  }
  name = name.replace(/[^A-Za-z0-9_]/g, '_');
  var wwn = args.hostPortWorldWideName;
  if (wwn === null || !(typeof(wwn) == "string" || wwn instanceof String))
{
    throw new Error("Host port WWN must be a string: " + wwn);
  }
}
```

```

}
name = name + '_' + wwn.replace(/:/g, '').slice(-4);
if (name.length > 64) {
  throw new Error("Zone alias name must be within 64 characters: " + name);
}
if (/^[A-Z]/i.test(name) == false) {
  throw new Error("Zone alias name must start with a alphabet: " + name);
}
var SERVERALIAS = name;
var serial = args.storageSystemSerialNumber;
if (serial === null || !(typeof (serial) == "string" || serial instanceof String)) {
  throw new Error("Storage System Serial Number must be a string: " + serial);
}
name = args.storageSystemName; if (name) {
  if (!(typeof(name) == "string" || name instanceof String)) {
    throw new Error("Storage System name must be a string or undefined: " + name);
  }
}
name = name + '_' + serial.replace(/:/g, '').slice(-4);
else{ name = 'SN'+serial; }
name = name.replace(/^[A-Za-z0-9_]/g, '_');
var PortName = args.storagePortName
if (PortName === null || !(typeof(PortName) == "string" || PortName instanceof String)) {
  throw new Error("Port Name must be a string: " + PortName);
}
PortName = PortName.replace(/^[A-Za-z0-9_]/g, '_');
name = name + '_' + PortName; if (name.length > 64) {
  throw new Error("Zone alias name must be within 64 characters: " + name);
}
if (/^[A-Z]/i.test(name) == false) {
  throw new Error("Zone alias name must start with a alphabet: " + name);
}
var ARRAYALIAS = name; var name1 = SERVERALIAS + '_' + ARRAYALIAS;
if (name1.length > 64) {
  throw new Error("Zone alias name must be within 64 characters: " + name1);
}
if (/^[A-Z]/i.test(name1) == false) {
  throw new Error("Zone alias name must start with a alphabet: " + name1);
}
return name1;
})

```

provisioning.zoneSetting.namingScript.hostZoneAlias example

```

(function(args) {
  var name = args.hostName;
  if (name === null || !(typeof(name) == "string" || name instanceof

```

```
String)) {
  throw new Error("Host name must be a string: "+ name);
}
name = name.replace(/^[A-Za-z0-9_]/g, '_');
var wwn = args.hostPortWorldWideName;
if (wwn === null || !(typeof (wwn) == "string" || wwn instanceof String))
{
  throw new Error("Host port WWN must be a string: " + wwn);
}
name = name + '_' + wwn.replace(/:/g, '').slice(-4); if (name.length >
64) {
  throw new Error("Zone alias name must be within 64 characters: " + name);
}
if (/^[A-Z]/i.test(name) == false) {
  throw new Error("Zone alias name must start with a alphabet: " + name);
}
return name;
})
```

provisioning.zoneSetting.namingScript.storageZoneAlias example

```
(function(args) {
  var name = args.storageSystemName; if (name) {
    if (!(typeof(name) == "string" || name instanceof String)) {
      throw new Error("Storage system name must be a string or null: "+ name);
    }
    name = name.replace(/^[A-Za-z0-9_]/g, '_');
  }
  var serial = args.storageSystemSerialNumber;
  if (serial === null || !(typeof (serial) == "string" || serial instanceof
String)) {
    throw new Error("Storage System Serial Number must be a string: " +
serial);
  }
  var PortName = args.storagePortName
  if (PortName === null || !(typeof(PortName) == "string" || PortName
instanceof String)) {
    throw new Error("Port Name must be a string: "+ PortName);
  }
  PortName = PortName.replace(/^[A-Za-z0-9_]/g, '_');
  if(name){ name = name + '_' + serial.replace(/:/g, '').slice(-4) + '_' +
PortName;
}
  else {
    name = 'SN' + serial.replace(/:/g, '') + '_' + PortName;
  }
  if (name.length > 64) {
    throw new Error("Zone alias name must be within 64 characters: " + name);
  }
  if (/^[A-Z]/i.test(name) == false) {
```

```
throw new Error("Zone alias name must start with a alphabet: " + name);
} return name;
})
```

Create Online Migration Pairs for Multiple Hosts (submit)

KeyName	Type	Description	Range	Default Value
SourceSAConnection	file	Specify the Source Ops Center Administrator Connection for selecting migration source hosts.	See the following File type property list	-
SourceHostsFilter	file	Use the filters to display only the source hosts that match the specified criteria.	See the following File type property list	-
JoinHostFiltersBy	string	Use the "and" and the "or" operators to join multiple filters.	"and", "or"	and
HostRowsPerPage	integer	Use the filter to display only the specified number of source hosts.	50, 100, 200, 500, 1000	50
HostCurrentPage	integer	Use the filter to display only the specified page number of the rows per page number of source hosts.	-	1
SourceHosts	file	Specify the source hosts.	See the following File type property list	-
SourceConfigurationManagerConnection	file	Specify the Source Configuration Manager Connection for migration.	See the following File type property list	-

KeyName	Type	Description	Range	Default Value
TargetConfigurationManagerConnection	file	Specify the Target Configuration Manager Connection for migration.	See the following File type property list	-
TargetStorageSystem	file	Specify the Target Storage System for migration.	See the following File type property list	-
TargetResourceGroup	file	Specify the Target Resource Group.	See the following File type property list	-
TargetPool	file	Specify the Target Pool.	See the following File type property list	-
PortMappings	file	Specify mappings for the source and target storage ports. Based on the mappings, the system configures the I/O path between the host and the target storage port.	See the following File type property list	-
CapacitySavingSettingsForTargetVolumes	string	Specify how to apply Capacity Saving settings to target volumes. If "Same as source volumes" is specified, the settings will be applied in the same way as the Capacity Saving settings for source volumes. If "Specify Capacity Saving settings" is specified, the settings selected in the following properties will be applied.	"Same as source volumes", "Specify Capacity Saving settings"	Same as source volumes

KeyName	Type	Description	Range	Default Value
		<p>If you select the storage system with "Compression Acceleration" available in the "Target Storage System", then Compression Acceleration is enabled when the capacity saving function is enabled.</p> <p>If you select a storage system where "Compression Acceleration" is unavailable, then Compression Acceleration is disabled.</p>		
CapacitySavingFunction	string	Select Capacity Saving Function	"None", "Compression", "Deduplication and Compression"	None
CapacitySavingMode	string	Select Capacity Saving Mode	"Inline mode", "Post-process mode"	Post-process mode

KeyName	Type	Description	Range	Default Value
SetCapacitySaving	string	Specify when to apply capacity saving settings to target volumes. If "Before migration" is specified, the settings are applied before copying from the source volumes to the target volumes. Capacity saving begins at the start of migration, but the time required for migration increases. If "After migration" is specified, the settings are applied after copying from the source volumes to the target volumes is complete. The migration time will not increase, but capacity saving will begin after the migration is complete.	"Before migration", "After migration"	Before migration
CopyPace	integer	Specify the Copy Pace (Slow:3, Medium:8, or Fast:15).	1,2,3,4,5,6,7,8,9,10,11,12,13,14,15	8
PathGroupIdSelection	string	Specify whether to manually select the path group ID.	"Auto Selection", "Manual Selection"	Auto Selection

KeyName	Type	Description	Range	Default Value
PathGroupId	string	Specify the path group ID.	00, 01, 02, 03, 04, 05, 06, 07, 08, 09, 0A, 0B, 0C, 0D, 0E, 0F, 10, 11, 12, 13, 14, 15, 16, 17, 18, 19, 1A, 1B, 1C, 1D, 1E, 1F, 20, 21, 22, 23, 24, 25, 26, 27, 28, 29, 2A, 2B, 2C, 2D, 2E, 2F, 30, 31, 32, 33, 34, 35, 36, 37, 38, 39, 3A, 3B, 3C, 3D, 3E, 3F, 40, 41, 42, 43, 44, 45, 46, 47, 48, 49, 4A, 4B, 4C, 4D, 4E, 4F, 50, 51, 52, 53, 54, 55, 56, 57, 58, 59, 5A, 5B, 5C, 5D, 5E, 5F, 60, 61, 62, 63, 64, 65, 66, 67, 68, 69, 6A, 6B, 6C, 6D, 6E, 6F, 70, 71, 72, 73, 74, 75, 76, 77, 78, 79, 7A, 7B, 7C, 7D, 7E, 7F, 80, 81, 82, 83, 84, 85, 86, 87, 88, 89, 8A, 8B, 8C, 8D, 8E, 8F, 90, 91, 92, 93, 94, 95, 96, 97, 98, 99, 9A, 9B, 9C, 9D, 9E, 9F, A0, A1, A2, A3, A4, A5, A6, A7, A8, A9, AA, AB, AC, AD, AE, AF, B0, B1, B2, B3, B4, B5, B6, B7,	00

KeyName	Type	Description	Range	Default Value
			B8, B9, BA, BB, BC, BD, BE, BF, C0, C1, C2, C3, C4, C5, C6, C7, C8, C9, CA, CB, CC, CD, CE, CF, D0, D1, D2, D3, D4, D5, D6, D7, D8, D9, DA, DB, DC, DD, DE, DF, E0, E1, E2, E3, E4, E5, E6, E7, E8, E9, EA, EB, EC, ED, EE, EF, F0, F1, F2, F3, F4, F5, F6, F7, F8, F9, FA, FB, FC, FD, FE, FF	
UseDisklessQuorum	boolean	Specify whether to use diskless quorum.	true or false	true
QuorumDisk	file	Specify the quorum disk.	See the following File type property list	-
RunZeroPageReclaim	boolean	Specify whether to run zero page reclaim when the online migration is completed.	true or false	true
mailsettings.enable	boolean	Specifies whether to send an email notification when the migration target volume path allocation is complete. This enables you to confirm the path allocation listed in the email, then bring it online.	true or false	false

KeyName	Type	Description	Range	Default Value
mailsettings.to	string	Specifies the primary (TO) email notification addresses.	-	-
mailsettings.cc	string	Specifies additional CC email notification addresses.	-	-
mailsettings.bcc	string	Specifies additional BCC email notification addresses.	-	-
mailsettings.subject	string	Specifies the email subject.	-	Migration task information. (Waiting for Action.)

KeyName	Type	Description	Range	Default Value
mailsettings.body	file	Specifies the text of the email body.	-	Confirm the LUN paths of the target volumes in the Task Details dialog box. %taskDetails% For the target hosts, make sure that all of the LUN paths of the TARGET storage systems are online, and then click Migrate.
deleteHostGroupOption	boolean	Select the checkbox to delete the Host Group.	true or false	false
deleteVolumeOption	boolean	Select the checkbox to delete the Volume.	true or false	false
storage_lock_total_wait_time	integer	Specifies the lock waiting time upper limit when acquiring the storage lock while change the configuration.	305 - 630720000	604800

KeyName	Type	Description	Range	Default Value
addMigrationProgressToNotes	boolean	Specifies whether to automatically add the migration progress to the Notes of the Create Online Migration Pair task. If you enable this feature, create the Migrate Data for Online Migration Pair and Clean up Online Migration Pair services in the same service group as the Create Online Migration Pairs for Multiple Hosts service.	true or false	false
provisioning.fabricSetting.enabled	boolean	Specifying True enables fabric information collection functionality.	true or false	false
provisioning.FabricConnectionType	string	Specify the fabric type, either FOS_PrimarySwitch or DCNM to filter the Category in Connections.	FOS_PrimarySwitch, DCNM	-
provisioning.fabricSetting.connections	file	Specify the connection defined in the Web Service Connections on the Administration Tab. If this value is omitted, the system uses all connections that are defined for the product name listed in the Web Service Connections.	See the following File type property list	-

KeyName	Type	Description	Range	Default Value
provisioning.fabricSetting.fabrics	string	Specify the fabric name. Separate multiple values by commas. If omitted, all fabrics defined as FOS_PrimarySwitch or DCNM in Connections will be used.	-	-
provisioning.fabricSetting.usingExistingZone	boolean	Specifies whether to select a predefined zone or any connectable path. If you specify True, the system selects paths within the range of the existing active Zone setting. If you specify False, the system selects connectable paths regardless of the existing Zone setting.	true or false	false
provisioning.fabricSetting.hops.restriction	boolean	Determines whether the service will fail if there is no path that matches the specified collection range.	true or false	false
provisioning.fabricSetting.hops.range	integer	When using the Host Restriction option, specify the collection range by the number of hops.	-	0
provisioning.zoneSetting.enabled	boolean	Specify True to enable the modify zone settings functionality.	true or false	false

KeyName	Type	Description	Range	Default Value
provisioning.zoneSetting.useExistingZoneAliases	boolean	Specify True to use predefined Zone Aliases regardless of the naming conventions the user specifies. If you specify False, the system selects Zone Aliases that follow the naming conventions. In either case, if there are no existing Zone Aliases, the system creates new Zone Aliases that follow the naming conventions.	true or false	false
provisioning.zoneSetting.updateActiveZoneConfiguration	boolean	Specify True to add a Zone to the active Zone Configuration.	true or false	true
provisioning.zoneSetting.zoneConfigurationName	string	To add a zone to a Zone Configuration other than the active configuration, specify the name of the Zone Configuration in which to add the zone.	-	-
provisioning.zoneSetting.namingScript.zone	file	Specify the naming convention script that determines the Zone name for the path.	-	See the following provisioning.zoneSetting.namingScript.zone example

KeyName	Type	Description	Range	Default Value
provisioning.zoneSetting.namingScript.hostZoneAlias	file	Specify the naming convention script that determines the Zone Alias name for the host port.	-	See the following provisioning.zoneSetting.namingScript.hostZoneAlias example
provisioning.zoneSetting.namingScript.storageZoneAlias	file	Specify the zone information.	-	See the following provisioning.zoneSetting.namingScript.storageZoneAlias example
AutoGenerateTaskName	boolean	Specify whether to set the task name automatically for auto-registered tasks.	-	-
TaskName	string	Specify the task name for auto-registered tasks.	128 characters or less	-
MarkTasksAsToDo	boolean	Specify whether to mark the auto-registered tasks as To Do.	-	-

File type property list

Table 511 SourceSACConnection

Data nesting information		Description	Range
value			
	productName	-	-
	name	-	-

Data nesting information		Description	Range
	ipAddress	-	-
	port	-	-
	protocol	-	-
	userID	-	-
	status	-	-
	connectedTime	-	-

Table 512 SourceHostsFilter

Data nesting information		Description	Range
value*			
	key	-	-
	operator	-	-
	value	-	-
*: Repeatable. Repeatable items must be repeated and must include all lower layer tags.			

Table 513 SourceHosts

Data nesting information		Description	Range
value			
	serverId	-	-
	serverName	-	-
	description	-	-
	ipAddress	-	-
	protocol	-	-
	wwpns	-	-
	iscsiNames	-	-
	osType	-	-
	serverGroupName	-	-
	chapUser	-	-

Data nesting information		Description	Range
	attachedStorageSystem	-	-
	attachedVirtualStorageMachine	-	-
	attachedVolumeCount	Attached volume count	-
	storagePortIds	Port ID	-

**Table 514 SourceConfigurationManagerConnection,
TargetConfigurationManagerConnection**

Data nesting information		Description	Range
value			
	productName	-	-
	name	-	-
	ipAddress	-	-
	port	-	-
	protocol	-	-
	userID	-	-
	status	-	-
	connectedTime	-	-

Table 515 TargetStorageSystem

Data nesting information		Description	Range
value			
	storageDeviceId	Storage device ID	-
	model	Model	-
	serialNumber	Serial number	-
	svplp	SVP IP address	-
	compressionAcceleration		"available", "unavailable"

Table 516 TargetResourceGroup

Data nesting information		Description	Range
value			
	resourceGroupName	-	-
	resourceGroupId	-	-
	virtualStorageMachine	-	-
	virtualStorageId	-	-
	virtualModel	-	-
	virtualSerialNumber	-	-
	sourceVirtualStorageMachine	-	-

Table 517 TargetPool

Data nesting information		Description	Range
value			
	poolId	-	-
	poolName	-	-
	poolType	-	-
	usedCapacityRate	-	-
	availableVolumeCapacity	-	-
	totalPoolCapacity	-	-
	numOfLdevs	-	-

Table 518 PortMappings

Data nesting information		Description	Range
value			
	sourcePort	-	-
	targetPort	-	-

Table 519 QuorumDisk

Data nesting information		Description	Range
value			
	quorumDiskId	-	-
	serialNumber	-	-
	storageType	-	-
	primaryStatus	-	-
	secondaryStatus	-	-

Table 520 provisioning.fabricSetting.connections

Data nesting information		Description	Range
value			
	productName	Category	-
	name	Name	-
	ipAddress	IP Address/Host Name	-
	port	Port	-
	protocol	Protocol	-
	userID	User ID	-
	status	Status	-
	connectedTime	Connected Time	-

provisioning.zoneSetting.namingScript examples**provisioning.zoneSetting.namingScript.zone example**

```
(function(args) {
  var name = args.hostName;
  if (name === null || !(typeof(name) == "string" || name instanceof
String)) {
    throw new Error("Host name must be a string or null: " + name);
  }
  name = name.replace(/[^A-Za-z0-9_]/g, '_');
  var wwn = args.hostPortWorldWideName;
  if (wwn === null || !(typeof(wwn) == "string" || wwn instanceof String))
{
    throw new Error("Host port WWN must be a string: " + wwn);
  }
}
```

```

}
name = name + '_' + wwn.replace(/:/g, '').slice(-4);
if (name.length > 64) {
  throw new Error("Zone alias name must be within 64 characters: " + name);
}
if (/^[A-Z]/i.test(name) == false) {
  throw new Error("Zone alias name must start with a alphabet: " + name);
}
var SERVERALIAS = name;
var serial = args.storageSystemSerialNumber;
if (serial === null || !(typeof (serial) == "string" || serial instanceof String)) {
  throw new Error("Storage System Serial Number must be a string: " + serial);
}
name = args.storageSystemName; if (name) {
  if (!(typeof(name) == "string" || name instanceof String)) {
    throw new Error("Storage System name must be a string or undefined: " + name);
  }
}
name = name + '_' + serial.replace(/:/g, '').slice(-4);
else{ name = 'SN'+serial; }
name = name.replace(/^[A-Za-z0-9_]/g, '_');
var PortName = args.storagePortName
if (PortName === null || !(typeof(PortName) == "string" || PortName instanceof String)) {
  throw new Error("Port Name must be a string: " + PortName);
}
PortName = PortName.replace(/^[A-Za-z0-9_]/g, '_');
name = name + '_' + PortName; if (name.length > 64) {
  throw new Error("Zone alias name must be within 64 characters: " + name);
}
if (/^[A-Z]/i.test(name) == false) {
  throw new Error("Zone alias name must start with a alphabet: " + name);
}
var ARRAYALIAS = name; var name1 = SERVERALIAS + '_' + ARRAYALIAS;
if (name1.length > 64) {
  throw new Error("Zone alias name must be within 64 characters: " + name1);
}
if (/^[A-Z]/i.test(name1) == false) {
  throw new Error("Zone alias name must start with a alphabet: " + name1);
}
return name1;
})

```

provisioning.zoneSetting.namingScript.hostZoneAlias example

```

(function(args) {
  var name = args.hostName;
  if (name === null || !(typeof(name) == "string" || name instanceof

```

```
String)) {
  throw new Error("Host name must be a string: " + name);
}
name = name.replace(/^[A-Za-z0-9_]/g, '_');
var wwn = args.hostPortWorldWideName;
if (wwn === null || !(typeof (wwn) == "string" || wwn instanceof String))
{
  throw new Error("Host port WWN must be a string: " + wwn);
}
name = name + '_' + wwn.replace(/:/g, '').slice(-4); if (name.length >
64) {
  throw new Error("Zone alias name must be within 64 characters: " + name);
}
if (/^[A-Z]/i.test(name) == false) {
  throw new Error("Zone alias name must start with a alphabet: " + name);
}
return name;
})
```

provisioning.zoneSetting.namingScript.storageZoneAlias example

```
(function(args) {
  var name = args.storageSystemName; if (name) {
    if (!(typeof(name) == "string" || name instanceof String)) {
      throw new Error("Storage system name must be a string or null: " + name);
    }
    name = name.replace(/^[A-Za-z0-9_]/g, '_');
  }
  var serial = args.storageSystemSerialNumber;
  if (serial === null || !(typeof (serial) == "string" || serial instanceof
String)) {
    throw new Error("Storage System Serial Number must be a string: " +
serial);
  }
  var PortName = args.storagePortName
  if (PortName === null || !(typeof(PortName) == "string" || PortName
instanceof String)) {
    throw new Error("Port Name must be a string: " + PortName);
  }
  PortName = PortName.replace(/^[A-Za-z0-9_]/g, '_');
  if(name){ name = name + '_' + serial.replace(/:/g, '').slice(-4) + '_' +
PortName;
}
  else {
    name = 'SN' + serial.replace(/:/g, '') + '_' + PortName;
  }
  if (name.length > 64) {
    throw new Error("Zone alias name must be within 64 characters: " + name);
  }
  if (/^[A-Z]/i.test(name) == false) {
```

```
throw new Error("Zone alias name must start with a alphabet: " + name);
} return name;
})
```

Create Online Migration Pairs for Multiple Hosts (task details)

KeyName	Type	Description	Range
createdDisklessQuorumId	string	Stores created Diskless Quorum ID.	-
AutoRegisteredServiceInformation	File	Stores information of the auto-registered service.	See the following File type property list
AutoRegisteredTaskInformation	File	Stores information of the auto-registered tasks.	See the following File type property list
VolumeSharingHosts	File	Stores information of the hosts sharing the same volume. For migration of these hosts, run the Create Online Migration Pair service after specifying all of them in single task.	See the following File type property list

File type property list

Table 521 AutoRegisteredServiceInformation

Data nesting information		Description	Range
value			
	instanceID	-	-
	name	-	-
	favorite	-	-
	description	-	-
	serviceGroupName	-	-
	serviceTemplateName	-	-

Data nesting information		Description	Range
	vendorName	-	-
	version	-	-
	tags	-	-
	serviceState	-	-
	createTime	-	-
	modifyTime	-	-
	lastSubmitTime	-	-

Data nesting information		Description	Range
value*			
	instanceID	-	-
	name	-	-
	toDo	-	-
	status	-	-
	submitTime	-	-
	startTime	-	-
	completionTime	-	-
	scheduleType	-	-
	description	-	-
	serviceName	-	-
	serviceGroupName	-	-
	tags	-	-
	serviceState	-	-
	submitter	-	-
	notes	-	-
* Repeatable. Repeatable items must be repeated and must include all lower layer tags.			

Table 522 VolumeSharingHosts

Data nesting information		Description	Range
value*			
	serverId	-	-
	serverName	-	-
	description	-	-
	ipAddress	-	-
	protocol	-	-
	wwpns	-	-
	iscsiNames	-	-
	osType	-	-
	serverGroupName	-	-
	chapUser	-	-
	attachedStorageSystem	-	-
	attachedVirtualStorageMachine	-	-
	attachedVolumeCount	-	-
	dkcDataSavingType	-	-
	storagePortIds	-	-
* Repeatable. Repeatable items must be repeated and must include all lower layer tags.			

Expand Volume Capacity service properties

Use the following properties to modify or create values for the Expand Volume Capacity service.

Expand Volume Capacity (edit)

KeyName	Type	Description	Range	Default Value
SourceConfigurationManagerConnection	file	Specify the Configuration Manager REST Web Service connection for the storage system to be configured.	See the following File type property list	-
SourceStorageSystem	file	Specify the storage system.	See the following File type property list	-
SourceVolumesFilter	file	Specify conditions for filtering the candidate volumes. Not all candidates are displayed when there are many candidate volumes. Specify the conditions and narrow down.	See the following File type property list	-
JoinFiltersBy	string	Use the "and" and the "or" operators to join multiple filters.	and, or	and
VolumeRowsPerPage	integer	Use the filter to display only the specified number of source volumes.	50, 100, 200, 500, 1000	50
VolumeCurrentPage	integer	Use the filter to display only the specified page number of the source volumes.	-	1

KeyName	Type	Description	Range	Default Value
SourceVolumes	file	Specify the source volume.	See the following File type property list	-
expandType	string	Specify the expansion type.	Increase Capacity, Total Capacity	Increase Capacity
capacityFormat	string	Select how to specify the capacity format.	Byte, Block	Byte
capacityInMiB	integer	Specify the capacity in bytes.	-	-
capacityInBlock	string	Specify the capacity in blocks.	-	-

File type property list

Table 523 SourceConfigurationManagerConnection

Data nesting information		Description	Range
value			
	productName	Category	"ConfigurationManager"
	name	Name	-
	ipAddress	IP Address/Host Name	-
	port	Port	-
	protocol	Protocol	-
	userID	User ID	-
	status	Status	-
	connectedTime	Connected Time	-

Table 524 SourceStorageSystem

Data nesting information		Description	Range
value			
	storageDeviceId	Storage Device ID	-
	model	Model	-
	serialNumber	Serial Number	-
	svIp	SVP IP Address	-
	ctl1Ip	CTL1 IP Address	-
	ctl2Ip	CTL2 IP Address	-
	targetCtl	Operated Controller	-

Table 525 SourceVolumesFilter

Data nesting information			Description	Range
value				
	resourceGroupFilter		Source Volume Filter (Resource Group)	true/false
	value_RG		Resource Group Name	-
	volumeFilters*		Source Volume Filter	0-
		key	Key	"LDEV ID","Label","Pool ID","Host Group Name","iSCSI Name","Port ID"
		operator	Operator	If the key is "LDEV ID" or "Pool ID" : '=', '<', '>', '<=', '>=' or '!='. In case of "Label", "Port ID", "Host Group Name", "iSCSI Name" : '=', '!=', 'starts with', 'ends with'
		value	Value	-
*: Repeatable. Repeatable items must be repeated and must include all lower layer tags.				

Table 526 SourceVolumes

Data nesting information		Description	Range
value			
	storageDeviceId	Storage device ID	0
	ldevId	LDEV ID	0-16777215
	label	Volume label	-
	byteFormatCapacity	Capacity	-
	blockCapacity	Block capacity	-
	poolId	Pool ID	-
	portIds	Port ID	-
	hostGroupNames	Host Group Name	-
	iSCSINames	iSCSI Name	-
	dataReductionMode	Data reduction mode	-
	resourceGroupId	Resource Group ID	-
	virtualStorageMachine	Virtual Storage Machine	-

Expand Volume Capacity (submit)

KeyName	Type	Description	Range	Default Value
SourceConfigurationManagerConnection	file	Specify the Configuration Manager REST Web Service connection for the storage system to be configured.	See the following File type property list	-
SourceStorageSystem	file	Specify the storage system.	See the following File type property list	-

KeyName	Type	Description	Range	Default Value
SourceVolumesFilter	file	Specify conditions for filtering the candidate volumes. Not all candidates are displayed when there are many candidate volumes. Specify the conditions and narrow down.	See the following File type property list	-
JoinFiltersBy	string	Use the "and" and the "or" operators to join multiple filters.	and, or	and
VolumeRowsPerPage	integer	Use the filter to display only the specified number of source volumes.	50, 100, 200, 500, 1000	50
VolumeCurrentPage	integer	Use the filter to display only the specified page number of the source volumes.	-	1
SourceVolumes	file	Specify the source volume.	See the following File type property list	-
expandType	string	Specify the expansion type.	Increase Capacity, Total Capacity	Increase Capacity
capacityFormat	string	Select how to specify the capacity format.	Byte, Block	Byte
capacityInMiB	integer	Specify the capacity in bytes.	-	-

KeyName	Type	Description	Range	Default Value
capacityInBlock	string	Specify the capacity in blocks.	-	-

File type property list

Table 527 SourceConfigurationManagerConnection

Data nesting information		Description	Range
value			
	productName	Category	"ConfigurationManager"
	name	Name	-
	ipAddress	IP Address/Host Name	-
	port	Port	-
	protocol	Protocol	-
	userID	User ID	-
	status	Status	-
	connectedTime	Connected Time	-

Table 528 SourceStorageSystem

Data nesting information		Description	Range
value			
	storageDeviceId	Storage Device ID	-
	model	Model	-
	serialNumber	Serial Number	-
	svplp	SVP IP Address	-
	ctl1lp	CTL1 IP Address	-
	ctl2lp	CTL2 IP Address	-
	targetCtl	Operated Controller	-

Table 529 SourceVolumesFilter

Data nesting information			Description	Range
value				
	resourceGroupFilter		Source Volume Filter (Resource Group)	true/false
	value_RG		Resource Group Name	-
	volumeFilters*		Source Volume Filter	0-
		key	Key	"LDEV ID","Label","Pool ID","Host Group Name","iSCSI Name","Port ID"
		operator	Operator	If the key is "LDEV ID" or "Pool ID" : '=', '<', '>', '<=', '>=' or '!=' In case of "Label", "Port ID", "Host Group Name", "iSCSI Name" : '=', '!=', 'starts with', 'ends with'
		value	Value	-
*: Repeatable. Repeatable items must be repeated and must include all lower layer tags.				

Table 530 SourceVolumes

Data nesting information		Description	Range
value			
	storageDeviceId	Storage device ID	0
	ldevId	LDEV ID	0-16777215
	label	Volume label	-
	byteFormatCapacity	Capacity	-
	blockCapacity	Block capacity	-
	poolId	Pool ID	-
	portIds	Port ID	-
	hostGroupNames	Host Group Name	-
	iSCSINames	iSCSI Name	-
	dataReductionMode	Data reduction mode	-

Data nesting information		Description	Range
	resourceGroupId	Resource Group ID	-
	virtualStorageMachine	Virtual Storage Machine	-

Expand Volume Capacity (task details)

KeyName	Type	Description	Range	Default Value
updatedVolumeInformation	file	Stores the expanded volume information from the volume expansion results.	See the following File type property list	

File type property list

Table 531 updatedVolumeInformation

Data nesting information		Description	Range
value			
	ldevId	LDEV ID	-
	label	Label	-
	poolId	Pool ID	-
	beforeByteFormatCapacity	Volume capacity in bytes before expansion.	-
	afterByteFormatCapacity	Volume capacity in bytes after expansion.	-
	beforeBlockCapacity	Volume capacity in blocks before expansion.	-
	afterBlockCapacity	Volume capacity in blocks after expansion.	-

Export VSM configuration information across sites service properties

Use the following properties to modify or create values for the export VSM configuration information across sites service.

Export virtual storage machine configuration across sites (edit)

keyName	Explanation	Input/Output	Type
VirtualStorageMachine	Specifies information about the virtual storage machines to include when exporting configuration information.	Input	String
ReportOutputFilePath	Specifies the file path in which to output the configuration information report file.	Input	String

Export virtual storage machine configuration across sites (submit)

keyName	Explanation	Input/Output	Type
VirtualStorageMachine	Specifies information about the virtual storage machines to include when exporting configuration information.	Input	String
ReportOutputFilePath	Specifies the file path in which to output the configuration information report file.	Input	String

Export virtual storage machine configuration across sites (task details)

key Name	Explanation	Input/ Output	Type	Range
CreatedTime	Created time.	Output	String	-
VirtualStorageMachineOutput	Virtual storage machine output.	Output	String	-
PhysicalStorage Machines	Physical storage machines.	Output	File	See the "File type property list" section following this table.

key Name	Explanation	Input/ Output	Type	Range
ReservedVolumes	Reserved volumes.	Output	File	See the "File type property list" section following this table.
ReportOutputFilePathOut	Report output file path out.	Output	String	-

File type property list

Table 532 PhysicalStorageMachines

Data nesting information		Explanation	Range
value ¹			
	storageDeviceId	Storage device ID	-
	model	Model	-
	serialNumber	Serial number	-
	svplp	SVP IP	-
1. Repeatable. Repeatable items must be repeated and must include all lower layer tags.			

Table 533 Reserved volumes

Data nesting information		Explanation	Range
value ¹			
	ldevId	LDEV ID	-
	primaryStorageSystem	Primary storage system	-
	secondaryStorageSystem	Secondary storage system	-
	reservedStorageSystems	Reserved storage system	-
	highAvailabilityActivated	High availability activated	-
	primaryTargetHostGroups	Primary target host groups	-
	secondaryTargetHostGroups	Secondary target host groups	-

Data nesting information	Explanation	Range
1. Repeatable. Repeatable items must be repeated and must include all lower layer tags.		

Get IO Control service properties

Use the following properties to modify or create values for the get IO controls service.

Get IO Control (edit)

KeyName	Type	Description	Range	Default value
selection	string	Specify Select from Storage or Select from Host.	Select from Storage, Select from Host	Select from Storage
cmRestConnection	file	Specify the Configuration Manager Connection.	See the following File type property list	-
storage	file	Specify the Storage System.	See the following File type property list	-
targetFilter	string	Specify the target type as either all resources or specific resources.	All, Specific Resources	All
portType	string	Specify the port type as Fibre or iSCSI.	Fibre, iSCSI	Fibre
hostGroupFilter	file	Use the filters to display only the host groups or iSCSI targets that match the specified criteria.	See the following File type property list	-
joinHostGroupFilters By	string	Use the "and" and the "or" operators to join multiple filters.	and, or	and
hostGroupRowsPer Page	integer	Use the filter to display only the specified number of host groups or iSCSI targets.	50, 100, 200, 500, 1000	50

KeyName	Type	Description	Range	Default value
hostGroupCurrentPage	integer	Use the filter to display only the specified page number of the rows per page number of host groups or iSCSI targets.	-	1
hostGroup	file	Specify the Host Group.	See the following File type property list	-
hostGroupAttachedVolume	file	Specify the volume attached to the host group.	See the following File type property list	-
wwn	file	Specify the host WWN.	See the following File type property list	-
iscsiTarget	file	Specify the iSCSI target.	See the following File type property list	-
iSCSITargetAttachedVolume	file	Specify the volume attached to the iSCSI target.	See the following File type property list	-
iscsiName	file	Specify the iSCSI name.	See the following File type property list	-
storageManagementConnection	file	Specify the Storage Management Connection.	See the following File type property list	-
hostsFilter	file	Use the filters to display only the hosts that match the specified criteria.	See the following File type property list	-
joinHostFiltersBy	string	Use the "and" and the "or" operators to join multiple filters.	and, or	and
hostRowsPerPage	integer	Use the filter to display only the specified number of hosts.	50, 100, 200, 500, 1000	50

KeyName	Type	Description	Range	Default value
hostCurrentPage	integer	Use the filter to display only the specified page number of the rows per page number of hosts.	-	1
hosts	file	Specify the hosts.	See the following File type property list	-
volumeSelection	string	Specify the Volume Selection Type as either all volumes or specific volumes.	All, Specific Volumes	All
hostAttachedVolumes	file	Specify the volumes attached to the host.	See the following File type property list	-

File type property list

Table 534 cmRestConnection

Data nesting information		Description	Range
value			
	productName	Category	"ConfigurationManager"
	name	Name	-
	ipAddress	IP Address/Host Name	-
	port	Port	-
	protocol	Protocol	-
	userID	User ID	-
	status	Status	-
	connectedTime	Connected Time	-

Table 535 storage

Data nesting information		Description	Range
value			
	storageDeviceId	Storage Device ID	-
	model	Model	-
	serialNumber	Serial Number	-
	svplp	SVP IP Address	-
	ctl1lp	CTL1 IP Address	-
	ctl2lp	CTL2 IP Address	-
	targetCtl	Operated Controller	-

Table 536 hostGroupFilter

Data nesting information		Description	Range
value			
	key	Key	-
	operator	Operator	-
	value	Value	-

Table 537 hostGroup

Data nesting information		Description	Range
value			
	hostGroupName	Host Group Name	-
	portId	Port ID	-
	hostGroupNumber	Host Group Number	-

Table 538 iscsiTarget

Data nesting information		Description	Range
value			
	hostGroupName	iSCSI Target Name	-

Data nesting information		Description	Range
	portId	Port ID	-
	hostGroupNumber	Host Group Number	-

Table 539 hostGroupAttachedVolume

Data nesting information		Description	Range
value			
	ldevId	LDEV ID	-
	label	Label	-
	byteFormatCapacity	Capacity	-
	poolId	Pool ID	-
	hostGroupName	Host Group Name/iSCSI Target Name	-

Table 540 iSCSITargetAttachedVolume

Data nesting information		Description	Range
value			
	ldevId	LDEV ID	-
	label	Label	-
	byteFormatCapacity	Capacity	-
	poolId	Pool ID	-
	hostGroupName	Host Group Name/iSCSI Target Name	-

Table 541 wwn

Data nesting information		Description	Range
value			
	hostWwn	WWN	-
	wwnNickname	Nickname	-

Table 542 iscsiName

Data nesting information		Description	Range
value			
	iscsiName	iSCSI Name	-
	iscsiNickname	Nickname	-

Table 543 storageManagementConnection

Data nesting information		Description	Range
value			
	productName	Category	
	name	Name	-
	ipAddress	IP Address/Host Name	-
	port	Port	-
	protocol	Protocol	-
	userID	User ID	-
	status	Status	-
	connectedTime	Connected Time	-

Table 544 hostsFilter

Data nesting information		Description	Range
value			
	key	Key	-
	operator	Operator	-
	value	Value	-

Table 545 hosts

Data nesting information		Description	Range
value			
	serverId	ID	-

Data nesting information		Description	Range
	serverName	Name	-
	description	Description	-
	ipAddress	IP Address	-
	protocol	Protocol	-
	wwpns	WWN	-
	iscsiNames	iSCSI Name	-
	osType	OS Type	-
	serverGroupName	Server Group Name	-
	chapUser	CHAP User	-
	attachedStorageSystem	Attached Storage System	-
	attachedVirtualStorageMachine	Attached Virtual Storage Machine	-
	attachedVolumeCount	Attached Volume Count	-
	storagePortIds	Port ID	-

Table 546 hostAttachedVolumes

Data nesting information		Description	Range
value			
	volumeld	LDEV ID	-
	label	Label	-
	size	Capacity	-
	poolId	Pool ID	-
	storageSystemName	Storage System Name	-
	serverName	Host Name	-
	storageSystemId	Storage System Serial Number	-

Get IO Control (submit)

KeyName	Type	Description	Range	Default value
selection	string	Specify Select from Storage or Select from Host.	Select from Storage, Select from Host	Select from Storage
cmRestConnection	file	Specify the Configuration Manager Connection.	See the following File type property list	-
storage	file	Specify the Storage System.	See the following File type property list	-
targetFilter	string	Specify the target type as either all resources or specific resources.	All, Specific Resources	All
portType	string	Specify the port type as Fibre or iSCSI.	Fibre, iSCSI	Fibre
hostGroupFilter	file	Use the filters to display only the host groups or iSCSI targets that match the specified criteria.	See the following File type property list	-
joinHostGroupFilters By	string	Use the "and" and the "or" operators to join multiple filters.	and, or	and
hostGroupRowsPer Page	integer	Use the filter to display only the specified number of host groups or iSCSI targets.	50, 100, 200, 500, 1000	50
hostGroupCurrentPage	integer	Use the filter to display only the specified page number of the rows per page number of host groups or iSCSI targets.	-	1
hostGroup	file	Specify the Host Group.	See the following File type property list	-

KeyName	Type	Description	Range	Default value
hostGroupAttachedVolume	file	Specify the volume attached to the host group.	See the following File type property list	-
wwn	file	Specify the host WWN.	See the following File type property list	-
iscsiTarget	file	Specify the iSCSI target.	See the following File type property list	-
iSCSITargetAttachedVolume	file	Specify the volume attached to the iSCSI target.	See the following File type property list	-
iscsiName	file	Specify the iSCSI name.	See the following File type property list	-
storageManagementConnection	file	Specify the Storage Management Connection.	See the following File type property list	-
hostsFilter	file	Use the filters to display only the hosts that match the specified criteria.	See the following File type property list	-
joinHostFiltersBy	string	Use the "and" and the "or" operators to join multiple filters.	and, or	and
hostRowsPerPage	integer	Use the filter to display only the specified number of hosts.	50, 100, 200, 500, 1000	50
hostCurrentPage	integer	Use the filter to display only the specified page number of the rows per page number of hosts.	-	1
hosts	file	Specify the hosts.	See the following File type property list	-

KeyName	Type	Description	Range	Default value
volumeSelection	string	Specify the Volume Selection Type as either all volumes or specific volumes.	All, Specific Volumes	All
hostAttachedVolumes	file	Specify the volumes attached to the host.	See the following File type property list	-

File type property list

Table 547 cmRestConnection

Data nesting information		Description	Range
value			
	productName	Category	"ConfigurationManager"
	name	Name	-
	ipAddress	IP Address/Host Name	-
	port	Port	-
	protocol	Protocol	-
	userID	User ID	-
	status	Status	-
	connectedTime	Connected Time	-

Table 548 storage

Data nesting information		Description	Range
value			
	storageDeviceId	Storage Device ID	-
	model	Model	-
	serialNumber	Serial Number	-
	svplp	SVP IP Address	-
	ctl1lp	CTL1 IP Address	-

Data nesting information		Description	Range
	ctl2Ip	CTL2 IP Address	-
	targetCtl	Operated Controller	-

Table 549 hostGroupFilter

Data nesting information		Description	Range
value			
	key	Key	-
	operator	Operator	-
	value	Value	-

Table 550 hostGroup

Data nesting information		Description	Range
value			
	hostGroupName	Host Group Name	-
	portId	Port ID	-
	hostGroupNumber	Host Group Number	-

Table 551 iscsiTarget

Data nesting information		Description	Range
value			
	hostGroupName	iSCSI Target Name	-
	portId	Port ID	-
	hostGroupNumber	Host Group Number	-

Table 552 hostGroupAttachedVolume

Data nesting information		Description	Range
value			

Data nesting information		Description	Range
	ldevId	LDEV ID	-
	label	Label	-
	byteFormatCapacity	Capacity	-
	poolId	Pool ID	-
	hostGroupName	Host Group Name/iSCSI Target Name	-

Table 553 iSCSITargetAttachedVolume

Data nesting information		Description	Range
value			
	ldevId	LDEV ID	-
	label	Label	-
	byteFormatCapacity	Capacity	-
	poolId	Pool ID	-
	hostGroupName	Host Group Name/iSCSI Target Name	-

Table 554 wwn

Data nesting information		Description	Range
value			
	hostWwn	WWN	-
	wwnNickname	Nickname	-

Table 555 iscsiName

Data nesting information		Description	Range
value			
	iscsiName	iSCSI Name	-
	iscsiNickname	Nickname	-

Table 556 storageManagementConnection

Data nesting information		Description	Range
value			
	productName	Category	
	name	Name	-
	ipAddress	IP Address/Host Name	-
	port	Port	-
	protocol	Protocol	-
	userID	User ID	-
	status	Status	-
	connectedTime	Connected Time	-

Table 557 hostsFilter

Data nesting information		Description	Range
value			
	key	Key	-
	operator	Operator	-
	value	Value	-

Table 558 hosts

Data nesting information		Description	Range
value			
	serverId	ID	-
	serverName	Name	-
	description	Description	-
	ipAddress	IP Address	-
	protocol	Protocol	-
	wwpns	WWN	-
	iscsiNames	iSCSI Name	-

Data nesting information		Description	Range
	osType	OS Type	-
	serverGroupName	Server Group Name	-
	chapUser	CHAP User	-
	attachedStorageSystem	Attached Storage System	-
	attachedVirtualStorageMachine	Attached Virtual Storage Machine	-
	attachedVolumeCount	Attached Volume Count	-
	storagePortIds	Port ID	-

Table 559 hostAttachedVolumes

Data nesting information		Description	Range
value			
	volumeld	LDEV ID	-
	label	Label	-
	size	Capacity	-
	poolId	Pool ID	-
	storageSystemName	Storage System Name	-
	serverName	Host Name	-
	storageSystemId	Storage System Serial Number	-

Get IO Control (task details)

KeyName	Type	Description	Range	Default Value
GetIOControlResult	file	Get IO control result.	See the following File type property list	-

File type property list

Table 560 GetIOControlResult

Data nesting information		Description	Range
value			
	ldevId	LDEV ID	-
	hostWwn	Host WWN	-
	iscsiName	iSCSI Name	-
	ioControlMetric	IO Control Metric	-
	upperLimit	Upper Limit	-

Global-Active Device Setup service properties

Use the following properties to modify or create values for the Global-Active Device Setup Service.

Global-Active Device Setup (edit)

keyName	Type	Description	Range	Default value
SourceConfigurationManagerConnection	file	Specify the Ops Center API Configuration Manager Connection of Primary(Source) Storage for migration.	See the following File type property list	-
SourceStorageSystem	file	Specify the Primary (Source) Storage System for migration.	See the following File type property list	-
TargetConfigurationManagerConnection	file	Specify the Ops Center API Configuration Manager Connection of the Secondary (Target) Storage for migration.	See the following File type property list	-

keyName	Type	Description	Range	Default value
TargetStorageSystem	file	Specify the Secondary (Target) Storage System for migration.	See the following File type property list	-
ConfigureOrSkipVSM	string	Select whether to create a Virtual Storage Machine or skip this step.	Configure, Skip	Configure
ExistingVirtualStorage Machine	file	Specify the virtual storage machine on the primary storage as the migration source.	See the following File type property list	-
ResourceGroupName ¹	string	Specify the name of the resource group on the primary and secondary storage for the virtual storage machines.	1-32 characters	-
ConfigureOrSkipQuorum	string	Select whether to configure a Quorum Disk or skip this step.	Configure, Skip	Configure
QuorumDiskId	integer	Specify the Quorum Disk ID.	0-31	-
SourceVolumesFilter	file	Use the filters to display only the primary volumes that match the specified criteria.	See the following File type property list	-
JoinFiltersBy	string	Use the "and" and the "or" operators to join multiple filters.	and, or	and
SourceVolumes	file	Select the volume to use as the Quorum disk on the primary storage.	See the following File type property list	-

keyName	Type	Description	Range	Default value
TargetVolumesFilter	file	Use the filters to display only the secondary volumes that match the specified criteria.	See the following File type property list	-
TargetJoinFiltersBy	string	Use the "and" and the "or" operators to join multiple filters.	and, or	and
TargetVolumes	file	Select the volume to use as the Quorum disk on the secondary storage.	See the following File type property list	-
PrimaryHorcmInstanceMin	integer	Select the minimum value for the range of CCI instances to operate on the primary storage.	1-1047	1020
PrimaryHorcmInstanceMax	integer	Select the maximum value for the range of CCI instances to operate on the primary storage.	1-1047	1029
SecondaryHorcmInstanceMin	integer	Select the minimum value for the range of CCI instances to operate on the secondary storage.	1-1047	1030
SecondaryHorcmInstanceMax	integer	Select the maximum value for the range of CCI instances to operate on the secondary storage.	1-1047	1039
ConfigureOrSkipRemotePaths	string	Select whether to set Remote Path Groups or skip this step.	Configure, Skip	Configure
RemotePathSetting	file		See the following File type property list	-

keyName	Type	Description	Range	Default value
ConfigureOrSkipPrimaryPairManagementServerConfigurations	string	Select whether to set Pair Management Server Configurations or skip this step.	Configure, Skip	Configure
ExistingOrCreateNew	string	Select whether to use an existing Host Group/iSCSI Target or create a new Host Group/iSCSI Target.	"Existing Host Group/iSCSI Target", "New Host Group/iSCSI Target"	Existing Host Group/iSCSI Target
ExistingHostGroupsOriSCSITargets	file	Select an existing Host Group or iSCSI Target.	See the following File type property list	-
PortType	string	Select the Port Type.	Fibre, iSCSI	Fibre
HostGroupSettings	file		See the following File type property list	-
ConfigureOrSkipSecondaryPairManagementServerConfigurations	string	Select whether to set Pair Management Server Configurations or skip this step.	Configure, Skip	Configure
SecondaryExistingOrCreateNew	string	Select whether to use an existing Host Group/iSCSI Target or create a new Host Group/iSCSI Target.	"Existing Host Group/iSCSI Target", "New Host Group/iSCSI Target"	Existing Host Group/iSCSI Target
SecondaryExistingHostGroupsOriSCSITargets	file	Select an existing Host Group or iSCSI Target.	See the following File type property list	-
SecondaryPortType	string	Select the Port Type.	Fibre, iSCSI	Fibre
SecondaryHostGroupSettings	file		See the following File type property list	-

keyName	Type	Description	Range	Default value
isSecurityEnabled	boolean	Select this option to enable Command Device Security.	true, false	false
isUserAuthenticationEnabled	boolean	Select this option to enable User Authentication.	true, false	true
isDeviceGroupDefinitionEnabled	boolean	Select this option to enable Device Group Definitions.	true, false	false
VolumeCapacity	integer	Specify the volume capacity.	47-4194304	47
VolumeLabel ²	string	Specify the volume label.	0-64 characters	CMD
DPVolumeOrBasicVolume	string	Specify the volume type.	"Basic Volume", "Dynamic Provisioning"	Dynamic Provisioning
Pool	file	Select the pool.	See the following File type property list	-
ParityGroup	file	Select the parity group.	See the following File type property list	-
LDEVIDStartsFrom	integer	Specify the startup LDEV ID as a hexadecimal number for the volume to allocate. If this field is listed as "allocated" in another template, you must change it.	0-16777215	0
LUNStartsFrom	integer	Specify the starting logical unit number assigned to the volume for a host.	0-2047	0

keyName	Type	Description	Range	Default value
SecondaryDPVolumeOrBasicVolume	string	Specify the volume type.	"Basic Volume", "Dynamic Provisioning"	Dynamic Provisioning
SecondaryPool	file	Select the parity group.	See the following File type property list	-
SecondaryParityGroup	file	Select the parity group.	See the following File type property list	-
SecondaryLDEVIDStartsFrom	integer	Specify the startup LDEV ID as a hexadecimal number for the volume to allocate. If this field is listed as "allocated" in another template, you must change it.	0-16777215	0
SecondaryLUNStartsFrom	integer	Specify the starting logical unit number assigned to the volume for a host.	0-2047	0
1. <code>^[A-Za-z0-9@_][A-Za-z0-9@_-]*\$</code> 2. <code>^[A-Za-z0-9!#\$%&'()+, -.:=@ [] ^ _ ` { } ~ / \]*</code>				

File type property list

Table 561 SourceConfigurationManagerConnection, TargetConfigurationManagerConnection

Data nesting information		Description	Range
value			
	productName	Category	-
	name	Name	-
	ipAddress	IP Address/Host Name	-
	port	Port	-

Data nesting information		Description	Range
	protocol	Protocol	-
	userID	User ID	-
	status	Status	-
	connectedTime	Connected Time	-

Table 562 SourceStorageSystem, TargetStorageSystem

Data nesting information		Description	Range
value			
	storageDeviceId	Storage Device ID	-
	model	Model	-
	serialNumber	Serial Number	-
	isSecure	Secure Connection	-
	svlp	SVP IP Address	-
	ctl1Ip	Controller 1 IP	-
	ctl2Ip	Controller 2 IP	-
	dkcMicroVersion	DKC Micro Version	-

Table 563 ExistingVirtualStorageMachine

Data nesting information		Description	Range
value			
	vsmType	Primary-Secondary Type	-
	virtualModel	Virtual Model	-
	VirtualSerialNumber	Virtual Serial Number	-

Table 564 SourceVolumesFilter, TargetVolumesFilter

Data nesting information		Description	Range
value ¹			

Data nesting information		Description	Range
	key	Key used by the source volume filter	"LDEV ID", "Label", "External Volume Id" or "External Volume Id String"
	operator	Operator	When specify "LDEV ID", the following operators can be specified: "=", "<", ">", "<=", ">=", "!=". When specify "Label", "External Volume Id" or "External Volume Id String", the following operators can be specified: "=", "!=", "starts with", "ends with".
	value	Value	
1. Repeating. Repeating items must be repeated and must include all lower layer tags.			

Table 565 SourceVolumes, TargetVolumes

Data nesting information		Description	Range
value			
	ldevId	Volume	0-16777215
	label	LDEV Label	-
	byteFormatCapacity	Capacity	-
	status	Status	-
	attributes	Attributes	-
	numOfPorts	Number of Ports	-
	externalVolumeId	External Volume ID	-
	externalVolumeIdString	External Volume ID String	-

Table 566 RemotePathSetting

Data nesting information		Description	Range
value ¹			
	sourceMCUInitiatorPort	Primary Storage MCU Initiator Port	-
	sourceRCUTargetPort	Primary Storage RCU Target Port	-
	targetMCUInitiatorPort	Secondary Storage MCU Initiator Port	-
	targetRCUTargetPort	Secondary Storage RCU Target Port	-
	pathGroupId	Path Group ID	0-255
1. Repeatable. Repeatable items must be repeated and must include all lower layer tags.			

Table 567 ExistingHostGroupsOriSCSITargets, SecondaryExistingHostGroupsOriSCSITargets

Data nesting information		Description	Range
value ¹			
	storageDeviceId	Storage Device ID	-
	portId	Port	-
	hostGroupNumber	Host Group Number	-
	hostGroupName	Host Group Name	-
	iscsiName	iSCSI Name	-
	hostMode	Host Mode	-
1. Repeatable. Repeatable items must be repeated and must include all lower layer tags.			

Table 568 HostGroupSettings, SecondaryHostGroupSettings

Data nesting information			Description	Range
value ¹				
	port		Port	

Data nesting information			Description	Range
	hostGroupName ²		Host Group Name / iSCSI Target Alias	A maximum of 64 characters can be entered.
	iScsiTargetName ³		iSCSI Target Name	A maximum of 32 characters can be entered.
	wwnSettings ^{1, 4}		WWN Settings	
		wwn	WWN	A maximum of 16 characters is allowed in hexadecimal.
		wwnNickname	WWN Nickname	A maximum of 64 characters can be entered.
	iScsiSettings ^{1, 5}		iSCSI Settings	
		iScsiName	iSCSI Name	Specify in iqn format or eui format. -iqn format: Specify 5-223 characters by using the following characters: a-z,0-9,.,-,: -eui format: Specify 20 characters in hexadecimal.
		iScsiNickname	iSCSI Nickname	A maximum of 32 characters can be entered.
	hostMode		Host Mode	See "Values that can be specified in the hostmode parameter" in the Hitachi Command Suite CLI Reference Guide.

Data nesting information			Description	Range
	hostModeOptions		Host Mode Options	See "Values that can be specified in the hostmodeoptions parameter" in the Hitachi Command Suite CLI Reference Guide.
Remarks <ol style="list-style-type: none"> 1. Repeatable. Repeatable items must be repeated and must include all lower layer tags. 2. When "PortType" is "Fibre", hostGroupName can be specified. 3. When "PortType" is "iSCSI", iScsiTargetName can be specified. 4. When "PortType" is "Fibre", wwnSettings can be specified. 5. When "PortType" is "iSCSI", iScsiSettings can be specified. 				

Table 569 Pool, SecondaryPool

Data nesting information		Description	Range
value			
	poolId	Pool ID	-
	poolName	Pool name	-
	poolType	Pool Type	-
	usedCapacityRate	Used capacity rate	-
	availableVolumeCapacity	Available Volume capacity	-
	totalPoolCapacity	Total Pool capacity	-
	numOfLdevs	Number of LDEVs	-

Table 570 ParityGroup, SecondaryParityGroup

Data nesting information		Description	Range
value			
	parityGroupId	Parity Group ID	-

Data nesting information		Description	Range
	raidLevel	Raid Level	-
	raidType	Raid Type	-
	clprId	CLPR	-
	availableVolumeCapacity	Available Capacity	-
	totalCapacity	Total Capacity	-
	isAcceleratedCompressionEnabled	Is Accelerated Compression Enabled	-
	numOfLdevs	Number of Volumes	-

Global-Active Device Setup (submit)

keyName	Type	Description	Range	Default value
SourceConfigurationManagerConnection	file	Specify the Ops Center API Configuration Manager Connection of Primary(Source) Storage for migration.	See the following File type property list	-
SourceStorageSystem	file	Specify the Primary (Source) Storage System for migration.	See the following File type property list	-
TargetConfigurationManagerConnection	file	Specify the Ops Center API Configuration Manager Connection of the Secondary (Target) Storage for migration.	See the following File type property list	-
TargetStorageSystem	file	Specify the Secondary (Target) Storage System for migration.	See the following File type property list	-
ConfigureOrSkipVSM	string	Select whether to create a Virtual Storage Machine or skip this step.	Configure, Skip	Configure

keyName	Type	Description	Range	Default value
ExistingVirtualStorage Machine	file	Specify the virtual storage machine on the primary storage as the migration source.	See the following File type property list	-
ResourceGroupName ¹	string	Specify the name of the resource group on the primary and secondary storage for the virtual storage machines.	1-32 characters	-
ConfigureOrSkipQuorum	string	Select whether to configure a Quorum Disk or skip this step.	Configure, Skip	Configure
QuorumDiskId	integer	Specify the Quorum Disk ID.	0-31	-
SourceVolumesFilter	file	Use the filters to display only the primary volumes that match the specified criteria.	See the following File type property list	-
JoinFiltersBy	string	Use the "and" and the "or" operators to join multiple filters.	and, or	and
SourceVolumes	file	Select the volume to use as the Quorum disk on the primary storage.	See the following File type property list	-
TargetVolumesFilter	file	Use the filters to display only the secondary volumes that match the specified criteria.	See the following File type property list	-
TargetJoinFiltersBy	string	Use the "and" and the "or" operators to join multiple filters.	and, or	and
TargetVolumes	file	Select the volume to use as the Quorum disk on the secondary storage.	See the following File type property list	-

keyName	Type	Description	Range	Default value
PrimaryHorcmInstanceMin ²	integer	Select the minimum value for the range of CCI instances to operate on the primary storage.	1-1047	1020
PrimaryHorcmInstanceMax ²	integer	Select the maximum value for the range of CCI instances to operate on the primary storage.	1-1047	1029
SecondaryHorcmInstanceMin ²	integer	Select the minimum value for the range of CCI instances to operate on the secondary storage.	1-1047	1030
SecondaryHorcmInstanceMax ²	integer	Select the maximum value for the range of CCI instances to operate on the secondary storage.	1-1047	1039
ConfigureOrSkipRemotePaths	string	Select whether to set Remote Path Groups or skip this step.	Configure, Skip	Configure
RemotePathSetting	file		See the following File type property list	-
ConfigureOrSkipPrimaryPairManagementServerConfigurations	string	Select whether to set Pair Management Server Configurations or skip this step.	Configure, Skip	Configure
ExistingOrCreateNew	string	Select whether to use an existing Host Group/iSCSI Target or create a new Host Group/iSCSI Target.	"Existing Host Group/iSCSI Target", "New Host Group/iSCSI Target"	Existing Host Group/iSCSI Target

keyName	Type	Description	Range	Default value
ExistingHostGroupsOriSCSITargets	file	Select an existing Host Group or iSCSI Target.	See the following File type property list	-
PortType	string	Select the Port Type.	Fibre, iSCSI	Fibre
HostGroupSettings	file		See the following File type property list	-
ConfigureOrSkipSecondaryPairManagementServerConfigurations	string	Select whether to set Pair Management Server Configurations or skip this step.	Configure, Skip	Configure
SecondaryExistingOrCreateNew	string	Select whether to use an existing Host Group/iSCSI Target or create a new Host Group/iSCSI Target.	"Existing Host Group/iSCSI Target", "New Host Group/iSCSI Target"	Existing Host Group/iSCSI Target
SecondaryExistingHostGroupsOriSCSITargets	file	Select an existing Host Group or iSCSI Target.	See the following File type property list	-
SecondaryPortType	string	Select the Port Type.	Fibre, iSCSI	Fibre
SecondaryHostGroupSettings	file		See the following File type property list	-
isSecurityEnabled	boolean	Select this option to enable Command Device Security.	true, false	false
isUserAuthenticationEnabled	boolean	Select this option to enable User Authentication.	true, false	true
isDeviceGroupDefinitionEnabled	boolean	Select this option to enable Device Group Definitions.	true, false	false

keyName	Type	Description	Range	Default value
VolumeCapacity	integer	Specify the volume capacity.	47-4194304	47
VolumeLabel ³	string	Specify the volume label.	0-64 characters	CMD
DPVolumeOrBasicVolume	string	Specify the volume type.	"Basic Volume", "Dynamic Provisioning"	Dynamic Provisioning
Pool	file	Select the pool.	See the following File type property list	-
ParityGroup	file	Select the parity group.	See the following File type property list	-
LDEVIDStartsFrom	integer	Specify the startup LDEV ID as a hexadecimal number for the volume to allocate. If this field is listed as "allocated" in another template, you must change it.	0-16777215	0
LUNStartsFrom	integer	Specify the starting logical unit number assigned to the volume for a host.	0-2047	0
SecondaryDPVolumeOrBasicVolume	string	Specify the volume type.	"Basic Volume", "Dynamic Provisioning"	Dynamic Provisioning
SecondaryPool	file	Select the parity group.	See the following File type property list	-

keyName	Type	Description	Range	Default value
SecondaryParityGroup	file	Select the parity group.	See the following File type property list	-
SecondaryLDEVIDStartsFrom	integer	Specify the startup LDEV ID as a hexadecimal number for the volume to allocate. If this field is listed as "allocated" in another template, you must change it.	0-16777215	0
SecondaryLUNStartsFrom	integer	Specify the starting logical unit number assigned to the volume for a host.	0-2047	0
1. <code>^[A-Za-z0-9@_][A-Za-z0-9@_-]*\$</code> 2. This property cannot be updated. 3. <code>^[A-Za-z0-9 !#\$%&'()+,.- : = @[]^`{ }~/\ \]*</code>				

File type property list

Table 571 SourceConfigurationManagerConnection, TargetConfigurationManagerConnection

Data nesting information		Description	Range
value			
	productName	Category	-
	name	Name	-
	ipAddress	IP Address/Host Name	-
	port	Port	-
	protocol	Protocol	-
	userID	User ID	-
	status	Status	-
	connectedTime	Connected Time	-

Table 572 SourceStorageSystem, TargetStorageSystem

Data nesting information		Description	Range
value			
	storageDeviceId	Storage Device ID	-
	model	Model	-
	serialNumber	Serial Number	-
	isSecure	Secure Connection	-
	svplp	SVP IP Address	-
	ctl1lp	Controller 1 IP	-
	ctl2lp	Controller 2 IP	-
	dkcMicroVersion	DKC Micro Version	-

Table 573 ExistingVirtualStorageMachine

Data nesting information		Description	Range
value ¹			
	key	Key used by the source volume filter	"LDEV ID", "Label", "External Volume Id" or "External Volume Id String"
	operator	Operator	When specify "LDEV ID", the following operators can be specified: "=", "<", ">", "<=", ">=", "!=". When specify "Label", "External Volume Id" or "External Volume Id String", the following operators can be specified: "=", "!=", "starts with", "ends with".
	value	Value	
1. Repeatable. Repeatable items must be repeated and must include all lower layer tags.			

Table 574 SourceVolumesFilter, TargetVolumesFilter

Data nesting information		Description	Range
value ¹			
	key	Key used by the source volume filter.	"LDEV ID", "Label" or "Pool ID"
	operator	Operator	<p>When specifying "LDEV ID", the following operators can be specified: "=", "<", ">", "<=", ">=", "!=".</p> <p>When specifying "Label", the following operators can be specified: "=", "!=", "starts with", "ends with".</p> <p>When specifying "Pool ID", the following operators can be specified: "=", "<", ">", "<=", ">=", "!=".</p>
	value	Value	-
1. Repeatable. Repeatable items must be repeated and must include all lower layer tags.			

Table 575 SourceVolumes, TargetVolumes

Data nesting information		Description	Range
value			
	ldevId	Volume	0-16777215
	label	LDEV Label	-
	byteFormatCapacity	Capacity	-
	status	Status	-
	attributes	Attributes	-
	numOfPorts	Number of Ports	-
	externalVolumeId	External Volume ID	-
	externalVolumeIdString	External Volume ID String	-

Table 576 RemotePathSetting

Data nesting information		Description	Range
value ¹			
	sourceMCUInitiatorPort	Primary Storage MCU Initiator Port	-
	sourceRCUTargetPort	Primary Storage RCU Target Port	-
	targetMCUInitiatorPort	Secondary Storage MCU Initiator Port	-
	targetRCUTargetPort	Secondary Storage RCU Target Port	-
	pathGroupId	Path Group ID	-
1. Repeatable. Repeatable items must be repeated and must include all lower layer tags.			

Table 577 ExistingHostGroupsOriSCSITargets, SecondaryExistingHostGroupsOriSCSITargets

Data nesting information		Description	Range
value ¹			
	storageDeviceId	Storage Device ID	-
	portId	Port	-
	hostGroupNumber	Host Group Number	-
	hostGroupName	Host Group Name	-
	iscsiName	iSCSI Name	-
	hostMode	Host Mode	-
1. Repeatable. Repeatable items must be repeated and must include all lower layer tags.			

Table 578 HostGroupSettings, SecondaryHostGroupSettings

Data nesting information			Description	Range
value ¹				
	port		Port	

Data nesting information			Description	Range
	hostGroupName ²		Host Group Name / iSCSI Target Alias	A maximum of 64 characters can be entered.
	iScsiTargetName ³		iSCSI Target Name	A maximum of 32 characters can be entered.
	wwnSettings ^{1, 4}		WWN Settings	
		wwn	WWN	A maximum of 16 characters is allowed in hexadecimal.
		wwnNickname	WWN Nickname	A maximum of 64 characters can be entered.
	iScsiSettings ^{1, 5}		iSCSI Settings	
		iScsiName	iSCSI Name	Specify in iqn format or eui format. -iqn format: Specify 5-223 characters by using the following characters: a-z,0-9,.,-,: -eui format: Specify 20 characters in hexadecimal.
		iScsiNickname	iSCSI Nickname	A maximum of 32 characters can be entered.
	hostMode		Host Mode	See "Values that can be specified in the hostmode parameter" in the Hitachi Command Suite CLI Reference Guide.

Data nesting information			Description	Range
	hostModeOptions		Host Mode Options	See "Values that can be specified in the hostmodeoptions parameter" in the Hitachi Command Suite CLI Reference Guide.
Remarks <ol style="list-style-type: none"> 1. Repeatable. Repeatable items must be repeated and must include all lower layer tags. 2. When "PortType" is "Fibre", hostGroupName can be specified. 3. When "PortType" is "iSCSI", iScsiTargetName can be specified. 4. When "PortType" is "Fibre", wwnSettings can be specified. 5. When "PortType" is "iSCSI", iScsiSettings can be specified. 				

Table 579 Pool, SecondaryPool

Data nesting information		Description	Range
value			
	poolId	Pool ID	-
	poolName	Pool name	-
	poolType	Pool Type	-
	usedCapacityRate	Used capacity rate	-
	availableVolumeCapacity	Available Volume capacity	-
	totalPoolCapacity	Total Pool capacity	-
	numOfLdevs	Number of LDEVs	-

Table 580 ParityGroup, SecondaryParityGroup

Data nesting information		Description	Range
value			
	parityGroupId	Parity Group ID	-

Data nesting information		Description	Range
	raidLevel	Raid Level	-
	raidType	Raid Type	-
	clprId	CLPR	-
	availableVolumeCapacity	Available Capacity	-
	totalCapacity	Total Capacity	-
	isAcceleratedCompressionEnabled	Is Accelerated Compression Enabled	-
	numOfLdevs	Number of Volumes	-

Global-Active Device Setup (task details)

KeyName	Type	Description	Range
PrimaryVSMInformation	file	Stores the created Virtual Storage information for Primary Storage.	See the following File type property list
SecondaryVSMInformation2	file	Stores the created Virtual Storage information for Secondary Storage.	See the following File type property list
PrimaryQuorumDiskInformation	file	Stores the defined Quorum Disk information for Primary Storage.	See the following File type property list
SecondaryQuorumDiskInformation	file	Stores the defined Quorum Disk information for Secondary Storage.	See the following File type property list
RemotePathConfigurations	file	Stores the Defined Remote Path information for Primary Storage and Secondary Storage.	See the following File type property list

KeyName	Type	Description	Range
/ConfigurePairManagementServers/AllocatePrimaryCommandDevice/LUNPathConfigurationInformation	file	Stores the allocated LUN path information from the volume allocation results.	See the following File type property list
/ConfigurePairManagementServers/AllocateSecondaryCommandDevice/LUNPathConfigurationInformation	file	Stores the allocated LUN path information from the volume allocation results.	See the following File type property list

File type property list**Table 581 DataFlowInformation**

Data nesting information		Description	Range
value			
	name	Name	-
	description	Description	-
	active	Status	-
	sourceNode	Source node ID	-
	id	ID	-

Table 582 PrimarySite_PrimaryVolumesLUNPathConfigurationInformation, SecondarySite_SecondaryVolumesLUNPathConfigurationInformation

Data nesting information		Description	Range
value			
	hostPort	Host Port	-
	storagePort	Storage Port	-
	lun	LUN	-
	portType	Port Type	-

Data nesting information		Description	Range
	capacity	Capacity	-
	ldevId	Volume	-
	hostGroupNameOrIscsiTarget	Host Group Name/iSCSI Target Alias	-
	iscsiTargetName	iSCSI Target Name	-
	model	Model	-
	serialNumber	Serial No.	-
	ldevLabel	LDEV Label	-
	resourceGroupName	Resource Group	-
	virtualLdevId	Virtual LDEV ID	-
	virtualModel	Virtual Model	-
	virtualSerialNumber	Virtual Serial No.	-
	configurationManager	Configuration Manager	-
	poolId	Pool	-
	tcpPort	TCP Port	-
	ipv4Address	IPv4 Address	-
	ipv6LinkLocalAddress	IPv6 Link Local Address	-
	ipv6GlobalAddress	IPv6 Global Address	-

Table 583 CopyGroupConfigurationInformation

Data nesting information		Description	Range
value			
	ctgId	CTG ID	-
	muNumber	MU Number	-
	quorumDiskName	Quorum Disk Name	-
	siteInformation ¹	Site Information	-
		primaryOrSecondary	Primary/Secondary
		model	Model

Data nesting information			Description	Range
		serialNumber	Serial No.	-
		virtualSerialNumber	Virtual Serial No.	-
		configurationManager	Configuration Manager	-
	createdCopyPairs ¹			-
		primaryLdevId	Primary Volume	-
		primaryModel	Primary Model	-
		primarySerialNumber	Primary Serial No.	-
		secondaryLdevId	Secondary Volume	-
		secondaryModel	Secondary Model	-
		secondarySerialNumber	Secondary Serial No.	-
		virtualSerialNumber	Virtual Serial No.	-
		fenceLevel	Fence Level	-
		primaryConfigurationManager	Primary Configuration Manager	-
		secondaryConfigurationManager	Secondary Configuration Manager	-
1. Repeatable. Repeatable items must be repeated and must include all lower layer tags.				

Table 584 DeletedCopyPairsInformation

Data nesting information		Description	Range
value			
	ldevId	Volume	-
	label	LDEV Label	-
	byteFormatCapacity	Capacity	-
	status	Status	-
	attributes	Attributes	-
	numOfPorts	Number of Ports	-
	externalVolumeld	External Volume Id	-

Data nesting information		Description	Range
	externalVolumeIdString	External Volume Id String	-

Table 585 DeletedHostGroupsInformation

Data nesting information		Description	Range
value ¹			
	sourcePort	Source storage port	-
	targetPort	Target storage port	-
1. Repeatable. Repeatable items must be repeated and must include all lower layer tags.			

Table 586 provisioning.taskResult.zoneConfiguration

Data nesting information		Description	Range
value ¹		List of new zone configurations	
	task	Name of new zone configuration	-
	bnaname	Name of BNA that manages the settings	-
	fabricName	Name of the fabric in which the settings exist	-
	zoneNames ¹	Zone to be added to the created zone configuration	-
1. Repeatable. Repeatable items must be repeated and must include all lower layer tags.			

Table 587 provisioning.taskResult.createdZones

Data nesting information		Description	Range
value ¹		List of new zones	
	name	Name of the new zone	-
	bnaname	Name of the BNA that manages the settings	-
	fabricName	Name of the fabric in which the settings exist	-

Data nesting information		Description	Range
	aliasNames ¹	Zone Alias to be added to the created zone	-
	memberNames ¹	WWN of the port added to the created zone	-
1. Repeatable. Repeatable items must be repeated and must include all lower layer tags.			

Table 588 provisioning.taskResult.createdZoneAliases

Data nesting information		Description	Range
value ¹		List of new zone aliases	
	name	Name of the new zone alias	-
	bnaname	Name of the BNA that manages the settings	-
	fabricName	Name of the fabric in which the settings exist	-
	memberNames ¹	WWN of the port added to the created zone	-
1. Repeatable. Repeatable items must be repeated and must include all lower layer tags.			

Table 589 provisioning.taskResult.updatedZoneConfigurations

Data nesting information		Description	Range
value ¹		List of zone configurations in which the settings were updated	
	name	Name of the zone configuration in which the settings were updated	-
	bnaname	Name of the BNA that manages the settings	-
	fabricName	Name of the fabric in which the settings exist	-
	zoneNames ¹	Name of the added zone	-
1. Repeatable. Repeatable items must be repeated and must include all lower layer tags.			

Table 590 provisioning.taskResult.updatedZones

Data nesting information		Description	Range
value ¹		List of zones in which the settings were updated	
	name	Name of the zone in which the settings were updated	-
	bnaname	Name of the BNA that manages the settings	-
	fabricName	Name of the fabric in which the settings exist	-
	aliasNames ¹	Name of the added zone alias	-
	memberNames ¹	WWN of the added port	-
1. Repeatable. Repeatable items must be repeated and must include all lower layer tags.			

Table 591 provisioning.taskResult.updatedZoneAliases

Data nesting information		Description	Range
value ¹		List of zone aliases in which the settings were updated	
	name	Name of the zone alias in which the settings were updated	-
	bnaname	Name of the BNA that manages the settings	-
	fabricName	Name of the fabric in which the settings exist	-
	memberNames ¹	WWN of the added port	-
1. Repeatable. Repeatable items must be repeated and must include all lower layer tags.			

Migrate Data for Online Migration Pair service properties

Use the following properties to modify or create values for the Migrate Data for Online Migration Pair service.

Migrate Data for Online Migration Pair (edit)

KeyName	Type	Description	Range	Default Value
taskRowsPerPage	integer	Specify the number of tasks displayed on the window at one time.	100, 200, 500, 1000	1000
taskCurrentPage	integer	Specify the page number of tasks displayed in the window.	1 or more	1
targetTaskInfo	file	Select the cutover target task.	See the following File type property list	
storage_lock_total_wait_time	integer	Specify the lock waiting time upper limit when acquiring the storage lock while change the configuration.	305 - 630720000	604800
responseTimeOut	integer	Specifies the maximum wait time for the response in minutes.	1 - 20160	20160

File type property list

Data nesting information		Description	Range
value			
	instanceID	-	
	name	-	
	toDo	-	
	status	-	
	startTime	-	
	completionTime	-	
	serviceName	-	
	serviceState	-	

Data nesting information		Description	Range
	submitter	-	
	notes	-	

Migrate Data for Online Migration Pair (submit)

KeyName	Type	Description	Range	Default Value
taskRowsPerPage	integer	Specify the number of tasks displayed on the window at one time.	100, 200, 500, 1000	1000
taskCurrentPage	integer	Specify the page number of tasks displayed in the window.	1 or more	1
targetTaskInfo	file	Select the cutover target task.	See the following File type property list	

File type property list

Data nesting information		Description	Range
value			
	instanceID	-	
	name	-	
	toDo	-	
	status	-	
	startTime	-	
	completionTime	-	
	serviceName	-	
	serviceState	-	
	submitter	-	
	notes	-	

Migrate Data for Online Migration Pair (task details)

KeyName	Type	Description	Range	Default Value
PrimarySite_PrimaryVolumesLUNPathConfigurationInformation	File	Stores LUN path information for the Source Site from the specified volumes.	See the following File type property list	-
SecondarySite_SecondaryVolumesLUNPathConfigurationInformation	File	Stores allocated LUN path information for the Target Site based on the volume allocation results.	See the following File type property list	-
CopyGroupConfigurationInformation	File	Stores copy group information.	See the following File type property list	-
DeletedCopyPairsInformation	File	Stores deleted copy pair information.	See the following File type property list	-
DeletedHostGroupsInformation	File	Stores deleted host group/iSCSI target information.	See the following File type property list	-
provisioning.taskResult.createdZoneConfigurations	File	Stores the newly created zone configuration.	See the following File type property list	-
provisioning.taskResult.createdZones	File	Stores the newly created zone information.	See the following File type property list	-
provisioning.taskResult.createdZoneAliases	File	Stores the newly created zone aliases.	See the following File type property list	-

KeyName	Type	Description	Range	Default Value
provisioning.taskResult.updatedZoneConfigurations	File	Stores the updated zone configuration.	See the following File type property list	-
provisioning.taskResult.updatedZones	File	Stores the updated zone information.	See the following File type property list	-
provisioning.taskResult.updatedZoneAliases	File	Stores the updated zone aliases.	See the following File type property list	-

File type property list

**Table 592 PrimarySite_PrimaryVolumesLUNPathConfigurationInformation,
SecondarySite_SecondaryVolumesLUNPathConfigurationInformation**

Data nesting information		Description	Range	Repeatable
value				
	hostPort	-	-	-
	storagePort	-	-	-
	lun	-	-	-
	portType	-	-	-
	capacity	-	-	-
	ldevId	-	-	-
	hostGroupNameOrIscsiTarget	-	-	-
	iscsiTargetName	-	-	-
	model	-	-	-
	serialNumber	-	-	-
	ldevLabel	-	-	-
	resourceGroupName	-	-	-
	virtualLdevId	-	-	-

Data nesting information		Description	Range	Repeatable
	virtualModel	-	-	-
	virtualSerialNumber	-	-	-
	configurationManager	-	-	-
	poolId	-	-	-
	tcpPort	-	-	-
	ipv4Address	-	-	-
	ipv6LinkLocalAddress	-	-	-
	ipv6GlobalAddress	-	-	-

Table 593 CopyGroupConfigurationInformation

Data nesting information			Description	Range
value				
	muNumber		-	-
	quorumDiskId		-	-
	siteInformation*			-
		primaryOrSecondary	-	-
		model	-	-
		serialNumber	-	-
		virtualSerialNumber	-	-
		configurationManager	-	-
	createdCopyPairs*			-
		primaryLdevId	-	-
		primaryModel	-	-
		primarySerialNumber	-	-
		secondaryLdevId	-	-
		secondaryModel	-	-
		secondarySerialNumber	-	-
		virtualSerialNumber	-	-

Data nesting information			Description	Range
		fenceLevel	-	-
		primaryConfigurationManager	-	-
		secondaryConfigurationManager	-	-
*: Repeatable. Repeatable items must be repeated and must include all lower layer tags.				

Table 594 DeletedCopyPairsInformation

Data nesting information			Description	Range
value				
	muNumber		-	-
	quorumDiskId		-	-
	siteInformation*		-	-
		primaryOrSecondary	-	-
		model	-	-
		serialNumber	-	-
		virtualSerialNumber	-	-
		configurationManager	-	-
	deletedCopyPairs*			-
		primaryLdevId	-	-
		primaryModel	-	-
		primarySerialNumber	-	-
		secondaryLdevId	-	-
		secondaryModel	-	-
		secondarySerialNumber	-	-
		virtualSerialNumber	-	-
		fenceLevel	-	-
		primaryConfigurationManager	-	-
		secondaryConfigurationManager	-	-
*: Repeatable. Repeatable items must be repeated and must include all lower layer tags.				

Table 595 DeletedHostGroupsInformation

Data nesting information		Description	Range
value *			
	hostGroupNameOrIscsiTarget	-	-
	storagePort	-	-
	portType	-	-
	hostMode	-	-
	hostModeOptions	-	-
	hostGroupNumber	-	-
	model	-	-
	serialNumber	-	-
*: Repeatable. Repeatable items must be repeated and must include all lower layer tags.			

Table 596 provisioning.taskResult.createdZoneConfigurations

Data nesting information		Description	Range
values*			
	name	New zone configuration name	
	bnaname	Switch management server name	
	fabricName	Fabric name	
	zoneNames	Added zone names	
*: Repeatable. Repeatable items must be repeated and must include all lower layer tags.			

Table 597 provisioning.taskResult.createdZones

Data nesting information		Description	Range
values*			
	name	New zone configuration name	-
	bnaname	Switch management server name	-
	fabricName	Fabric name	-
	aliasNames	Added zone alias names	-

Data nesting information	Description	Range
*: Repeatable. Repeatable items must be repeated and must include all lower layer tags.		

Table 598 provisioning.taskResult.createdZoneAliases

Data nesting information	Description	Range
values*		
	name	New zone configuration name
	bnaname	Switch management server name
	fabricName	Fabric name
	memberNames	Added ports
*: Repeatable. Repeatable items must be repeated and must include all lower layer tags.		

Table 599 provisioning.taskResult.updatedZoneConfigurations

Data nesting information	Description	Range
values*		
	name	New zone configuration name
	bnaname	Switch management server name
	fabricName	Fabric name
	zoneNames	Added zone names
*: Repeatable. Repeatable items must be repeated and must include all lower layer tags.		

Table 600 provisioning.taskResult.updatedZones

Data nesting information	Description	Range
values*		
	name	New zone configuration name
	bnaname	Switch management server name
	fabricName	Fabric name
	aliasNames	Added zone alias names

Data nesting information	Description	Range
*: Repeatable. Repeatable items must be repeated and must include all lower layer tags.		

Table 601 provisioning.taskResult.updatedZoneAliases

Data nesting information	Description	Range
values*		
	name	New Zone Configuration Name
	bnaname	Switch Management Server Name
	fabricName	Fabric Name
	memberNames	Added ports
*: Repeatable. Repeatable items must be repeated and must include all lower layer tags.		

Migrate data using high availability pair service properties

Use the following properties to modify or create values for the migrate data using high availability pair service.

Migrate data using high availability pair (edit)

keyName	Explanation	Input/Output	Type	Range	Remark	Default Value
SourceConfiguration ManagerConnection	Migration source API Configuration Manager connection.	Input	File	See the "File type property list" section following this table.		

keyName	Explanation	Input/Output	Type	Range	Remark	Default Value
SourceStorageSystem	Migration source storage system.	Input	File	See the "File type property list" section following this table.		
SpecifyTargetBy	Specify target by.	Input	String	"Source Volume" or "Copy Group".		"Source Volume"
SourceVolumesFilter	Migration source volume filter.	Input	File	See the "File type property list" section following this table.		
JoinFiltersBy	Join filter by.	Input	String	"and" or "or".		"and"
SourceVolumes	Migration source volumes.	Input	File	See the "File type property list" section following this table.		
TargetConfigurationManagerConnection	Migration target API Configuration Manager connection.	Input	File	See the "File type property list" section following this table.		

keyName	Explanation	Input/Output	Type	Range	Remark	Default Value
DeleteHostGroupOption	Delete the host.	Input	Boolean	True	Group or iSCSI target only when all the LUN paths are deleted.	
TargetStorageSystem	Migration target storage system.	Input	File	See the "File type property list" section following this table.		
CopyGroup	Copy group.	Input	File	See the "File type property list" section following this table.		

File Type property list

Table 602 SourceConfigurationManagerConnection / TargetConfigurationManagerConnection

Data nesting information		Description	Range
values			
	productName	Product name for which you are registering the Web Service Connection	"ConfigurationManager"
	name	Name	-
	ipAddress	IP Address	-
	port	Port	-
	protocol	Protocol	-

Data nesting information		Description	Range
	userID	User ID	-
	status	Status of the connection	-
	connectedTime	Connected time	-

Table 603 SourceStorageSystem / TargetStorageSystem

Data nesting information		Description	Range
values			
	storageDeviceId	Storage Device ID	-
	model	Model	-
	serialNumber	Serial Number	-
	svplp	SVP IP Address	-

Table 604 SourceVolumesFilter

Data nesting information		Explanation	Range
value ¹			
	key	Key used by the source volume filter	"LDEV ID," "Label," or "Pool ID."
	operator	operator	<p>When specifying "LDEV ID", use the following operators: "=", "<", ">", "<=", ">=", "!=".</p> <p>When specifying "Label", use the following operators: "=", "!=", "starts with", "ends with".</p> <p>When specifying "Pool ID", use the following operators: "=", "<", ">", "<=", ">=", "!=".</p>
	value	value	-
1. Repeatable. Repeatable items must be repeated and must include all lower layer tags.			

Table 605 SourceVolumes

Data nesting information		Explanation	Range
value ¹			
	storageDeviceId	Storage Device ID	-
	ldevId	LDEV ID	-
	label	Volume name	-
	byteFormatCapacity	Byte format capacity	-
	poolId	Pool ID	-
1. Repeatable. Repeatable items must be repeated and must include all lower layer tags.			

Table 606 CopyGroup

Data nesting information		Description	Range
value			
	copyGroupName	Copy group name	-
	muNumber	MU number	-
	localDeviceGroupName	Local device group name	-
	remoteDeviceGroupName	Remote device group name	-

Migrate data using high availability pair (submit)

keyName	Explanation	Input/Output	Type	Range	Remark	Default Value
SourceConfigurationManagerConnection	Migration source API Configuration Manager connection.	Input	File	See the "File type property list" section following this table.		

keyName	Explanation	Input/Output	Type	Range	Remark	Default Value
SourceStorageSystem	Migration source storage system.	Input	File	See the "File type property list" section following this table.		
SpecifyTargetBy	Specify target by.	Input	String	"Source Volume" or "Copy Group"		"Source Volume"
SourceVolumesFilter	Migration source volume filter.	Input	File	See the "File type property list" section following this table.		
JoinFiltersBy	Join filter by.	Input	String	"and" or "or"		"and"
SourceVolumes	Migration source volumes.	Input	File	See the "File type property list" section following this table.		
TargetConfigurationManagerConnection	Migration target API Configuration Manager connection.	Input	File	See the "File type property list" section following this table.		

keyName	Explanation	Input/Output	Type	Range	Remark	Default Value
TargetStorageSystem	Migration target storage system.	Input	File	See the "File type property list" section following this table.		
CopyGroup	Copy group.	Input	File	See the "File type property list" section following this table.		

File Type property list

Table 607 SourceConfigurationManagerConnection / TargetConfigurationManagerConnection

Data nesting information		Description	Range
values			
	productName	Product name for which you are registering the Web Service Connection	"ConfigurationManager"
	name	Name	-
	ipAddress	IP Address	-
	port	Port	-
	protocol	Protocol	-
	userID	User ID	-
	status	Status of the connection	-
	connectedTime	Connected time	-

Table 608 SourceStorageSystem / TargetStorageSystem

Data nesting information		Description	Range
values			
	storageDeviceId	Storage Device ID	-
	model	Model	-
	serialNumber	Serial Number	-
	svplp	SVP IP Address	-

Table 609 SourceVolumesFilter

Data nesting information		Explanation	Range
value ¹			
	key	Key used by the source volume filter	"LDEV ID," "Label," or "Pool ID."
	operator	operator	<p>When specifying "LDEV ID", use the following operators: "=", "<", ">", "<=", ">=", "!=".</p> <p>When specifying "Label", use the following operators: "=", "!=", "starts with", "ends with".</p> <p>When specifying "Pool ID", use the following operators: "=", "<", ">", "<=", ">=", "!=".</p>
	value	value	-
1. Repeatable. Repeatable items must be repeated and must include all lower layer tags.			

Table 610 SourceVolumes

Data nesting information		Explanation	Range
value ¹			
	storageDeviceId	Storage Device ID	-

Data nesting information		Explanation	Range
	ldevId	LDEV ID	-
	label	Volume name	-
	byteFormatCapacity	Byte format capacity	-
	poolId	Pool ID	-
1. Repeatable. Repeatable items must be repeated and must include all lower layer tags.			

Table 611 CopyGroup

Data nesting information		Description	Range
value			
	copyGroupName	Copy group name	-
	muNumber	MU number	-
	localDeviceGroupName	Local device group name	-
	remoteDeviceGroupName	Remote device group name	-

Migrate data using high availability pair (task details)

key Name	Explanation	Input/ Output	Type	Range
VolumeLUNPathConfigurationInformation	Volume LUN path configuration information.	Output	File	See the "File type property list" section following this table.
DeletedCopyPairsInformation	Deleted copy pairs information.	Output	File	See the "File type property list" section following this table.
DeletedHostGroupsInformation	Deleted host groups/iSCSI targets information.	Output	File	See the "File type property list" section following this table.

File type property list

Table 612 VolumeLUNPathConfigurationInformation

Data nesting information				Explanation	Range
values					
	primarySite			Primary site	-
		migrationSourceVolumes ¹		Migration source volumes	-
			hostWWN	WWN/iSCSI name	-
			storagePort	Storage port	-
			lun	LUN	-
			portType	Port type	-
			capacity	Capacity	-
			ldevId	LDEV ID	-
			hostGroupNameOrIscsiTarget	Host group name/ iSCSI target name	-
			model	Model	-
			serialNumber	Serial number	-
			ldevLabel	LDEV label	-
			virtualStorageMachineResource GroupName	Virtual Storage Machine resource group name	-
			virtualModel	Virtual model	-
			virtualSerialNumber	Virtual serial number	-
			configurationManager	Configuration Manager	-
			poolId	Pool ID	-
			asymmetricAccessStatus	Asymmetric access status	-
	otherVolumesBelongingToTheSameHostGroupAsMigrationSourceVolumes ¹			Other volumes belonging to the same host group as migration source volumes	-

Data nesting information				Explanation	Range
			The same as migrationSourceVolumes		-
	secondarySite			Secondary site	-
		migrationTargetVolumes ¹		Migration target volumes	-
			The same as migrationSourceVolumes		-
		otherVolumesBelongingToTheSameHostGroupAsMigrationTargetVolumes ¹		Other volumes belonging to the same Host Group as migration target volumes	-
			The same as migrationSourceVolumes		-
1. Repeatable. Repeatable items must be repeated and must include all lower layer tags.					

Table 613 DeletedCopyPairsInformation

Data nesting information			Explanation	Range
values				
	copyGroupName		Copy group name	-
	ctgId		Consistency group ID	-
	muNumber		MU number	-
	quorumDiskId		Quorum disk ID	-
	siteInformation ¹		Site information	-
		primaryOrSecondary	Primary/Secondary	-
		model	Model	-
		serialNumber	Serial number	-
		virtualStorageMachineResourceGroupName	Virtual Storage Machine resource group name	-
		virtualModel	Virtual model	-
		virtualSerialNumber	Virtual serial number	-

Data nesting information			Explanation	Range
		configurationManager	Configuration Manager	-
	deletedCopyPairs ¹			-
		primaryModel	Primary model	-
		primarySerialNumber	Primary serial number	-
		secondaryModel	Secondary model	-
		secondarySerialNumber	Secondary serial number	-
		virtualStorageMachineResourceGroupName	Virtual Storage Machine resource group name	-
		virtualModel	Virtual model	-
		virtualSerialNumber	Virtual serial number	-
		primaryConfigurationManager	Primary Configuration Manager	-
		secondaryConfigurationManager	Secondary Configuration Manager	-
		copyPairName	Copy pair name	-
		copyPace	Copy pace	-
		fenceLevel	Fence level	-
		ldevId	LDEV ID	-
1. Repeatable. Repeatable items must be repeated and must include all lower layer tags.				

Table 614 DeletedHostGroupsInformation

Data nesting information		Explanation	Range
value ¹			-
	hostGroupNameOrIscsiTargetName	Host Group name/iSCSI target name	-
	hostWWN	WWN/iSCSI name	-
	storagePort	Storage port	-
	portType	Port type	-
	hostMode	Host mode	-

Data nesting information		Explanation	Range
	hostModeOptions	Host mode options	-
	hostGroupNumber	Host group number	-
	model	Model	-
	serialNumber	Serial number	-
1. Repeatable. Repeatable items must be repeated and must include all lower layer tags.			

Online Migration service properties

Use the following properties to modify or create values for the Online Migration service.

Online Migration (edit)

KeyName	Type	Description	Range	Default Value
SourceSelection	string	Specify the source resource as volumes or hosts.	Select Volumes, Select Hosts	Select Hosts
SourceConfigurationManagerConnection	File	Specify the source API Configuration Manager connection for migration.	See the following File type property list	-
SourceStorageSystem	File	Specify the source storage system for migration.	See the following File type property list	-
SourceVolumesFilter	File	Use the filters to display only the source volumes that match the specified criteria.	See the following File type property list	-

KeyName	Type	Description	Range	Default Value
JoinFiltersBy	string	Use the "and" and the "or" operators to join multiple filters.	and, or	and
VolumeRowsPerPage	integer	Use the filter to display only the specified number of source volumes.	50-1000	1000
VolumeCurrentPage	integer	Use the filter to display only the specified page number of the rows or the page number of the source volumes.	-	1
SourceVolumes	File	Specify the source volumes.	See the following File type property list	-
SourceSAConnection	File	Specify the source Ops Center Administrator connection for selecting migration source hosts.	-	-
SourceHostsFilter	File	Use the filters to display only the source hosts that match the specified criteria.	-	-
JoinHostFiltersBy	string	Use the "and" and the "or" operators to join multiple filters.	and, or	and

KeyName	Type	Description	Range	Default Value
HostRowsPerPage	integer	Use the filter to display only the specified number of source hosts.	50-1000	1000
HostCurrentPage	integer	Use the filter to display only the specified page number of the of the rows or the page number of the source hosts.	-	1
SourceHosts	File	Specify the source hosts.	See the following File type property list	-
TargetConfigurationManagerConnection	File	Specify the target API Configuration Manager connection for migration.	See the following File type property list	-
TargetStorageSystem	File	Specify the target storage system for migration.	See the following File type property list	-
PortMappings	File	Specify mappings for the source and target storage ports. Based on the mappings, the system configures the I/O path between the host and the target storage ports.	See the following File type property list	-

KeyName	Type	Description	Range	Default Value
DataInstanceDirectorConnection	File	Specify the Ops Center Protector, Data Instance Director connection.	See the following File type property list	-
TemplateDataFlow	File	Specify the data flow for the template.	See the following File type property list	-
SourceNode	File	Specify the source block device node.	See the following File type property list	-
TargetNode	File	Specify the target block device node.	See the following File type property list	-
Pool	File	Specify the target pool.	See the following File type property list	-
ResourceGroup	File	Specify the target resource group.	See the following File type property list	-
UseDisklessQuorum	boolean	Specify whether to use automatic diskless volume creation.	-	true
QuorumDisk	File	Specify the Quorum disk.	See the following File type property list	-
CopyPace	integer	Specify the copy pace (slow:3, medium:8, or fast:15).	3, 8, 15	8
reclaimZeroPages	boolean	Specify whether to run zero page reclaim when the online migration is completed.		true

KeyName	Type	Description	Range	Default Value
migrateUR.enable	boolean	Specify whether to migrate the volumes with asynchronous remote clone pairs if the source volumes have asynchronous remote clone pairs.	-	true
copyNewNodeNameFromSource	boolean	Select the check box to copy the new node name from the source node.	-	true
NodeNamePrefix ¹	string	Specify the node name prefix of the source block host node for a new asynchronous remote clone dataflow.	2-58	-
ARCRemoteStorageNode	File	Specify the target block device node for new asynchronous remote clone dataflow.	See the following File type property list	-
RemotePool	File	Specify the target pool for new asynchronous remote clone dataflow.	See the following File type property list	-

KeyName	Type	Description	Range	Default Value
RemoteResourceGroup	File	Specify the target resource group for the new asynchronous remote clone dataflow.	See the following File type property list	-
MasterJournal	File	Specify the master journal volume for the new asynchronous remote clone dataflow.	See the following File type property list	-
RemoteJournal	File	Specify the remote journal volume for the new asynchronous remote clone dataflow.	See the following File type property list	-
mailsettings.enable	boolean	Specifies whether to send an email notification when the migration target volume path allocation is complete. This enables you to confirm the path allocation listed in the email, then bring it online.	-	false
mailsettings.to ²	string	Specifies the primary (To) email notification addresses.	0-1024	-

KeyName	Type	Description	Range	Default Value
mailsettings.cc ²	string	Specifies additional Cc email notification addresses.	0-1024	-
mailsettings.bcc ²	string	Specifies additional Bcc email notification addresses.	0-1024	-
mailsettings.subject	string	Specifies the email subject.	-	Migration task information. (Waiting for action.)
mailsettings.body	File	Specifies the text of the email body.	-	Confirm the LUN paths of the target volumes in the Task Details dialog box. For the target hosts, make sure that all of the LUN paths of the TARGET storage systems are online, and then click Migrate.
userResponse.dialogText	File	Specifies the text of the User-Response Wait dialog box.	-	Confirm the LUN paths of the target volumes in the Task Details dialog box. For the target hosts, make sure that all of the LUN paths of the TARGET storage systems are online, and then click Migrate.

KeyName	Type	Description	Range	Default Value
deleteHostGroupOption	boolean	Select the checkbox to delete the host group.	-	false
deleteVolumeOption	boolean	Select the checkbox to delete the volume.	-	false
ResponseTimeOut	integer	Specifies the maximum wait time for the response in minutes.	1-20160	20160
provisioning.fabricSetting.enabled	boolean	Specifying true enables fabric information collection functionality.	-	true
provisioning.fabricSetting.connection.names	string	Specify the connection name defined in the web service connections on the Administration tab. Separate multiple values by commas. If this value is omitted, the system uses all connections that are defined for the product name listed in the web service connections.	-	-
provisioning.fabricSetting.resourcegroups	string	Specify the switch management server resource group. Separate multiple values by commas.	-	All

KeyName	Type	Description	Range	Default Value
provisioning.fabricSetting.fabrics	string	Specify the fabric name. Separate multiple values by commas. If this value is omitted, the system uses all the fabrics that the BNA monitors.	-	-
provisioning.fabricSetting.usingExistingZone	boolean	Specifies whether to select a predefined zone or any connectable path. If you specify True, the system selects paths within the range of the existing zone setting. If you specify False, the system selects connectable paths regardless of the existing zone setting.	-	true
provisioning.fabricSetting.hops.restriction	boolean	Determines whether the service will fail if there is no path that matches the specified collection range.	-	false
provisioning.zoneSetting.enabled	boolean	Specify True to enable the modify zone settings functionality.	-	true

KeyName	Type	Description	Range	Default Value
provisioning.zoneSetting.useExistingZoneAliases	boolean	Specify True to use predefined zone aliases regardless of the naming conventions the user specifies. If you specify False, the system selects zone aliases that follow the naming conventions. In either case, if there are no existing zone aliases, the system creates new zone aliases that follow the naming conventions.	-	false
provisioning.zoneSetting.updateActiveZoneConfiguration	boolean	Specify True to add a zone to the active zone configuration.	-	true
provisioning.zoneSetting.zoneConfigurationName	string	To add a zone to a zone configuration other than the active configuration, specify the name of the zone configuration in which to add the zone.	-	-

KeyName	Type	Description	Range	Default Value
provisioning.zoneSetting.namingScript.zone	File	Specify the naming convention script that determines the zone name for the path.	-	See the following provisioning.zoneSetting.namingScript.zone example
provisioning.zoneSetting.namingScript.hostZoneAlias	File	Specify the naming convention script that determines the zone alias name for the host port.	-	See the following provisioning.zoneSetting.namingScript.hostZoneAlias example
provisioning.zoneSetting.namingScript.storageZoneAlias	File	Specify the zone information.	-	See the following provisioning.zoneSetting.namingScript.storageZoneAlias example
<ol style="list-style-type: none"> <code>^[0-9a-zA-Z_\-\.]+\$</code> <code>^(((^<>()\[\]\.\,\;\:\s@"'+)(\.[^<>()\[\]\.\,\;\:\s@"'+])*) (\\".+\"))@((\[[0-9]{1,3}\.[0-9]{1,3}\.[0-9]{1,3}\. [0-9]{1,3}\]) ((\[[a-zA-Z]{0-9}+\. [a-zA-Z]{2,}))*((^<>()\[\]\.\,\;\:\s@"'+)(\.[^<>()\[\]\.\,\;\:\s@"'+])*) (\\".+\"))@((\[[0-9]{1,3}\.[0-9]{1,3}\.[0-9]{1,3}\. [0-9]{1,3}\]) ((\[[a-zA-Z]{0-9}+\. [a-zA-Z]{2,}))\$</code> 				

provisioning.zoneSetting.namingScript.zone example

```
(function(args) {
  var name = args.hostName;
  if (name === null || !(typeof(name) == "string" || name instanceof String)) {
    throw new Error("Host name must be a string or null: " + name);
  }
  name = name.replace(/^[A-Za-z0-9_]/g, '_');
  var wwn = args.hostPortWorldWideName;
  if (wwn === null || !(typeof(wwn) == "string" || wwn instanceof String)) {
    throw new Error("Host port WWN must be a string: " + wwn);
  }
  name = name + '_' + wwn.replace(/:/g, '').slice(-4);
  if (name.length > 64) {
    throw new Error("Zone alias name must be within 64 characters: " + name);
  }
  if (/^[A-Z]/i.test(name) == false) {
```

```

    throw new Error("Zone alias name must start with a alphabet: " + name);
  }
  var SERVERALIAS = name;
  var serial = args.storageSystemSerialNumber;
  if (serial === null || !(typeof (serial) == "string" || serial instanceof String)) {
    throw new Error("Storage System Serial Number must be a string: " + serial);
  }
  name = args.storageSystemName; if (name) {
    if (!(typeof(name) == "string" || name instanceof String)) {
      throw new Error("Storage System name must be a string or undefined: "+ name);
    }
    name = name + '_' + serial.replace(/:/g, '_').slice(-4);
  } else { name = 'SN'+serial; }
  name = name.replace(/^[A-Za-z0-9_]/g, '_');
  var PortName = args.storagePortName
  if (PortName === null || !(typeof(PortName) == "string" || PortName instanceof String)) {
    throw new Error("Port Name must be a string: "+ PortName);
  }
  PortName = PortName.replace(/^[A-Za-z0-9_]/g, '_');
  name = name + '_' + PortName; if (name.length > 64) {
    throw new Error("Zone alias name must be within 64 characters: " + name);
  }
  if (/^[A-Z]/i.test(name) == false) {
    throw new Error("Zone alias name must start with a alphabet: " + name);
  }
  var ARRAYALIAS = name; var name1 = SERVERALIAS + '_' + ARRAYALIAS;
  if (name1.length > 64) {
    throw new Error("Zone alias name must be within 64 characters: " + name1);
  }
  if (/^[A-Z]/i.test(name1) == false) {
    throw new Error("Zone alias name must start with a alphabet: " + name1);
  }
  return name1;
})

```

provisioning.zoneSetting.namingScript.hostZoneAlias example

```

(function(args) {
  var name = args.hostName;
  if (name === null || !(typeof(name) == "string" || name instanceof String)) {
    throw new Error("Host name must be a string: "+ name);
  }
  name = name.replace(/^[A-Za-z0-9_]/g, '_');
  var wwn = args.hostPortWorldWideName;
  if (wwn === null || !(typeof (wwn) == "string" || wwn instanceof String))

```

```

{
  throw new Error("Host port WWN must be a string: " + wwn);
}
name = name + '_' + wwn.replace(/:/g, '').slice(-4); if (name.length >
64) {
  throw new Error("Zone alias name must be within 64 characters: " + name);
}
if (/^[A-Z]/i.test(name) == false) {
  throw new Error("Zone alias name must start with a alphabet: " + name);
}
return name;
})

```

provisioning.zoneSetting.namingScript.storageZoneAlias example

```

(function(args) {
  var name = args.storageSystemName; if (name) {
    if (!(typeof(name) == "string" || name instanceof String)) {
      throw new Error("Storage system name must be a string or null: "+ name);
    }
    name = name.replace(/^[A-Za-z0-9_]/g, '_');
  }
  var serial = args.storageSystemSerialNumber;
  if (serial === null || !(typeof (serial) == "string" || serial instanceof
String)) {
    throw new Error("Storage System Serial Number must be a string: " +
serial);
  }
  var PortName = args.storagePortName
  if (PortName === null || !(typeof(PortName) == "string" || PortName
instanceof String)) {
    throw new Error("Port Name must be a string: "+ PortName);
  }
  PortName = PortName.replace(/^[A-Za-z0-9_]/g, '_');
  if(name){ name = name + '_' + serial.replace(/:/g, '').slice(-4) + '_' +
PortName;
}
  else {
    name = 'SN' + serial.replace(/:/g, '') + '_' + PortName;
  }
  if (name.length > 64) {
    throw new Error("Zone alias name must be within 64 characters: " + name);
  }
  if (/^[A-Z]/i.test(name) == false) {
    throw new Error("Zone alias name must start with a alphabet: " + name);
  } return name;
})

```


File type property list

**Table 615 SourceConfigurationManagerConnection,
TargetConfigurationManagerConnection, DataInstanceDirectorConnection**

Data nesting information		Description	Range
value			
	productName	Category	-
	name	Name	-
	ipAddress	IP address/host name	-
	port	Port	-
	protocol	Protocol	-
	userID	User ID	-
	status	Status	-
	connectedTime	Connected time	-

Table 616 SourceStorageSystem, TargetStorageSystem

Data nesting information		Description	Range
value			
	storageDeviceId	Storage device ID	-
	model	Model	-
	serialNumber	Serial number	-
	isSecure	Secure connection	-
	svplp	SVP IP address	-
	ctl1lp	Controller 1 IP	-
	ctl2lp	Controller 2 IP	-
	dkcMicroVersion	DKC micro version	-

Table 617 SourceVolumesFilter

Data nesting information		Description	Range
value			

Data nesting information		Description	Range
	resourceGroupFilter	Source volume filter (resource group)	true or false
	value_RG	Resource group name	-
	volumeFilters		-
	key	Key which is used by source volume filter	"LDEV ID", "Label", "Pool ID", "Host Group Name", "iSCSI Name" or "Port ID"
	operator	Operator	When specifying "LDEV ID" or "Pool ID", the following operators can be specified: "=", "<", ">", "<=", ">=", "!=". When specify "Label", "Host Group Name", "iSCSI Name" or "Port ID", the following operators can be specified: "=", "!=", "starts with", "ends with". When specify "Pool ID", the following operators can be specified: "=", "<", ">", "<=", ">=", "!=".
	value	Value	-

Table 618 SourceVolumes

Data nesting information		Description	Range
value			
	storageDeviceId	Storage device ID	-
	ldevId	LDEV ID	0-16777215
	label	Label	-
	byteFormatCapacity	Capacity	-
	poolId	Pool ID	-
	portIds	Port ID	-
	hostGroupNames	Host group name	-

Data nesting information		Description	Range
	iSCSINames	iSCSI name	-

Table 619 SourceSAConnection

Data nesting information		Description	Range
value			
	productName	Category	-
	name	Name	-
	ipAddress	IP address/host name	-
	port	Port	-
	protocol	Protocol	-
	userID	User ID	-
	status	Status	-
	connectedTime	Connected time	-

Table 620 SourceHostsFilter

Data nesting information		Description	Range
value			
	key	Key which is used by source volume filter	"Name", "Description", "IP Address", "Protocol", "WWN", "iSCSI Name", "OS Type", "Server Group Name", "Attached Volume Count"
	operator	Operator	"="", "!="", "start with", "ends with"
	value	Value	-

Table 621 SourceHosts

Data nesting information		Description	Range
value			
	serverId	ID	-

Data nesting information		Description	Range
	serverName	Name	-
	description	Description	-
	ipAddress	IP address	-
	protocol	Protocol	-
	wwpns	WWN	-
	iscsiNames	iSCSI name	-
	osType	OS type	-
	serverGroupName	Server group name	-
	chapUser	CHAP user	-
	attachedStorageSystem	Attached storage system	-
	attachedVirtualStorageMachine	Attached virtual storage machine	-
	attachedVolumeCount	Attached volume count	-
	storagePortIds	Port ID	-

Table 622 PortMappings

Data nesting information		Description	Range
value*			
	sourcePort	Source storage port	-
	targetPort	Target storage ports	-
*: Repeatable items must be repeated and must include all lower layer tags.			

Table 623 TemplateDataFlow

Data nesting information		Description	Range
value			
	name	Name	-
	description	Description	-
	active	Status	-
	sourceNode	Source node ID	-

Data nesting information		Description	Range
	id	ID	-

Table 624 SourceNode, TargetNode, ARCRemoteStorageNode

Data nesting information		Description	Range
value			
	name	Name	-
	type	Type	-
	storageIdentifier	Storage serial number	-
	id	ID	-

Table 625 Pool, RemotePool

Data nesting information		Description	Range
value			
	name	Pool name	-
	id	Pool ID	-
	filterType	Pool type	-
	capacity	Total capacity	-
	free	Available capacity	-
	used	Used capacity	-
	storageIdentifier	Storage serial number	-
	storageNodeid	Serial node ID	-

Table 626 ResourceGroup, RemoteResourceGroup

Data nesting information		Description	Range
value			
	id	ID	-
	name	Name	-

Data nesting information		Description	Range
	virtualSerial	Virtual serial number	-
	storageNodeId	Storage node ID	-
	storageIdentifier	Storage serial number	-

Table 627 QuorumDisk

Data nesting information		Description	Range
value			
	id	Quorum disk ID	-
	name	Name	-
	productId	Model	-
	externalSerial	Serial number	-
	pathStatus	Path status	-
	volumeStatus	Volume status	-

Table 628 MasterJournal, RemoteJournal

Data nesting information		Description	Range
value			
	id	ID	-
	name	Name	-
	storageIdentifier	Storage serial number	-
	storageNodeId	Serial node ID	-

Online Migration (submit)

KeyName	Type	Description	Range	Default Value
SourceSelection	string	Specify the source resource as volumes or hosts.	Select Volumes, Select Hosts	Select Hosts

KeyName	Type	Description	Range	Default Value
SourceConfigurationManagerConnection	File	Specify the source Configuration Manager connection for migration.	See the following File type property list	-
SourceStorageSystem	File	Specify the source storage system for migration.	See the following File type property list	-
SourceVolumesFilter	File	Use the filters to display only the source volumes that match the specified criteria.	See the following File type property list	-
JoinFiltersBy	string	Use the "and" and the "or" operators to join multiple filters.	and, or	and
VolumeRowsPerPage	integer	Use the filter to display only the specified number of source volumes.	50-1000	1000
VolumeCurrentPage	integer	Use the filter to display only the specified page number of the rows or the page number of the source volumes.	-	1
SourceVolumes	File	Specify the source volumes.	See the following File type property list	-

KeyName	Type	Description	Range	Default Value
SourceSAConnection	File	Specify the source Ops Center Administrator connection for selecting migration source hosts.	-	-
SourceHostsFilter	File	Use the filters to display only the source hosts that match the specified criteria.	-	-
JoinHostFiltersBy	string	Use the "and" and the "or" operators to join multiple filters.	and, or	and
HostRowsPerPage	integer	Use the filter to display only the specified number of source hosts.	50-1000	1000
HostCurrentPage	integer	Use the filter to display only the specified page number of the rows or the page number of the source volumes.	-	1
SourceHosts	File	Specify the source hosts.	See the following File type property list	-
TargetConfigurationManagerConnection	File	Specify the target Configuration Manager connection for migration.	See the following File type property list	-

KeyName	Type	Description	Range	Default Value
TargetStorageSystem	File	Specify the target storage system for migration.	See the following File type property list	-
PortMappings	File	Specify mappings for the source and target storage ports. Based on the mappings, the system configures the I/O path between the host and the target storage ports.	See the following File type property list	-
DataInstanceDirectorConnection	File	Specify the Ops Center Protector, Data Instance Director connection.	See the following File type property list	-
TemplateDataFlow	File	Specify the data flow for the template.	See the following File type property list	-
SourceNode	File	Specify the source block device node.	See the following File type property list	-
TargetNode	File	Specify the target block device node.	See the following File type property list	-
Pool	File	Specify the target pool.	See the following File type property list	-
ResourceGroup	File	Specify the target resource group.	See the following File type property list	-

KeyName	Type	Description	Range	Default Value
UseDisklessQuorum	boolean	Specify whether to use automatic diskless volume creation.	-	true
QuorumDisk	File	Specify the Quorum disk.	See the following File type property list	-
CopyPace	integer	Specify the copy pace (slow:3, medium:8, or fast:15).	3, 8, 15	8
reclaimZeroPages	boolean	Specify whether to run zero page reclaim when the online migration is completed.	-	true
migrateUR.enable	boolean	Specify whether to migrate the volumes with asynchronous remote clone pairs if the source volumes have asynchronous remote clone pairs.	-	true
copyNewNodeNameFromSource	boolean	Select the checkbox to copy the new node name from the source node.	-	true
NodeNamePrefix ¹	string	Specify the node name prefix of the source block host node for a new asynchronous remote clone dataflow.	2-58	-

KeyName	Type	Description	Range	Default Value
ARCRemoteStorageNode	File	Specify the target block device node for new asynchronous remote clone dataflow.	See the following File type property list	-
RemotePool	File	Specify the target pool for new asynchronous remote clone dataflow.	See the following File type property list	-
RemoteResourceGroup	File	Specify the target resource group for the new asynchronous remote clone dataflow.	See the following File type property list	-
MasterJournal	File	Specify the master journal volume for the new asynchronous remote clone dataflow.	See the following File type property list	-
RemoteJournal	File	Specify the remote journal volume for the new asynchronous remote clone dataflow.	See the following File type property list	-

KeyName	Type	Description	Range	Default Value
mailsettings.enable	boolean	Specifies whether to send an email notification when the migration target volume path allocation is complete. This enables you to confirm the path allocation listed in the email, then bring it online.	-	false
mailsettings.to ²	string	Specifies the primary (To) email notification addresses.	0-1024	-
mailsettings.cc ²	string	Specifies additional Cc email notification addresses.	0-1024	-
mailsettings.bcc ²	string	Specifies additional Bcc email notification addresses.	0-1024	-
mailsettings.subject	string	Specifies the email subject.	-	Migration task information. (Waiting for action.)

KeyName	Type	Description	Range	Default Value
mailsettings.body	File	Specifies the text of the email body.	-	Confirm the LUN paths of the target volumes in the Task Details dialog box. For the target hosts, make sure that all of the LUN paths of the TARGET storage systems are online, and then click Migrate.
userResponse.dialogText	File	Specifies the text of the user-response wait dialog box.	-	Confirm the LUN paths of the target volumes in the task details dialog box. For the target hosts, make sure that all of the LUN paths of the TARGET storage systems are online, and then click migrate.
deleteHostGroupOption	boolean	Select the check box to delete the host group.	-	false
deleteVolumeOption	boolean	Select the check box to delete the volume.	-	false

- `^[0-9a-zA-Z_\-\.]+`
- `^((([^\<>()\[\]\\\.,;:\s@\'"]+(\.[^\<>()\[\]\\\.,;:\s@\'"]+)*)(\'|.+\'))@((\[0-9]{1,3}\.[0-9]{1,3}\.[0-9]{1,3}\.[0-9]{1,3})|([a-zA-Z]{0-9}+\.)+[a-zA-Z]{2,})),)*((([^\<>()\[\]\\\.,;:\s@\'"]+(\.[^\<>()\[\]\\\.,;:\s@\'"]+)*)(\'|.+\'))@((\[0-9]{1,3}\.[0-9]{1,3}\.[0-9]{1,3}\.[0-9]{1,3})|([a-zA-Z]{0-9}+\.)+[a-zA-Z]{2,}))$`

provisioning.zoneSetting.namingScript.zone example

```

(function(args) {
  var name = args.hostName;
  if (name === null || !(typeof(name) == "string" || name instanceof
String)) {
    throw new Error("Host name must be a string or null: " + name);
  }
  name = name.replace(/[^A-Za-z0-9_]/g, '_');
  var wwn = args.hostPortWorldWideName;
  if (wwn === null || !(typeof (wwn) == "string" || wwn instanceof String))
{
    throw new Error("Host port WWN must be a string: " + wwn);
  }
  name = name + '_' + wwn.replace(/:/g, '').slice(-4);
  if (name.length > 64) {
    throw new Error("Zone alias name must be within 64 characters: " + name);
  }
  if (/^[A-Z]/i.test(name) == false) {
    throw new Error("Zone alias name must start with a alphabet: " + name);
  }
  var SERVERALIAS = name;
  var serial = args.storageSystemSerialNumber;
  if (serial === null || !(typeof (serial) == "string" || serial instanceof
String)) {
    throw new Error("Storage System Serial Number must be a string: " +
serial); }
  name = args.storageSystemName; if (name) {
    if (!(typeof(name) == "string" || name instanceof String)) {
      throw new Error("Storage System name must be a string or undefined: " +
name);
    }
    name = name + '_' + serial.replace(/:/g, '').slice(-4); }
  else{ name = 'SN'+serial; }
  name = name.replace(/[^A-Za-z0-9_]/g, '_');
  var PortName = args.storagePortName
  if (PortName === null || !(typeof(PortName) == "string" || PortName
instanceof String)) {
    throw new Error("Port Name must be a string: " + PortName);
  }
  PortName = PortName.replace(/[^A-Za-z0-9_]/g, '_');
  name = name + '_' + PortName; if (name.length > 64) {
    throw new Error("Zone alias name must be within 64 characters: " + name);
  }
  if (/^[A-Z]/i.test(name) == false) {
    throw new Error("Zone alias name must start with a alphabet: " + name);
  }
  var ARRAYALIAS = name; var name1 = SERVERALIAS + '_' + ARRAYALIAS;
  if (name1.length > 64) {
    throw new Error("Zone alias name must be within 64 characters: " +
name1);
  }
}

```

```

}
if (/^[A-Z]/i.test(name1) == false) {
  throw new Error("Zone alias name must start with a alphabet: " + name1);
}
return name1;
})

```

provisioning.zoneSetting.namingScript.hostZoneAlias example

```

(function(args) {
  var name = args.hostName;
  if (name === null || !(typeof(name) == "string" || name instanceof String)) {
    throw new Error("Host name must be a string: "+ name);
  }
  name = name.replace(/^[A-Za-z0-9_]/g, '_');
  var wwn = args.hostPortWorldWideName;
  if (wwn === null || !(typeof(wwn) == "string" || wwn instanceof String)) {
    throw new Error("Host port WWN must be a string: " + wwn);
  }
  name = name + '_' + wwn.replace(/:/g, '').slice(-4); if (name.length > 64) {
    throw new Error("Zone alias name must be within 64 characters: " + name);
  }
  if (/^[A-Z]/i.test(name) == false) {
    throw new Error("Zone alias name must start with a alphabet: " + name);
  }
  return name;
})

```

provisioning.zoneSetting.namingScript.storageZoneAlias example

```

(function(args) {
  var name = args.storageSystemName; if (name) {
    if (!(typeof(name) == "string" || name instanceof String)) {
      throw new Error("Storage system name must be a string or null: "+ name);
    }
    name = name.replace(/^[A-Za-z0-9_]/g, '_');
  }
  var serial = args.storageSystemSerialNumber;
  if (serial === null || !(typeof(serial) == "string" || serial instanceof String)) {
    throw new Error("Storage System Serial Number must be a string: " + serial);
  }
  var PortName = args.storagePortName
  if (PortName === null || !(typeof(PortName) == "string" || PortName instanceof String)) {
    throw new Error("Port Name must be a string: "+ PortName);
  }

```

```

}
PortName = PortName.replace(/^[A-Za-z0-9_]/g, '_');
if(name){ name = name + '_' + serial.replace(/:/g, '').slice(-4) + '_' +
PortName;
}
else {
name = 'SN' + serial.replace(/:/g, '') + '_' + PortName;
}
}
if (name.length > 64) {
throw new Error("Zone alias name must be within 64 characters: " + name);
}
if (/^[A-Z]/i.test(name) == false) {
throw new Error("Zone alias name must start with a alphabet: " + name);
} return name;
})

```

File type property list

Table 629 SourceConfigurationManagerConnection, TargetConfigurationManagerConnection, DataInstanceDirectorConnection

Data nesting information		Description	Range
value			
	productName	Category	-
	name	Name	-
	ipAddress	IP address/host name	-
	port	Port	-
	protocol	Protocol	-
	userID	User ID	-
	status	Status	-
	connectedTime	Connected time	-

Table 630 SourceStorageSystem, TargetStorageSystem

Data nesting information		Description	Range
value			
	storageDeviceId	Storage device ID	-
	model	Model	-
	serialNumber	Serial number	-

Data nesting information		Description	Range
	isSecure	Secure connection	-
	svplp	SVP IP address	-
	ctl1lp	Controller 1 IP	-
	ctl2lp	Controller 2 IP	-
	dkcMicroVersion	DKC micro version	-

Table 631 SourceVolumesFilter

Data nesting information		Description	Range
value			
	resourceGroupFilter	Source volume filter (resource group)	true or false
	value_RG	Resource group name	-
	volumeFilters		-
	key	Key which is used by source volume filter	"LDEV ID", "Label", "Pool ID", "Host Group Name", "iSCSI Name" or "Port ID"
	operator	Operator	When specifying "LDEV ID" or "Pool ID", the following operators can be specified: "=", "<", ">", "<=", ">=", "!=". When specify "Label", "Host Group Name", "iSCSI Name" or "Port ID", the following operators can be specified: "=", "!=", "starts with", "ends with". When specify "Pool ID", the following operators can be specified: "=", "<", ">", "<=", ">=", "!=".
	value	Value	-

Table 632 SourceVolumes

Data nesting information		Description	Range
value			
	storageDeviceId	Storage device ID	-

Data nesting information		Description	Range
	ldevId	LDEV ID	0-16777215
	label	Label	-
	byteFormatCapacity	Capacity	-
	poolId	Pool ID	-
	portIds	Port ID	-
	hostGroupNames	Host group name	-
	iSCSINames	iSCSI name	-

Table 633 SourceSACconnection

Data nesting information		Description	Range
value			
	productName	Category	-
	name	Name	-
	ipAddress	IP address/host name	-
	port	Port	-
	protocol	Protocol	-
	userID	User ID	-
	status	Status	-
	connectedTime	Connected time	-

Table 634 SourceHostsFilter

Data nesting information		Description	Range
value			
	key	Key which is used by source volume filter	"Name", "Description", "IP Address", "Protocol", "WWN", "iSCSI Name", "OS Type", "Server Group Name", "Attached Volume Count"
	operator	Operator	""="", ""!= "", ""start with"", ""ends with""

Data nesting information		Description	Range
	value	Value	-

Table 635 SourceHosts

Data nesting information		Description	Range
value			
	serverId	ID	-
	serverName	Name	-
	description	Description	-
	ipAddress	IP address	-
	protocol	Protocol	-
	wwpns	WWN	-
	iscsiNames	iSCSI name	-
	osType	OS type	-
	serverGroupName	Server group name	-
	chapUser	CHAP user	-
	attachedStorageSystem	Attached storage system	-
	attachedVirtualStorageMachine	Attached virtual storage machine	-
	attachedVolumeCount	Attached volume count	-
	storagePortIds	Port ID	-

Table 636 PortMappings

Data nesting information		Description	Range
value*			
	sourcePort	Source storage port	-
	targetPort	Target storage ports	-
*: Repeatable items must be repeated and must include all lower layer tags.			

Table 637 TemplateDataFlow

Data nesting information		Description	Range
value			
	name	Name	-
	description	Description	-
	active	Status	-
	sourceNode	source node ID	-
	id	ID	-

Table 638 SourceNode, TargetNode, ARCRemoteStorageNode

Data nesting information		Description	Range
value			
	name	Name	-
	type	Type	-
	storageIdentifier	Storage serial number	-
	id	ID	-

Table 639 Pool, RemotePool

Data nesting information		Description	Range
value			
	name	Pool name	-
	id	Pool ID	-
	filterType	Pool type	-
	capacity	Total capacity	-
	free	Available capacity	-
	used	Used capacity	-
	storageIdentifier	Storage serial number	-
	storageNodeid	Serial node ID	-

Table 640 ResourceGroup, RemoteResourceGroup

Data nesting information		Description	Range
value			
	id	ID	-
	name	Name	-
	virtualSerial	Virtual serial number	-
	storageNodeid	Storage node ID	-
	storageIdentifier	Storage serial number	-

Table 641 QuorumDisk

Data nesting information		Description	Range
value			
	id	Quorum disk ID	-
	name	Name	-
	productId	Model	-
	externalSerial	Serial number	-
	pathStatus	Path status	-
	volumeStatus	Volume status	-

Table 642 MasterJournal, RemoteJournal

Data nesting information		Description	Range
value			
	id	ID	-
	name	Name	-
	storageIdentifier	Storage serial number	-
	storageNodeid	Serial node ID	-

Online Migration (task details)

KeyName	Type	Description	Range
DataFlowInformation	File	Stores data flow information for the migration.	See the following File type property list
PolicyInformation	File	Stores the policy information for migration.	See the following File type property list
PrimarySite_Primary VolumesLUNPathConfigurationInformation	File	Stores LUN path information for the Source Site from the specified volumes.	See the following File type property list
SecondarySite_SecondaryVolumesLUNPathConfigurationInformation	File	Stores allocated LUN path information for the target site based on the volume allocation results.	See the following File type property list
CopyGroupConfigurationInformation	File	Stores copy group information.	See the following File type property list
CreatedRemoteData Flows	File	Stores created asynchronous remote clone data flow information.	See the following File type property list
DeletedDataFlowsInformation	File	Stores deleted asynchronous remote clone data flow information.	See the following File type property list
ShrunkDataFlowsInformation	File	Stores shrunk Asynchronous Remote Clone Data Flow information.	See the following File type property list
DeletedCopyPairsInformation	File	Stores deleted copy pair information.	See the following File type property list
DeletedHostGroupsInformation	File	Stores deleted host group/iSCSI target information.	See the following File type property list
DeletedVolumesInformation	File	Stores deleted volume information.	See the following File type property list

KeyName	Type	Description	Range
RemotePairInfo	File	Stores created remote pair information.	See the following File type property list
provisioning.taskResult.createdZoneConfigurations	File	Stores the new zone configuration.	See the following File type property list
provisioning.taskResult.createdZones	File	Stores the new zone information.	See the following File type property list
provisioning.taskResult.createdZoneAliases	File	Stores the new zone aliases.	See the following File type property list
provisioning.taskResult.updatedZoneConfigurations	File	Stores the updated zone configuration.	See the following File type property list
provisioning.taskResult.updatedZones	File	Stores the updated zone information.	See the following File type property list
provisioning.taskResult.updatedZoneAliases	File	Stores the updated zone aliases.	See the following File type property list

File type property list

Table 643 DataFlowInformation

Data nesting information		Description	Range
value			
	name	Name	-
	description	Description	-
	active	Status	-
	sourceNode	Source node ID	-
	id	ID	-

Table 644 PolicyInformation

Data nesting information		Description	Range
value			
	name	Name	-
	description	Description	-
	classifications	Classifications	-
	operations	Operations	-
	id	ID	-

Table 645 PrimarySite_PrimaryVolumesLUNPathConfigurationInformation,
SecondarySite_SecondaryVolumesLUNPathConfigurationInformation

Data nesting information		Description	Range
value			
	hostPort	Host port	-
	storagePort	Storage port	-
	lun	LUN	-
	portType	Port type	-
	capacity	Capacity	-
	ldevId	Volume	-
	hostGroupNameOrIscsiTarget	Host group name/iSCSI target alias	-
	iscsiTargetName	iSCSI target name	-
	model	Model	-
	serialNumber	Serial number	-
	ldevLabel	LDEV label	-
	resourceGroupName	Resource group	-
	virtualLdevId	Virtual LDEV ID	-
	virtualModel	Virtual model	-
	virtualSerialNumber	Virtual serial number	-
	configurationManager	API Configuration Manager	-

Data nesting information		Description	Range
	poolId	Pool	-
	tcpPort	TCP port	-
	ipv4Address	IPv4 address	-
	ipv6LinkLocalAddress	IPv6 link local address	-
	ipv6GlobalAddress	IPv6 global address	-

Table 646 CopyGroupConfigurationInformation

Data nesting information		Description	Range
value*			
	ctgId	CTG ID	-
	muNumber	MU number	-
	quorumDiskName	Quorum disk name	-
	siteInformation*	Site information	-
	primaryOrSecondary	Primary/secondary	-
	model	Model	-
	serialNumber	Serial number	-
	virtualSerialNumber	Virtual serial number	-
	configurationManager	Configuration Manager	-
	createdCopyPairs*	-	-
	primaryLdevId	Primary volume	-
	primaryModel	Primary model	-
	primarySerialNumber	Primary serial number	-
	secondaryLdevId	Secondary volume	-
	secondaryModel	Secondary model	-
	secondarySerialNumber	Secondary serial number	-
	virtualSerialNumber	Virtual serial number	-
	fenceLevel	Fence level	-
	primaryConfigurationManager	Primary Configuration Manager	-

Data nesting information		Description	Range
	secondaryConfigurationManager	Secondary Configuration Manager	-
*: Repeatable. Repeatable items must be repeated and must include all lower layer tags.			

Table 647 ShrunkDataFlowsInformation

Data nesting information		Description	Range
value*			
	name	Name	-
	description	Description	-
	active	Status	-
	sourceNodeName	Source Node Name	-
	sourceNode	Source Node ID	-
	excludedVolumes	Excluded Volume ID	-
	id	ID	-
*: Repeatable. Repeatable items must be repeated and must include all lower layer tags.			

Table 648 DeletedCopyPairsInformation

Data nesting information			Description	Range
value				
	ctgId		CTG ID	-
	muNumber		MU number	-
	quorumDiskName		Quorum disk name	-
	siteInformation*		Site information	-
		primaryOrSecondary	Primary or secondary	-
		model	Model	-
		serialNumber	Serial number	-
		virtualSerialNumber	Virtual serial number	-

Data nesting information			Description	Range
		configurationManager	Configuration Manager	-
	deletedCopyPairs*			-
		primaryLdevId	Primary volume	-
		primaryModel	Primary model	-
		primarySerialNumber	Primary serial number	-
		secondaryLdevId	Secondary volume	-
		secondaryModel	Secondary model	-
		secondarySerialNumber	Secondary serial number	-
		virtualSerialNumber	Virtual serial number	-
		fenceLevel	Fence level	-
		primaryConfigurationManager	Primary Configuration Manager	-
		secondaryConfigurationManager	Secondary Configuration Manager	-
*: Repeatable. Repeatable items must be repeated and must include all lower layer tags.				

Table 649 RemotePairInfo

Data nesting information			Description	Range
value				
	nodeInformation		Node information	-
		primaryOrSecondary	Primary or secondary	-
		nodeName	Node name	-
		nodeId	Node ID	-
		journal	Journal	-

Data nesting information		Description	Range
	remoteCopyPairs	Remote pair information	-
	primaryLdevId	Primary volume	-
	primarySerialNumber	Primary serial number	-
	secondaryLdevId	Secondary volume	-
	secondarySerialNumber	Secondary serial number	-
	ctgId	CTG ID	-

Table 650 CreatedRemoteDataFlows, DeletedDataFlowsInformation

Data nesting information		Description	Range
value*			
	name	Name	-
	description	Description	-
	active	Status	-
	sourceNode	Source node ID	-
	id	ID	-
*: Repeatable. Repeatable items must be repeated and must include all lower layer tags.			

Table 651 DeletedVolumesInformation

Data nesting information		Description	Range
value*			
	storageDeviceId	Storage device ID	-
	ldevId	LDEV ID	-
	label	Label	-
	byteFormatCapacity	Capacity	-
	blockCapacity	Block capacity	-
	poolId	Pool ID	-
	portids	Port ID	-
	hostGroupNames	Host group name	-

Data nesting information		Description	Range
	iSCSINames	iSCSI name	-
	resourceGroupId	Resource group ID	-
	virtualStorageMachine	Virtual storage machine	-
*: Repeatable. Repeatable items must be repeated and must include all lower layer tags.			

Table 652 provisioning.taskResult.zoneConfiguration

Data nesting information		Description	Range
values*		List of new zone configurations	
	name	Name of new zone configuration	-
	bnaname	Name of BNA that manages the settings	-
	fabricName	Name of fabric where the settings exist	-
	zoneNames*	Zone to be added to the created zone configuration	-
*: Repeatable. Repeatable items must be repeated and must include all lower layer tags.			

Table 653 provisioning.taskResult.createdZones

Data nesting information		Description	Range
values*		List of new zones	
	name	Name of new zone	-
	bnaname	Name of BNA that manages the settings	-
	fabricName	Name of fabric where the settings exist	-
	aliasNames*	Zone alias to be added to the created zone	-
	memberNames*	WWN of the port added to the created zone	-
*: Repeatable. Repeatable items must be repeated and must include all lower layer tags.			

Table 654 provisioning.taskResult.createdZoneAliases

Data nesting information		Description	Range
values*		List of new zone aliases	

Data nesting information		Description	Range
	name	Name of new zone alias	-
	bnaname	Name of BNA that manages the settings	-
	fabricName	Name of fabric where the settings exist	-
	memberNames*	WWN of the port added to the created zone alias	-
*: Repeatable. Repeatable items must be repeated and must include all lower layer tags.			

Table 655 provisioning.taskResult.updatedZoneConfigurations

Data nesting information		Description	Range
values*		List of zone configurations where the settings were updated	
	name	Name of zone configuration where the settings were updated	-
	bnaname	Name of BNA that manages the settings	-
	fabricName	Name of fabric where the settings exist	-
	zoneNames*	Name of added zone	-
*: Repeatable. Repeatable items must be repeated and must include all lower layer tags.			

Table 656 provisioning.taskResult.updatedZones

Data nesting information		Description	Range
values*		List of zones where the settings were updated	
	name	Name of zone where the settings were updated.	-
	bnaname	Name of BNA that manages the settings	-
	fabricName	Name of fabric where the settings exist	-
	aliasNames*	Name of added zone alias	-
	memberNames*	WWN of added port	-
*: Repeatable. Repeatable items must be repeated and must include all lower layer tags.			

Table 657 provisioning.taskResult.updatedZoneAliases

Data nesting information		Description	Range
values*		List of zone aliases where the settings were updated	
	name	Name of zone alias where the settings were updated	-
	bnaname	Name of BNA that manages the settings	-
	fabricName	Name of fabric where the settings exist	-
	memberNames*	WWN of added port	-
*: Repeatable. Repeatable items must be repeated and must include all lower layer tags.			

Remove host from cluster in vCenter service properties

Use the following properties to modify or create values for the Remove Host from Cluster in vCenter Service.

Remove host from cluster in vCenter service (edit)

KeyName	Type	Description	Range	Default value
vCenterConnection	File	Specify a vCenter Server that is registered as a Web Service Connection in the Administration Tab.	See Following File type property list.	-
ESXCluster	String	Specify the ESX Cluster name.	-	-
ESXHosts	File	Specify the ESX Host name.	See Following File type property list.	-
EnterMaintenanceMode	Boolean	Select the check box to enter maintenance mode.	True or False	True

KeyName	Type	Description	Range	Default value
Timeout	Integer	Specify the timeout value in seconds for entering Maintenance Mode.	0-86400	1800
EvacuatePoweredOffVms	Boolean	Select the check box to move the powered-off virtual machines (and suspended virtual machines) to other ESX hosts in the same ESX cluster. If the check box is not selected, powered-off virtual machines are not moved to other ESX hosts when the ESX host is put into maintenance mode. If the check box is selected, the task will not succeed unless all the powered-off virtual machines are move to other hosts.	True or False	True
UnmountDatastoreOption	Boolean	Select the check box to unmount the VMFS datastores before unprovisioning the storage volume.	True or False	True

KeyName	Type	Description	Range	Default value
DeleteHostGroupOption	Boolean	Select the check box to delete the host group.	True or False	True
RemoveZoningOption	Boolean	Select the check box to remove zoning settings.	True or False	False

File type property list

Table 658 vCenterConnection

Data nesting information		Description	Range
values			
	productName	Product name of registering to Web Service Connection	"vCenter"
	name	Name	-
	ipAddress	IP address	-
	port	Port	-
	protocol	Protocol	-
	userID	User ID	-
	status	Status of connection	-
	connectedTime	Connected time	-

Table 659 ESXHost

Data nesting information		Description	Range
values			
	mold	Mold	-
	name	Name	-
	ipAddress	IP address	-
	wwns	WWNs	-
	clusterName	Cluster Name	-

Data nesting information		Description	Range
	clusterMold	Cluster Mold	-
	datastoreNum	Datastore Number	-
	maintenanceMode	Maintenance Mode	-

Remove host from cluster in vCenter service (submit)

KeyName	Type	Description	Range	Remark	Default value
vCenterConnection	File	Specify a vCenter Server that is registered as a Web Service Connection in the Administration Tab.	See Following File type property list.	-	-
ESXCluster	String	Specify the ESX Cluster name.	-	-	-
ESXHosts	File	Specify the ESX Host name.	See Following File type property list.	-	-
EnterMaintenanceMode	Boolean	Select the check box to enter maintenance mode.	True or False	-	True
Timeout	Integer	Specify the timeout value in seconds for entering Maintenance Mode.	0-86400	-	1800

KeyName	Type	Description	Range	Remark	Default value
EvacuatePoweredOffVms	Boolean	Select the check box to move the powered-off virtual machines (and suspended virtual machines) to other ESX hosts in the same ESX cluster. If the check box is not selected, powered-off virtual machines are not moved to other ESX hosts when the ESX host is put into maintenance mode. If the check box is selected, the task will not succeed unless all the powered-off virtual machines are move to other hosts.	True or False	-	True
UnmountDatastoreOption	Boolean	Select the check box to unmount the VMFS datastores before unprovisioning the storage volume.	True or False	-	True

KeyName	Type	Description	Range	Remark	Default value
DeleteHostGroupOption	Boolean	Select the check box to delete the host group.	True or False	-	True
RemoveZoningOption	Boolean	Select the check box to remove zoning settings.	True or False	-	False

File type property list

Table 660 vCenterConnection

Data nesting information		Description	Range	Remarks	Repeatable
values					
	productName	Product name of registering to Web Service Connection	"vCenter"	-	-
	name	Name	-	-	-
	ipAddress	IP address	-	-	-
	port	Port	-	-	-
	protocol	Protocol	-	-	-
	userID	User ID	-	-	-
	status	Status of connection	-	-	-
	connectedTime	Connected time	-	-	-

Table 661 ESXHost

Data nesting information		Description	Range	Remarks	Repeatable
values					

Data nesting information		Description	Range	Remarks	Repeatable
	mold	Mold	-	-	-
	name	Name	-	-	-
	ipAddress	IP address	-	-	-
	wwns	WWNs	-	-	-
	clusterName	Cluster Name	-	-	-
	clusterMold	Cluster Mold	-	-	-
	datastoreNum	Datastore Number	-	-	-
	maintenanceMode	Maintenance Mode	-	-	-

Remove host from cluster in vCenter service (task details)

Use the following information to remove Host from the Cluster in vCenter Service.

keyName	Type	Description	Range
TheNumberOfSuccessHostGroupDeletion	String	Stores the number of success deleted host group.	
DeletedHostGroupsInformation	File	Stores the deleted host groups/ iSCSI target information.	See the "File type property list" section following this table.
WwnRemovalResult	File	Stores the WWN/iSCSI name removal result.	See the "File type property list" section following this table.
DeletedLUNPathConfigurationInformation	File	Stores the deleted LUN path information from the volume unallocation results.	See the "File type property list" section following this table.

keyName	Type	Description	Range
ZoneConfigurationRemovalRequest	File	List of Zone Configuration Removal Requests.	See the "File type property list" section following this table.
ZoneRemovalRequest	File	List of Zone Removal Requests.	See the "File type property list" section following this table.
ZoneAliasRemovalRequest	File	List of Zones Aliases Removal Requests.	See the "File type property list" section following this table.
ZoneConfigurationUpdateRequest	File	List of Zone Configurations Update Requests.	See the "File type property list" section following this table.
ZoneUpdateRequest	File	List of Zones Update Requests.	See the "File type property list" section following this table.
ZoneAliasUpdateRequest	File	List of Zones Aliases Update Requests.	See the "File type property list" section following this table.

File type property list

Table 662 DeletedHostGroupsInformation

Data nesting information		Description	Range
value ¹			
	hostGroupNameOrIscsiTarget	Host Group Name or iSCSI Target	-
	storagePort	Storage Port	-
	portType	Port Type	-
	hostMode	HostMode	-
	hostModeOptions	HostModeOptions	-

Data nesting information		Description	Range
	hostGroupNumber	Host Group Number	-
	model	Storage Model	-
	serialNumber	Storage SerialNumber	-
	result	Result of Host Group Deletion	"Success" or "Failed"
1. Repeatable. Repeatable items must be repeated and must include all lower layer tags.			

Table 663 WwnRemovalResult

Data nesting information			Description	Range
values ¹				
	hostPort		Host Port	-
	hostGroupOrIscsiTargetInfo ¹		Host Group Name or iSCSI Target Information	-
		model	Storage Model	-
		serialNumber	Storage SerialNumber	-
		storagePort	Storage Port	-
		hostGroupNameOrIscsiTarget	Host Group Name or iSCSI Target	-
		hostGroupNumber	Host Group Number	-
1. Repeatable. Repeatable items must be repeated and must include all lower layer tags.				

Table 664 DeletedLUNPathConfigurationInformation

Data nesting information		Description	Range
values ¹			
	hostName	Host Group Name or iSCSI Target	-
	hostPortName	Host Port	-

Data nesting information		Description	Range
	portWorldWideName	Storage Port WWN	-
	storageDeviceId	Storage Device ID	-
	portName	Storage Port	-
	portType	Port Type	-
	capacity	Capacity	-
	ldevId	Ldev ID	-
	hostGroupNameOrIscsiTarget	Host Group Name or iSCSI Target Information	-
	hostGroupNumber	Host Group Number	-
	hostMode	HostMode	-
	hostModeOptions	HostModeOptions	-
	storageSystemModel	Storage Model	-
	storageSystemSerialNumber	Storage SerialNumber	-
	ldevLabel	LDEV Label	-
	virtualStorageMachineResourceGroupName	Resource Group Name	-
	virtualModel	Virtual Model	-
	virtualSerialNumber	Virtual Serial Number	-
	virtualLdevId	Virtual LDEV ID	-
	configurationManager	Configuration Manager	-
	poolId	Pool ID	-
1. Repeatable. Repeatable items must be repeated and must include all lower layer tags.			

Table 665 ZoneConfigurationRemovalRequest

Data nesting information		Description	Range
values ¹			
	name	Name	-
	bnaname	BNA Name	-

Data nesting information		Description	Range
	fabricName	Fabric Name	-
1. Repeatable. Repeatable items must be repeated and must include all lower layer tags.			

Table 666 ZoneRemovalRequest

Data nesting information		Description	Range
values ¹			
	name	Name	-
	bnaname	BNA Name	-
	fabricName	Fabric Name	-
1. Repeatable. Repeatable items must be repeated and must include all lower layer tags.			

Table 667 ZoneAliasRemovalRequest

Data nesting information		Description	Range
values ¹			
	name	Name	-
	bnaname	BNA Name	-
	fabricName	Fabric Name	-
1. Repeatable. Repeatable items must be repeated and must include all lower layer tags.			

Table 668 ZoneConfigurationUpdateRequest

Data nesting information		Description	Range
values ¹			
	name	Name	-
	bnaname	BNA Name	-
	fabricName	Fabric Name	-
1. Repeatable. Repeatable items must be repeated and must include all lower layer tags.			

Table 669 ZoneUpdateRequest

Data nesting information		Description	Range
values ¹			
	name	Name	-
	bnaname	BNA Name	-
	fabricName	Fabric Name	-
1. Repeatable. Repeatable items must be repeated and must include all lower layer tags.			

Table 670 ZoneAliasUpdateRequest

Data nesting information		Description	Range
values ¹			
	name	Name	-
	bnaname	BNA Name	-
	fabricName	Fabric Name	-
1. Repeatable. Repeatable items must be repeated and must include all lower layer tags.			

Remove IO Control service properties

Use the following properties to modify or create values for the remove IO controls service.

Remove IO Control (edit)

KeyName	Type	Description	Range	Default value
selection	string	Specify Select from Storage or Select from Host.	Select from Storage, Select from Host	Select from Storage
cmRestConnection	file	Specify the Configuration Manager Connection.	See the following File type property list	-
storage	file	Specify the Storage System.	See the following File type property list	-

KeyName	Type	Description	Range	Default value
portType	string	Specify the port type as Fibre or iSCSI.	Fibre, iSCSI	Fibre
hostGroupFilter	file	Use the filters to display only the host groups or iSCSI targets that match the specified criteria.	See the following File type property list	-
joinHostGroupFilters By	string	Use the "and" and the "or" operators to join multiple filters.	and, or	and
hostGroupRowsPerPage	integer	Use the filter to display only the specified number of host groups or iSCSI targets.	50, 100, 200, 500, 1000	50
hostGroupCurrentPage	integer	Use the filter to display only the specified page number of the rows per page number of host groups or iSCSI Targets.	-	1
hostGroup	file	Specify the Host Group.	See the following File type property list	-
hostGroupAttachedVolume	file	Specify the volume attached to the host group.	See the following File type property list	-
wwn	file	Specify the host WWN.	See the following File type property list	-
iscsiTarget	file	Specify the iSCSI target.	See the following File type property list	-
iSCSITargetAttachedVolume	file	Specify the volume attached to the iSCSI target.	See the following File type property list	-
iscsiName	file	Specify the iSCSI name.	See the following File type property list	-

KeyName	Type	Description	Range	Default value
storageManagement Connection	file	Specify the Storage Management Connection.	See the following File type property list	-
hostsFilter	file	Use the filters to display only the hosts that match the specified criteria.	See the following File type property list	-
joinHostFiltersBy	string	Use the "and" and the "or" operators to join multiple filters.	and, or	and
hostRowsPerPage	integer	Use the filter to display only the specified number of hosts.	50, 100, 200, 500, 1000	50
hostCurrentPage	integer	Use the filter to display only the specified page number of the rows per page number of hosts.	-	1
hosts	file	Specify the hosts.	See the following File type property list	-
volumeSelection	string	Specify the Volume Selection Type as either all volumes or specific volumes.	All, Specific Volumes	All
hostAttachedVolumes	file	Specify the volumes attached to the host.	See the following File type property list	-

File type property list

Table 671 cmRestConnection

Data nesting information		Description	Range
value			
	productName	Category	"ConfigurationManager"
	name	Name	-

Data nesting information		Description	Range
	ipAddress	IP Address/Host Name	-
	port	Port	-
	protocol	Protocol	-
	userID	User ID	-
	status	Status	-
	connectedTime	Connected Time	-

Table 672 storage

Data nesting information		Description	Range
value			
	storageDeviceId	Storage Device ID	-
	model	Model	-
	serialNumber	Serial Number	-
	svIp	SVP IP Address	-
	ctl1Ip	CTL1 IP Address	-
	ctl2Ip	CTL2 IP Address	-
	targetCtl	Operated Controller	-

Table 673 hostGroupFilter

Data nesting information		Description	Range
value			
	key	Key	-
	operator	Operator	-
	value	Value	-

Table 674 hostGroup

Data nesting information		Description	Range
value			
	hostGroupName	Host Group Name	-
	portId	Port ID	-
	hostGroupNumber	Host Group Number	-

Table 675 iscsiTarget

Data nesting information		Description	Range
value			
	hostGroupName	iSCSI Target Name	-
	portId	Port ID	-
	hostGroupNumber	Host Group Number	-

Table 676 hostGroupAttachedVolume

Data nesting information		Description	Range
value			
	ldevId	LDEV ID	-
	label	Label	-
	byteFormatCapacity	Capacity	-
	poolId	Pool ID	-
	hostGroupName	Host Group Name/iSCSI Target Name	-

Table 677 iSCSITargetAttachedVolume

Data nesting information		Description	Range
value			
	ldevId	LDEV ID	-
	label	Label	-
	byteFormatCapacity	Capacity	-

Data nesting information		Description	Range
	poolId	Pool ID	-
	hostGroupName	Host Group Name/iSCSI Target Name	-

Table 678 wwn

Data nesting information		Description	Range
value			
	hostWwn	WWN	-
	wwnNickname	Nickname	-

Table 679 iscsiName

Data nesting information		Description	Range
value			
	iscsiName	iSCSI Name	-
	iscsiNickname	Nickname	-

Table 680 storageManagementConnection

Data nesting information		Description	Range
value			
	productName	Category	-
	name	Name	-
	ipAddress	IP Address/Host Name	-
	port	Port	-
	protocol	Protocol	-
	userID	User ID	-
	status	Status	-
	connectedTime	Connected Time	-

Table 681 hostsFilter

Data nesting information		Description	Range
value			
	key	Key	-
	operator	Operator	-
	value	Value	-

Table 682 hosts

Data nesting information		Description	Range
value			
	serverId	ID	-
	serverName	Name	-
	description	Description	-
	ipAddress	IP Address	-
	protocol	Protocol	-
	wwpns	WWN	-
	iscsiNames	iSCSI Name	-
	osType	OS Type	-
	serverGroupName	Server Group Name	-
	chapUser	CHAP User	-
	attachedStorageSystem	Attached Storage System	-
	attachedVirtualStorageMachine	Attached Virtual Storage Machine	-
	attachedVolumeCount	Attached Volume Count	-
	storagePortIds	Port ID	-

Table 683 hostAttachedVolumes

Data nesting information		Description	Range
value			
	volumeld	LDEV ID	-

Data nesting information		Description	Range
	label	Label	-
	size	Capacity	-
	poolId	Pool ID	-
	storageSystemName	Storage System Name	-
	serverName	Host Name	-
	storageSystemId	Storage System Serial Number	-

Remove IO Control (submit)

KeyName	Type	Description	Range	Default value
selection	string	Specify Select from Storage or Select from Host.	Select from Storage, Select from Host	Select from Storage
cmRestConnection	file	Specify the Configuration Manager Connection.	See the following File type property list	-
storage	file	Specify the Storage System.	See the following File type property list	-
portType	string	Specify the port type as Fibre or iSCSI.	Fibre, iSCSI	Fibre
hostGroupFilter	file	Use the filters to display only the host groups or iSCSI targets that match the specified criteria.	See the following File type property list	-
joinHostGroupFilters By	string	Use the "and" and the "or" operators to join multiple filters.	and, or	and
hostGroupRowsPer Page	integer	Use the filter to display only the specified number of host groups or iSCSI targets.	50, 100, 200, 500, 1000	50

KeyName	Type	Description	Range	Default value
hostGroupCurrentPage	integer	Use the filter to display only the specified page number of the rows per page number of host groups or iSCSI Targets.	-	1
hostGroup	file	Specify the Host Group.	See the following File type property list	-
hostGroupAttachedVolume	file	Specify the volume attached to the host group.	See the following File type property list	-
wwn	file	Specify the host WWN.	See the following File type property list	-
iscsiTarget	file	Specify the iSCSI target.	See the following File type property list	-
iSCSITargetAttachedVolume	file	Specify the volume attached to the iSCSI target.	See the following File type property list	-
iscsiName	file	Specify the iSCSI name.	See the following File type property list	-
storageManagementConnection	file	Specify the Storage Management Connection.	See the following File type property list	-
hostsFilter	file	Use the filters to display only the hosts that match the specified criteria.	See the following File type property list	-
joinHostFiltersBy	string	Use the "and" and the "or" operators to join multiple filters.	and, or	and
hostRowsPerPage	integer	Use the filter to display only the specified number of hosts.	50, 100, 200, 500, 1000	50

KeyName	Type	Description	Range	Default value
hostCurrentPage	integer	Use the filter to display only the specified page number of the rows per page number of hosts.	-	1
hosts	file	Specify the hosts.	See the following File type property list	-
volumeSelection	string	Specify the Volume Selection Type as either all volumes or specific volumes.	All, Specific Volumes	All
hostAttachedVolumes	file	Specify the volumes attached to the host.	See the following File type property list	-

File type property list

Table 684 cmRestConnection

Data nesting information		Description	Range
value			
	productName	Category	"ConfigurationManager"
	name	Name	-
	ipAddress	IP Address/Host Name	-
	port	Port	-
	protocol	Protocol	-
	userID	User ID	-
	status	Status	-
	connectedTime	Connected Time	-

Table 685 storage

Data nesting information		Description	Range
value			
	storageDeviceId	Storage Device ID	-
	model	Model	-
	serialNumber	Serial Number	-
	svplp	SVP IP Address	-
	ctl1lp	CTL1 IP Address	-
	ctl2lp	CTL2 IP Address	-
	targetCtl	Operated Controller	-

Table 686 hostGroupFilter

Data nesting information		Description	Range
value			
	key	Key	-
	operator	Operator	-
	value	Value	-

Table 687 hostGroup

Data nesting information		Description	Range
value			
	hostGroupName	Host Group Name	-
	portId	Port ID	-
	hostGroupNumber	Host Group Number	-

Table 688 iscsiTarget

Data nesting information		Description	Range
value			
	hostGroupName	iSCSI Target Name	-

Data nesting information		Description	Range
	portId	Port ID	-
	hostGroupName	Host Group Number	-

Table 689 hostGroupAttachedVolume

Data nesting information		Description	Range
value			
	ldevId	LDEV ID	-
	label	Label	-
	byteFormatCapacity	Capacity	-
	poolId	Pool ID	-
	hostGroupName	Host Group Name/iSCSI Target Name	-

Table 690 iSCSITargetAttachedVolume

Data nesting information		Description	Range
value			
	ldevId	LDEV ID	-
	label	Label	-
	byteFormatCapacity	Capacity	-
	poolId	Pool ID	-
	hostGroupName	Host Group Name/iSCSI Target Name	-

Table 691 wwn

Data nesting information		Description	Range
value			
	hostWwn	WWN	-
	wwnNickname	Nickname	-

Table 692 iscsiName

Data nesting information		Description	Range
value			
	iscsiName	iSCSI Name	-
	iscsiNickname	Nickname	-

Table 693 storageManagementConnection

Data nesting information		Description	Range
value			
	productName	Category	-
	name	Name	-
	ipAddress	IP Address/Host Name	-
	port	Port	-
	protocol	Protocol	-
	userID	User ID	-
	status	Status	-
	connectedTime	Connected Time	-

Table 694 hostsFilter

Data nesting information		Description	Range
value			
	key	Key	-
	operator	Operator	-
	value	Value	-

Table 695 hosts

Data nesting information		Description	Range
value			
	serverId	ID	-

Data nesting information		Description	Range
	serverName	Name	-
	description	Description	-
	ipAddress	IP Address	-
	protocol	Protocol	-
	wwpns	WWN	-
	iscsiNames	iSCSI Name	-
	osType	OS Type	-
	serverGroupName	Server Group Name	-
	chapUser	CHAP User	-
	attachedStorageSystem	Attached Storage System	-
	attachedVirtualStorageMachine	Attached Virtual Storage Machine	-
	attachedVolumeCount	Attached Volume Count	-
	storagePortIds	Port ID	-

Table 696 hostAttachedVolumes

Data nesting information		Description	Range
value			
	volumeld	LDEV ID	-
	label	Label	-
	size	Capacity	-
	poolId	Pool ID	-
	storageSystemName	Storage System Name	-
	serverName	Host Name	-
	storageSystemId	Storage System Serial Number	-

Remove IO Control (task details)

KeyName	Type	Description	Range	Default Value
RemoveIOControlResult	file	Remove IO control result.	See the following File type property list	-

File type property list

Table 697 RemoveIOControlResult

Data nesting information		Description	Range
value			
	ldevId	LDEV ID	-
	hostWwn	Host WWN	-
	iscsiName	iSCSI Name	-

Set IO Control service properties

Use the following properties to modify or create values for the set IO controls service.

Set IO Control (edit)

KeyName	Type	Description	Range	Default value
selection	string	Specify Select from Storage or Select from Host.	Select from Storage, Select from Host	Select from Storage
cmRestConnection	file	Specify the Configuration Manager Connection.	See the following File type property list	-
storage	file	Specify the Storage System.	See the following File type property list	-
portType	string	Specify the port type as Fibre or iSCSI.	Fibre, iSCSI	Fibre

KeyName	Type	Description	Range	Default value
hostGroupFilter	file	Use the filters to display only the host groups or iSCSI targets that match the specified criteria.	See the following File type property list	-
joinHostGroupFilters By	string	Use the "and" and the "or" operators to join multiple filters.	and, or	and
hostGroupRowsPer Page	integer	Use the filter to display only the specified number of host groups or iSCSI targets.	50, 100, 200, 500, 1000	50
hostGroupCurrentPage	integer	Use the filter to display only the specified page number of the rows per page number of host groups or iSCSI Targets.	-	1
hostGroup	file	Specify the Host Group.	See the following File type property list	-
hostGroupAttachedVolume	file	Specify the volume attached to the host group.	See the following File type property list	-
wwn	file	Specify the host WWN.	See the following File type property list	-
iscsiTarget	file	Specify the iSCSI target.	See the following File type property list	-
iSCSITargetAttached Volume	file	Specify the volume attached to the iSCSI target.	See the following File type property list	-
iscsiName	file	Specify the iSCSI name.	See the following File type property list	-
storageManagement Connection	file	Specify the Storage Management Connection.	See the following File type property list	-

KeyName	Type	Description	Range	Default value
hostsFilter	file	Use the filters to display only the hosts that match the specified criteria.	See the following File type property list	-
joinHostFiltersBy	string	Use the "and" and the "or" operators to join multiple filters.	and, or	and
hostRowsPerPage	integer	Use the filter to display only the specified number of hosts.	50, 100, 200, 500, 1000	50
hostCurrentPage	integer	Use the filter to display only the specified page number of the rows per page number of hosts.	-	1
hosts	file	Specify the hosts.	See the following File type property list	-
volumeSelection	string	Specify the Volume Selection Type as either all volumes or specific volumes.	All, Specific Volumes	All
hostAttachedVolumes	file	Specify the volumes attached to the host.	See the following File type property list	-
targetIOControlMetric	string	Specify the Target QoS Metric type whether to set upper limit for IOPS or Transfer Rate.	IOPS, Transfer Rate	-
iopsUpperLimit	integer	Specify the IOPS Upper Limit value.	1 to 65535	-
transferRateUpperLimit	integer	Specify the Transfer Rate Upper Limit value.	1 to 31	-

File type property list

Table 698 cmRestConnection

Data nesting information		Description	Range
value			
	productName	Category	"ConfigurationManager"
	name	Name	-
	ipAddress	IP Address/Host Name	-
	port	Port	-
	protocol	Protocol	-
	userID	User ID	-
	status	Status	-
	connectedTime	Connected Time	-

Table 699 storage

Data nesting information		Description	Range
value			
	storageDeviceId	Storage Device ID	-
	model	Model	-
	serialNumber	Serial Number	-
	svplp	SVP IP Address	-
	ctl1lp	CTL1 IP Address	-
	ctl2lp	CTL2 IP Address	-
	targetCtl	Operated Controller	-

Table 700 hostGroupFilter

Data nesting information		Description	Range
value			
	key	Key	-
	operator	Operator	-

Data nesting information		Description	Range
	value	Value	-

Table 701 hostGroup

Data nesting information		Description	Range
value			
	hostGroupName	Host Group Name	-
	portId	Port ID	-
	hostGroupNumber	Host Group Number	-

Table 702 iscsiTarget

Data nesting information		Description	Range
value			
	hostGroupName	iSCSI Target Name	-
	portId	Port ID	-
	hostGroupNumber	Host Group Number	-

Table 703 hostGroupAttachedVolume

Data nesting information		Description	Range
value			
	ldevId	LDEV ID	-
	label	Label	-
	byteFormatCapacity	Capacity	-
	poolId	Pool ID	-
	hostGroupName	Host Group Name/iSCSI Target Name	-

Table 704 iSCSITargetAttachedVolume

Data nesting information		Description	Range
value			
	ldevId	LDEV ID	-
	label	Label	-
	byteFormatCapacity	Capacity	-
	poolId	Pool ID	-
	hostGroupName	Host Group Name/iSCSI Target Name	-

Table 705 wwn

Data nesting information		Description	Range
value			
	hostWwn	WWN	-
	wwnNickname	Nickname	-

Table 706 iscsiName

Data nesting information		Description	Range
value			
	iscsiName	iSCSI Name	-
	iscsiNickname	Nickname	-

Table 707 storageManagementConnection

Data nesting information		Description	Range
value			
	productName	Category	-
	name	Name	-
	ipAddress	IP Address/Host Name	-
	port	Port	-
	protocol	Protocol	-

Data nesting information		Description	Range
	userID	User ID	-
	status	Status	-
	connectedTime	Connected Time	-

Table 708 hostsFilter

Data nesting information		Description	Range
value			
	key	Key	-
	operator	Operator	-
	value	Value	-

Table 709 hosts

Data nesting information		Description	Range
value			
	serverId	ID	-
	serverName	Name	-
	description	Description	-
	ipAddress	IP Address	-
	protocol	Protocol	-
	wwpns	WWN	-
	iscsiNames	iSCSI Name	-
	osType	OS Type	-
	serverGroupName	Server Group Name	-
	chapUser	CHAP User	-
	attachedStorageSystem	Attached Storage System	-
	attachedVirtualStorageMachine	Attached Virtual Storage Machine	-
	attachedVolumeCount	Attached Volume Count	-
	storagePortIds	Port ID	-

Table 710 hostAttachedVolumes

Data nesting information		Description	Range
value			
	volumeld	LDEV ID	-
	label	Label	-
	size	Capacity	-
	poolId	Pool ID	-
	storageSystemName	Storage System Name	-
	serverName	Host Name	-
	storageSystemId	Storage System Serial Number	-

Set IO Control (submit)

KeyName	Type	Description	Range	Default value
selection	string	Specify Select from Storage or Select from Host.	Select from Storage, Select from Host	Select from Storage
cmRestConnection	file	Specify the Configuration Manager Connection.	See the following File type property list	-
storage	file	Specify the Storage System.	See the following File type property list	-
portType	string	Specify the port type as Fibre or iSCSI.	Fibre, iSCSI	Fibre
hostGroupFilter	file	Use the filters to display only the host groups or iSCSI targets that match the specified criteria.	See the following File type property list	-
joinHostGroupFilters By	string	Use the "and" and the "or" operators to join multiple filters.	and, or	and

KeyName	Type	Description	Range	Default value
hostGroupRowsPerPage	integer	Use the filter to display only the specified number of host groups or iSCSI targets.	50, 100, 200, 500, 1000	50
hostGroupCurrentPage	integer	Use the filter to display only the specified page number of the rows per page number of host groups or iSCSI Targets.	-	1
hostGroup	file	Specify the Host Group.	See the following File type property list	-
hostGroupAttachedVolume	file	Specify the volume attached to the host group.	See the following File type property list	-
wwn	file	Specify the host WWN.	See the following File type property list	-
iscsiTarget	file	Specify the iSCSI target.	See the following File type property list	-
iSCSITargetAttachedVolume	file	Specify the volume attached to the iSCSI target.	See the following File type property list	-
iscsiName	file	Specify the iSCSI name.	See the following File type property list	-
storageManagementConnection	file	Specify the Storage Management Connection.	See the following File type property list	-
hostsFilter	file	Use the filters to display only the hosts that match the specified criteria.	See the following File type property list	-
joinHostFiltersBy	string	Use the "and" and the "or" operators to join multiple filters.	and, or	and

KeyName	Type	Description	Range	Default value
hostRowsPerPage	integer	Use the filter to display only the specified number of hosts.	50, 100, 200, 500, 1000	50
hostCurrentPage	integer	Use the filter to display only the specified page number of the rows per page number of hosts.	-	1
hosts	file	Specify the hosts.	See the following File type property list	-
volumeSelection	string	Specify the Volume Selection Type as either all volumes or specific volumes.	All, Specific Volumes	All
hostAttachedVolumes	file	Specify the volumes attached to the host.	See the following File type property list	-
targetIOControlMetric	string	Specify the Target QoS Metric type whether to set upper limit for IOPS or Transfer Rate.	IOPS, Transfer Rate	-
iopsUpperLimit	integer	Specify the IOPS Upper Limit value.	1 to 65535	-
transferRateUpperLimit	integer	Specify the Transfer Rate Upper Limit value.	1 to 31	-

File type property list

Table 711 cmRestConnection

Data nesting information		Description	Range
value			
	productName	Category	"ConfigurationManager"
	name	Name	-

Data nesting information		Description	Range
	ipAddress	IP Address/Host Name	-
	port	Port	-
	protocol	Protocol	-
	userID	User ID	-
	status	Status	-
	connectedTime	Connected Time	-

Table 712 storage

Data nesting information		Description	Range
value			
	storageDeviceId	Storage Device ID	-
	model	Model	-
	serialNumber	Serial Number	-
	svplp	SVP IP Address	-
	ctl1Ip	CTL1 IP Address	-
	ctl2Ip	CTL2 IP Address	-
	targetCtl	Operated Controller	-

Table 713 hostGroupFilter

Data nesting information		Description	Range
value			
	key	Key	-
	operator	Operator	-
	value	Value	-

Table 714 hostGroup

Data nesting information		Description	Range
value			
	hostGroupName	Host Group Name	-
	portId	Port ID	-
	hostGroupNumber	Host Group Number	-

Table 715 iscsiTarget

Data nesting information		Description	Range
value			
	hostGroupName	iSCSI Target Name	-
	portId	Port ID	-
	hostGroupNumber	Host Group Number	-

Table 716 hostGroupAttachedVolume

Data nesting information		Description	Range
value			
	ldevId	LDEV ID	-
	label	Label	-
	byteFormatCapacity	Capacity	-
	poolId	Pool ID	-
	hostGroupName	Host Group Name/iSCSI Target Name	-

Table 717 iSCSITargetAttachedVolume

Data nesting information		Description	Range
value			
	ldevId	LDEV ID	-
	label	Label	-
	byteFormatCapacity	Capacity	-

Data nesting information		Description	Range
	poolId	Pool ID	-
	hostGroupName	Host Group Name/iSCSI Target Name	-

Table 718 wwn

Data nesting information		Description	Range
value			
	hostWwn	WWN	-
	wwnNickname	Nickname	-

Table 719 iscsiName

Data nesting information		Description	Range
value			
	iscsiName	iSCSI Name	-
	iscsiNickname	Nickname	-

Table 720 storageManagementConnection

Data nesting information		Description	Range
value			
	productName	Category	-
	name	Name	-
	ipAddress	IP Address/Host Name	-
	port	Port	-
	protocol	Protocol	-
	userID	User ID	-
	status	Status	-
	connectedTime	Connected Time	-

Table 721 hostsFilter

Data nesting information		Description	Range
value			
	key	Key	-
	operator	Operator	-
	value	Value	-

Table 722 hosts

Data nesting information		Description	Range
value			
	serverId	ID	-
	serverName	Name	-
	description	Description	-
	ipAddress	IP Address	-
	protocol	Protocol	-
	wwpns	WWN	-
	iscsiNames	iSCSI Name	-
	osType	OS Type	-
	serverGroupName	Server Group Name	-
	chapUser	CHAP User	-
	attachedStorageSystem	Attached Storage System	-
	attachedVirtualStorageMachine	Attached Virtual Storage Machine	-
	attachedVolumeCount	Attached Volume Count	-
	storagePortIds	Port ID	-

Table 723 hostAttachedVolumes

Data nesting information		Description	Range
value			
	volumeld	LDEV ID	-

Data nesting information		Description	Range
	label	Label	-
	size	Capacity	-
	poolId	Pool ID	-
	storageSystemName	Storage System Name	-
	serverName	Host Name	-
	storageSystemId	Storage System Serial Number	-

Set IO Control (task details)

KeyName	Type	Description	Range	Default Value
SetIOControlResult	file	Set IO control result.	See the following File type property list	-

File type property list

Table 724 SetIOControlResult

Data nesting information		Description	Range
value			
	ldevId	LDEV ID	-
	hostWwn	Host WWN	-
	iscsiName	iSCSI Name	-
	ioControlMetric	IO Control Metric	-
	upperLimit	Upper Limit	-
	createdOrModified	Created or modified	-

Smart Allocation for Oracle Databases service properties

Use the following properties to modify or create values for the Smart Allocation for Oracle databases service.

Smart Allocation for Oracle Databases (edit)

KeyName	Type	Description	Range	Default
OracleType	string	Specify the Oracle configuration type.	Single Instance, Oracle RAC	Single Instance
Oracle.primaryServerName	string	In an Oracle RAC configuration, specify the host name of a primary database server. In a Single Instance configuration, specify the host name of an Oracle database server. Specify the host name that is registered in Oracle database.	-	-

KeyName	Type	Description	Range	Default
Oracle.memberServerName	string	In an Oracle RAC configuration, specify the host name of a member database server. In a Single Instance configuration, you do not need to specify. Specify the host name that is registered in Oracle database.	-	-
Oracle.asmlInstanceID	string	Specify the Oracle ASM instance ID.	-	-
Oracle.gridHomePath	string	Specify the path of the home folder of Oracle Grid Infrastructure.	-	-
Oracle.gridUserID	string	Specify the user ID for the Oracle Grid Infrastructure.	-	-
Oracle.gridUserPassword	password	Enter a character string of no more than 255 characters. The string must not include the following characters: < > ; &	-	-

KeyName	Type	Description	Range	Default
Oracle.diskGroupName	string	Specify the Oracle ASM disk group to which a volume is to be added.	-	-
HostMode	file	Specify the parameters for creating a new host group.	See the following File type property list	-
NumberOfHosts	string	Select the number of hosts to allocate volume.	Single, Multiple	Single
MultipleHostsPerStorage Port	boolean	Select to share storage ports with multiple hosts.	-	true
MultipleHostsPerHostGroup	boolean	Select to share host groups with multiple hosts.	-	true
HostSettingsForSingleHost	file	Specify information about the hosts where the volumes will be allocated.	See the following File type property list	-
HostSettingsForMultiHost	file	Specify information about the hosts where the volumes will be allocated.	See the following File type property list	-
ConfigurationManagerConnection	file	Specify the Configuration Manager Connection.	See the following File type property list	-

KeyName	Type	Description	Range	Default
StorageSelection	string	Specify whether to select storage system at volume allocation. If you select 'Automatic', then a storage system will be selected automatically.	Automatic,Manual	Automatic
StorageSystem	file	Specify the Storage System.	See the following File type property list	
ResourceGroupSelection	string	Specify whether to select resource group at volume allocation. If you select 'Meta resource', then the meta resource group will be selected.	Meta resource,Manual	Meta resource
ResourceGroup	file	Specify the Resource Group.	See the following File type property list	

KeyName	Type	Description	Range	Default
PoolSelection	string	Specify whether to select pool at volume allocation. If you select 'Automatic', then a pool will be selected automatically.	Automatic, Manual	Automatic
Pool	file	Specify the pool.	See the following File type property list	
CapacityFormat	string	Select the volume capacity format.	Byte, Block	Byte
VolumeSettings	file	Specify the parameters for creating new volumes.	See the following File type property list	
ResourceCriteria	file	Specify the resource criteria.	See the following File type property list	-
OS.privOwner	string	Specify the owner information set for the volume.	-	-
OS.privGroupName	string	Specify the group name set for the volume.	-	-

KeyName	Type	Description	Range	Default
owner.permission	string	This property is the access permission information by owner user to be set for the volume.	Read, Write, Execute	Read, Write
group.permission	string	This property is the access permission information by group user to be set for the volume.	Read, Write, Execute	Read, Write
other.permission	string	This property is the access permission information by other user to be set for the volume.	Read, Write, Execute	-
linux.multipathConfPath	string	Specify the path that contains the multipath.conf . This parameter can be omitted. If you do not specify a value, the folder /etc" or "/usr/share/dec/device-mapper-multipath-0.4.9" is searched. If the file is not in the folder	An error occurs	-

KeyName	Type	Description	Range	Default
Oracle.directoryPathRemote	string	Specify the folder for work on the database server.	-	/tmp/ Oracle_logs
Oracle.folderPathLocal	string	Specify the output folder for log files on the service execution server.	-	C:\Oracle_logs
UserResponsePlugin.toAddress	string	Specify the email addresses to enter in the TO field of notification emails sent when the service is waiting for a user response. Separate multiple addresses with commas. Example: mailA,mailB	-	-

KeyName	Type	Description	Range	Default
UserResponsePlugin.cc Address	string	Specify the email addresses to enter in the CC field of notification emails sent when the service is waiting for a user response. Separate multiple addresses with commas. Example: mailA,mailB	-	-
UserResponsePlugin.bc cAddress	string	Specify the email addresses to enter in the BCC field of notification emails sent when the service is waiting for a user response. Separate multiple addresses with commas. Example: mailA,mailB	-	-

KeyName	Type	Description	Range	Default
UserResponsePlugin.encodeType	string	Specify the encoding of notification emails sent when the service is waiting for a user response. The encodings you can specify are us-ascii, iso-2022-jp, shift_jis, euc-jp, and utf-8. If you omit this property, utf-8 is set.	us-ascii, iso-2022-jp, shift_jis, euc-jp, utf-8	utf-8
UserResponsePlugin.mailSubject	string	Specify the subject line of notification emails sent when the service is waiting for a user response.	-	Allocate Volumes and Add to Oracle Database Task Pending
UserResponsePlugin.mailBody	string	Allocate Volumes and Add to Oracle Database is pending. Specify the body text of notification emails sent when the service is waiting for a user response.	-	Allocate Volumes and Add to Oracle Database is pending regarding Oracle configuration.

KeyName	Type	Description	Range	Default
UserResponsePlugin.dia logText	string	Enter additional text to appear in the response input dialog box, in text or HTML format. Supported HTML tags are anchor tags, bold tags, break tags, font tags, italics tags, and underline tags.	-	A device is not recognized by the OS. Executions of the service are temporarily disabled. Make sure that the volume on the storage system can be recognized by the OS, or verify the path settings. If the path settings are valid, restart the OS or perform processing to make the OS recognize the device. After the processing to recognize the device finishes, click OK to resume the service.

KeyName	Type	Description	Range	Default
UserResponsePlugin.responseTimeout	integer	Specify how long (in minutes) the service waits for a user response before timing out. In the event of a response timeout, the service will end abnormally.	1-20160	1440
FabricSettingEnabled	boolean	Select this option to enable fabric information collection.	-	false
FabricConnections	file	Specify the connection defined in the Web Service Connections on the Administration Tab. If this value is omitted, the system uses all connections that are defined for the product name listed in the Web Service Connections.	See the following File type property list	-

KeyName	Type	Description	Range	Default
FabricResourcegroups	string	Specify the switch management server resource group. Separate multiple values by commas.	-	All
TargetFabrics	string	Specify the fabric name. Separate multiple values by commas. If this value is omitted, the system uses all the fabrics that the BNA monitors.	-	-

KeyName	Type	Description	Range	Default
UsingExistingZone	boolean	Specifies whether to select a predefined zone or any connectable path. If you select this option, the system selects paths within the range of the existing Zone setting. If you do not select this option, the system selects connectable paths regardless of the existing Zone setting.	-	true
FabricHopsRestriction	boolean	Determines whether the service will fail if there is no path that matches the specified collection range.	-	false
FabricHopsRange	integer	When using the Number of Hops Restriction option, specify the collection range by the number of hops.	0-0	0

KeyName	Type	Description	Range	Default
ZoneSettingEnabled	boolean	Select this option to enable the modification of zone settings.	-	false
UseExistingZoneAliases	boolean	Select this option to use predefined Zone Aliases regardless of the naming conventions the user specifies. If you do not select this option, the system selects Zone Aliases that follow the naming conventions. In either case, if there are no existing Zone Aliases, the system creates new Zone Aliases that follow the naming conventions.	-	false
UpdateActiveZoneConfiguration	boolean	Select this option to add a Zone to the active Zone Configuration.	-	true

KeyName	Type	Description	Range	Default
ZoneConfigurationName ToUpdate	string	To add a zone to a Zone Configuration other than the active configuration, specify the name of the Zone Configuration in which to add the zone.	-	-
NamingScriptZone	file	Specify the naming convention script that determines the Zone name for the path.	See the following File type property list	-
NamingScriptHostZoneAlias	file	Specify the naming convention script that determines the Zone Alias name for the host port.	See the following File type property list	-
NamingScriptStorageZoneAlias	file	Specify the zone information.	See the following File type property list	-

File type property list

Table 725 HostMode

Data nesting information		Description	Range
value			
	hostMode	Host Mode	["HP-UX","SOLARIS","AIX","LINUX/IRIX","TRU64","OVMS","NETWARE","VMWARE_EX","WIN_EX"]

Data nesting information		Description	Range
	hostModeOption	Host Mode Options	

Table 726 HostSettingsForSingleHost

Data nesting information			Description	Range
value				
	hostName		Host Name	^[A-Za-z0-9\.:@_][A-Za-z0-9\.:@_]*\$
	wwnSettings		WWN Settings	-
		wwnSettings	WWN Setting	-
	iScsiSettings		iSCSI Settings	-
		iScsiSettings	iSCSI Setting	-

Table 727 HostSettingsForMultiHost

Data nesting information			Description	Range
value				
	hostName		Host Name	^[A-Za-z0-9\.:@_][A-Za-z0-9\.:@_]*\$
	wwnSettings		WWN Settings	-
		wwnSettings	WWN Setting	-
	iScsiSettings		iSCSI Settings	-
		iScsiSettings	iSCSI Setting	-

Table 728 ConfigurationManagerConnection

Data nesting information		Description	Range
value			
	productName	Category	-
	name	Name	-

Data nesting information		Description	Range
	ipAddress	IP Address/Host Name	-
	port	Port	-
	protocol	Protocol	-
	userID	User ID	-
	status	Status	-
	connectedTime	Connected Time	-

Table 729 StorageSystem

Data nesting information		Description	Range
value ¹			
	storageDeviceId	Storage Device ID	-
	model	Model	-
	serialNumber	Serial Number	-
	svplp	SVP IP Address	-
1. Repeatable. Repeatable items must be repeated and must include all lower layer tags.			

Table 730 ResourceGroup

Data nesting information		Description	Range
value			
	resourceGroupId	Resource group ID	-
	resourceGroupName	Resource group name	-
	virtualStorageId	Virtual storage system ID	-
	virtualStorageMachine	Virtual storage system	-

Table 731 Pool

Data nesting information		Description	Range
value ¹			

Data nesting information		Description	Range
	poolId	Pool ID	-
	poolName	Pool Name	-
	poolType	Pool Type	-
	usedCapacityRate	Used Capacity Rate(%)	-
	availableVolumeCapacity	Available Capacity	-
	totalPoolCapacity	Total Capacity	-
	numOfLdevs	Number of Volumes	-
1. Repeatable. Repeatable items must be repeated and must include all lower layer tags.			

Table 732 VolumeSettings

Data nesting information		Description	Range
value ¹			
	volumeUsage	Volume Usage	-
	numberOfVolumes	Number of Volumes	-
	volumeCapacityInMiB	Volume Capacity	-
	blockCapacity	Volume Capacity	-
	volumeLabel	Volume Label	-
	ldevSetting	LDEV Setting	-
	lunSetting	LUN Setting	-
1. Repeatable. Repeatable items must be repeated and must include all lower layer tags.			

Table 733 ResourceCriteria

Data nesting information		Description	Range
value ¹			
	volumeUsage	Volume Usage	-
	storagePortCriteria	Storage Port	-
1. Repeatable. Repeatable items must be repeated and must include all lower layer tags.			

Table 734 FabricConnections

Data nesting information		Description	Range
value			
	productName	Category	-
	name	Name	-
	ipAddress	IP Address/Host Name	-
	port	Port	-
	protocol	Protocol	-
	userID	User ID	-
	status	Status	-
	connectedTime	Connected Time	-

Table 735 NamingScriptZone

Specifications of the script	Description
script	Function that is written in the syntax of ECMAScript 5. The following conditions of arguments and return must be satisfied.
arguments	<p>arguments[0]: The object with the following properties is passed as an argument:.</p> <ul style="list-style-type: none"> ▪ mold: The ID of the host (Managed Object ID in vCenter) ▪ name: The name of the host. ▪ clusterName: The name of the cluster to which the host belongs. ▪ clusterMold: The ID of the cluster to which the host belongs.(Managed Object ID in vCenter) ▪ ipAddresses: The IP addresses for management of the host. ▪ wwns: The WWNs of the host (: separated hex value)
return	<p>Script must return the string that satisfies the following conditions:</p> <ol style="list-style-type: none"> 1. Available characters: Only alphanumeric characters and “_” 2. The first character is alphabetic 3. Host Group Name is up to 64 characters

Specifications of the script	Description
example	<pre> if (PortName === null !(typeof (PortName) == "string" PortName instanceof String)) { throw new Error("Port Name must be a string: " + PortName); } PortName = PortName.replace(/[^A-Za-z0-9_]/g, '_'); name = name + '_' + PortName; if (name.length > 64) { throw new Error("Zone alias name must be within 64 characters: " + name); } if (/^[A-Z]/i.test(name) === false) { throw new Error("Zone alias name must start with a alphabet: " + name); } var ARRAYALIAS = name; var name1 = SERVERALIAS + '_' + ARRAYALIAS; if (name1.length > 64) { throw new Error("Zone alias name must be within 64 characters: " + name1); } if (/^[A-Z]/i.test(name1) === false) { throw new Error("Zone alias name must start with a alphabet: " + name1); } return name1; } </pre>

Table 736 NamingScriptZoneAlias

Specifications of the script	Description
script	Function that is written in the syntax of ECMAScript 5. The following conditions of arguments and return must be satisfied.

Specifications of the script	Description
arguments	<p>arguments[0]: The object with the following properties is passed as an argument.</p> <ul style="list-style-type: none"> hostname: Host name hostPortWorldWideName: WWN of HBA. Separator notation is based on BNA. storagePortWorldWideName: WWN of CHA. Separator notation is based on BNA. storageSystemFamily: Display model name of the physical storage system storageSystemName: Name of physical storage system on Configuration Manager storageSystemSerialNumber: Serial number of physical storage system storagePortName: Display port name of the storage system virtualStorageArrayFamily: Display model name of virtual storage (if non-virtual, "-") virtualStorageSystemName: Name of virtual storage on Configuration Manager (if non-virtual, "-") virtualSerialNumber: Serial number of virtual storage (if non-virtual, "-") serviceProperties: List of the service properties passed to the plug-in
return	<p>Script must return the string that satisfies the following conditions.</p> <ol style="list-style-type: none"> 1. Available characters: Only alphanumeric characters and "_" 2. The first character is alphabetic 3. Zone is up to 60 characters, Zone Alias is up to 64 characters 4. About Zone, strings starting with "LSAN_", "TI_", "QOSHn+_ ", "QOSMn+_ ", or "QOSLn_" are not allowed (case ignored. "n" is number)
example	<pre>function nameHostZoneAlias(args) { var name = args.hostName;</pre>

Specifications of the script	Description
	<pre> if (name === null !(typeof (name) == "string" name instanceof String)) { throw new Error("Host name must be a string: " + name); } name = name.replace(/^[A-Za-z0- 9_]/g, '_'); var wwn = args.hostPortWorldWideName; if (wwn === null !(typeof (wwn) == "string" wwn instanceof String)) { throw new Error("Host port WWN must be a string: " + wwn); } name = name + '_' + wwn.replace(/:/g, '').slice(-4); if (name.length > 64) { throw new Error("Zone alias name must be within 64 characters: " + name); } if (/^[A-Z]/i.test(name) === false) { throw new Error("Zone alias name must start with a alphabet: " + name); } return name; } </pre>

Table 737 NamingScriptStorageZoneAlias

Specifications of the script	Description
script	Function that is written in the syntax of ECMAScript 5. The following conditions of arguments and return must be satisfied.
arguments	<p>arguments[0]: The object with the following properties is passed as an argument.</p> <ul style="list-style-type: none"> hostname: Host name hostPortWorldWideName: WWN of HBA. Separator notation is based on BNA.

Specifications of the script	Description
	<ul style="list-style-type: none"> storagePortWorldWideName: WWN of CHA. Separator notation is based on BNA. storageSystemFamily: Display model name of the physical storage system storageSystemName: Name of physical storage system on Configuration Manager storageSystemSerialNumber: Serial number of physical storage system storagePortName: Display port name of the storage system virtualStorageArrayFamily: Display model name of virtual storage (if non-virtual, "-") virtualStorageSystemName: Name of virtual storage on Configuration Manager (if non-virtual, "-") virtualSerialNumber: Serial number of virtual storage (if non-virtual, "-") serviceProperties: List of the service properties passed to the plug-in
return	<p>Script must return the string that satisfies the following conditions:</p> <ol style="list-style-type: none"> 1. Available characters: Only alphanumeric characters and "_" 2. The first character is alphabetic 3. Zone is up to 60 characters, Zone Alias is up to 64 characters 4. About Zone, strings starting with "LSAN_", "TI_", "QOSHn+_ ", "QOSMn+_ ", or "QOSLn_" are not allowed (case ignored. "n" is number
example	<pre>function nameStorageZoneAlias(args) { var name = args.storageSystemName; if (name) { if (!(typeof (name) == "string" name instanceof String)) { throw new Error("Storage system name must be a string or null: " + name); } name = name.replace(/[^A-Za-z0-9_]/g, '_'); } var serial = args.storageSystemSerialNumber; if (serial === null !(typeof (serial) == "string" serial instanceof String)) { throw new Error("Storage System Serial Number must be a string: " + serial); } var PortName = args.storagePortName; if (PortName === null !(typeof (PortName) == "string" PortName instanceof String)) { throw new Error("Port Name must be a string: " + PortName); } PortName = PortName.replace(/[^A-Za-z0-9_]/g, '_'); }</pre>

Specifications of the script	Description
	<pre> if (name) { name = name + '_' + serial.replace(/:/g, '').slice(-4) + '_' + PortName; } else { name = 'SN' + serial.replace(/:/g, '') + '_' + PortName; } if (name.length > 64) { throw new Error("Zone alias name must be within 64 characters: " + name); } if (/^[A-Z]/i.test(name) === false) { throw new Error("Zone alias name must start with a alphabet: " + name); } return name; } </pre>

Smart Allocation for Oracle Databases (submit)

KeyName	Type	Description	Range	Default
OracleType	string	Specify the Oracle configuration type.	Single Instance, Oracle RAC	Single Instance

KeyName	Type	Description	Range	Default
Oracle.primaryServerName	string	In an Oracle RAC configuration, specify the host name of a primary database server. In a Single Instance configuration, specify the host name of an Oracle database server. Specify the host name that is registered in Oracle database.	-	-
Oracle.memberServerName	string	In an Oracle RAC configuration, specify the host name of a member database server. In a Single Instance configuration, you do not need to specify. Specify the host name that is registered in Oracle database.	-	-
Oracle.asmlInstanceID	string	Specify the Oracle ASM instance ID.	-	-
Oracle.gridHomePath	string	Specify the path of the home folder of Oracle Grid Infrastructure.	-	-

KeyName	Type	Description	Range	Default
Oracle.gridUserID	string	Specify the user ID for the Oracle Grid Infrastructure.	-	-
Oracle.gridUserPassword	password	Enter a character string of no more than 255 characters. The string must not include the following characters: < > ; &	-	-
Oracle.diskGroupName	string	Specify the Oracle ASM disk group to which a volume is to be added.	-	-
HostMode	file	Specify the parameters for creating a new host group.	See the following File type property list	-
NumberOfHosts	string	Select the number of hosts to allocate volume.	Single, Multiple	Single
MultipleHostsPerStoragePort	boolean	Select to share storage ports with multiple hosts.		true
MultipleHostsPerHostGroup	boolean	Select to share host groups with multiple hosts.		true
HostSettingsForSingleHost	file	Specify information about the hosts where the volumes will be allocated.	See the following File type property list	

KeyName	Type	Description	Range	Default
HostSettingsForMultiHost	file	Specify information about the hosts where the volumes will be allocated.	See the following File type property list	
ConfigurationManagerConnection	file	Specify the Configuration Manager Connection.	See the following File type property list	
StorageSelection	string	Specify whether to select storage system at volume allocation. If you select 'Automatic', then a storage system will be selected automatically.	Automatic,Manual	Automatic
StorageSystem	file	Specify the Storage System.	See the following File type property list	
ResourceGroupSelection	string	Specify whether to select resource group at volume allocation. If you select 'Meta resource', then the meta resource group will be selected.	Meta resource,Manual	Meta resource
ResourceGroup	file	Specify the Resource Group.	See the following File type property list	

KeyName	Type	Description	Range	Default
PoolSelection	string	Specify whether to select pool at volume allocation. If you select 'Automatic', then a pool will be selected automatically.	Automatic,Manual	Automatic
Pool	file	Specify the pool.	See the following File type property list	
CapacityFormat	string	Select the volume capacity format.	Byte, Block	Byte
VolumeSettings	file	Specify the parameters for creating new volumes.	See the following File type property list	
ResourceCriteria	file	Specify the resource criteria.	See the following File type property list	-
OS.privOwner	string	Specify the owner information set for the volume.	-	-
OS.privGroupName	string	Specify the group name set for the volume.	-	-

KeyName	Type	Description	Range	Default
linux.multipathConfPath	string	Specify the path that contains the multipath.conf. This parameter can be omitted. If you do not specify a value, the folder /etc" or "/usr/share/dec/device-mapper-multipath-0.4.9" is searched. If the file is not in the folder.	An error occurs	-
Oracle.directoryPathRemote	string	Specify the folder for work on the database server.	-	/tmp/ Oracle_logs
Oracle.folderPathLocal	string	Specify the output folder for log files on the service execution server.	-	C:\Oracle_logs
ZoneConfigurationNameToUpdate	string	To add a zone to a Zone Configuration other than the active configuration, specify the name of the Zone Configuration in which to add the zone.	-	-

KeyName	Type	Description	Range	Default
NamingScriptZone	file	Specify the naming convention script that determines the Zone name for the path.	See the following File type property list	-
NamingScriptHostZoneAlias	file	Specify the naming convention script that determines the Zone Alias name for the host port.	See the following File type property list	-
NamingScriptStorageZoneAlias	file	Specify the zone information.	See the following File type property list	-

File type property list

Table 738 HostMode

Data nesting information		Description	Range
value			
	hostMode	Host Mode	["HP-UX","SOLARIS","AIX","LINUX/IRIX","TRU64","OVMS","NETWARE","VMWARE_EX","WIN_EX"]
	hostModeOption	Host Mode Options	

Table 739 HostSettingsForSingleHost

Data nesting information			Description	Range
value				
	hostName		Host Name	^[A-Za-z0-9\.:@_][A-Za-z0-9\.:@_]*\$
	wwnSettings		WWN Settings	-

Data nesting information			Description	Range
		wwnSettings	WWN Setting	-
	iScsiSettings		iSCSI Settings	-
		iScsiSettings	iSCSI Setting	-

Table 740 HostSettingsForMultiHost

Data nesting information			Description	Range
value				
	hostName		Host Name	^[A-Za-z0-9\.:@_][A-Za-z0-9\.:@_]*\$
	wwnSettings		WWN Settings	-
		wwnSettings	WWN Setting	-
	iScsiSettings		iSCSI Settings	-
		iScsiSettings	iSCSI Setting	-

Table 741 ConfigurationManagerConnection

Data nesting information		Description	Range
value			
	productName	Category	-
	name	Name	-
	ipAddress	IP Address/Host Name	-
	port	Port	-
	protocol	Protocol	-
	userID	User ID	-
	status	Status	-
	connectedTime	Connected Time	-

Table 742 StorageSystem

Data nesting information		Description	Range
value ¹			
	storageDeviceId	Storage Device ID	-
	model	Model	-
	serialNumber	Serial Number	-
	svplp	SVP IP Address	-
1. Repeatable. Repeatable items must be repeated and must include all lower layer tags.			

Table 743 ResourceGroup

Data nesting information		Description	Range
value			
	resourceGroupId	Resource group ID	-
	resourceGroupName	Resource group name	-
	virtualStorageId	Virtual storage system ID	-
	virtualStorageMachine	Virtual storage system	-

Table 744 Pool

Data nesting information		Description	Range
value ¹			
	poolId	Pool ID	-
	poolName	Pool Name	-
	poolType	Pool Type	-
	usedCapacityRate	Used Capacity Rate(%)	-
	availableVolumeCapacity	Available Capacity	-
	totalPoolCapacity	Total Capacity	-
	numOfLdevs	Number of Volumes	-
1. Repeatable. Repeatable items must be repeated and must include all lower layer tags.			

Table 745 VolumeSettings

Data nesting information		Description	Range
value ¹			
	volumeUsage	Volume Usage	-
	numberOfVolumes	Number of Volumes	-
	volumeCapacityInMiB	Volume Capacity	-
	blockCapacity	Volume Capacity	-
	volumeLabel	Volume Label	-
	ldevSetting	LDEV Setting	-
	lunSetting	LUN Setting	-
1. Repeatable. Repeatable items must be repeated and must include all lower layer tags.			

Table 746 ResourceCriteria

Data nesting information		Description	Range
value ¹			
	volumeUsage	Volume Usage	-
	storagePortCriteria	Storage Port	-
1. Repeatable. Repeatable items must be repeated and must include all lower layer tags.			

Table 747 NamingScriptZone

Specifications of the script	Description
script	Function that is written in the syntax of ECMAScript 5. The following conditions of arguments and return must be satisfied.
arguments	<p>arguments[0]: The object with the following properties is passed as an argument:.</p> <ul style="list-style-type: none"> ▪ mold: The ID of the host (Managed Object ID in vCenter) ▪ name: The name of the host. ▪ clusterName: The name of the cluster to which the host belongs. ▪ clusterMold: The ID of the cluster to which the host belongs.(Managed Object ID in vCenter)

Specifications of the script	Description
	<ul style="list-style-type: none"> ▪ ipAddresses: The IP addresses for management of the host. ▪ wwns: The WWNs of the host (: separated hex value)
return	<p>Script must return the string that satisfies the following conditions:</p> <ol style="list-style-type: none"> 1. Available characters: Only alphanumeric characters and “_” 2. The first character is alphabetic 3. Host Group Name is up to 64 characters
example	<pre> if (PortName === null !(typeof (PortName) == "string" PortName instanceof String)) { throw new Error("Port Name must be a string: " + PortName); } PortName = PortName.replace(/[^A-Za-z0-9_]/g, '_'); name = name + '_' + PortName; if (name.length > 64) { throw new Error("Zone alias name must be within 64 characters: " + name); } if (/^[A-Z]/i.test(name) === false) { throw new Error("Zone alias name must start with a alphabet: " + name); } var ARRAYALIAS = name; var name1 = SERVERALIAS + '_' + ARRAYALIAS; if (name1.length > 64) { throw new Error("Zone alias name must be within 64 characters: " + name1); } if (/^[A-Z]/i.test(name1) === false) { throw new Error("Zone alias name must start with a alphabet: " + name1); } return name1; } </pre>

Table 748 NamingScriptZoneAlias

Specifications of the script	Description
script	Function that is written in the syntax of ECMAScript 5. The following conditions of arguments and return must be satisfied.
arguments	<p>arguments[0]: The object with the following properties is passed as an argument.</p> <ul style="list-style-type: none"> ▪ hostname: Host name ▪ hostPortWorldWideName: WWN of HBA. Separator notation is based on BNA. ▪ storagePortWorldWideName: WWN of CHA. Separator notation is based on BNA. ▪ storageSystemFamily: Display model name of the physical storage ▪ system storageSystemName: Name of physical storage system on Configuration Manager ▪ storageSystemSerialNumber: Serial number of physical storage ▪ system storagePortName: Display port name of the storage system ▪ virtualStorageArrayFamily: Display model name of virtual storage (if non-virtual, "-") ▪ virtualStorageSystemName: Name of virtual storage on Configuration Manager (if non-virtual, "-") ▪ virtualSerialNumber: Serial number of virtual storage (if non-virtual, "-") ▪ serviceProperties: List of the service properties passed to the plug-in
return	<p>Script must return the string that satisfies the following conditions.</p> <ol style="list-style-type: none"> 1. Available characters: Only alphanumeric characters and "_" 2. The first character is alphabetic 3. Zone is up to 60 characters, Zone Alias is up to 64 characters

Specifications of the script	Description
	<p>4. About Zone, strings starting with "LSAN_", "TI_", "QOSHn+", "QOSMn+", or "QOSLn_" are not allowed (case ignored. "n" is number</p>
example	<pre>function nameHostZoneAlias(args) { var name = args.hostName; if (name === null !(typeof (name) == "string" name instanceof String)) { throw new Error("Host name must be a string: " + name); } name = name.replace(/^[A-Za-z0- 9_]/g, '_'); var wwn = args.hostPortWorldWideName; if (wwn === null !(typeof (wwn) == "string" wwn instanceof String)) { throw new Error("Host port WWN must be a string: " + wwn); } name = name + '_' + wwn.replace(/:/g, '').slice(-4); if (name.length > 64) { throw new Error("Zone alias name must be within 64 characters: " + name); } if (/^[A-Z]/i.test(name) === false) { throw new Error("Zone alias name must start with a alphabet: " + name); } return name; }</pre>

Table 749 NamingScriptStorageZoneAlias

Specifications of the script	Description
script	Function that is written in the syntax of ECMAScript 5. The following conditions of arguments and return must be satisfied.

Specifications of the script	Description
arguments	<p>arguments[0]: The object with the following properties is passed as an argument.</p> <ul style="list-style-type: none"> hostname: Host name hostPortWorldWideName: WWN of HBA. Separator notation is based on BNA. storagePortWorldWideName: WWN of CHA. Separator notation is based on BNA. storageSystemFamily: Display model name of the physical storage system storageSystemName: Name of physical storage system on Configuration Manager storageSystemSerialNumber: Serial number of physical storage system storagePortName: Display port name of the storage system virtualStorageArrayFamily: Display model name of virtual storage (if non-virtual, "-") virtualStorageSystemName: Name of virtual storage on Configuration Manager (if non-virtual, "-") virtualSerialNumber: Serial number of virtual storage (if non-virtual, "-") serviceProperties: List of the service properties passed to the plug-in
return	<p>Script must return the string that satisfies the following conditions:</p> <ol style="list-style-type: none"> 1. Available characters: Only alphanumeric characters and "_" 2. The first character is alphabetic 3. Zone is up to 60 characters, Zone Alias is up to 64 characters 4. About Zone, strings starting with "LSAN_", "TI_", "QOSHn+_ ", "QOSMn+_ ", or "QOSLn_" are not allowed (case ignored. "n" is number
example	<pre>function nameStorageZoneAlias(args) { var name = args.storageSystemName; if (name) { if (!(typeof (name) == "string" name instanceof String)) { throw new Error("Storage system name must be a</pre>

Specifications of the script	Description
	<pre> string or null: " + name); } name = name.replace(/[^A-Za-z0-9_]/g, '_'); } var serial = args.storageSystemSerialNumber; if (serial === null !(typeof (serial) == "string" serial instanceof String)) { throw new Error("Storage System Serial Number must be a string: " + serial); } var PortName = args.storagePortName; if (PortName === null !(typeof (PortName) == "string" PortName instanceof String)) { throw new Error("Port Name must be a string: " + PortName); } PortName = PortName.replace(/[^A-Za-z0-9_]/g, '_'); if (name) { name = name + '_' + serial.replace(/:/g, ').slice(-4) + '_' + PortName; } else { name = 'SN' + serial.replace(/:/g, '') + '_' + PortName; } if (name.length > 64) { throw new Error("Zone alias name must be within 64 characters: " + name); } if (/^[A-Z]/i.test(name) === false) { throw new Error("Zone alias name must start with a alphabet: " + name); } return name; } </pre>

Smart Allocation for Oracle Databases (task details)

KeyName	Type	Description	Range
LUNPathConfigurationInformation	file	Stores the allocated LUN path information from the volume allocation results.	See the following File type property list

KeyName	Type	Description	Range
Oracle.deviceInfos	file	Stores the device name and the LDEV number of the allocated volumes.	See the following File type property list

File type property list**Table 750 LUNPathConfigurationInformation**

Data nesting information		Description	Range
value ¹			
	hostName	Host Name	-
	volumeUsage	Volume Usage	-
	hostPort	Host Port	-
	storagePort	Storage Port	-
	lun	LUN	-
	portType	Port Type	-
	capacity	Capacity	-
	provisionedCapacity	Provisioned Capacity	-
	ldevId	Volume	-
	hostGroupNameOrIscsiTarget	Host Group Name/iSCSI Target	-
	model	Model	-
	serialNumber	Serial No.	-
	ldevLabel	LDEV Label	-
	resourceGroupName	Resource Group	-
	virtualLdevId	Virtual LDEV ID	-
	virtualSerialNumber	Virtual Serial No.	-
	virtualModel	Virtual Model	-
	configurationManager	Configuration Manager	-
	poolId	Pool	-
	poolName	Pool Name	-

1. Repeatable. Repeatable items must be repeated and must include all lower layer tags.

Table 751 Oracle.devInfos

Data nesting information		Description	Range
value ¹			
	deviceld	Device name	-
	ldevld	Volume	-
1. Repeatable. Repeatable items must be repeated and must include all lower layer tags.			

Appendix C: Notices

This software product includes the following redistributable software.

Notices

This product includes software developed by the Apache Software Foundation (<http://www.apache.org/>).

Portions of this software were developed at the National Center for Supercomputing Applications (NCSA) at the University of Illinois at Urbana-Champaign.

This product includes software developed by the University of California, Berkeley and its contributors.

This software contains code derived from the RSA Data Security Inc. MD5 Message-Digest Algorithm, including various modifications by Spyglass Inc., Carnegie Mellon University, and Bell Communications Research, Inc (Bellcore).

Regular expression support is provided by the PCRE library package, which is open source software, written by Philip Hazel, and copyright by the University of Cambridge, England. The original software is available from <ftp://ftp.csx.cam.ac.uk/pub/software/programming/pcre/>

1. This product includes software developed by the OpenSSL Project for use in the OpenSSL Toolkit. (<http://www.openssl.org/>)
2. This product includes cryptographic software written by Eric Young (eay@cryptsoft.com)
3. This product includes software written by Tim Hudson (tjh@cryptsoft.com)
4. This product includes the OpenSSL Toolkit software used under OpenSSL License and Original SSLeay License. OpenSSL License and Original SSLeay License are as follow:

LICENSE ISSUES

=====

The OpenSSL toolkit stays under a double license, i.e. both the conditions of the OpenSSL License and the original SSLeay license apply to the toolkit.

See below for the actual license texts.

OpenSSL License

/* =====

* Copyright (c) 1998-2019 The OpenSSL Project. All rights reserved.

*

* Redistribution and use in source and binary forms, with or without

* modification, are permitted provided that the following conditions

* are met:

*

* 1. Redistributions of source code must retain the above copyright

* notice, this list of conditions and the following disclaimer.

*

* 2. Redistributions in binary form must reproduce the above copyright

* notice, this list of conditions and the following disclaimer in

* the documentation and/or other materials provided with the

* distribution.

*

* 3. All advertising materials mentioning features or use of this

* software must display the following acknowledgment:

```

* "This product includes software developed by the OpenSSL Project
* for use in the OpenSSL Toolkit. (http://www.openssl.org/)"
*
* 4. The names "OpenSSL Toolkit" and "OpenSSL Project" must not be used to
* endorse or promote products derived from this software without
* prior written permission. For written permission, please contact
* openssl-core@openssl.org.
*
* 5. Products derived from this software may not be called "OpenSSL"
* nor may "OpenSSL" appear in their names without prior written
* permission of the OpenSSL Project.
*
* 6. Redistributions of any form whatsoever must retain the following
* acknowledgment:
* "This product includes software developed by the OpenSSL Project
* for use in the OpenSSL Toolkit (http://www.openssl.org/)"
*
* THIS SOFTWARE IS PROVIDED BY THE OpenSSL PROJECT ``AS IS" AND ANY
* EXPRESSED OR IMPLIED WARRANTIES, INCLUDING, BUT NOT LIMITED TO, THE
* IMPLIED WARRANTIES OF MERCHANTABILITY AND FITNESS FOR A PARTICULAR
* PURPOSE ARE DISCLAIMED. IN NO EVENT SHALL THE OpenSSL PROJECT OR
* ITS CONTRIBUTORS BE LIABLE FOR ANY DIRECT, INDIRECT, INCIDENTAL,
* SPECIAL, EXEMPLARY, OR CONSEQUENTIAL DAMAGES (INCLUDING, BUT
* NOT LIMITED TO, PROCUREMENT OF SUBSTITUTE GOODS OR SERVICES;
* LOSS OF USE, DATA, OR PROFITS; OR BUSINESS INTERRUPTION)
* HOWEVER CAUSED AND ON ANY THEORY OF LIABILITY, WHETHER IN CONTRACT,
* STRICT LIABILITY, OR TORT (INCLUDING NEGLIGENCE OR OTHERWISE)
* ARISING IN ANY WAY OUT OF THE USE OF THIS SOFTWARE, EVEN IF ADVISED
* OF THE POSSIBILITY OF SUCH DAMAGE.
* =====
*
* This product includes cryptographic software written by Eric Young
* (eay@cryptsoft.com). This product includes software written by Tim
* Hudson (tjh@cryptsoft.com).
*
*/

Original SSLeay License
-----

/* Copyright (C) 1995-1998 Eric Young (eay@cryptsoft.com)
* All rights reserved.
*
* This package is an SSL implementation written
* by Eric Young (eay@cryptsoft.com).
* The implementation was written so as to conform with Netscapes SSL.
*
* This library is free for commercial and non-commercial use as long as
* the following conditions are aheared to. The following conditions
* apply to all code found in this distribution, be it the RC4, RSA,
* lhash, DES, etc., code; not just the SSL code. The SSL documentation
* included with this distribution is covered by the same copyright terms

```


* except that the holder is Tim Hudson (tjh@cryptsoft.com).

*

* Copyright remains Eric Young's, and as such any Copyright notices in

* the code are not to be removed.

* If this package is used in a product, Eric Young should be given attribution

* as the author of the parts of the library used.

* This can be in the form of a textual message at program startup or

* in documentation (online or textual) provided with the package.

*

* Redistribution and use in source and binary forms, with or without

* modification, are permitted provided that the following conditions

* are met:

* 1. Redistributions of source code must retain the copyright

* notice, this list of conditions and the following disclaimer.

* 2. Redistributions in binary form must reproduce the above copyright

* notice, this list of conditions and the following disclaimer in the

* documentation and/or other materials provided with the distribution.

* 3. All advertising materials mentioning features or use of this software

* must display the following acknowledgement:

* "This product includes cryptographic software written by

* Eric Young (eay@cryptsoft.com)"

* The word 'cryptographic' can be left out if the routines from the library

* being used are not cryptographic related :-).

* 4. If you include any Windows specific code (or a derivative thereof) from

* the apps directory (application code) you must include an acknowledgement:

* "This product includes software written by Tim Hudson (tjh@cryptsoft.com)"

*

* THIS SOFTWARE IS PROVIDED BY ERIC YOUNG ``AS IS'' AND

* ANY EXPRESS OR IMPLIED WARRANTIES, INCLUDING, BUT NOT LIMITED TO, THE

* IMPLIED WARRANTIES OF MERCHANTABILITY AND FITNESS FOR A PARTICULAR PURPOSE

* ARE DISCLAIMED. IN NO EVENT SHALL THE AUTHOR OR CONTRIBUTORS BE LIABLE

* FOR ANY DIRECT, INDIRECT, INCIDENTAL, SPECIAL, EXEMPLARY, OR CONSEQUENTIAL

* DAMAGES (INCLUDING, BUT NOT LIMITED TO, PROCUREMENT OF SUBSTITUTE GOODS

* OR SERVICES; LOSS OF USE, DATA, OR PROFITS; OR BUSINESS INTERRUPTION)

* HOWEVER CAUSED AND ON ANY THEORY OF LIABILITY, WHETHER IN CONTRACT, STRICT

* LIABILITY, OR TORT (INCLUDING NEGLIGENCE OR OTHERWISE) ARISING IN ANY WAY

* OUT OF THE USE OF THIS SOFTWARE, EVEN IF ADVISED OF THE POSSIBILITY OF

* SUCH DAMAGE.

*

* The licence and distribution terms for any publically available version or

* derivative of this code cannot be changed. i.e. this code cannot simply be

* copied and put under another distribution licence

* [including the GNU Public Licence.]

*/

Oracle and Java are registered trademarks of Oracle and/or its affiliates.

This product includes software developed by IAIK of Graz University of Technology.

This product includes software developed by Daisuke Okajima and Kohsuke Kawaguchi (<http://relaxngcc.sf.net/>).

This product includes software developed by the Java Apache Project for use in the Apache JServ servlet engine project (<http://java.apache.org/>).

This product includes software developed by Andy Clark.

Java is a registered trademark of Oracle and/or its affiliates.



Other company and product names mentioned in this document may be the trademarks of their respective owners.

Index

A

allocate 513, 530, 547, 564, 598, 627
allocate like volumes 504, 508, 512
Allocate volumes 763, 778, 793
allocation 1126
API 504, 508, 512, 513, 530, 547, 564, 693, 724, 755, 763, 778, 793, 886, 887, 907, 926, 931, 950, 968, 971, 974, 978, 981, 988, 994, 995, 1006, 1017, 1023–1026, 1044, 1098, 1105, 1112, 1119, 1126
API resources
 supported API resources 25
Automation Director 178, 182, 184, 188, 190, 194, 197, 200, 202, 205, 206, 209, 211, 214, 216, 218, 220, 222, 226, 229, 231, 234, 236, 239, 241, 243, 245, 248, 251, 254, 257, 259, 262, 264, 266, 269, 273, 274, 290, 292, 327, 329, 331, 333, 423, 448, 480, 503, 513, 551, 562, 634, 681, 693, 763, 797, 808, 867, 883, 886, 931, 970, 978, 979, 981, 995, 1023, 1032, 1040, 1044, 1087, 1098, 1112, 1126
automator 1078
Automator 178, 182, 184, 188, 190, 194, 197, 200, 202, 205, 206, 209, 211, 214, 216, 218, 220, 222, 226, 229, 231, 234, 236, 239, 241, 243, 245, 248, 251, 254, 257, 259, 262, 264, 266, 269, 273, 274, 290, 292, 327, 329, 331, 333, 423, 448, 480, 503, 513, 551, 562, 634, 681, 693, 763, 797, 808, 867, 883, 886, 931, 970, 978, 979, 981, 995, 1023, 1032, 1040, 1044, 1087, 1098, 1112, 1126

C
CM REST 513
CMREST 504, 508, 512
Collection information 76
configuration manager 504, 508, 512, 513, 564, 887, 907, 926, 931, 950, 968, 1023–1026, 1126
Configuration Manager 886, 931
confirmint the results 176
create online migration pair 886, 887, 907, 926, 1023, 1026
create online migration pairs 931, 950, 968

D

datastore 513
Domain object convention 71

E

edit 513, 887, 931, 1024, 1098, 1127
ESX 513, 530, 547
ESXi 513
expand volume capacity 971, 974, 978
external server connection
 getting a list 392

F

Fabric aware 513
Fabric Aware 513, 530, 547

G

GAD 693, 724, 755, 995, 1006, 1017
get 981, 988, 994
getting the version information 400
global-active device 693, 724, 755, 995, 1006, 1017

H

HIAA 995, 1044, 1062
host
 getting a list 394
HTTP methods 20
HTTP status codes 402

I

input and output formats
 JSON 24
intelligent 513
Intended audience 11
IO Control 981, 988, 994, 1098, 1105, 1112, 1119, 1126

M

migrate data for online pair 1024, 1025
multiple hosts 931, 950, 968

N

NDM 693, 886, 887, 907, 926, 931, 950, 968, 995,
1023–1026, 1044, 1062, 1078
non-disruptive 693

O

online migration 693, 886, 887, 907, 926, 931, 950, 968,
995, 1023–1026, 1044, 1062, 1078
Ops Center 178, 182, 184, 188, 190, 194, 197, 200, 202,
205, 206, 209, 211, 214, 216, 218, 220, 222, 226, 229,
231, 234, 236, 239, 241, 243, 245, 248, 251, 254, 257,
259, 262, 264, 266, 269, 273, 274, 290, 292, 327, 329,
331, 333, 423, 448, 480, 503, 513, 551, 562, 634, 681,
693, 763, 797, 808, 867, 883, 886, 931, 970, 978, 979,
981, 995, 1023, 1032, 1040, 1044, 1087, 1098, 1112,
1126
Ops Center Automator 10.8.2 178, 182, 184, 188, 190,
194, 197, 200, 202, 205, 206, 209, 211, 214, 216, 218,
220, 222, 226, 229, 231, 234, 236, 239, 241, 243, 245,
248, 251, 254, 257, 259, 262, 264, 266, 269, 273, 274,
290, 292, 327, 329, 331, 333, 423, 448, 480, 503, 513,
551, 562, 634, 681, 693, 763, 797, 808, 867, 883, 886,
931, 970, 978, 979, 981, 995, 1023, 1032, 1040, 1044,
1087, 1098, 1112, 1126
oracle 1126
other
 getting user information 399

P

pagination properties 76
product version 11
property definitions
 getting 310
 getting a list 307
 getting actions 312
property group
 getting a list 380
property information
 getting a list 375
property values
 editing 319, 321
 getting 317
 getting a list 314
 getting a list of actions 325

provision 1126
provisioning 513

Q

query filter specification 68

R

remote 564, 598, 627
remove 1105, 1112
replication 564, 598, 627
resource attributes
 CDMI 34
 request header 21, 65
 response header 21, 65
resources
 other 398
REST API 1126
REST architecture 16

S

schedule
 canceling 236
 getting help 218
 getting list 226
 getting list, actions 231
 preparing to cancel a service 234
 preparing to resume 243
 preparing to suspend 239
 resuming 245
 selecting 229
 suspending 241
security and authentication 21
service groups
 assigning a user group 342
 creating 329
 deleting 336
 editing 333
 getting a list 327
 getting a list, actions 337
 preparing to assign a user group 340
 preparing to unassign a user group 345
 selecting 331
 unassigning a service group 347
service template
 binding and running 372
 deleting 356
 exporting 366
 getting a list 350
 getting a list of actions 357

service template (*continued*)

- getting help 368
- importing 362
- preparing to bind and run 369
- preparing to export 364
- preparing to import 360
- selecting 353

services

- changing the configuration type to maintenance 211
- deleting 188
- disabling a service 216
- editing 184
- getting list of service actions 190
- getting list of services 178
- preparing to apply template 220
- preparing to change the configuration type to maintenance 209
- preparing to disable 214
- preparing to release 205
- preparing to reset 200
- preparing to submit 194
- releasing 206
- resetting the counter 202
- selecting 182
- submitting 197

Services

- Applying a service template 222

set 1112, 1119, 1126

setup 995, 1006, 1017

smart 1126

Smart Allocation for Oracle Databases 1127, 1150, 1164

smart provisioning 763

Smart provisioning 763, 778, 793

status of a request session 74

storage systems

- getting a list 397

submit 530, 907, 950, 1025, 1150, 1164

submitting

- updated service 173

T

tag

- getting a list 388

tag group

- getting 385

task

- archiving 273, 276
- getting a list 248, 254
- preparing to respond 290
- preparing to resubmit 266, 278, 282

task (*continued*)

- preparing to stop 257, 262
- responding 292
- resubmitting 269, 280, 284
- retrieving information to archive 274
- selecting 251
- stopping 259, 264
- updating 286

task details 547, 926, 968, 1026

task histories

- deleting 299, 303
- getting a list 295
- getting a list, actions 305
- selecting 301

task log

- getting 382

U

URI error messages 73

V

VSP Fx00 423

VSP Gx00 423

Hitachi Vantara



Corporate Headquarters

2535 Augustine Drive

Santa Clara, CA 95054 USA

HitachiVantara.com | community.HitachiVantara.com

Contact Information

USA: 1-800-446-0744

Global: 1-858-547-4526

HitachiVantara.com/contact